ADVANTAGE-WEIGHTED REGRESSION: SIMPLE AND SCALABLE OFF-POLICY REINFORCEMENT LEARNING

Anonymous authors

Paper under double-blind review

ABSTRACT

In this paper, we aim to develop a simple and scalable reinforcement learning algorithm that uses standard supervised learning methods as subroutines. Our goal is an algorithm that utilizes only simple and convergent maximum likelihood loss functions, while also being able to leverage off-policy data. Our proposed approach, which we refer to as advantage-weighted regression (AWR), consists of two standard supervised learning steps: one to regress onto target values for a value function, and another to regress onto weighted target actions for the policy. The method is simple and general, can accommodate continuous and discrete actions, and can be implemented in just a few lines of code on top of standard supervised learning methods. We provide a theoretical motivation for AWR and analyze its properties when incorporating off-policy data from experience replay. We evaluate AWR on a suite of standard OpenAI Gym benchmark tasks, and show that it achieves competitive performance compared to a number of well-established state-of-the-art RL algorithms. AWR is also able to acquire more effective policies than most off-policy algorithms when learning from purely static datasets with no additional environmental interactions. Furthermore, we demonstrate our algorithm on challenging continuous control tasks with highly complex simulated characters. (Video¹)

1 Introduction

Model-free reinforcement learning can be a general and effective methodology for training agents to acquire sophisticated behaviors with minimal assumptions on the underlying task (Mnih et al., 2015; Heess et al., 2017; Pathak et al., 2017). However, reinforcement learning algorithms can be substantially more complex to implement and tune than standard supervised learning methods. Arguably the simplest reinforcement learning methods are policy gradient algorithms (Sutton et al., 2000), which directly differentiate the expected return and perform gradient ascent. Unfortunately, these methods can be notoriously unstable and are typically on-policy (or nearly on-policy), often requiring a substantial number of samples to learn effective behaviors. Our goal is to develop a reinforcement learning algorithm that is simple, easy to implement, and can readily incorporate off-policy experience data.

In this work, we propose advantage-weighted regression (AWR), a simple off-policy algorithm for model-free RL. Each iteration of the AWR algorithm simply consists of two supervised regression steps: one for training a value function baseline via regression onto cumulative rewards, and another for training the policy via weighted regression. The complete algorithm is shown in Algorithm 1.



Figure 1: Complex simulated character trained using advantage-weighted regression. **Left:** Humanoid performing a spinkick. **Right:** Dog performing a canter.

¹Supplementary video: sites.google.com/view/awr-supp/

AWR can accommodate continuous and discrete actions, and can be implemented in just a few lines of code on top of standard supervised learning methods. Despite its simplicity, we find that AWR achieves competitive results when compared to commonly used on-policy and off-policy RL algorithms, and can effectively incorporate fully off-policy data, which has been a challenge for other RL algorithms. Our derivation of AWR presents an interpretation of our method as a constrained policy optimization procedure, and provides a theoretical analysis of the use of off-policy data with experience replay.

We first revisit the original formulation of reward-weighted regression, an on-policy RL method that utilizes supervised learning to perform policy updates, and then propose a number of new design decisions that significantly improve performance on a suite of standard continuous control benchmark tasks. We then provide a theoretical analysis of AWR, including the capability to incorporate off-policy data with experience replay. Although the design of AWR involves only a few simple design decisions, we show experimentally that these additions provide for a large improvement over previous methods for regression-based policy search, such as reward-weighted regression (RWR) (Peters & Schaal, 2007), while also being substantially simpler than more modern methods, such as MPO (Abdolmaleki et al., 2018). We show that AWR achieves competitive performance when compared to several well-established state-of-the-art on-policy and off-policy algorithms. We further demonstrate our algorithm on challenging control tasks with complex simulated characters.

2 PRELIMINARIES

In reinforcement learning, the objective is to learn a control policy that enables an agent to maximize its expected return for a given task. At each time step t, the agent observes the state of the environment $\mathbf{s}_t \in \mathcal{S}$, and samples an action $\mathbf{a}_t \in \mathcal{A}$ from a policy $\mathbf{a}_t \sim \pi(\mathbf{a}_t|\mathbf{s}_t)$. The agent then applies that action, which results in a new state \mathbf{s}_{t+1} and a scalar reward $r_t = r(\mathbf{s}_t, \mathbf{a}_t)$. The goal is to learn an optimal policy that maximizes the agent's expected discounted return $J(\pi)$,

$$J(\pi) = \mathbb{E}_{\tau \sim p_{\pi}(\tau)} \left[\sum_{t=0}^{\infty} \gamma^{t} r_{t} \right] = \mathbb{E}_{\mathbf{s} \sim d_{\pi}(\mathbf{s})} \mathbb{E}_{a \sim \pi(\mathbf{a}|\mathbf{s})} \left[r(\mathbf{s}, \mathbf{a}) \right], \tag{1}$$

where $p_{\pi}(\tau)$ represents the likelihood of a trajectory $\tau = \{(\mathbf{s}_0, \mathbf{a}_0, r_0), (\mathbf{s}_1, \mathbf{a}_1, r_1), \ldots\}$ under a policy π , and $\gamma \in [0,1)$ is the discount factor. $d_{\pi}(\mathbf{s}) = \sum_{t=0}^{\infty} \gamma^t p(\mathbf{s}_t = \mathbf{s}|\pi)$ represents the unnormalized discounted state distribution induced by the policy π (Sutton & Barto, 1998), and $p(\mathbf{s}_t = \mathbf{s}|\pi)$ is the likelihood of the agent being in state \mathbf{s} after following π for t timesteps.

Our proposed AWR algorithm builds on ideas from reward-weighted regression (RWR) (Peters et al., 2010), a policy search algorithm based on an expectation-maximization framework, which solves the following supervised regression problem at each iteration:

$$\pi_{k+1} = \underset{\pi}{\operatorname{arg max}} \quad \mathbb{E}_{\mathbf{s} \sim d_{\pi_k}(\mathbf{s})} \mathbb{E}_{\mathbf{a} \sim \pi_k(\mathbf{a}|\mathbf{s})} \left[\log \pi(\mathbf{a}|\mathbf{s}) \exp \left(\frac{1}{\beta} \mathcal{R}_{\mathbf{s}, \mathbf{a}} \right) \right].$$
 (2)

 π_k represents the policy at the kth iteration of the algorithm, and $\mathcal{R}_{\mathbf{s},\mathbf{a}} = \sum_{t=0}^{\infty} \gamma^t r_t$ is the return. The RWR update can be interpreted as solving a maximum likelihood problem that fits a new policy π_{k+1} to samples collected under the current policy π_k , where the likelihood of each action is weighted by the exponentiated return received for that action, with a temperature parameter $\beta > 0$. As an alternative to the EM framework, a similar algorithm can also be derived using the dual formulation of a constrained policy search problem (Peters et al., 2010).

3 ADVANTAGE-WEIGHTED REGRESSION

In this work, we propose advantage-weighted regression (AWR), a simple off-policy RL algorithm based on reward-weighted regression. We first provide an overview of the complete advantage-weighted regression algorithm, and then describe its theoretical motivation and analyze its properties. The complete AWR algorithm is summarized in Algorithm 1. Each iteration k of AWR consists of the following simple steps. First, the current policy $\pi_k(\mathbf{a}|\mathbf{s})$ is used to sample a batch of trajectories $\{\tau_i\}$ that are then stored in the replay buffer \mathcal{D} , which is structured as a first-in first-out (FIFO) queue, as is common for off-policy reinforcement learning algorithms (Mnih et al., 2015; Lillicrap

Algorithm 1 Advantage-Weighted Regression

```
1: \pi_{1} \leftarrow \text{random policy}

2: \mathcal{D} \leftarrow \emptyset

3: for iteration k = 1, ..., k_{\max} do

4: add trajectories \{\tau_{i}\} sampled via \pi_{k} to \mathcal{D}

5: V_{k}^{\mathcal{D}} \leftarrow \arg\min_{V} \mathbb{E}_{\mathbf{s}, \mathbf{a} \sim \mathcal{D}} \left[ \left| \left| \mathcal{R}_{\mathbf{s}, \mathbf{a}}^{\mathcal{D}} - V(\mathbf{s}) \right| \right|^{2} \right]

6: \pi_{k+1} \leftarrow \arg\max_{\pi} \mathbb{E}_{\mathbf{s}, \mathbf{a} \sim \mathcal{D}} \left[ \log \pi(\mathbf{a}|\mathbf{s}) \exp\left(\frac{1}{\beta} \left( \mathcal{R}_{\mathbf{s}, \mathbf{a}}^{\mathcal{D}} - V_{k}^{\mathcal{D}}(\mathbf{s}) \right) \right) \right]

7: end for
```

et al., 2016). Then, the entire buffer \mathcal{D} is used to fit a value function $V_k^{\mathcal{D}}(\mathbf{s})$ to the trajectories in the replay buffer, which can be done with simple Monte Carlo return estimates $\mathcal{R}_{\mathbf{s},\mathbf{a}}^{\mathcal{D}} = \sum_{t=0}^{T} \gamma^t r_t$. Finally, the same buffer is used to fit a new policy using *advantage-weighted* regression, where each state-action pair in the buffer is weighted according to the exponentiated advantage $\exp(\frac{1}{\beta}A^{\mathcal{D}}(\mathbf{s},\mathbf{a}))$, with the advantage given by $A^{\mathcal{D}}(\mathbf{s},\mathbf{a}) = \mathcal{R}_{\mathbf{s},\mathbf{a}}^{\mathcal{D}} - V^{\mathcal{D}}(\mathbf{s})$ and β is a hyperparameter. AWR uses only supervised regression as learning subroutines, making the algorithm very simple to implement. In the following subsections, we first motivate the algorithm as an approximation to a constrained policy search problem, and then extend our analysis to incorporate experience replay.

3.1 Derivation

In this section, we derive the AWR algorithm as an approximate optimization of a constrained policy search problem. Our goal is to find a policy that maximizes the expected *improvement* $\eta(\pi) = J(\pi) - J(\mu)$ over a sampling policy $\mu(\mathbf{a}|\mathbf{s})$. We first derive AWR for the setting where the sampling policy is a single Markovian policy. Then, in the next section, we extend our result to the setting where the data is collected from multiple policies, as in the case of experience replay that we use in practice. The expected improvement $\eta(\pi)$ can be expressed in terms of the advantage $A^{\mu}(\mathbf{s}, \mathbf{a}) = \mathcal{R}^{\mu}_{\mathbf{s}, \mathbf{a}} - V^{\mu}(\mathbf{s})$ with respect to the sampling policy μ (Kakade & Langford, 2002; Schulman et al., 2015):

$$\eta(\pi) = \mathbb{E}_{\mathbf{s} \sim d_{\pi}(\mathbf{s})} \mathbb{E}_{\mathbf{a} \sim \pi(\mathbf{a}|\mathbf{s})} \left[A^{\mu}(\mathbf{s}, \mathbf{a}) \right] = \mathbb{E}_{\mathbf{s} \sim d_{\pi}(\mathbf{s})} \mathbb{E}_{\mathbf{a} \sim \pi(\mathbf{a}|\mathbf{s})} \left[\mathcal{R}^{\mu}_{\mathbf{s}, \mathbf{a}} - V^{\mu}(\mathbf{s}) \right], \tag{3}$$

where $\mathcal{R}_{\mathbf{s},\mathbf{a}}^{\mu}$ denotes the return obtained by performing action \mathbf{a} in state \mathbf{s} and following μ for the following timesteps, and $V^{\mu}(\mathbf{s}) = \int_{a} \mu(\mathbf{a}|\mathbf{s}) \mathcal{R}_{\mathbf{s}}^{\mathbf{a}} d\mathbf{a}$ corresponds to the value function of μ . This objective differs from the ones used in the derivations of related algorithms, such as RWR and REPS (Peters & Schaal, 2007; Peters et al., 2010; Abdolmaleki et al., 2018), which maximize the expected return $J(\pi)$ instead of the expected improvement. The expected improvement directly gives rise to an objective that involves the advantage. We will see later that this yields weights for the policy update that differ in a subtle but important way from standard reward-weighted regression. As we show in our experiments, this difference results in a large empirical improvement.

The objective in Equation 3 can be difficult to optimize due to the dependency between $d_{\pi}(\mathbf{s})$ and π , as well as the need to collect samples from π . Following Schulman et al. (2015), we can instead optimize an approximation $\hat{\eta}(\pi)$ of $\eta(\pi)$ using the state distribution of μ :

$$\hat{\eta}(\pi) = \mathbb{E}_{\mathbf{s} \sim d_{\mu}(\mathbf{s})} \mathbb{E}_{\mathbf{a} \sim \pi(\mathbf{a}|\mathbf{s})} \left[\mathcal{R}_{\mathbf{s}, \mathbf{a}}^{\mu} - V^{\mu}(\mathbf{s}) \right]. \tag{4}$$

Here, $\hat{\eta}(\pi)$ matches $\eta(\pi)$ to first order (Kakade & Langford, 2002), and provides a good estimate of η if π and μ are close in terms of the KL-divergence (Schulman et al., 2015). Using this objective, we can formulate the following *constrained* policy search problem:

$$\underset{\pi}{\operatorname{arg max}} \quad \int_{\mathbf{s}} d_{\mu}(\mathbf{s}) \int_{\mathbf{a}} \pi(\mathbf{a}|\mathbf{s}) \left[\mathcal{R}_{\mathbf{s},\mathbf{a}}^{\mu} - V^{\mu}(\mathbf{s}) \right] d\mathbf{a} d\mathbf{s}$$
 (5)

s.t.
$$\int_{\mathbf{s}} d_{\mu}(\mathbf{s}) D_{KL} (\pi(\cdot|\mathbf{s})||\mu(\cdot|\mathbf{s})) d\mathbf{s} \le \epsilon.$$
 (6)

The constraint in Equation 6 ensures that the new policy π is close to the data distribution of μ , and therefore the surrogate objective $\hat{\eta}(\pi)$ remains a reasonable approximation to $\eta(\pi)$. We refer the reader to Schulman et al. (2015) for a detailed derivation and an error bound.

We can derive AWR as an approximate solution to this constrained optimization. This derivation follows a similar procedure as Peters et al. (2010), and begins by forming the Langrangian of the constrained optimization problem presented above,

$$\mathcal{L}(\pi,\beta) = \int_{\mathbf{s}} d_{\mu}(\mathbf{s}) \int_{\mathbf{a}} \pi(\mathbf{a}|\mathbf{s}) \left[\mathcal{R}_{\mathbf{s},\mathbf{a}}^{\mu} - V^{\mu}(\mathbf{s}) \right] d\mathbf{a} d\mathbf{s} + \beta \left(\epsilon - \int_{\mathbf{s}} d_{\mu}(\mathbf{s}) \mathrm{D}_{\mathrm{KL}} \left(\pi(\cdot|\mathbf{s}) || \mu(\cdot|\mathbf{s}) \right) d\mathbf{s} \right),$$
(7)

where β is a Lagrange multiplier. Differentiating $\mathcal{L}(\pi, \beta)$ with respect to $\pi(\mathbf{a}|\mathbf{s})$ and solving for the optimal policy π^* results in the following expression for the optimal policy

$$\pi^*(\mathbf{a}|\mathbf{s}) = \frac{1}{Z(\mathbf{s})} \,\mu(\mathbf{a}|\mathbf{s}) \exp\left(\frac{1}{\beta} \left(\mathcal{R}_{\mathbf{s},\mathbf{a}}^{\mu} - V^{\mu}(\mathbf{s})\right)\right),\tag{8}$$

with Z(s) being the partition function. A detailed derivation is available in Appendix A. If π is represented by a function approximator (e.g., a neural network), a new policy can be obtained by projecting π^* onto the manifold of parameterized policies,

$$\underset{\leftarrow}{\operatorname{arg \, min}} \quad \mathbb{E}_{\mathbf{s} \sim \mathcal{D}} \left[D_{\mathrm{KL}} \left(\pi^*(\cdot | \mathbf{s}) || \pi(\cdot | \mathbf{s}) \right) \right] \tag{9}$$

$$= \underset{\pi}{\operatorname{arg max}} \quad \mathbb{E}_{\mathbf{s} \sim d_{\mu}(\mathbf{s})} \mathbb{E}_{\mathbf{a} \sim \mu(\mathbf{a}|\mathbf{s})} \left[\log \pi(\mathbf{a}|\mathbf{s}) \exp \left(\frac{1}{\beta} \left(\mathcal{R}_{\mathbf{s}, \mathbf{a}}^{\mu} - V^{\mu}(\mathbf{s}) \right) \right) \right]. \tag{10}$$

While this derivation for AWR largely follows the derivations used in prior work (Peters et al., 2010; Abdolmaleki et al., 2018), our expected improvement objective introduces a baseline $V^{\mu}(\mathbf{s})$ to the policy update, which as we show in our experiments, is a crucial component for an effective algorithm. We next extend AWR to incorporate experience replay for off-policy training, where the sampling policy is no longer a single policy, but rather a mixture of policies from past iterations.

3.2 EXPERIENCE REPLAY AND OFF-POLICY LEARNING

A crucial design decision of AWR is the choice of sampling policy $\mu(\mathbf{a}|\mathbf{s})$. Standard implementations of RWR typically follow an on-policy approach, where the sampling policy is selected to be the current policy $\mu(\mathbf{a}|\mathbf{s}) = \pi_k(\mathbf{a}|\mathbf{s})$ at iteration k. This can be sample inefficient, as data collected at each iteration of the algorithms are discarded after a single update iteration. Importance sampling can be incorporated into RWR to reuse data from previous iterations, but at the cost of larger variance from the importance sampling estimator (Kober & Peters, 2009). Instead, we can improve sample efficiency of AWR by incorporating experience replay and explicitly accounting for training data from a mixture of multiple prior policies. As described in Algorithm 1, at each iteration, AWR collects a batch of data using the latest policy π_k , and then stores this data in a replay buffer \mathcal{D} , which also contains data collected from previous policies $\{\pi_1, \cdots, \pi_k\}$. The value function and policy are then updated using samples drawn from \mathcal{D} . This replay strategy is analogous to modeling the sampling policy as a mixture of policies from previous iterations $\mu_k(\tau) = \sum_{i=1}^k w_i \pi_i(\tau)$, where $\pi_i(\tau) = p(\tau|\pi_i)$ represents the likelihood of a trajectory τ under a policy π_i from the ith iteration, and the weights $\sum_i w_i = 1$ specify the probabilities of selecting each policy π_i .

We now extend the derivation from the previous section to the off-policy setting with experience replay, and show that Algorithm 1 indeed optimizes the expected improvement over a sampling policy modeled by the replay buffer. Given a replay buffer consisting of trajectories from past policies, the joint state-action distribution of μ is given by $\mu(\mathbf{s}, \mathbf{a}) = \sum_{i=1}^k w_i d_{\pi_i}(\mathbf{s}) \pi_i(\mathbf{a}|\mathbf{s})$, and similarly for the marginal state distribution $d_{\mu}(\mathbf{s}) = \sum_{i=1}^k w_i d_{\pi_i}(\mathbf{s})$. The *expected improvement* can now be expressed with respect to the set of sampling policies in the replay buffer: $\eta(\pi) = J(\pi) - \sum_i w_i J(\pi_i)$. Similar to Equation 3, $\eta(\pi)$ can be expressed in terms of the advantage $A^{\pi_i}(\mathbf{s}, \mathbf{a}) = \mathcal{R}_{\mathbf{s}, \mathbf{a}}^{\pi_i} - V^{\pi_i}(\mathbf{s})$ of each sampling policies,

$$\eta(\pi) = J(\pi) - \sum_{i} w_{i} J(\pi_{i}) = \mathbb{E}_{\mathbf{s} \sim d_{\pi}(\mathbf{s})} \mathbb{E}_{\mathbf{a} \sim \pi(\mathbf{a}|\mathbf{s})} \left[\sum_{i} w_{i} A^{\pi_{i}}(\mathbf{s}, \mathbf{a}) \right]. \tag{11}$$

As before, we can optimize an approximation $\hat{\eta}(\pi)$ of $\eta(\pi)$ using the state distribution of μ ,

$$\hat{\eta}(\pi) = \mathbb{E}_{\mathbf{s} \sim d_{\mu}(\mathbf{s})} \mathbb{E}_{\mathbf{a} \sim \pi(\mathbf{a}|\mathbf{s})} \left[A^{\pi_i}(\mathbf{s}, \mathbf{a}) \right] = \sum_{i=1}^{k} w_i \left(\mathbb{E}_{\mathbf{s} \sim d_{\pi_i}(\mathbf{s})} \mathbb{E}_{\mathbf{a} \sim \pi(\mathbf{a}|\mathbf{s})} \left[A^{\pi_i}(\mathbf{s}, \mathbf{a}) \right] \right)$$
(12)

In Appendix B, we show that the update procedure in Algorithm 1 optimizes the following objective:

$$\underset{\pi}{\operatorname{arg max}} \quad \sum_{i=1}^{k} w_{i} \left(\mathbb{E}_{\mathbf{s} \sim d_{\pi_{i}}(\mathbf{s})} \mathbb{E}_{\mathbf{a} \sim \pi(\mathbf{a}|\mathbf{s})} \left[A^{\pi_{i}}(\mathbf{s}, \mathbf{a}) \right] \right)$$
 (13)

s.t.
$$\mathbb{E}_{\mathbf{s} \sim d_{\mu}(\mathbf{s})} \left[D_{\text{KL}} \left(\pi(\cdot | \mathbf{s}) || \mu(\cdot | \mathbf{s}) \right) \right] \le \epsilon,$$
 (14)

where $\mu(\mathbf{a}|\mathbf{s}) = \frac{\mu(\mathbf{s},\mathbf{a})}{d_{\mu}(\mathbf{s})} = \frac{\sum_{i} w_{i} d_{\pi_{i}}(\mathbf{s}) \pi_{i}(\mathbf{a}|\mathbf{s})}{\sum_{j} w_{j} d_{\pi_{j}}(\mathbf{s})}$ represents the conditional action distribution defined by the replay buffer. This objective can be solved via the Lagrangian to yield the following update:

$$\underset{\pi}{\operatorname{arg max}} \quad \sum_{i=1}^{k} w_{i} \, \mathbb{E}_{\mathbf{s} \sim d_{\pi_{i}}(\mathbf{s})} \mathbb{E}_{\mathbf{a} \sim \pi_{i}(\mathbf{a}|\mathbf{s})} \left[\log \pi(\mathbf{a}|\mathbf{s}) \exp \left(\frac{1}{\beta} \left(\mathcal{R}_{\mathbf{s},\mathbf{a}}^{\pi_{i}} - \frac{\sum_{j} w_{j} d_{\pi_{j}}(\mathbf{s}) V^{\pi_{j}}(\mathbf{s})}{\sum_{j} w_{j} d_{\pi_{j}}(\mathbf{s})} \right) \right) \right], \tag{15}$$

where the expectations can be approximated by simply sampling from \mathcal{D} following Line 6 of Algorithm 1. A detailed derivation is available in Appendix B. Note, the baseline in the exponent now consists of an average of the value functions of the different policies. One approach for estimating this quantity would be to fit separate value functions V^{π_i} for each policy. However, if only a small amount of data is available from each policy, then V^{π_i} could be highly inaccurate (Fu et al., 2019). Therefore, instead of learning separate value functions, we fit a single *mean* value function $\bar{V}(\mathbf{s})$ that directly estimates the weighted average of V^{π_i} 's,

$$\bar{V} = \underset{V}{\operatorname{arg min}} \sum_{i} w_{i} \, \mathbb{E}_{\mathbf{s}, \sim d_{\pi_{i}}(\mathbf{s})} \mathbb{E}_{\mathbf{a} \sim \pi_{i}(\mathbf{a}|\mathbf{s})} \left[\, ||\mathcal{R}_{\mathbf{s}, \mathbf{a}}^{\pi_{i}} - V(\mathbf{s})||^{2} \right]$$
(16)

This loss can also be approximated by simply sampling from the replay buffer following Line 5 of Algorithm 1. The optimal solution $\bar{V}(\mathbf{s}) = \frac{\sum_i w_i d_{\pi_i}(\mathbf{s}) V^{\pi_i}(\mathbf{s})}{\sum_j w_j d_{\pi_j}(\mathbf{s})}$ is exactly the baseline in Equation 15.

3.3 IMPLEMENTATION DETAILS

Finally, we discuss several design decisions that are important for a practical implementation of AWR. An overview of AWR is provided in Algorithm 1. The policy update in Equation 10 requires sampling states from the *discounted* state distribution $d_{\mu}(s)$. However, we found that simply sampling states uniformly from \mathcal{D} was also effective, and simpler to implement. This is a common strategy used in standard implementations of RL algorithms (Dhariwal et al., 2017). When updating the value function and policy, Monte Carlo estimates can be used to approximate the expected return $\mathcal{R}_{s,a}^{\mathcal{D}}$ of samples in \mathcal{D} , but this can result in a high-variance estimate. Instead, we opt to approximate $\mathcal{R}_{s,a}^{\mathcal{D}}$ using $\mathrm{TD}(\lambda)$ to obtain a lower-variance estimate (Sutton & Barto, 1998). $\mathrm{TD}(\lambda)$ is applied by bootstrapping with the value function $V_{k-1}^{\mathcal{D}}(s)$ from the previous iteration. A simple Monte Carlo return estimator can also be used though, as shown in our experiments, but this produces somewhat worse results. To further simplify the algorithm, instead of adaptively updating the Lagrange multiplier β , as is done in previous methods (Peters & Schaal, 2007; Peters et al., 2010; Abdolmaleki et al., 2018), we find that simply using a fixed constant for β is also effective. The weights $\omega_{s,a}^{\mathcal{D}} = \exp\left(\frac{1}{\beta}\left(\mathcal{R}_{s,a}^{\mathcal{D}} - V^{\mathcal{D}}(s)\right)\right)$ used to update the policy can occasionally assume excessively large values, which can cause gradients to explode. We therefore apply weight clipping $\omega_{s,a}^{\mathcal{D}} = \min\left(\omega_{s,a}^{\mathcal{D}}, \omega_{max}^{\mathcal{D}}\right)$ with a threshold ω_{max} to mitigate issues due to exploding weights.

4 RELATED WORK

Existing RL methods can be broadly categorized into on-policy and off-policy algorithms (Sutton & Barto, 1998). On-policy algorithms generally update the policy using data collected from the same policy. A popular class of on-policy algorithms is policy gradient methods (Williams, 1992; Sutton et al., 2000), which have been shown to be effective for a diverse array of complex tasks (Heess et al., 2017; Pathak et al., 2017; Peng et al., 2018; Rajeswaran et al., 2018). However, on-policy algorithms are typically data inefficient, requiring a large number of interactions with the environment, making it impractical to directly apply these techniques to domains where environmental interactions can be costly (e.g. robotics and other real world applications). Off-policy algorithms improve sample efficiency by enabling a policy to be trained using data from other sources, such as data collected from

different agents or data from previous iterations of the algorithm. Importance sampling is a simple strategy for incorporating off-policy data (Sutton & Barto, 1998; Meuleau et al., 2000; Hachiya et al., 2009), but can introduce optimization instabilities due to the potentially large variance of the importance sampling estimator. Dynamic programming methods based on Q-function learning can also leverage off-policy data (Precup et al., 2001; Mnih et al., 2015; Lillicrap et al., 2016; Gu et al., 2016; Haarnoja et al., 2018b). But these methods can be notoriously unstable, and in practice, require a variety of stabilization techniques to ensure more consistent performance (Hasselt et al., 2016; Wang et al., 2016; Munos et al., 2016; Hessel et al., 2017; Fujimoto et al., 2018; Nachum et al., 2018; Fu et al., 2019). Furthermore, it can be difficult to apply these methods to learn from fully off-policy data, where an agent is unable to collect additional environmental interactions (Fujimoto et al., 2019; Kumar et al., 2019).

Alternatively, policy search can also be formulated under an expectation-maximization framework. This approach has lead to a variety of EM-based RL algorithms (Peters et al., 2010; Neumann, 2011; Abdolmaleki et al., 2018), an early example of which is reward-weighted regression (RWR) (Peters & Schaal, 2007). RWR presents a simple on-policy RL algorithm that casts policy search as a supervised regression problem. A similar algorithm, relative entropy policy search (REPS) (Peters et al., 2010), can also be derived from the dual formulation of a constrained policy search problem. RWR has a number appealing properties: it has a very simple update rule, and since each iteration corresponds to supervised learning, it can be more stable and easier to implement than many of the previously mentioned RL methods. Despite these advantages, RWR has not been shown to be an effective RL algorithm when combined with neural network function approximators, as demonstrated in prior work and our own experiments (Schulman et al., 2015; Duan et al., 2016). In this work, we propose a number of modifications to the formulation of RWR to produce an effective off-policy deep RL algorithm, while still retaining much of the simplicity of previous methods.

The most closely related prior works to our method are REPS (Peters et al., 2010) and MPO (Abdolmaleki et al., 2018), both of which are based on a constrained policy search formulation, and perform policy updates using supervised regression. The optimization problem being solved in REPS is similar to AWR, but REPS optimizes the expected return instead of the expected improvement. The weights in REPS also contains a Bellman error term that superficially resembles advantages, but are computed using a linear value function derived from a feature matching constraint. Learning the REPS value function requires minimization of a dual function, which is a complex function of the Bellman error, while the value function in AWR can be learned with simple supervised regression. REPS can in principle leverage off-policy data, but the policy iteration procedure proposed for REPS models the sampling policy using only the latest policy, and does not incorporate experience replay with data from previous iterations. More recently, Abdolmaleki et al. (2018) proposed MPO, a deep RL variant of REPS, which applies a partial EM algorithm for policy optimization. The method first fits a Q-function of the current policy via bootstrapping, and then performs a policy improvement step with respect to this Q-function under a trust region constraint that penalizes large policy changes. MPO uses off-policy data for training a Q-function critic via bootstrapping and employs Retrace(λ) for off-policy correction (Munos et al., 2016). In contrast, AWR is substantially simpler, as it can simply fit a value function to the observed returns in a replay buffer, and performs weighted supervised regression on the actions to fit the policy.

5 EXPERIMENTS

Our experiments aim to comparatively evaluate the performance of AWR to commonly used on-policy and off-policy deep RL algorithms. We evaluate our method on the OpenAI Gym benchmarks (Brockman et al., 2016), consisting of discrete and continuous control tasks. We also evaluate our method on complex motion imitation tasks with high-dimensional simulated characters, including a 34 DoF humanoid and 82 DoF dog (Peng et al., 2018). We then demonstrate the effectiveness of AWR on fully off-policy learning, by training on static datasets of demonstrations collected from demo policies. Behaviors learned by the policies are best seen in the supplementary video². Code for our implementation of AWR is available at sites.google.com/view/awr-supp/. At each iteration, the agent collects a batch of approximately 2000 samples, which are stored in the replay buffer $\mathcal D$ along with samples from previous iterations. The replay buffer stores 50k of the most recent sam-

²Supplementary video: sites.google.com/view/awr-supp/

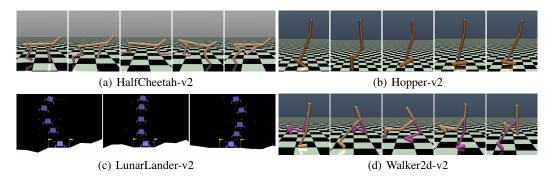


Figure 2: Snapshots of AWR policies trained on OpenAI Gym tasks. Our simple algorithm learns effective policies for a diverse set of discrete and continuous control tasks.

ples. Updates to the value function and policy are performed by uniformly sampling minibatches of 256 samples from \mathcal{D} . The value function is updated with 200 gradient steps per iteration, and the policy is updated with 1000 steps. Detailed hyperparameter settings are provided in Appendix C.

5.1 BENCHMARKS

We compare AWR to a number of state-of-the-art RL algorithms, including on-policy algorithms, such as TRPO (Schulman et al., 2015) and PPO (Schulman et al., 2017), off-policy algorithms, such as DDPG (Lillicrap et al., 2016), TD3 (Fujimoto et al., 2018), and SAC (Haarnoja et al., 2018a), as well as RWR (Peters & Schaal, 2007), which we include for comparison due to its similarity to AWR.³ TRPO and PPO use the implementations from OpenAI baselines (Dhariwal et al., 2017). DDPG, TD3, and SAC uses the implementation from RLkit (Pong, 2019). RWR is a custom implementation following the algorithm described by Peters & Schaal (2007).

Snapshots of the AWR policies are shown in Figure 2. Learning curves comparing the different algorithms on the OpenAI Gym benchmarks are shown in Figure 3, and Table 1 summarizes the average returns of the final policies across 5 training runs initialized with different random seeds. Overall, AWR shows competitive performance with the state-of-the-art deep RL algorithms. It significantly outperforms on-policy methods such as PPO and TRPO in both sample efficiency and asymptotic performance. While it is not yet as sample efficient as current state-of-the-art off-policy methods, such SAC and TD3, it is generally able to achieve a similar asymptotic performance, despite using only simple supervised regression for both policy and value function updates. The complex Humanoid-V2 task proved to be the most challenging case for AWR, and its performance still lags well behind SAC. Note that RWR generally does not perform well on any of these tasks. This suggests that, although AWR is simple and easy to implement, the particular modifications it makes compared to standard RWR are critical for effective performance. To illustrate AWR's generality on tasks with discrete actions, we compare AWR to TRPO, PPO, and RWR on LunarLander-v2. DDPG, TD3, and SAC are not easily applicable to discrete action spaces due to their need to backpropagate from the Q-function to the policy. On this discrete control task, AWR also shows strong performance compared to the other algorithms.

5.2 ABLATION EXPERIMENTS

To determine the effects of various design decisions, we evaluate the performance of AWR when key components of the algorithm have been removed. The experiments include an on-policy version of AWR (On-Policy), where only data collected from the latest policy is used to perform updates. We also compare with a version of AWR without the baseline $V(\mathbf{s})$ (No Baseline), which corresponds to using the standard RWR weights $\omega_{\mathbf{s},\mathbf{a}} = \exp(\frac{1}{\beta}\mathcal{R}_{\mathbf{s},\mathbf{a}})$, and another version that uses Monte Carlo return estimates instead of $\mathrm{TD}(\lambda)$ (No $\mathrm{TD}(\lambda)$). The effects of these components are illustrated in

³While we attempted to compare to MPO (Abdolmaleki et al., 2018), we were unable to find source code for an implementation that reproduces results comparable to those reported by Abdolmaleki et al. (2018), and could not implement the algorithm such that it achieves similar performance to those reported by the authors.

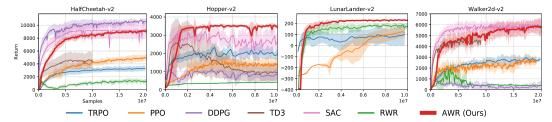


Figure 3: Learning curves of the various algorithms when applied to OpenAI Gym tasks. Results are averaged across 5 random seeds. AWR is generally competitive with the best current methods.

Task	TRPO	PPO	DDPG	TD3	SAC	RWR	AWR (Ours)
Ant-v2	2901 ± 85	1161 ± 389	72 ± 1550	4285 ± 671	5909 ± 371	181 ± 19	5067 ± 256
HalfCheetah-v2	3302 ± 428	4920 ± 429	10563 ± 382	4309 ± 1238	9297 ± 1206	1400 ± 370	9136 ± 184
Hopper-v2	1880 ± 337	1391 ± 304	855 ± 282	935 ± 489	2769 ± 552	605 ± 114	3405 ± 121
Humanoid-v2	552 ± 9	695 ± 59	4382 ± 423	81 ± 17	8048 ± 700	509 ± 18	4996 ± 697
LunarLander-v2	104 ± 94	121 ± 49	_	_	_	185 ± 23	229 ± 2
Walker2d-v2	2765 ± 168	2617 ± 362	401 ± 470	4212 ± 427	5805 ± 587	406 ± 64	5813 ± 483

Table 1: Final returns for different algorithms on the OpenAI Gym tasks, with \pm corresponding to one standard deviation of the average return across 5 random seeds. In terms of final performance, AWR generally performs comparably or better than prior methods.

Figure 4. Overall, these design decisions appear to be vital for an effective algorithm, with the most crucial components being the use of experience replay and a baseline. Updates using only on-policy data can lead to instabilities and result in noticeable degradation in performance, which may be due to overfitting on a smaller dataset. This issue might be mitigated by collecting a larger batch of on-policy data per iteration, but this can also negatively impact sample efficiency. Removing the baseline also noticeably hampers performance. Using simple Monte Carlo return estimates instead of $TD(\lambda)$ seems to be a viable alternative, and the algorithm still achieves competitive performance on some tasks. When combined, these different components yield substantial performance gains over standard RWR.

To better evaluate the effect of experience replay on AWR, we compare the performance of policies trained with different capacities for the replay buffer. Figure 4 illustrates the learning curves for buffers of size 5k, 20k, 50k, 100k, and 500k, with 50k being the default buffer size in our experiments. The size of the replay buffer appears to have a significant impact on overall performance. Smaller buffer sizes can result in instabilities during training, which again may be an effect of overfitting to a smaller dataset. As the buffer size increases, AWR remains stable even when the dataset is dominated by off-policy data from previous iterations. In fact, performance over the course of training appears more stable with larger replay buffers, but progress can also become slower. Since the sampling policy $\mu(\mathbf{a}|\mathbf{s})$ is modeled by the replay buffer, a larger buffer can limit the rate at which μ changes by maintaining older data for more iterations. Due to the trust region penalty in Equation 7, a slower changing μ also prevents the policy π from changing quickly. The replay buffer therefore provides a simple mechanism to trade-off between stability and learning speed.

5.3 MOTION IMITATION

The Gym benchmarks present relatively low-dimensional tasks. In this section, we study how AWR can solve higher-dimensional tasks with complex simulated characters, including a 34 DoF humanoid and 82 DoF dog. The objective of the tasks is to imitate reference motion clips recorded using motion capture from real world subjects. The experimental setup follows the motion imitation framework proposed by Peng et al. (2018). Motion clips are collected from publicly available datasets (CMU; SFU; Zhang et al., 2018). The skills include highly dynamics motions, such as spinkicks and canters (i.e. running), and motions that requires more coordinated movements of the character's body, such as a cartwheel. Snapshots of the behaviors learned by the AWR policies are available in Figure 5. Table 2 compares the performance of AWR to RWR and the highly-tuned PPO implementation from Peng et al. (2018). Learning curves for the different algorithms are shown in Figure 6. AWR performs well across the set of challenging skills, consistently achieving compa-

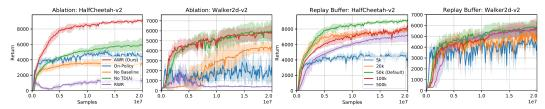


Figure 4: **Left:** Learning curves comparing AWR with various components removed. Each component appears to contribute to improvements in performance, with the best performance achieved when all components are combined. **Right:** Learning curves comparing AWR with different capacity replay buffers. AWR remains stable with large replay buffers containing primarily off-policy data from previous iterations of the algorithm.

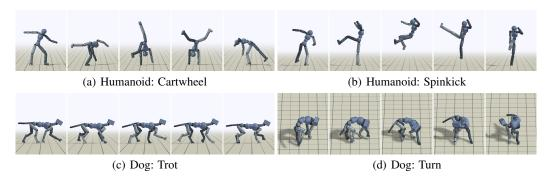


Figure 5: Snapshots of 34 DoF humanoid and 82 DoF dog trained with AWR to imitate reference motion recorded from real world subjects. AWR is able to learn sophisticated skills with characters with large numbers of degrees of freedom.

rable or better performance than PPO. RWR struggles with controlling the humanoid, but exhibits stronger performance on the dog. This performance difference may be due to the more dynamic and acrobatic skills of the humanoid, compared to the more standard locomotion skills of the dog.

5.4 OFF-POLICY LEARNING WITH STATIC DATASETS

Since AWR is an off-policy RL algorithm, it has the advantage of being able to leverage data from other sources. This not only accelerates the learning process on standard tasks, as discussed above, but also allows us to apply AWR in a fully off-policy setting, where the algorithm is provided with a static dataset of transitions, and then tasked with learning the best possible policy. To evaluate our method in this setting, we use the off-policy tasks proposed by Kumar et al. (2019). The objective of these tasks is to learn policies solely from static datasets, without collecting any additional data from the policy that is being trained. The dataset consists of trajectories $\tau = \{(\mathbf{s}_0, \mathbf{a}_0, r_0), (\mathbf{s}_1, \mathbf{a}_1, r_1), ...\}$ from rollouts of a demo policy. Unlike standard imitation learning tasks, which only observes the states and actions from the demo policy, the dataset also provides the reward received by the demo policy at each step. The demo policies are trained using SAC on various OpenAI Gym tasks. A dataset of 1 million timesteps is collected for each task.

For AWR, we simply treat the dataset as the replay buffer \mathcal{D} and directly apply the algorithm without additional modifications. Figure 7 compares AWR with other algorithms when applied to the datasets. We include comparisons to the performance of the original demo policy used to generate the dataset (Demo) and a behavioral cloning policy (BC). The comparisons also include recent off-policy methods: batch-constrained Q-learning (BCQ) (Fujimoto et al., 2019) and bootstrapping error accumulation reduction (BEAR) (Kumar et al., 2019), which have shown strong performance on off-policy learning with static datasets. Note that both of these prior methods are modifications to existing off-policy RL methods, such as TD3 and SAC, which are already quite complex. In contrast, AWR is simple and requires no modifications for the fully off-policy setting. Despite not collecting any additional data, AWR is able to learn effective policies from these fully off-policy datasets, achieving comparable or better performance than the original demo policies. On-policy

Task	PPO	RWR	AWR (Ours)
Humanoid:	0.76 ± 0.02	0.03 ± 0.01	0.78 ± 0.07
Cartwheel Humanoid:			
Spinkick	0.70 ± 0.02	0.05 ± 0.03	0.77 ± 0.04
Dog: Canter	0.76 ± 0.03	0.78 ± 0.04	0.86 ± 0.01
Dog: Trot	0.86 ± 0.01	0.86 ± 0.01	0.86 ± 0.03
Dog: Turn	0.75 ± 0.02	0.75 ± 0.03	0.82 ± 0.03

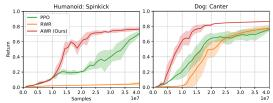


Table 2: Performance statistics of algorithms on Figure 6: Learning curves on motion imitation ized between the minimum and maximum possi- learns faster than PPO and RWR. ble returns per episode.

the motion imitation tasks. Returns are normal- tasks. On these challenging tasks, AWR generally

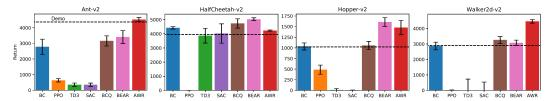


Figure 7: Performance of various algorithms on off-policy learning tasks with static datasets. AWR is able to learn policies that are comparable or better than the original demo policies.

methods, such as PPO performs poorly in this off-policy setting. Q-function based methods, such as TD3 and SAC, can in principle handle off-policy data but, as discussed in prior work, tend to struggle in this setting in practice (Fujimoto et al., 2019; Kumar et al., 2019). Indeed, standard behavioral cloning (BC) often outperforms these standard RL methods. In this fully off-policy setting, AWR can be interpreted as an advantage-weighted form of behavioral cloning, which assigns higher likelihoods to demonstration actions that receive higher advantages. AWR also shows comparable performance to BEAR and BCQ, which are specifically designed for this off-policy setting and introduce considerable algorithmic overhead.

DISCUSSION AND FUTURE WORK

We presented advantage-weighted regression, a simple off-policy reinforcement learning algorithm, where policy updates are performed using standard supervised learning methods. Despite its simplicity, our algorithm is able to solve challenging control tasks with complex simulated agents, and achieve competitive performance on standard benchmarks compared to a number of well-established RL algorithms. Our derivation introduces several new design decisions, and our experiments verify the importance of these components. AWR is also able to learn from fully off-policy datasets, demonstrating comparable performance to state-of-the-art off-policy methods. While AWR is effective for a diverse suite of tasks, it is not yet as sample efficient as the most efficient off-policy algorithms. We believe that exploring techniques for improving sample efficiency and performance on fully off-policy learning can open opportunities to deploy these methods in real world domains. We are also interested in exploring applications that are particularly suitable for these regression-based RL algorithms, as compared to other classes of RL techniques. A better theoretical understanding of the convergence properties of these algorithms, especially when combined with experience replay, could also be valuable for the development of future algorithms.

REFERENCES

Abbas Abdolmaleki, Jost Tobias Springenberg, Yuval Tassa, Remi Munos, Nicolas Heess, and Martin Riedmiller. Maximum a posteriori policy optimisation. In International Conference on Learning Representations, 2018. URL https://openreview.net/forum?id=S1ANxQW0b.

Greg Brockman, Vicki Cheung, Ludwig Pettersson, Jonas Schneider, John Schulman, Jie Tang, and Wojciech Zaremba. Openai gym, 2016.

CMU. Cmu graphics lab motion capture database. http://mocap.cs.cmu.edu/.

- Prafulla Dhariwal, Christopher Hesse, Oleg Klimov, Alex Nichol, Matthias Plappert, Alec Radford, John Schulman, Szymon Sidor, Yuhuai Wu, and Peter Zhokhov. Openai baselines. https://github.com/openai/baselines, 2017.
- Yan Duan, Xi Chen, Rein Houthooft, John Schulman, and Pieter Abbeel. Benchmarking deep reinforcement learning for continuous control. In *ICML*, pp. 1329–1338, 2016. URL http://proceedings.mlr.press/v48/duan16.html.
- Justin Fu, Aviral Kumar, Matthew Soh, and Sergey Levine. Diagnosing bottlenecks in deep q-learning algorithms. In Kamalika Chaudhuri and Ruslan Salakhutdinov (eds.), *Proceedings of the 36th International Conference on Machine Learning*, volume 97 of *Proceedings of Machine Learning Research*, pp. 2021–2030, Long Beach, California, USA, 09–15 Jun 2019. PMLR. URL http://proceedings.mlr.press/v97/fu19a.html.
- Scott Fujimoto, Herke van Hoof, and David Meger. Addressing function approximation error in actor-critic methods. In Jennifer Dy and Andreas Krause (eds.), *Proceedings of the 35th International Conference on Machine Learning*, volume 80 of *Proceedings of Machine Learning Research*, pp. 1587–1596, Stockholmsmssan, Stockholm Sweden, 10–15 Jul 2018. PMLR. URL http://proceedings.mlr.press/v80/fujimoto18a.html.
- Scott Fujimoto, David Meger, and Doina Precup. Off-policy deep reinforcement learning without exploration. In Kamalika Chaudhuri and Ruslan Salakhutdinov (eds.), *Proceedings of the 36th International Conference on Machine Learning*, volume 97 of *Proceedings of Machine Learning Research*, pp. 2052–2062, Long Beach, California, USA, 09–15 Jun 2019. PMLR. URL http://proceedings.mlr.press/v97/fujimoto19a.html.
- Shixiang Gu, Timothy Lillicrap, Ilya Sutskever, and Sergey Levine. Continuous deep q-learning with model-based acceleration. In Maria Florina Balcan and Kilian Q. Weinberger (eds.), *Proceedings of The 33rd International Conference on Machine Learning*, volume 48 of *Proceedings of Machine Learning Research*, pp. 2829–2838, New York, New York, USA, 20–22 Jun 2016. PMLR. URL http://proceedings.mlr.press/v48/gu16.html.
- Tuomas Haarnoja, Aurick Zhou, Pieter Abbeel, and Sergey Levine. Soft actor-critic: Off-policy maximum entropy deep reinforcement learning with a stochastic actor. In Jennifer Dy and Andreas Krause (eds.), *Proceedings of the 35th International Conference on Machine Learning*, volume 80 of *Proceedings of Machine Learning Research*, pp. 1861–1870, Stockholmsmssan, Stockholm Sweden, 10–15 Jul 2018a. PMLR. URL http://proceedings.mlr.press/v80/haarnoja18b.html.
- Tuomas Haarnoja, Aurick Zhou, Pieter Abbeel, and Sergey Levine. Soft actor-critic: Off-policy maximum entropy deep reinforcement learning with a stochastic actor. In Jennifer Dy and Andreas Krause (eds.), *Proceedings of the 35th International Conference on Machine Learning*, volume 80 of *Proceedings of Machine Learning Research*, pp. 1861–1870, Stockholmsmssan, Stockholm Sweden, 10–15 Jul 2018b. PMLR. URL http://proceedings.mlr.press/v80/haarnoja18b.html.
- Hirotaka Hachiya, Takayuki Akiyama, Masashi Sugiayma, and Jan Peters. Adaptive importance sampling for value function approximation in off-policy reinforcement learning. *Neural Netw.*, 22(10):1399–1410, December 2009. ISSN 0893-6080. doi: 10.1016/j.neunet.2009.01.002. URL http://dx.doi.org/10.1016/j.neunet.2009.01.002.
- Hado van Hasselt, Arthur Guez, and David Silver. Deep reinforcement learning with double q-learning. In *Proceedings of the Thirtieth AAAI Conference on Artificial Intelligence*, AAAI'16, pp. 2094–2100. AAAI Press, 2016. URL http://dl.acm.org/citation.cfm?id= 3016100.3016191.
- Nicolas Heess, Dhruva TB, Srinivasan Sriram, Jay Lemmon, Josh Merel, Greg Wayne, Yuval Tassa, Tom Erez, Ziyu Wang, S. M. Ali Eslami, Martin A. Riedmiller, and David Silver. Emergence of locomotion behaviours in rich environments. *CoRR*, abs/1707.02286, 2017. URL http://arxiv.org/abs/1707.02286.

- Matteo Hessel, Joseph Modayil, Hado van Hasselt, Tom Schaul, Georg Ostrovski, Will Dabney, Daniel Horgan, Bilal Piot, Mohammad Gheshlaghi Azar, and David Silver. Rainbow: Combining improvements in deep reinforcement learning. *CoRR*, abs/1710.02298, 2017. URL http://arxiv.org/abs/1710.02298.
- Sham Kakade and John Langford. Approximately optimal approximate reinforcement learning. In *Proceedings of the Nineteenth International Conference on Machine Learning*, ICML '02, pp. 267–274, San Francisco, CA, USA, 2002. Morgan Kaufmann Publishers Inc. ISBN 1-55860-873-7. URL http://dl.acm.org/citation.cfm?id=645531.656005.
- Jens Kober and Jan R. Peters. Policy search for motor primitives in robotics. In D. Koller, D. Schuurmans, Y. Bengio, and L. Bottou (eds.), *Advances in Neural Information Processing Systems* 21, pp. 849–856. Curran Associates, Inc., 2009. URL http://papers.nips.cc/paper/3545-policy-search-for-motor-primitives-in-robotics.pdf.
- Aviral Kumar, Justin Fu, George Tucker, and Sergey Levine. Stabilizing off-policy q-learning via bootstrapping error reduction. *CoRR*, abs/1906.00949, 2019. URL http://arxiv.org/abs/1906.00949.
- Timothy P. Lillicrap, Jonathan J. Hunt, Alexander Pritzel, Nicolas Manfred Otto Heess, Tom Erez, Yuval Tassa, David Silver, and Daan Wierstra. Continuous control with deep reinforcement learning. *ICLR*, 2016.
- Nicolas Meuleau, Leonid Peshkin, Leslie P. Kaelbling, and Kee eung Kim. Off-policy policy search. Technical report, 2000.
- Volodymyr Mnih, Koray Kavukcuoglu, David Silver, Andrei A. Rusu, Joel Veness, Marc G. Bellemare, Alex Graves, Martin Riedmiller, Andreas K. Fidjeland, Georg Ostrovski, Stig Petersen, Charles Beattie, Amir Sadik, Ioannis Antonoglou, Helen King, Dharshan Kumaran, Daan Wierstra, Shane Legg, and Demis Hassabis. Human-level control through deep reinforcement learning. *Nature*, 518(7540):529–533, February 2015. ISSN 00280836. URL http://dx.doi.org/10.1038/nature14236.
- Rémi Munos, Thomas Stepleton, Anna Harutyunyan, and Marc G. Bellemare. Safe and efficient off-policy reinforcement learning. In *Proceedings of the 30th International Conference on Neural Information Processing Systems*, NIPS'16, pp. 1054–1062, USA, 2016. Curran Associates Inc. ISBN 978-1-5108-3881-9. URL http://dl.acm.org/citation.cfm?id=3157096.3157214.
- Ofir Nachum, Mohammad Norouzi, George Tucker, and Dale Schuurmans. Learning gaussian policies from smoothed action value functions, 2018. URL https://openreview.net/forum?id=BlnLkl-0Z.
- Vinod Nair and Geoffrey E. Hinton. Rectified linear units improve restricted boltzmann machines. In *Proceedings of the 27th International Conference on International Conference on Machine Learning*, ICML'10, pp. 807–814, USA, 2010. Omnipress. ISBN 978-1-60558-907-7. URL http://dl.acm.org/citation.cfm?id=3104322.3104425.
- Gerhard Neumann. Variational inference for policy search in changing situations. In *Proceedings of the 28th International Conference on International Conference on Machine Learning*, ICML'11, pp. 817–824, USA, 2011. Omnipress. ISBN 978-1-4503-0619-5. URL http://dl.acm.org/citation.cfm?id=3104482.3104585.
- Deepak Pathak, Pulkit Agrawal, Alexei A. Efros, and Trevor Darrell. Curiosity-driven exploration by self-supervised prediction. In *The IEEE Conference on Computer Vision and Pattern Recognition (CVPR) Workshops*, July 2017.
- Xue Bin Peng, Pieter Abbeel, Sergey Levine, and Michiel van de Panne. Deepmimic: Example-guided deep reinforcement learning of physics-based character skills. ACM Trans. Graph., 37 (4):143:1-143:14, July 2018. ISSN 0730-0301. doi: 10.1145/3197517.3201311. URL http://doi.acm.org/10.1145/3197517.3201311.

- Jan Peters and Stefan Schaal. Reinforcement learning by reward-weighted regression for operational space control. In *Proceedings of the 24th International Conference on Machine Learning*, ICML '07, pp. 745–750, New York, NY, USA, 2007. ACM. ISBN 978-1-59593-793-3. doi: 10.1145/1273496.1273590. URL http://doi.acm.org/10.1145/1273496.1273590.
- Jan Peters, Katharina Mülling, and Yasemin Altün. Relative entropy policy search. In *Proceedings of the Twenty-Fourth AAAI Conference on Artificial Intelligence*, AAAI'10, pp. 1607–1612. AAAI Press, 2010. URL http://dl.acm.org/citation.cfm?id=2898607.2898863.
- Vitchyr Pong. Rlkit. https://github.com/vitchyr/rlkit, 2019.
- Doina Precup, Richard S. Sutton, and Sanjoy Dasgupta. Off-policy temporal difference learning with function approximation. In *Proceedings of the Eighteenth International Conference on Machine Learning*, ICML '01, pp. 417–424, San Francisco, CA, USA, 2001. Morgan Kaufmann Publishers Inc. ISBN 1-55860-778-1. URL http://dl.acm.org/citation.cfm?id=645530.655817.
- Aravind Rajeswaran, Vikash Kumar, Abhishek Gupta, Giulia Vezzani, John Schulman, Emanuel Todorov, and Sergey Levine. Learning Complex Dexterous Manipulation with Deep Reinforcement Learning and Demonstrations. In *Proceedings of Robotics: Science and Systems (RSS)*, 2018.
- John Schulman, Sergey Levine, Pieter Abbeel, Michael Jordan, and Philipp Moritz. Trust region policy optimization. In Francis Bach and David Blei (eds.), *Proceedings of the 32nd International Conference on Machine Learning*, volume 37 of *Proceedings of Machine Learning Research*, pp. 1889–1897, Lille, France, 07–09 Jul 2015. PMLR. URL http://proceedings.mlr.press/v37/schulman15.html.
- John Schulman, Filip Wolski, Prafulla Dhariwal, Alec Radford, and Oleg Klimov. Proximal policy optimization algorithms. CoRR, abs/1707.06347, 2017. URL http://arxiv.org/abs/1707.06347.
- SFU. Sfu motion capture database. http://mocap.cs.sfu.ca/.
- Richard S. Sutton and Andrew G. Barto. *Introduction to Reinforcement Learning*. MIT Press, Cambridge, MA, USA, 1st edition, 1998. ISBN 0262193981.
- Richard S Sutton, David A. McAllester, Satinder P. Singh, and Yishay Mansour. Policy gradient methods for reinforcement learning with function approximation. In S. A. Solla, T. K. Leen, and K. Müller (eds.), *Advances in Neural Information Processing Systems 12*, pp. 1057–1063. MIT Press, 2000.
- Ziyu Wang, Victor Bapst, Nicolas Heess, Volodymyr Mnih, Rémi Munos, Koray Kavukcuoglu, and Nando de Freitas. Sample efficient actor-critic with experience replay. *CoRR*, abs/1611.01224, 2016. URL http://arxiv.org/abs/1611.01224.
- Ronald J. Williams. Simple statistical gradient-following algorithms for connectionist reinforcement learning. *Mach. Learn.*, 8(3-4):229–256, May 1992. ISSN 0885-6125. doi: 10.1007/BF00992696. URL https://doi.org/10.1007/BF00992696.
- He Zhang, Sebastian Starke, Taku Komura, and Jun Saito. Mode-adaptive neural networks for quadruped motion control. *ACM Trans. Graph.*, 37(4):145:1–145:11, July 2018. ISSN 0730-0301. doi: 10.1145/3197517.3201366. URL http://doi.acm.org/10.1145/3197517.3201366.

A AWR DERIVATION

In this section, we derive the AWR algorithm as an approximate optimization of a constrained policy search problem. Our goal is to find a policy that maximize the expected *improvement* $\eta(\pi) = J(\pi) - J(\mu)$ over a sampling policy $\mu(\mathbf{a}|\mathbf{s})$. We start with a lemma from Kakade & Langford (2002), which shows that the expected improvement can be expressed in terms of the advantage $A^{\mu}(\mathbf{s}, \mathbf{a}) = \mathcal{R}^{\mu}_{\mathbf{s}, \mathbf{a}} - V^{\mu}(\mathbf{s})$ with respect to the sampling policy μ , where $\mathcal{R}^{\mu}_{\mathbf{s}, \mathbf{a}}$ denotes the return obtained by performing action \mathbf{a} in state \mathbf{s} and following μ for the following timesteps, and $V^{\mu}(\mathbf{s}) = \int_{\mathbf{s}} \mu(\mathbf{a}|\mathbf{s})\mathcal{R}^{\mathbf{s}}_{\mathbf{s}} d\mathbf{a}$ corresponds to the value function of μ ,

$$\mathbb{E}_{\tau \sim p_{\pi}(\tau)} \left[\sum_{t=0}^{\infty} \gamma^{t} A^{\mu}(\mathbf{s}_{t}, \mathbf{a}_{t}) \right]$$
 (17)

$$= \mathbb{E}_{\tau \sim p_{\pi}(\tau)} \left[\sum_{t=0}^{\infty} \gamma^{t} \left(r(\mathbf{s}_{t}, \mathbf{a}_{t}) + \gamma V^{\mu}(\mathbf{s}_{t+1}) - V^{\mu}(\mathbf{s}_{t}) \right) \right]$$
(18)

$$= \mathbb{E}_{\tau \sim p_{\pi}(\tau)} \left[-V^{\mu}(\mathbf{s}_0) + \sum_{t=0}^{\infty} \gamma^t r(\mathbf{s}_t, \mathbf{a}_t) \right]$$
(19)

$$= -\mathbb{E}_{\mathbf{s}_0 \sim p(\mathbf{s}_0)} \left[V^{\mu}(\mathbf{s}_0) \right] + \mathbb{E}_{\tau \sim p_{\pi}(\tau)} \left[\sum_{t=0}^{\infty} \gamma^t r(\mathbf{s}_t, \mathbf{a}_t) \right]$$
 (20)

$$= -J(\mu) + J(\pi) \tag{21}$$

We can rewrite Equation 22 with an expectation over states instead of trajectories:

$$\eta(\pi) = \mathbb{E}_{\tau \sim p_{\pi}(\tau)} \left[\sum_{t=0}^{\infty} \gamma^{t} A^{\mu}(\mathbf{s}_{t}, \mathbf{a}_{t}) \right]$$
 (22)

$$= \sum_{t=0}^{\infty} \int_{\mathbf{s}} p(\mathbf{s}_t = \mathbf{s} | \pi) \int_{\mathbf{a}} \pi(\mathbf{a} | \mathbf{s}) \gamma^t A^{\mu}(\mathbf{s}, \mathbf{a}) d\mathbf{a} d\mathbf{s}$$
 (23)

$$= \int_{\mathbf{s}} \sum_{t=0}^{\infty} \gamma^{t} p(\mathbf{s}_{t} = \mathbf{s} | \pi) \int_{\mathbf{a}} \pi(\mathbf{a} | \mathbf{s}) A^{\mu}(\mathbf{s}, \mathbf{a}) d\mathbf{a} d\mathbf{s}$$
 (24)

$$= \int_{\mathbf{s}} d_{\pi}(\mathbf{s}) \int_{\mathbf{a}} \pi(\mathbf{a}|\mathbf{s}) \left[\mathcal{R}^{\mu}_{\mathbf{s},\mathbf{a}} - V^{\mu}(\mathbf{s}) \right] d\mathbf{a} d\mathbf{s}, \tag{25}$$

where $d_{\pi}(\mathbf{s}) = \sum_{t=0}^{\infty} \gamma^t p(\mathbf{s}_t = \mathbf{s}|\pi)$ represents the unnormalized discounted state distribution induced by the policy π (Sutton & Barto, 1998), and $p(\mathbf{s}_t = \mathbf{s}|\pi)$ is the likelihood of the agent being in state \mathbf{s} after following π for t timesteps.

The objective in Equation 25 can be difficult to optimize due to the dependency between $d_{\pi}(\mathbf{s})$ and π , as well as the need to collect samples from π . Following Schulman et al. (2015), we can optimize an approximation $\hat{\eta}(\pi)$ of $\eta(\pi)$ using the state distribution of μ ,

$$\hat{\eta}(\pi) = \int_{\mathbf{s}} d_{\mu}(\mathbf{s}) \int_{\mathbf{a}} \pi(\mathbf{a}|\mathbf{s}) \left[\mathcal{R}_{\mathbf{s},\mathbf{a}}^{\mu} - V^{\mu}(\mathbf{s}) \right] d\mathbf{a} d\mathbf{s}.$$
 (26)

 $\hat{\eta}(\pi)$ matches $\eta(\pi)$ to first order (Kakade & Langford, 2002), and provides a reasonable estimate of η if π and μ are similar. Using this objective, we can formulate the following *constrained* policy search problem:

$$\underset{\pi}{\operatorname{arg max}} \quad \int_{\mathbf{s}} d_{\mu}(\mathbf{s}) \int_{\mathbf{a}} \pi(\mathbf{a}|\mathbf{s}) \left[\mathcal{R}_{\mathbf{s},\mathbf{a}}^{\mu} - V^{\mu}(\mathbf{s}) \right] d\mathbf{a} d\mathbf{s}$$
 (27)

s.t.
$$D_{KL}(\pi(\cdot|\mathbf{s})||\mu(\cdot|\mathbf{s})) \le \epsilon, \quad \forall \mathbf{s}$$
 (28)

$$\int_{\mathbf{a}} \pi(\mathbf{a}|\mathbf{s}) d\mathbf{a} = 1, \quad \forall \mathbf{s}.$$
 (29)

Since enforcing the pointwise KL constraint in Equation 28 at all states is intractable, we relax the constraint by enforcing it only in expectation $\int_{\mathbf{s}} d\mu(\mathbf{s}) \mathrm{D}_{\mathrm{KL}} \left(\pi(\cdot|\mathbf{s})||\mu(\cdot|\mathbf{s})\right) d\mathbf{s} \leq \epsilon$. To further

simplify the optimization problem, we relax the hard KL constraint by converting it into a soft constraint with coefficient β ,

$$\arg \max_{\pi} \quad \left(\int_{\mathbf{s}} d_{\mu}(\mathbf{s}) \int_{\mathbf{a}} \pi(\mathbf{a}|\mathbf{s}) \left[\mathcal{R}_{\mathbf{s},\mathbf{a}}^{\mu} - V^{\mu}(\mathbf{s}) \right] d\mathbf{a} d\mathbf{s} \right) + \beta \left(\epsilon - \int_{\mathbf{s}} d_{\mu}(\mathbf{s}) \mathrm{D}_{\mathrm{KL}} \left(\pi(\cdot|\mathbf{s}) || \mu(\cdot|\mathbf{s}) \right) d\mathbf{s} \right)$$
s.t.
$$\int_{\mathbf{a}} \pi(\mathbf{a}|\mathbf{s}) d\mathbf{a} = 1, \quad \forall \mathbf{s}.$$
(30)

Next we form the Lagrangian,

$$\mathcal{L}(\pi, \beta, \alpha) = \left(\int_{\mathbf{s}} d_{\mu}(\mathbf{s}) \int_{\mathbf{a}} \pi(\mathbf{a}|\mathbf{s}) \left[\mathcal{R}_{\mathbf{s}, \mathbf{a}}^{\mu} - V^{\mu}(\mathbf{s}) \right] d\mathbf{a} d\mathbf{s} \right) + \beta \left(\epsilon - \int_{\mathbf{s}} d_{\mu}(\mathbf{s}) \mathrm{D}_{\mathrm{KL}} \left(\pi(\cdot|\mathbf{s}) || \mu(\cdot|\mathbf{s}) \right) d\mathbf{s} \right) + \int_{\mathbf{s}} \alpha_{\mathbf{s}} \left(1 - \int_{\mathbf{a}} \pi(\mathbf{a}|\mathbf{s}) d\mathbf{a} \right) d\mathbf{s},$$
(21)

with β and $\alpha = \{\alpha_{\mathbf{s}} \mid \forall \mathbf{s} \in \mathcal{S}\}$ corresponding to the Lagrange multipliers. Differentiating $\mathcal{L}(\pi, \beta, \alpha)$ with respect to $\pi(\mathbf{a}|\mathbf{s})$ results in

$$\frac{\partial \mathcal{L}}{\partial \pi(\mathbf{a}|\mathbf{s})} = d_{\mu}(\mathbf{s}) \left(\mathcal{R}_{\mathbf{s},\mathbf{a}}^{\mu} - V^{\mu}(\mathbf{s}) \right) - \beta d_{\mu}(\mathbf{s}) \log \pi(\mathbf{a}|\mathbf{s}) + \beta d_{\mu}(\mathbf{s}) \log \mu(\mathbf{a}|\mathbf{s}) - \beta d_{\mu}(\mathbf{s}) - \alpha_{\mathbf{s}}.$$
(32)

Setting to zero and solving for $\pi(\mathbf{a}|\mathbf{s})$ gives

$$\log \pi(\mathbf{a}|\mathbf{s}) = \frac{1}{\beta} \left(\mathcal{R}_{\mathbf{s},\mathbf{a}}^{\mu} - V^{\mu}(\mathbf{s}) \right) + \log \mu(\mathbf{a}|\mathbf{s}) - 1 - \frac{1}{d_{\mu}(\mathbf{s})} \frac{\alpha_{\mathbf{s}}}{\beta}$$
(33)

$$\pi(\mathbf{a}|\mathbf{s}) = \mu(\mathbf{a}|\mathbf{s}) \exp\left(\frac{1}{\beta} \left(\mathcal{R}_{\mathbf{s},\mathbf{a}}^{\mu} - V^{\mu}(\mathbf{s})\right)\right) \exp\left(-\frac{1}{d_{\mu}(\mathbf{s})} \frac{\alpha_{\mathbf{s}}}{\beta} - 1\right)$$
(34)

Since $\int_{\mathbf{a}} \pi(\mathbf{a}|\mathbf{s}) d\mathbf{a} = 1$, the second exponential term is the partition function $Z(\mathbf{s})$ that normalizes the conditional action distribution,

$$Z(\mathbf{s}) = \exp\left(\frac{1}{d_{\mu}(\mathbf{s})} \frac{\alpha_{\mathbf{s}}}{\beta} + 1\right) = \int_{\mathbf{a}'} \mu(\mathbf{a}'|\mathbf{s}) \exp\left(\frac{1}{\beta} \left(\mathcal{R}^{\mu}_{\mathbf{s},\mathbf{a}'} - V^{\mu}(\mathbf{s})\right)\right) d\mathbf{a}'. \tag{35}$$

The optimal policy is therefore given by,

$$\pi^*(\mathbf{a}|\mathbf{s}) = \frac{1}{Z(\mathbf{s})} \,\mu(\mathbf{a}|\mathbf{s}) \exp\left(\frac{1}{\beta} \left(\mathcal{R}_{\mathbf{s},\mathbf{a}}^{\mu} - V^{\mu}(\mathbf{s})\right)\right) \tag{36}$$

If π is represented by a function approximator, the optimal policy π^* can be projected onto the manifold of parameterized policies by solving the following supervised regression problem

$$\arg\min \quad \mathbb{E}_{\mathbf{s} \sim d_{\mu}(\mathbf{s})} \left[D_{\mathrm{KL}} \left(\pi^*(\cdot | \mathbf{s}) || \pi(\cdot | \mathbf{s}) \right) \right] \tag{37}$$

$$= \underset{\pi}{\operatorname{arg \, min}} \quad \mathbb{E}_{\mathbf{s} \sim d_{\mu}(\mathbf{s})} \left[\operatorname{D}_{\mathrm{KL}} \left(\frac{1}{Z(\mathbf{s})} \, \mu(\mathbf{a}|\mathbf{s}) \exp \left(\frac{1}{\beta} \left(\mathcal{R}_{\mathbf{s}, \mathbf{a}}^{\mu} - V^{\mu}(\mathbf{s}) \right) \right) \middle| \middle| \pi(\cdot|\mathbf{s}) \right) \right]$$
(38)

$$= \arg \max_{\pi} \quad \mathbb{E}_{\mathbf{s} \sim d_{\mu}(\mathbf{s})} \mathbb{E}_{\mathbf{a} \sim \mu(\mathbf{a}|\mathbf{s})} \left[\log \pi(\mathbf{a}|\mathbf{s}) \exp \left(\frac{1}{\beta} \left(\mathcal{R}_{\mathbf{s},\mathbf{a}}^{\mu} - V^{\mu}(\mathbf{s}) \right) \right) \right], \tag{39}$$

B AWR DERIVATION WITH EXPERIENCE REPLAY

In this section, we extend the derivation presented in Appendix A to incorporate experience replay using a replay buffer containing data from previous policies. To recap, the sampling distribution is a mixture of k past policies $\{\pi_1, \cdots, \pi_k\}$, where the mixture is performed at the trajectory level. First, we define the trajectory distribution $\mu(\tau)$, marginal state-action distribution $\mu(s, a)$, and marginal state distribution $d_{\mu}(s)$ of the replay buffer according to:

$$\mu(\tau) = \sum_{i=1}^{k} w_i d_{\pi_i}(\tau), \qquad \mu(\mathbf{s}, \mathbf{a}) = \sum_{i=1}^{k} w_i d_{\pi_i}(\mathbf{s}) \pi_i(\mathbf{a}|\mathbf{s}), \quad d_{\mu}(\mathbf{s}) = \sum_{i=1}^{k} w_i d_{\pi_i}(\mathbf{s})$$
(40)

where the weights $\sum_i w_i = 1$ specify the probabilities of selecting each policy π_i . The conditional action distribution $\mu(\mathbf{a}|\mathbf{s})$ induced by the replay buffer is given by:

$$\mu(\mathbf{a}|\mathbf{s}) = \frac{\mu(\mathbf{s}, \mathbf{a})}{d_{\mu}(\mathbf{s})} = \frac{\sum_{i=1}^{k} w_i d_{\pi_i}(\mathbf{s}) \pi_i(\mathbf{a}|\mathbf{s})}{\sum_{j=1}^{k} w_j d_{\pi_j}(\mathbf{s})}.$$
(41)

Next, using Lemma 6.1 from Kakade & Langford (2002) (also derived in Appendix A), the expected improvement of π over each policy π_i satisfies

$$J(\pi) = J(\pi_i) + \mathbb{E}_{\mathbf{s} \sim d_{\pi}(\mathbf{s}), a \sim \pi(\mathbf{a}|\mathbf{s})} \left[A^{\pi_i}(\mathbf{s}, \mathbf{a}) \right]$$
(42)

The expected improvement over the mixture can then be expressed with respect to the individual policies,

$$\eta(\pi) = J(\pi) - J(\mu) \tag{43}$$

$$= J(\pi) - \sum_{i=1}^{k} w_i J(\pi_i)$$
 (44)

$$= \sum_{i=1}^{k} w_i \left(J(\pi) - J(\pi_i) \right) \tag{45}$$

$$= \sum_{i=1}^{k} w_i \left(\mathbb{E}_{\mathbf{s} \sim d_{\pi}(\mathbf{s}), \mathbf{a} \sim \pi(\mathbf{a}|\mathbf{s})} \left[A^{\pi_i}(\mathbf{s}, \mathbf{a}) \right] \right)$$
 (46)

In order to ensure that the policy π is similar to the past policies, we constrain π against the conditional action distributions of the replay buffer,

$$\mathbb{E}_{\mathbf{s} \sim \mu(\mathbf{s})} \left[D_{KL} \left(\pi(\mathbf{a}|\mathbf{s}) \middle| \middle| \mu(\mathbf{a}|\mathbf{s}) \right) \right] \le \varepsilon.$$
(47)

Note that constraining π against $\mu(\mathbf{a}|\mathbf{s})$ has a number of desirable properties. First, the constraint prevents the policy π from choosing actions that are vastly different from **all** of the policies $\{\pi_1, \cdots, \pi_k\}$. Second, the mixture weight assigned to each π_i in the definition of μ depends on the marginal state density $d_{\pi_i}(\mathbf{s})$ for the particular policy. This property is desirable as the policy π is now constrained to be similar to π_i only at states that are likely to be visited by π_i . This then yields the following constrained objective:

$$\underset{\pi}{\operatorname{arg max}} \quad \sum_{i=1}^{k} w_{i} \, \mathbb{E}_{\mathbf{s} \sim d_{\pi_{i}}(\mathbf{s})} \mathbb{E}_{\mathbf{a} \sim \pi(\mathbf{a}|\mathbf{s})} \left[\mathcal{R}_{\mathbf{s},\mathbf{a}}^{\pi_{i}} - V^{\pi_{i}}(\mathbf{s}) \right]$$
(48)

s.t.
$$\mathbb{E}_{\mathbf{s} \sim d_{\mu}(\mathbf{s})} \left[D_{\mathrm{KL}} \left(\pi(\cdot|\mathbf{s}) || \mu(\cdot|\mathbf{s}) \right) \right] \le \epsilon,$$
 (49)

$$\int_{\mathbf{a}} \pi(\mathbf{a}|\mathbf{s}) d\mathbf{a} = 1, \quad \forall \mathbf{s}. \tag{50}$$

The Lagrangian of the above objective is given by:

$$\mathcal{L}(\pi, \beta, \alpha) = \left(\sum_{i} w_{i} \mathbb{E}_{\mathbf{s} \sim d_{\pi_{i}}(\mathbf{s})} \mathbb{E}_{\mathbf{a} \sim \pi(\mathbf{a}|\mathbf{s})} \left[\mathcal{R}_{\mathbf{s}, \mathbf{a}}^{\pi_{i}} - V^{\pi_{i}}(\mathbf{s}) \right] \right)$$

$$+ \beta \left(\epsilon - \mathbb{E}_{\mathbf{s} \sim d_{\mu}(\mathbf{s})} D_{KL} \left(\pi(\cdot | \mathbf{s}) \middle| \left| \frac{\sum_{i=1}^{k} w_{i} d_{\pi_{i}}(\mathbf{s}) \pi_{i}(\cdot | \mathbf{s})}{\sum_{j=1}^{k} w_{j} d_{\pi_{j}}(\mathbf{s})} \right) \right)$$

$$+ \int_{\mathbf{s}} \alpha_{\mathbf{s}} \left(1 - \int_{\mathbf{a}} \pi(\mathbf{a} | \mathbf{s}) d\mathbf{a} \right) d\mathbf{s},$$

$$(51)$$

Solving the Lagrangian following the same procedure as Appendix A leads to an optimal policy of the following form:

$$\pi^*(\mathbf{a}|\mathbf{s}) = \frac{1}{Z(\mathbf{s})} \mu(\mathbf{a}|\mathbf{s}) \exp\left(\frac{1}{\beta} \frac{\sum_i w_i d_{\pi_i}(\mathbf{s}) \left(\mathcal{R}_{\mathbf{s},\mathbf{a}}^{\pi_i} - V^{\pi_i}(\mathbf{s})\right)}{\sum_j w_j d_{\pi_j}(\mathbf{s})}\right)$$
(52)

Finally, if π is represented by a function approximator, the optimal policy π^* can be projected onto the manifold of parameterized policies by solving the following supervised regression problem

$$\underset{\pi}{\operatorname{arg \, min}} \quad \mathbb{E}_{\mathbf{s}, \sim d_{\mu}(\mathbf{s})} \left[D_{\mathrm{KL}} \left(\pi^*(\cdot | \mathbf{s}) || \pi(\cdot | \mathbf{s}) \right) \right] \tag{53}$$

$$= \underset{\pi}{\operatorname{arg \, min}} \quad \mathbb{E}_{\mathbf{s} \sim d_{\mu}(\mathbf{s})} \left[\operatorname{D}_{\mathrm{KL}} \left(\frac{1}{Z(\mathbf{s})} \, \mu(\mathbf{a}|\mathbf{s}) \exp \left(\frac{1}{\beta} \frac{\sum_{i} w_{i} d_{\pi_{i}}(\mathbf{s}) \left(\mathcal{R}_{\mathbf{s},\mathbf{a}}^{\pi_{i}} - V^{\pi_{i}}(\mathbf{s}) \right)}{\sum_{j} w_{j} d_{\pi_{j}}(\mathbf{s})} \right) \middle| \left| \pi(\cdot|\mathbf{s}) \right| \right]$$
(54)

One of the challenges of optimizing the objective in Equation 54 is that computing the expected return in the exponent requires rolling out multiple policies starting from the same state, which would require the environment to be resettable to any given state. Therefore, to obtain a more practical objective, we approximate the expected return across policies using a single rollout from the replay buffer,

$$\frac{\sum_{i} w_{i} d_{\pi_{i}}(\mathbf{s}) \mathcal{R}_{\mathbf{s}, \mathbf{a}}^{\pi_{i}}}{\sum_{i} w_{j} d_{\pi_{i}}(\mathbf{s})} \approx \mathcal{R}_{\mathbf{s}, \mathbf{a}}^{\mathcal{D}} \text{ such that } (\mathbf{s}, \mathbf{a}) \in \mathcal{D}$$
(55)

This single-sample estimator results in a biased estimate of the exponentiated advantage, because the expectation with respect to the mixture weights appears in the exponent. But in practice, we find this biased estimator to be effective for our experiments. Therefore, the objective used in practice is given by:

$$\underset{\pi}{\operatorname{arg max}} \quad \sum_{i=1}^{k} w_{i} \, \mathbb{E}_{\mathbf{s} \sim d_{\pi_{i}}(\mathbf{s})} \mathbb{E}_{\mathbf{a} \sim \pi_{i}(\mathbf{a}|\mathbf{s})} \left[\log \pi(\mathbf{a}|\mathbf{s}) \exp \left(\frac{1}{\beta} \left(\mathcal{R}_{\mathbf{s},\mathbf{a}}^{\pi_{i}} - \frac{\sum_{j} w_{j} d_{\pi_{j}}(\mathbf{s}) V^{\pi_{j}}(\mathbf{s})}{\sum_{j} w_{j} d_{\pi_{j}}(\mathbf{s})} \right) \right) \right],$$
(56)

where the expectations can be approximated by simply sampling from \mathcal{D} following Line 6 of Algorithm 1. Note, the baseline in the exponent now consists of an average of the value functions of the different policies. One approach for estimating this quantity would be to fit separate value functions V^{π_i} for each policy. However, if only a small amount of data is available from each policy, then V^{π_i} could be highly inaccurate. Therefore, instead of learning separate value functions, we fit a single mean value function $\bar{V}(\mathbf{s})$ that directly estimates the weighted average of V^{π_i} 's,

$$\bar{V} = \underset{V}{\operatorname{arg \, min}} \sum_{i} w_{i} \, \mathbb{E}_{\mathbf{s}, \sim d_{\pi_{i}}(\mathbf{s})} \mathbb{E}_{\mathbf{a} \sim \pi_{i}(\mathbf{a}|\mathbf{s})} \left[\, ||\mathcal{R}_{\mathbf{s}, \mathbf{a}}^{\pi_{i}} - V(\mathbf{s})||^{2} \right]$$
(57)

This loss can also be approximated by simply sampling from the replay buffer following Line 5 of Algorithm 1. The optimal solution $\bar{V}(\mathbf{s}) = \frac{\sum_i w_i d_{\pi_i}(\mathbf{s}) V^{\pi_i}(\mathbf{s})}{\sum_j w_j d_{\pi_j}(\mathbf{s})}$ is exactly the baseline in Equation 56.

C EXPERIMENTAL SETUP

In our experiments, the policy is represented by a fully-connected network with 2 hidden layers consisting of 128 and 64 ReLU units respectively (Nair & Hinton, 2010), followed by a linear output layer. The value function is modeled by a separate network with a similar architecture, but consists of a single linear output unit for the value. Stochastic gradient descent with momentum is used to update both the policy and value function. The stepsize of the policy and value function are 5×10^{-5} and 1×10^{-4} respectively, and a momentum of 0.9 is used for both. The temperature is set to $\beta = 0.05$ for all experiments, and $\lambda = 0.95$ is used for TD(λ). The weight clipping threshold $\omega_{\rm max}$ is set to 100. At each iteration, the agent collects a batch of approximately 2000 samples, which are stored in the replay buffer $\mathcal D$ along with samples from previous iterations. The replay buffer stores 50k of the most recent samples. Updates to the value function and policy are performed by uniformly sampling minibatches of 256 samples from $\mathcal D$. The value function is updated with 200 gradient steps per iteration, and the policy is updated with 1000 gradient steps.

D LEARNING CURVES

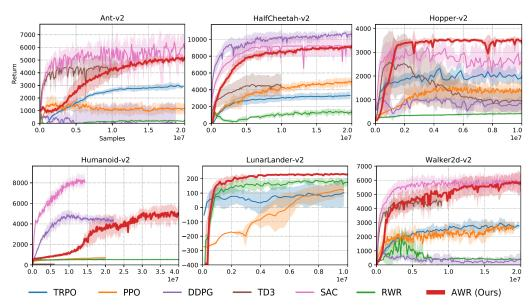


Figure 8: Learning curves of the various algorithms when applied to OpenAI Gym tasks. Results are averaged over 5 random seeds. AWR is generally competitive with the best current methods.

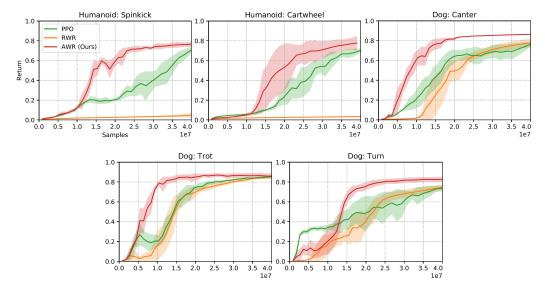


Figure 9: Learning curves on motion imitation tasks. On these challenging tasks, AWR generally learns faster than PPO and RWR.