MOFDIFF: COARSE-GRAINED DIFFUSION FOR METAL-ORGANIC FRAMEWORK DESIGN

Xiang Fu^{1*†} Tian Xie² Andrew S. Rosen^{3,4} Tommi Jaakkola¹ Jake Smith^{2*}

ABSTRACT

Metal—organic frameworks (MOFs) are of immense interest in applications such as gas storage and carbon capture due to their exceptional porosity and tunable chemistry. Their modular nature has enabled the use of template-based methods to generate hypothetical MOFs by combining molecular building blocks in accordance with known network topologies. However, the ability of these methods to identify top-performing MOFs is often hindered by the limited diversity of the resulting chemical space. In this work, we propose MOFDiff: a coarse-grained (CG) diffusion model that generates CG MOF structures through a denoising diffusion process over the coordinates and identities of the building blocks. The all-atom MOF structure is then determined through a novel assembly algorithm. Equivariant graph neural networks are used for the diffusion model to respect the permutational and roto-translational symmetries. We comprehensively evaluate our model's capability to generate valid and novel MOF structures and its effectiveness in designing outstanding MOF materials for carbon capture applications with molecular simulations¹.

1 Introduction

Metal-organic frameworks (MOFs), characterized by their permanent porosity and highly tunable structures, are emerging as a versatile class of materials with applications spanning gas storage (Gomez-Gualdron et al., 2014; Li et al., 2018), gas separations (Lin et al., 2020; Qian et al., 2020), catalysis (Yang & Gates, 2019; Bavykina et al., 2020; Rosen et al., 2022), and drug delivery (Cao et al., 2020; Lawson et al., 2021). These frameworks are constructed from metal ions or clusters ("nodes") coordinated to organic ligands ("linkers"), forming a vast and diverse family of crystal structures (Moghadam et al., 2017). Unlike traditional solid-state materials, MOFs offer unparalleled tunability, as their structure and function can be engineered by varying the choice of metal nodes and organic linkers. The surge in interest surrounding MOFs is evident in the increasing number of research studies dedicated to their synthesis, characterization, and computational design (Kalmutzki et al., 2018; Boyd et al., 2017a; Yusuf et al., 2022).

The modular nature of MOFs naturally lends itself to template-based representations and algorithmic assembly. These algorithms create hypothetical MOFs by connecting metal nodes and organic linkers (collectively, building blocks) along connectivity templates known as topologies (Boyd et al., 2017a; Yaghi, 2020; Lee et al., 2021). Given a combination of topology, metal nodes, and organic linkers, the MOF structure is obtained through heuristic algorithms that arrange the building blocks, aligning them with the vertices and edges designated by the chosen topology, followed by a structural relaxation process based on classical force fields.

The template-based approach to MOF design has led to the use of high-throughput computational screening approaches (Boyd et al., 2019), variational autoencoders (Yao et al., 2021), genetic algo-

¹MIT CSAIL ²Microsoft Research AI4Science

³Department of Materials Science and Engineering, UC Berkeley

⁴Materials Science Division, Lawrence Berkeley National Laboratory

^{*}Correspondence to Xiang Fu (xiangfu@mit.edu) and Jake Smith (jakesmith@microsoft.com).

[†]Work partially done during an internship at Microsoft Research AI4Science.

¹Code available at https://github.com/microsoft/MOFDiff.

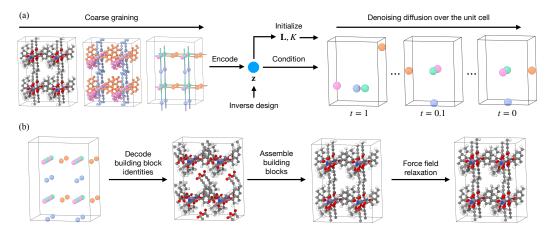


Figure 1: (a) MOFDiff encodes a coarse-grained (CG) representation of MOF structures and decodes CG MOF structures with a denoising diffusion process. To generate a CG MOF structure, the lattice parameters \boldsymbol{L} and the number of building blocks K are predicted from the latent vector \boldsymbol{z} to initialize a random structure. A denoising diffusion process conditional on \boldsymbol{z} generates the building block identities and coordinates. Inverse design is enabled through gradient-based optimization over \boldsymbol{z} in the latent space. (b) The all-atom MOF structure is recovered from the coarse-grained representation through three steps: (1) the building block identities are decoded from the learned representation; (2) building block orientations are randomly initialized, then the assembly algorithm (Figure 4) is run to re-orient the building blocks; (3) the assembled structure goes through an energetic minimization process using the UFF force field. The relaxed structure is then used to compute structural and gas adsorption properties. Atom color code: Zn (purple), O (red), C (gray), N (blue), H (white).

rithms (Day & Wilmer, 2020; Zhou & Wu, 2022; Park et al., 2022), Bayesian optimization (Comlek et al., 2023), and reinforcement learning (Zhang et al., 2019; Park et al., 2023b) to discover new combinations of building blocks and topologies to identify top-performing materials. However, template-based methods enforce a set of pre-curated topology templates and building block identities. This inherently narrows the range of designs these hypothetical MOF construction methods can produce (Moosavi et al., 2020), possibly excluding materials suited for some applications. Therefore, we aim to derive a generative model based on 3D representations of MOFs without the need for pre-defined templates that often rely on chemical intuition.

Diffusion models (Song & Ermon, 2019; Ho et al., 2020; Song et al., 2021) have made significant progress in generating molecular and inorganic crystal structures (Shi et al., 2021; Luo et al., 2021; Xie et al., 2022; Xu et al., 2022; 2023; Hoogeboom et al., 2022; Jing et al., 2022; Corso et al., 2022; Ingraham et al., 2022; Luo et al., 2022; Yim et al., 2023; Watson et al., 2023; Lee et al., 2023; Gruver et al., 2023; Park et al., 2023c; Jiao et al., 2023). Recent work (Park et al., 2023a) also explored using a diffusion model to design linker molecules in specific MOFs. In terms of data characteristics, both inorganic crystals and MOFs are represented as atoms in a unit cell. However, a typical MOF unit cell contains hundreds of atoms (Figure 1), while the most challenging dataset studied in previous works (Xie et al., 2022; Lyngby & Thygesen, 2022) only focused on inorganic crystals with less than 20 atoms in the unit cell. Training a diffusion model for complex MOF systems with atomic-scale resolution is not only technically challenging and computationally expensive but also suffers from extremely poor data efficiency. To name one challenge, without accounting for the internal structures of the metal clusters and the molecular linkers, directly applying diffusion models over the atomic representation of MOFs can very easily lead to unphysical structures for the inorganic nodes and/or organic linkers.

To address the challenges above, we propose MOFDiff, a coarse-grained diffusion model for generating 3D MOF structures that leverages the modular and hierarchical structure of MOFs (Figure 1 (a)). We derive a coarse-grained 3D representation of MOFs, a diffusion process over this CG MOF representation, and an assembly algorithm for recovering the all-atom MOF structure. In our experiments, we adapt the MOF dataset from Boyd et al. 2019 (BW-DB) that contains hypothetical MOF structures and computed property labels related to separation of carbon dioxide (CO₂) from flue gas. We train

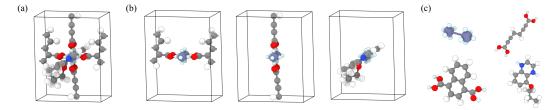


Figure 2: MOF decomposition with connections visualized. Connection points are light blue. (a) A MOF unit cell. (b) For visibility, we visualize the metal node and one other organic linker, one at a time. (c) All four building blocks in this example MOF.

MOFDiff on BW-DB and use MOFDiff to generate and optimize MOF structures for carbon capture. In summary, the contributions of this work are:

- We derive a coarse-grained representation for MOFs where we specify the identities and coordinates of structural building blocks. We propose to learn a contrastive embedding to represent the vast building block design space.
- We formulate a diffusion process for generating coarse-grained MOF 3D structures. We then design an assembling algorithm that, given the identities and coordinates of building blocks, re-orients the building blocks to recover the atomic MOF structures. The generated atomic structures are further refined with force field relaxation (Figure 1 (b)).
- We demonstrate that MOFDiff can generate valid and novel MOF structures. MOFDiff surpasses the scope of previous template-based methods, producing MOFs that extend beyond simple combinations of pre-specified building blocks.
- We use MOFDiff to optimize MOF structures for carbon capture and evaluate the performance of the generated MOFs using molecular simulations. We show that MOFDiff can discover MOFs with exceptional CO₂ adsorption properties with excellent efficiency.

2 REPRESENTATION OF 3D MOF STRUCTURES

Like any solid-state material, a MOF structure can be represented as the periodic arrangement of atoms in 3D space, defined by the infinite extension of a 3-dimensional unit cell. A unit cell that includes N atoms is described by three components: (1) atom types $\mathbf{A}=(a_1,...,a_N)\in\mathbb{A}^N$, where \mathbb{A} denotes the set of all chemical elements; (2) atom coordinates $\mathbf{X}=(\mathbf{x}_1,...,\mathbf{x}_N)\in\mathbb{R}^{N\times 3}$; and (3) periodic lattice $\mathbf{L}=(\mathbf{l}_1,\mathbf{l}_2,\mathbf{l}_3)\in\mathbb{R}^{3\times 3}$. The periodic lattice defines the periodic translation symmetry of the material. Given $\mathbf{M}=(\mathbf{A},\mathbf{X},\mathbf{L})$, the infinite periodic structure is represented as,

$$\{(a_i', \mathbf{x}_i') | a_i' = a_i, \mathbf{x}_i' = \mathbf{x}_i + k_1 \mathbf{l}_1 + k_2 \mathbf{l}_2 + k_3 \mathbf{l}_3, k_1, k_2, k_3 \in \mathbb{Z}\},\tag{1}$$

where k_1, k_2, k_3 are any integers that translate the unit cell using \boldsymbol{L} to tile the entire 3D space. A MOF generative model aims to generate 3-tuples \boldsymbol{M} that correspond to valid², novel, and functional MOFs. As noted in the introduction, prior research (Xie et al., 2022) employed a diffusion model on atomic types and coordinates to produce valid and novel inorganic crystal structures, specifically with fewer than 20 atoms in the unit cell. However, MOFs present a distinct challenge: their unit cells typically comprise tens to hundreds of atoms, composed of a diverse range of metal nodes and organic linkers. Directly applying the atomic diffusion model to MOFs poses formidable learning and computational challenges due to their increased size and complexity. This necessitates a new approach that can leverage the hierarchical nature of MOFs.

Hierarchical representation of MOFs. A coarse-grained 3D structural representation of a MOF can be derived from the coordinates and identities of the building blocks constituting the MOF. Such a representation is attractive, as the number of building blocks (denoted K) in a MOF is generally orders of magnitude smaller than the number of atoms (denoted $N, K \ll N$). We denote a coarse-grained MOF structure with K building blocks as $M^C = (A^C, X^C, L)$. The three components:

²Assessing the validity of MOF 3D structures is hard in practice. We defer our protocol for validity determination to the experiment section.

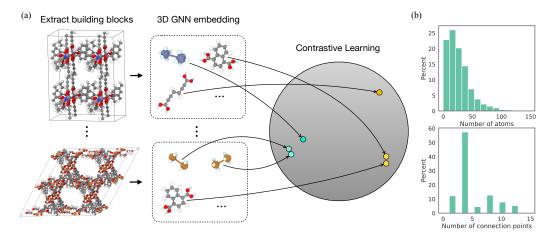


Figure 3: (a) Learning a compact representation of building blocks for CG diffusion. Building blocks are extracted from MOF structures and embedded through a GemNet-OC encoder. The representation is trained through a contrastive learning loss such that similar building blocks have similar embeddings. (b) The distribution of the number of atoms and the distribution of the number of connection points for the building blocks extracted from BW-DB. Atom color code: Cu (brown), Zn (purple), O (red), N (blue), C (gray), H (white).

(1) $A^C = (a_1^C, ..., a_K^C) \in \mathbb{B}^K$ are the identities of the building blocks, where \mathbb{B} denotes the set of all building blocks; (2) $X^C = (x_1^C, ..., x_K^C) \in \mathbb{R}^{K \times 3}$ are the coordinates of the building blocks; (3) L are the lattice parameters. To obtain this coarse-grained representation, we need a systematic procedure to determine which atoms constitute which building blocks. In other words, we need an algorithm to assign the N atoms to K connected components, which correspond to K building blocks.

Luckily, multiple methods have been developed for decomposing MOFs into building blocks based on network topology and MOF chemistry (Bucior et al., 2019; Nandy et al., 2022; Bonneau et al., 2018; Barthel et al., 2018; Li et al., 2014; O'Keeffe & Yaghi, 2012). We employ the metal-oxo algorithm from the popular MOF identification method MOFid (Bucior et al., 2019). Figure 1 (a) demonstrates the coarse-graining process: the atoms of each building block are identified with MOFid and assigned the same color in the visualization. From these segmented atom groups, we can compute the building block coordinates \boldsymbol{X}^C and identities \boldsymbol{A}^C for all K building blocks to construct the coarse-grained representation. Each building block is extracted by removing single bonds that connect it to other building blocks. Every atom that forms such bonds to another building block is then assigned a special pseudo atom, called a connection point, at the midpoint of the original bonds that were removed. Figure 2 illustrates this process. We can now compute building block coordinates \boldsymbol{X}^C by computing the centroid of the connection points for each building block 3 .

The building block identities A^C are, on the other hand, tricky to represent because there is a huge space of possible building blocks for any non-trivial dataset. Furthermore, many building blocks share an identical chemical composition, varying only by small geometric variations and translation/rotation. Example building blocks are visualized in Figure 3 (a). To illustrate the vast space of building blocks, we extracted 2 million building blocks from the training split of the BW-DB dataset (289k MOFs). To quantify the extent of geometric variation among building blocks with the same molecule/metal cluster, we computed the ECFP4 fingerprints (Rogers & Hahn, 2010) for each building block using their molecular graphs and found 242k unique building block identities. This building block space is too large to be represented as a categorical variable in a generative model. A brief introduction to the tools such as MOFid is included in Appendix B.3.

Contrastive representation of building blocks. In order to construct a compact representation of building blocks for diffusion-based modeling, we use a contrastive learning approach (Hadsell et al.,

³We compute the coarse-grained coordinates based on the connection points because the assembly algorithm introduced later relies on matching the connection points to align the building blocks.

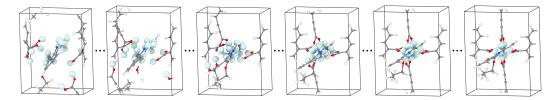


Figure 4: The MOF assembly process. Connection points (light blue) are highlighted for visibility.

2006; Chen et al., 2020) to embed building blocks into a low dimensional latent space. A building block i is encoded as a vector \mathbf{b}_i using a GemNet-OC encoder (Gasteiger et al., 2021; 2022), an SE(3)-invariant graph neural network model. We then train the GNN building block encoder using a contrastive loss to map small geometric variations of the same building block to similar latent vectors in the embedding space. In other words, two building blocks are a positive pair for contrastive learning if they have the same ECFP4 fingerprint. Figure 3 (a) illustrates the contrastive learning process, while Figure 3 (b) shows the distribution of the number of atoms and the distribution of the number of connection points for building blocks extracted from BW-DB. The contrastive loss is defined as:

$$\mathcal{L}_{C} = -\frac{1}{|\boldsymbol{B}|} \sum_{i \in \boldsymbol{B}} \log \frac{\sum_{j \in \boldsymbol{B}_{i}^{+}} \exp(s_{i,j}/\tau)}{\sum_{j \in \boldsymbol{B} \setminus \boldsymbol{B}_{i}^{+}} \exp(s_{i,j}/\tau)}$$
(2)

where \boldsymbol{B} is a training batch, \boldsymbol{B}_i^+ are the other data points in \boldsymbol{B} that have the same ECFP4 fingerprint as $i, s_{i,j}$ is the similarity between building block i and building block j, and τ is the temperature factor. We define $s_{i,j} = \boldsymbol{p}_i^T \boldsymbol{p}_j / (||\boldsymbol{p}_i||||\boldsymbol{p}_j||)$, which is the cosine similarity between projected embeddings \boldsymbol{p}_i and \boldsymbol{p}_j . The projected embedding is obtained by projecting the building block embedding \boldsymbol{b}_i using a multi-layer perceptron (MLP) projection head: $\boldsymbol{p}_i = \text{MLP}(\boldsymbol{b}_i)$. The projection layer is a standard practice in contrastive learning frameworks for improved performance.

With a trained building block encoder, we encode all building blocks extracted from a MOF to construct the building block identities in the coarse-grained representation: $\mathbf{A}^C = (\mathbf{b}_1, ..., \mathbf{b}_K) \in \mathbb{R}^{K \times d}$, where d is the embedding dimension of the contrastive building block encoder (d = 32 for BW-DB). The contrastive embedding allows accurate retrieval through finding the nearest neighbor in the embedding space.

3 MOF DESIGN WITH COARSE-GRAINED DIFFUSION

MOFDiff. Equipped with the CG MOF representation, we encode MOFs as latent vectors and decode MOF structures with conditional diffusion. The MOFDiff model is composed of four components (Figure 1 (a)): (1) A periodic GemNet-OC encoder⁴ that outputs a latent vector $\mathbf{z} = \text{PGNN}_{\mathrm{E}}(\mathbf{M}^C)$; (2) an MLP predictor that predicts the lattice parameters and the number of building blocks from the latent code \mathbf{z} : $\hat{\mathbf{L}}$, $\hat{K} = \text{MLP}_{\mathbf{L},K}(\mathbf{z})$; (3) a periodic GemNet-OC denoiser that denoises random structures to CG MOF structures conditional on the latent code: $\mathbf{s}_{\mathbf{A}^C}$, $\mathbf{s}_{\mathbf{X}^C} = \text{PGNN}_{\mathrm{D}}(\tilde{\mathbf{M}}_{t}^C, \mathbf{z})$, where $\mathbf{s}_{\mathbf{A}^C}$, $\mathbf{s}_{\mathbf{X}^C}$ are the predicted scores for building block identities \mathbf{A}^C and coordinates \mathbf{X}^C , and $\tilde{\mathbf{M}}_{t}^C$ is a noisy CG structure at time t in the diffusion process; (4) an MLP predictor that predicts properties \mathbf{c} (such as CO_2 working capacity) from \mathbf{z} : $\hat{\mathbf{c}} = \mathrm{MLP}_{\mathrm{P}}(\mathbf{z})$.

The first three components are used to generate MOF structures, while the property predictor $\operatorname{MLP_P}$ can be used for property-driven inverse design. To sample a CG MOF structure from MOFDiff, we follow three steps: (1) randomly sample a latent code $z \sim \mathcal{N}(\mathbf{0}, \mathbf{I})$; (2) decode the lattice parameters \boldsymbol{L} and the number of building blocks K from \boldsymbol{z} , use \boldsymbol{L} and \boldsymbol{z} to initialize a random coarse-grained MOF structure $\tilde{\boldsymbol{M}}^C = (\tilde{\boldsymbol{A}}^C, \tilde{\boldsymbol{X}}^C, \boldsymbol{L})$; (3) generate the coarse-grained MOF structure $\boldsymbol{M}^C = (\boldsymbol{A}^C, \boldsymbol{X}^C, \boldsymbol{L})$ through the denoising diffusion process conditional on \boldsymbol{z} . Given the final building block embedding $\boldsymbol{A}^C \in \mathbb{R}^{K \times d}$, we decode the building block identities by finding the nearest neighbors in the building block embedding space of the training set. More details on the training and diffusion processes and the training schematics (Figure 10) are included in Appendix B.1.

⁴We refer interested readers to Xie & Grossman 2018; Chen et al. 2019; Xie et al. 2022 for details about handling periodicity in graph neural networks.

Recover all-atom MOF structures. The orientations of building blocks are not specified by the CG MOF representation, but they can be determined by forming connections between the building blocks. We design an assembly algorithm that optimizes the building block orientations to match the connection points of adjacent building blocks such that the MOF becomes connected (visualized in Figure 4). This optimization algorithm places Gaussian densities at the position of each connection point and maximizes the overlap of these densities between compatible connection points. Two connection points are compatible if they come from two different building blocks: one is from a metal atom, and the other is from a non-metal atom (Figure 2). The radius of the Gaussian densities is gradually reduced in the optimization process: at the beginning, the radius is high, so the optimization problem is smoother, and it is simpler to find an approximate solution. At the end of optimization, the radius of the densities is small, so the algorithm can find accurate orientations for matching the connection points closely. This overlap-based loss function is differentiable with regard to the building block orientation, and we optimize for the building block orientations using the L-BFGS optimizer (Byrd et al., 1995). Details regarding the assembly algorithm are included in Appendix B.2.

The assembly algorithm outputs an all-atom MOF structure that is fed to a structural relaxation procedure using the UFF force field (Rappé et al., 1992). We modify a relaxation workflow from previous work (Nandy et al., 2023) implemented with LAMMPS (Thompson et al., 2022) and LAMMPS Interface (Boyd et al., 2017b) to refine both atomic positions and the lattice parameters using the conjugate gradient algorithm.

Full generation process. Six steps are needed to generate a MOF structure: (1) sample a latent vector z; (2) decode the lattice parameters L and the number of building blocks K from z, use L and K to initialize a random coarse-grained MOF structure; (3) generate the coarse-grained MOF structure through the denoising diffusion process conditional on z; (4) decode the building block identities by finding their nearest neighbors from the building block vocabulary; (5) use the assembly algorithm to re-orient building blocks such that compatible connection points' overlap is maximized; (6) relax the all-atom structure using the UFF force field to refine the lattice parameter and atomic coordinates. All steps are demonstrated in Figure 1.

4 EXPERIMENTS

Our experiments aim to evaluate two capabilities of MOFDiff:

- 1. Can MOFDiff generate valid and novel MOF structures?
- 2. Can MOFDiff design functional MOF structures optimized for carbon capture?

We train and evaluate our method on the BW-DB dataset, which contains 304k MOFs with less than 20 building blocks (as defined by the metal-oxo decomposition algorithm) from the 324k MOFs in Boyd et al. 2019. We limit the size of MOFs within the dataset under the hypothesis that MOFs with extremely large primitive cells may be difficult to synthesize. The median lattice constant in the primitive cell of an experimentally realized MOF in the Computation-Ready, Experiment (CoRE) MOF 2019 dataset is, for example, only 13.8 Å (Chung et al., 2019). We use 289k MOFs (95%) for training and the rest for validation. We do not keep a test split, as we evaluate our generative model on random sampling and inverse design capabilities. On average, each MOF contains 185 atoms (6.9 building blocks) in the unit cell; each building block contains 26.8 atoms on average.

4.1 GENERATE VALID AND NOVEL MOF STRUCTURES

Determine the validity and novelty of MOF structures. Assessing MOF validity is generally challenging. We employ a series of validity checks:

- 1. The number of metal connection points and the number of non-metal connection points should be equal. We call this criterion Matched Connection.
- 2. The MOF atomic structure should successfully converge in the force field relaxation process.
- 3. For the relaxed structure, we adopt MOFChecker (Jablonka, 2023) to check validity. MOFChecker includes a variety of criteria: the presence of metal and organic elements,

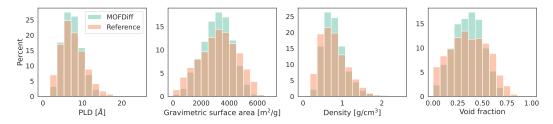


Figure 5: MOFDiff samples match the reference distribution for various structural properties.

porosity, no overlapping atoms, no non-physical atomic valences or coordination environments, no atoms or molecules disconnected from the primary MOF structure, and no excessively large atomic charges. We refer interested readers to Jablonka 2023 for details.

We say a MOF structure is **valid** if all three criteria above are satisfied. For novelty, we adopt the MOF identifier extracted by MOFid and say a MOF is **novel** if its MOFid differs from any other MOFs in the training dataset. We also count the number of **unique** generations by filtering out replicate samples using their MOFid. We are ultimately interested in the valid, novel, and unique (VNU) MOFs discovered.

MOFDiff generates valid and novel MOFs. A prerequisite for functional MOF design is the capability to generate novel and valid MOF structures. We randomly sample 10,000 latent vectors from $\mathcal{N}(\mathbf{0}, \mathbf{I})$, decode through MOFDiff, assemble, and apply force field relaxation to obtain the atomic structures. Figure 6 shows the number of MOFs satisfying the validity and novelty criteria: out of the 10,000 generations, 5,865 samples satisfy the matching connection criterion; 3012 samples satisfy the validity criteria, and 2998 MOFs are valid, novel, and unique. To evaluate the structural diversity of the MOFDiff samples, we investigate the distribution of four important structural properties calculated with Zeo++ (Willems et al., 2012): the diameter of the smallest passage in the pore structure, or pore limiting diameter (PLD); the surface area per unit mass, or

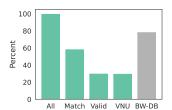


Figure 6: The validity of MOFDiff samples for increasingly strict criteria. "Match" stands for matched connection. "VNU" stands for valid, novel, and unique. Almost all valid samples are also novel and unique. The last column shows the validity percentage of BW-DB under our criteria.

gravimetric surface area; the mass per unit volume, or density; and the ratio of total pore volume to total cell volume, or void fraction (Martin & Haranczyk, 2014). These structural properties, which characterize the geometry of the pore network within the MOF, have been shown to correlate directly with important properties of the bulk material (Krishnapriyan et al., 2020). The distributions of MOFDiff samples and the reference distribution of BW-DB are shown in Figure 5. We observe that the property distribution of generated samples matches well with the reference distribution of BW-DB, covering a wide range of property values.

4.2 OPTIMIZE MOFS FOR CARBON CAPTURE

Climate change is one of the most significant and urgent challenges that humanity needs to address. Carbon capture is one of the few technologies that can mitigate current CO₂ emissions, for which MOFs are promising candidate materials (Trickett et al., 2017; Ding et al., 2019). In this experiment, we evaluate MOFDiff's capability to optimize MOF structures for use as CO₂-selective sorbents in point-capture applications.

Molecular simulations for gas adsorption property calculations. For faithful evaluation, we carry out grand canonical Monte Carlo (GCMC) simulations to calculate the gas adsorption properties of MOF structures. We implement the protocol for simulation of CO_2 separation from simulated flue gas with vacuum swing regeneration proposed in Boyd et al. 2019 from scratch, using equlp to calculate per-atom charges on the MOF (Kadantsev et al., 2013; Rappe & Goddard III, 1991) and RASPA2 to carry out GCMC simulations (Dubbeldam et al., 2016) since the original simulation code is not publicly available. Parameters for CO_2 and N_2 were taken from Garcia-Sanchez et al. 2009 and

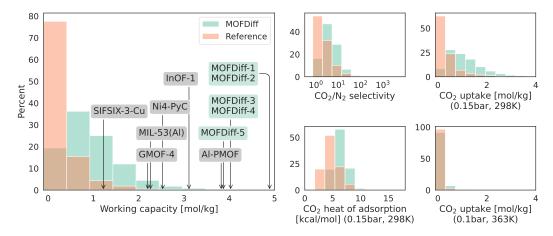


Figure 7: CO₂ adsorption properties for MOFDiff optimized samples (top-5 annotated with green boxes) compared to the reference distribution and selected literature MOFs (grey boxes). The four small panels breakdown working capacity to more fundamental gas adsorption properties.

TraPPE (Potoff & Siepmann, 2001), respectively. Under this protocol, the adsorption stage considers the flue exhaust a mixture of CO_2 and N_2 at a ratio of 0.15:0.85 at 298 K and a total pressure of 1 bar. The regeneration stage uses a temperature of 363 K and a vacuum pressure of 0.1 bar for desorption.

The key property for practical carbon capture purposes is high CO₂ working capacity, the net quantity of CO₂ capturable by a given quantity of MOF in an adsorption/desorption cycle. Several factors contribute to a high working capacity, such as the CO₂ selectivity over N₂, CO₂/N₂ uptake for each condition, and CO₂ heat of adsorption, which reflects the average binding energy of the adsorbing gas molecules. In the appendix, Figure 11 shows the benchmark results of our implementation compared to the original labels of BW-DB, which demonstrate a strong positive correlation with our implementation underestimating the original labels by an average of around 30%. MOFDiff is trained over the original BW-DB labels and uses latent-space optimization to maximize the BW-DB property values. In the final evaluation, we use our re-implemented simulation code.

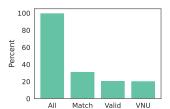


Figure 8: The validity of MOFDiff samples optimized for CO₂ working capacity. Almost all valid samples are also novel and unique.

MOFDiff discovers promising candidates for carbon capture.

We randomly sample 10,000 MOFs from the training dataset and encode these MOFs to get 10,000 latent vectors. We use the Adam optimizer (Kingma & Ba, 2015) to maximize the model-predicted CO₂ working capacity for 5,000 steps with a learning rate of 0.0003. The resulting optimized latent vectors are then decoded, assembled, and relaxed. After conducting the validity checks described in Section 4.1, we find 2054 MOFs that are valid, novel, and unique (Figure 7 (a)). These 2054 MOFs are then simulated with our GCMC workflow to compute gas adsorption properties. Given the systematic differences between the original labels of BW-DB and those calculated with our reimplemented GCMC workflow, we randomly sampled 5,000 MOFs from the BW-DB dataset and recalculated the gas adsorption properties using our GCMC workflow to provide a fair baseline for comparison. Figure 7 shows the CO₂ working capacity distribution of the BW-DB MOFs and the MOFDiff optimized MOFs: the MOFs generated by MOFDiff have significantly higher CO₂ working capacity. The four smaller panels break down the contributions to CO₂ working capacity from CO₂/N₂ selectivity, CO₂ heat of adsorption, as well as CO₂ uptake at the adsorption (0.15 bar, 298 K) and the desorption stages (0.1 bar, 363 K). We observe that MOFDiff generates a distribution of MOFs that are more selective towards CO2, have higher CO2 uptakes under adsorption conditions, and bind more strongly to CO₂.

From an efficiency perspective, GCMC simulations take orders of magnitude more computational time (tens of minutes to hours) than other components of the MOF design pipeline (seconds to tens of seconds). These simulations can also be made more accurate at significantly higher computational

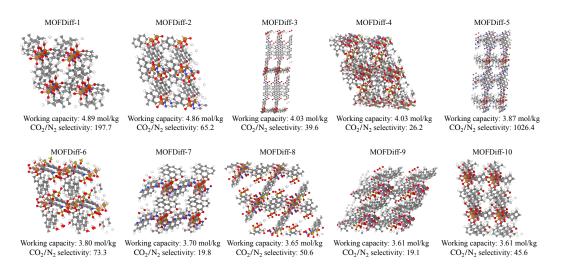


Figure 9: The top ten samples from MOFDiff in terms of the highest CO₂ working capacity. Atom color code: Cu (brown), Zn (purple), S (yellow), O (red), N (blue), C (gray), H (white).

costs (days) by converging sampling to tighter confidence intervals or using more advanced techniques, such as including blocking spheres, which prohibit Monte Carlo insertion of gas molecules into kinetically prohibited pores of the MOF, and calculating atomic charges with density functional theory (DFT). Therefore, the efficiency of a MOF design pipeline can be evaluated by the average number of GCMC simulations required to find one qualifying MOF for carbon capture applications. Naively sampling from the BW-DB dataset requires, on average, 58.1 GCMC simulations to find one MOF with a working capacity of more than 2 mol/kg. For MOFDiff, only 14.6 GCMC simulations are needed to find one MOF with a working capacity of more than 2 mol/kg, a 75% decrease in compute cost per candidate structure.

Compare to carbon capture MOFs from literature. Beyond efficiency, MOFDiff's generation flexibility also allows it to discover top MOF candidates that are outstanding for carbon capture. We compute gas adsorption properties of 27 MOFs that have been investigated for CO₂ adsorption from previous literature (Madden et al., 2017; Coelho et al., 2016; González-Zamora & Ibarra, 2017; Boyd et al., 2019; Yao et al., 2021) using our GCMC simulation workflow. We compare the gas adsorption properties of the top ten MOFs discovered from our 10,000 samples (visualized in Figure 9) to these 27 MOFs in Table 1 of Appendix C and annotate selected MOFs in Figure 7. MOFDiff can discover highly promising candidates, making up 9 out of the top 10 MOFs. In particular, Al-PMOF is the top MOF selected by authors of Boyd et al. 2019 from BW-DB. GMOF-1 to GMOF-9 are the top carbon capture candidates proposed in Yao et al. 2021. This comparison confirms MOFDiff's capability in advancing functional MOF design.

5 CONCLUSION

We proposed MOFDiff, a coarse-grained diffusion model for metal—organic framework design. Our work presents a complete pipeline of representation, generative model, structural relaxation, and molecular simulation to address a specific carbon capture materials design problem. To design 3D MOF structures without using pre-defined templates, we derive a coarse-grained representation and the corresponding diffusion process. We then design an assembly algorithm to realize the all-atom MOF structures and characterize their properties with molecular simulations. MOFDiff can generate valid and novel MOF structures covering a wide range of structural properties as well as optimize MOFs for carbon capture applications that surpass state-of-the-art MOFs in molecular simulations.

ACKNOWLEDGMENTS

We thank Karin Strauss, Bichlien Nguyen, Yuan-Jyue Chen, Daniel Zügner, Gabriel Corso, Bowen Jing, Hannes Stärk, and the rest of Microsoft Research AI4Science members and TJ group members for their helpful comments and suggestions. The authors acknowledge Peter Boyd and Christopher

Wilmer for their advice on the replication of previously reported adsorption simulation methods. X. F. and T. J. acknowledge support from the MIT-GIST collaboration. A. S. R. acknowledges support via a Miller Research Fellowship from the Miller Institute for Basic Research in Science, University of California, Berkeley.

REFERENCES

- Senja Barthel, Eugeny V Alexandrov, Davide M Proserpio, and Berend Smit. Distinguishing metalorganic frameworks. *Crystal growth & design*, 18(3):1738–1747, 2018.
- Simon Batzner, Albert Musaelian, Lixin Sun, Mario Geiger, Jonathan P Mailoa, Mordechai Kornbluth, Nicola Molinari, Tess E Smidt, and Boris Kozinsky. E (3)-equivariant graph neural networks for data-efficient and accurate interatomic potentials. *Nature communications*, 13(1):1–11, 2022.
- Anastasiya Bavykina, Nikita Kolobov, Il Son Khan, Jeremy A Bau, Adrian Ramirez, and Jorge Gascon. Metal–organic frameworks in heterogeneous catalysis: recent progress, new trends, and future perspectives. *Chemical reviews*, 120(16):8468–8535, 2020.
- Charlotte Bonneau, Michael O'Keeffe, Davide M Proserpio, Vladislav A Blatov, Stuart R Batten, Susan A Bourne, Myoung Soo Lah, Jean-Guillaume Eon, Stephen T Hyde, Seth B Wiggin, et al. Deconstruction of crystalline networks into underlying nets: Relevance for terminology guidelines and crystallographic databases. *Crystal Growth & Design*, 18(6):3411–3418, 2018.
- Peter G Boyd, Yongjin Lee, and Berend Smit. Computational development of the nanoporous materials genome. *Nature Reviews Materials*, 2(8):1–15, 2017a.
- Peter G Boyd, Seyed Mohamad Moosavi, Matthew Witman, and Berend Smit. Force-field prediction of materials properties in metal-organic frameworks. *The journal of physical chemistry letters*, 8 (2):357–363, 2017b.
- Peter G Boyd, Arunraj Chidambaram, Enrique García-Díez, Christopher P Ireland, Thomas D Daff, Richard Bounds, Andrzej Gładysiak, Pascal Schouwink, Seyed Mohamad Moosavi, M Mercedes Maroto-Valer, et al. Data-driven design of metal—organic frameworks for wet flue gas co2 capture. *Nature*, 576(7786):253–256, 2019.
- Benjamin J Bucior, Andrew S Rosen, Maciej Haranczyk, Zhenpeng Yao, Michael E Ziebel, Omar K Farha, Joseph T Hupp, J Ilja Siepmann, Alán Aspuru-Guzik, and Randall Q Snurr. Identification schemes for metal—organic frameworks to enable rapid search and cheminformatics analysis. *Crystal Growth & Design*, 19(11):6682–6697, 2019.
- Richard H Byrd, Peihuang Lu, Jorge Nocedal, and Ciyou Zhu. A limited memory algorithm for bound constrained optimization. *SIAM Journal on scientific computing*, 16(5):1190–1208, 1995.
- Ruojin Cai, Guandao Yang, Hadar Averbuch-Elor, Zekun Hao, Serge Belongie, Noah Snavely, and Bharath Hariharan. Learning gradient fields for shape generation. In *Computer Vision–ECCV* 2020: 16th European Conference, Glasgow, UK, August 23–28, 2020, Proceedings, Part III 16, pp. 364–381. Springer, 2020.
- Jian Cao, Xuejiao Li, and Hongqi Tian. Metal-organic framework (mof)-based drug delivery. Current medicinal chemistry, 27(35):5949–5969, 2020.
- Lowik Chanussot, Abhishek Das, Siddharth Goyal, Thibaut Lavril, Muhammed Shuaibi, Morgane Riviere, Kevin Tran, Javier Heras-Domingo, Caleb Ho, Weihua Hu, et al. Open catalyst 2020 (oc20) dataset and community challenges. *Acs Catalysis*, 11(10):6059–6072, 2021.
- Chi Chen, Weike Ye, Yunxing Zuo, Chen Zheng, and Shyue Ping Ong. Graph networks as a universal machine learning framework for molecules and crystals. *Chemistry of Materials*, 31(9):3564–3572, 2019.
- Ting Chen, Simon Kornblith, Mohammad Norouzi, and Geoffrey Hinton. A simple framework for contrastive learning of visual representations. In *International conference on machine learning*, pp. 1597–1607. PMLR, 2020.

- Yongchul G Chung, Emmanuel Haldoupis, Benjamin J Bucior, Maciej Haranczyk, Seulchan Lee, Hongda Zhang, Konstantinos D Vogiatzis, Marija Milisavljevic, Sanliang Ling, Jeffrey S Camp, et al. Advances, updates, and analytics for the computation-ready, experimental metal–organic framework database: Core mof 2019. *Journal of Chemical & Engineering Data*, 64(12):5985–5998, 2019.
- Juliana A Coelho, Ana Mafalda Ribeiro, Alexandre FP Ferreira, Sebastiao MP Lucena, Alirio E Rodrigues, and Diana CS de Azevedo. Stability of an al-fumarate mof and its potential for co2 capture from wet stream. *Industrial & Engineering Chemistry Research*, 55(7):2134–2143, 2016.
- Yigitcan Comlek, Thang Duc Pham, Randall Q. Snurr, and Wei Chen. Rapid design of top-performing metal-organic frameworks with qualitative representations of building blocks. *npj Computational Materials*, 9(1):170, 2023.
- Gabriele Corso, Hannes Stärk, Bowen Jing, Regina Barzilay, and Tommi Jaakkola. Diffdock: Diffusion steps, twists, and turns for molecular docking. *arXiv preprint arXiv:2210.01776*, 2022.
- Brian A Day and Christopher E Wilmer. Genetic algorithm design of mof-based gas sensor arrays for co2-in-air sensing. *Sensors*, 20(3):924, 2020.
- Meili Ding, Robinson W Flaig, Hai-Long Jiang, and Omar M Yaghi. Carbon capture and conversion using metal—organic frameworks and mof-based materials. *Chemical Society Reviews*, 48(10): 2783–2828, 2019.
- David Dubbeldam, Sofía Calero, Donald E Ellis, and Randall Q Snurr. Raspa: molecular simulation software for adsorption and diffusion in flexible nanoporous materials. *Molecular Simulation*, 42 (2):81–101, 2016.
- William Falcon and The PyTorch Lightning team. PyTorch Lightning, March 2019. URL https://github.com/Lightning-AI/lightning.
- Matthias Fey and Jan E. Lenssen. Fast graph representation learning with PyTorch Geometric. In *ICLR Workshop on Representation Learning on Graphs and Manifolds*, 2019.
- Almudena Garcia-Sanchez, Conchi O Ania, José B Parra, David Dubbeldam, Thijs JH Vlugt, Rajamani Krishna, and Sofia Calero. Transferable force field for carbon dioxide adsorption in zeolites. *The Journal of Physical Chemistry C*, 113(20):8814–8820, 2009.
- Johannes Gasteiger, Janek Groß, and Stephan Günnemann. Directional message passing for molecular graphs. *arXiv preprint arXiv:2003.03123*, 2020.
- Johannes Gasteiger, Florian Becker, and Stephan Günnemann. Gemnet: Universal directional graph neural networks for molecules. *Advances in Neural Information Processing Systems*, 34: 6790–6802, 2021.
- Johannes Gasteiger, Muhammed Shuaibi, Anuroop Sriram, Stephan Günnemann, Zachary Ward Ulissi, C. Lawrence Zitnick, and Abhishek Das. Gemnet-OC: Developing graph neural networks for large and diverse molecular simulation datasets. *Transactions on Machine Learning Research*, 2022. URL https://openreview.net/forum?id=u8tvSxm4Bs.
- Diego A Gomez-Gualdron, Oleksii V Gutov, Vaiva Krungleviciute, Bhaskarjyoti Borah, Joseph E Mondloch, Joseph T Hupp, Taner Yildirim, Omar K Farha, and Randall Q Snurr. Computational design of metal—organic frameworks based on stable zirconium building units for storage and delivery of methane. *Chemistry of Materials*, 26(19):5632–5639, 2014.
- Eduardo González-Zamora and Ilich A Ibarra. Co 2 capture under humid conditions in metal—organic frameworks. *Materials Chemistry Frontiers*, 1(8):1471–1484, 2017.
- Nate Gruver, Samuel Stanton, Nathan C Frey, Tim GJ Rudner, Isidro Hotzel, Julien Lafrance-Vanasse, Arvind Rajpal, Kyunghyun Cho, and Andrew Gordon Wilson. Protein design with guided discrete diffusion. *arXiv preprint arXiv:2305.20009*, 2023.

- Raia Hadsell, Sumit Chopra, and Yann LeCun. Dimensionality reduction by learning an invariant mapping. In 2006 IEEE computer society conference on computer vision and pattern recognition (CVPR'06), volume 2, pp. 1735–1742. IEEE, 2006.
- Irina Higgins, Loic Matthey, Arka Pal, Christopher Burgess, Xavier Glorot, Matthew Botvinick, Shakir Mohamed, and Alexander Lerchner. beta-vae: Learning basic visual concepts with a constrained variational framework. In *International conference on learning representations*, 2016.
- Jonathan Ho, Ajay Jain, and Pieter Abbeel. Denoising diffusion probabilistic models. *Advances in neural information processing systems*, 33:6840–6851, 2020.
- Emiel Hoogeboom, Victor Garcia Satorras, Clément Vignac, and Max Welling. Equivariant diffusion for molecule generation in 3d. In *International conference on machine learning*, pp. 8867–8887. PMLR, 2022.
- John Ingraham, Max Baranov, Zak Costello, Vincent Frappier, Ahmed Ismail, Shan Tie, Wujie Wang, Vincent Xue, Fritz Obermeyer, Andrew Beam, et al. Illuminating protein space with a programmable generative model. *BioRxiv*, pp. 2022–12, 2022.
- Kevin Maik Jablonka. mofchecker, June 2023. URL https://github.com/kjappelbaum/mofchecker.
- Rui Jiao, Wenbing Huang, Peijia Lin, Jiaqi Han, Pin Chen, Yutong Lu, and Yang Liu. Crystal structure prediction by joint equivariant diffusion. *arXiv* preprint arXiv:2309.04475, 2023.
- Bowen Jing, Gabriele Corso, Jeffrey Chang, Regina Barzilay, and Tommi Jaakkola. Torsional diffusion for molecular conformer generation. *Advances in Neural Information Processing Systems*, 35:24240–24253, 2022.
- Ian T Jolliffe. Principal component analysis for special types of data. Springer, 2002.
- Eugene S Kadantsev, Peter G Boyd, Thomas D Daff, and Tom K Woo. Fast and accurate electrostatics in metal organic frameworks with a robust charge equilibration parameterization for high-throughput virtual screening of gas adsorption. *The Journal of Physical Chemistry Letters*, 4 (18):3056–3061, 2013.
- Markus J Kalmutzki, Nikita Hanikel, and Omar M Yaghi. Secondary building units as the turning point in the development of the reticular chemistry of mofs. *Science advances*, 4(10):eaat9180, 2018.
- Diederik Kingma and Jimmy Ba. Adam: A method for stochastic optimization. In *International Conference on Learning Representations (ICLR)*, San Diego, CA, USA, 2015.
- Aditi S Krishnapriyan, Maciej Haranczyk, and Dmitriy Morozov. Topological descriptors help predict guest adsorption in nanoporous materials. *The Journal of Physical Chemistry C*, 124(17): 9360–9368, 2020.
- Harrison D Lawson, S Patrick Walton, and Christina Chan. Metal—organic frameworks for drug delivery: a design perspective. ACS applied materials & interfaces, 13(6):7004–7020, 2021.
- Jin Sub Lee, Jisun Kim, and Philip M Kim. Score-based generative modeling for de novo protein design. *Nature Computational Science*, pp. 1–11, 2023.
- Sangwon Lee, Baekjun Kim, Hyun Cho, Hooseung Lee, Sarah Yunmi Lee, Eun Seon Cho, and Jihan Kim. Computational screening of trillions of metal—organic frameworks for high-performance methane storage. *ACS Applied Materials & Interfaces*, 13(20):23647–23654, 2021.
- Hao Li, Kecheng Wang, Yujia Sun, Christina T Lollar, Jialuo Li, and Hong-Cai Zhou. Recent advances in gas storage and separation using metal–organic frameworks. *Materials Today*, 21(2): 108–121, 2018.
- Mian Li, Dan Li, Michael O'Keeffe, and Omar M Yaghi. Topological analysis of metal–organic frameworks with polytopic linkers and/or multiple building units and the minimal transitivity principle. *Chemical reviews*, 114(2):1343–1370, 2014.

- Rui-Biao Lin, Shengchang Xiang, Wei Zhou, and Banglin Chen. Microporous metal-organic framework materials for gas separation. *Chem*, 6(2):337–363, 2020.
- Yi Liu, Limei Wang, Meng Liu, Xuan Zhang, Bora Oztekin, and Shuiwang Ji. Spherical message passing for 3d graph networks. *arXiv preprint arXiv:2102.05013*, 2021.
- Shitong Luo and Wei Hu. Diffusion probabilistic models for 3d point cloud generation. In *Proceedings* of the IEEE/CVF Conference on Computer Vision and Pattern Recognition, pp. 2837–2845, 2021.
- Shitong Luo, Chence Shi, Minkai Xu, and Jian Tang. Predicting molecular conformation via dynamic graph score matching. Advances in Neural Information Processing Systems, 34:19784–19795, 2021.
- Shitong Luo, Yufeng Su, Xingang Peng, Sheng Wang, Jian Peng, and Jianzhu Ma. Antigen-specific antibody design and optimization with diffusion-based generative models for protein structures. *Advances in Neural Information Processing Systems*, 35:9754–9767, 2022.
- Peder Lyngby and Kristian Sommer Thygesen. Data-driven discovery of 2d materials by deep generative models. *npj Computational Materials*, 8(1):232, 2022.
- David G Madden, Hayley S Scott, Amrit Kumar, Kai-Jie Chen, Rana Sanii, Alankriti Bajpai, Matteo Lusi, Teresa Curtin, John J Perry, and Michael J Zaworotko. Flue-gas and direct-air capture of co2 by porous metal—organic materials. *Philosophical Transactions of the Royal Society A: Mathematical, Physical and Engineering Sciences*, 375(2084):20160025, 2017.
- Richard Luis Martin and Maciej Haranczyk. Construction and characterization of structure models of crystalline porous polymers. *Crystal growth & design*, 14(5):2431–2440, 2014.
- Peyman Z Moghadam, Aurelia Li, Seth B Wiggin, Andi Tao, Andrew GP Maloney, Peter A Wood, Suzanna C Ward, and David Fairen-Jimenez. Development of a cambridge structural database subset: a collection of metal-organic frameworks for past, present, and future. *Chemistry of Materials*, 29(7):2618–2625, 2017.
- Seyed Mohamad Moosavi, Aditya Nandy, Kevin Maik Jablonka, Daniele Ongari, Jon Paul Janet, Peter G Boyd, Yongjin Lee, Berend Smit, and Heather J Kulik. Understanding the diversity of the metal-organic framework ecosystem. *Nature communications*, 11(1):1–10, 2020.
- Albert Musaelian, Simon Batzner, Anders Johansson, Lixin Sun, Cameron J Owen, Mordechai Kornbluth, and Boris Kozinsky. Learning local equivariant representations for large-scale atomistic dynamics. *arXiv* preprint arXiv:2204.05249, 2022.
- Aditya Nandy, Gianmarco Terrones, Naveen Arunachalam, Chenru Duan, David W Kastner, and Heather J Kulik. Mofsimplify, machine learning models with extracted stability data of three thousand metal—organic frameworks. *Scientific Data*, 9(1):74, 2022.
- Aditya Nandy, Shuwen Yue, Changhwan Oh, Chenru Duan, Gianmarco G Terrones, Yongchul G Chung, and Heather J Kulik. A database of ultrastable mofs reassembled from stable fragments with machine learning models. *Matter*, 6(5):1585–1603, 2023.
- Michael O'Keeffe and Omar M Yaghi. Deconstructing the crystal structures of metal–organic frameworks and related materials into their underlying nets. *Chemical reviews*, 112(2):675–702, 2012.
- Hyun Park, Xiaoli Yan, Ruijie Zhu, EA Huerta, Santanu Chaudhuri, Donny Cooper, Ian Foster, and Emad Tajkhorshid. Ghp-mofassemble: Diffusion modeling, high throughput screening, and molecular dynamics for rational discovery of novel metal-organic frameworks for carbon capture at scale. *arXiv preprint arXiv:2306.08695*, 2023a.
- Hyunsoo Park, Sauradeep Majumdar, Xiaoqi Zhang, Jihan Kim, and Berend Smit. Inverse design of metal-organic frameworks for direct air capture of co2 via deep reinforcement learning. *ChemRxiv*, 2023b.

- Junkil Park, Yunsung Lim, Sangwon Lee, and Jihan Kim. Computational design of metal-organic frameworks with unprecedented high hydrogen working capacity and high synthesizability. *Chemistry of Materials*, 35(1):9–16, 2022.
- Junkil Park, Aseem Partap Singh Gill, Seyed Mohamad Moosavi, and JIHAN KIM. Inverse design of porous materials: A diffusion model approach. ChemRxiv, 2023c.
- Adam Paszke, Sam Gross, Francisco Massa, Adam Lerer, James Bradbury, Gregory Chanan, Trevor Killeen, Zeming Lin, Natalia Gimelshein, Luca Antiga, et al. Pytorch: An imperative style, high-performance deep learning library. Advances in neural information processing systems, 32, 2019.
- Jeffrey J Potoff and J Ilja Siepmann. Vapor–liquid equilibria of mixtures containing alkanes, carbon dioxide, and nitrogen. *AIChE journal*, 47(7):1676–1682, 2001.
- Qihui Qian, Patrick A Asinger, Moon Joo Lee, Gang Han, Katherine Mizrahi Rodriguez, Sharon Lin, Francesco M Benedetti, Albert X Wu, Won Seok Chi, and Zachary P Smith. Mof-based membranes for gas separations. *Chemical reviews*, 120(16):8161–8266, 2020.
- Zhuoran Qiao, Matthew Welborn, Animashree Anandkumar, Frederick R Manby, and Thomas F Miller. Orbnet: Deep learning for quantum chemistry using symmetry-adapted atomic-orbital features. *The Journal of chemical physics*, 153(12), 2020.
- Anthony K Rappe and William A Goddard III. Charge equilibration for molecular dynamics simulations. *The Journal of Physical Chemistry*, 95(8):3358–3363, 1991.
- Anthony K Rappé, Carla J Casewit, KS Colwell, William A Goddard III, and W Mason Skiff. Uff, a full periodic table force field for molecular mechanics and molecular dynamics simulations. *Journal of the American chemical society*, 114(25):10024–10035, 1992.
- David Rogers and Mathew Hahn. Extended-connectivity fingerprints. *Journal of chemical information and modeling*, 50(5):742–754, 2010.
- Andrew S Rosen, Justin M Notestein, and Randall Q Snurr. Realizing the data-driven, computational discovery of metal-organic framework catalysts. *Current Opinion in Chemical Engineering*, 35: 100760, 2022.
- Kristof Schütt, Pieter-Jan Kindermans, Huziel Enoc Sauceda Felix, Stefan Chmiela, Alexandre Tkatchenko, and Klaus-Robert Müller. Schnet: A continuous-filter convolutional neural network for modeling quantum interactions. *Advances in neural information processing systems*, 30, 2017.
- Chence Shi, Shitong Luo, Minkai Xu, and Jian Tang. Learning gradient fields for molecular conformation generation. In *International conference on machine learning*, pp. 9558–9568. PMLR, 2021.
- Yang Song and Stefano Ermon. Generative modeling by estimating gradients of the data distribution. *Advances in Neural Information Processing Systems*, 32, 2019.
- Yang Song, Jascha Sohl-Dickstein, Diederik P Kingma, Abhishek Kumar, Stefano Ermon, and Ben Poole. Score-based generative modeling through stochastic differential equations. In *International Conference on Learning Representations*, 2021. URL https://openreview.net/forum?id=PxTIG12RRHS.
- Alexander Stukowski. Visualization and analysis of atomistic simulation data with OVITO-the Open Visualization Tool. *MODELLING AND SIMULATION IN MATERIALS SCIENCE AND ENGINEERING*, 18(1), JAN 2010. ISSN 0965-0393. doi: {10.1088/0965-0393/18/1/015012}.
- Nathaniel Thomas, Tess Smidt, Steven Kearnes, Lusann Yang, Li Li, Kai Kohlhoff, and Patrick Riley. Tensor field networks: Rotation-and translation-equivariant neural networks for 3d point clouds. *arXiv* preprint arXiv:1802.08219, 2018.
- A. P. Thompson, H. M. Aktulga, R. Berger, D. S. Bolintineanu, W. M. Brown, P. S. Crozier, P. J. in 't Veld, A. Kohlmeyer, S. G. Moore, T. D. Nguyen, R. Shan, M. J. Stevens, J. Tranchida, C. Trott, and S. J. Plimpton. LAMMPS a flexible simulation tool for particle-based materials modeling at the atomic, meso, and continuum scales. *Comp. Phys. Comm.*, 271:108171, 2022.

- Christopher A Trickett, Aasif Helal, Bassem A Al-Maythalony, Zain H Yamani, Kyle E Cordova, and Omar M Yaghi. The chemistry of metal–organic frameworks for co2 capture, regeneration and conversion. *Nature Reviews Materials*, 2(8):1–16, 2017.
- Limei Wang, Yi Liu, Yuchao Lin, Haoran Liu, and Shuiwang Ji. Comenet: Towards complete and efficient message passing for 3d molecular graphs. *Advances in Neural Information Processing Systems*, 35:650–664, 2022.
- Joseph L Watson, David Juergens, Nathaniel R Bennett, Brian L Trippe, Jason Yim, Helen E Eisenach, Woody Ahern, Andrew J Borst, Robert J Ragotte, Lukas F Milles, et al. De novo design of protein structure and function with rfdiffusion. *Nature*, 620(7976):1089–1100, 2023.
- Thomas F Willems, Chris H Rycroft, Michaeel Kazi, Juan C Meza, and Maciej Haranczyk. Algorithms and tools for high-throughput geometry-based analysis of crystalline porous materials. *Microporous and Mesoporous Materials*, 149(1):134–141, 2012.
- Tian Xie and Jeffrey C Grossman. Crystal graph convolutional neural networks for an accurate and interpretable prediction of material properties. *Physical review letters*, 120(14):145301, 2018.
- Tian Xie, Xiang Fu, Octavian-Eugen Ganea, Regina Barzilay, and Tommi S. Jaakkola. Crystal diffusion variational autoencoder for periodic material generation. In *International Conference on Learning Representations*, 2022. URL https://openreview.net/forum?id=03RLpj-tc_.
- Minkai Xu, Lantao Yu, Yang Song, Chence Shi, Stefano Ermon, and Jian Tang. Geodiff: A geometric diffusion model for molecular conformation generation. *arXiv preprint arXiv:2203.02923*, 2022.
- Minkai Xu, Alexander S Powers, Ron O Dror, Stefano Ermon, and Jure Leskovec. Geometric latent diffusion models for 3d molecule generation. In *International Conference on Machine Learning*, pp. 38592–38610. PMLR, 2023.
- Omar M Yaghi. The reticular chemist, 2020.
- Dong Yang and Bruce C Gates. Catalysis by metal organic frameworks: perspective and suggestions for future research. *Acs Catalysis*, 9(3):1779–1798, 2019.
- Zhenpeng Yao, Benjamín Sánchez-Lengeling, N Scott Bobbitt, Benjamin J Bucior, Sai Govind Hari Kumar, Sean P Collins, Thomas Burns, Tom K Woo, Omar K Farha, Randall Q Snurr, et al. Inverse design of nanoporous crystalline reticular materials with deep generative models. *Nature Machine Intelligence*, 3(1):76–86, 2021.
- Jason Yim, Brian L Trippe, Valentin De Bortoli, Emile Mathieu, Arnaud Doucet, Regina Barzilay, and Tommi Jaakkola. Se (3) diffusion model with application to protein backbone generation. *arXiv* preprint arXiv:2302.02277, 2023.
- Vadia Foziya Yusuf, Naved I Malek, and Suresh Kumar Kailasa. Review on metal–organic framework classification, synthetic approaches, and influencing factors: Applications in energy, drug delivery, and wastewater treatment. *ACS omega*, 7(49):44507–44531, 2022.
- Xiangyu Zhang, Kexin Zhang, and Yongjin Lee. Machine learning enabled tailor-made design of application-specific metal-organic frameworks. *ACS applied materials & interfaces*, 12(1): 734–743, 2019.
- Musen Zhou and Jianzhong Wu. Inverse design of metal–organic frameworks for c2h4/c2h6 separation. *npj Computational Materials*, 8(1):256, 2022.

A RELATED WORKS

Machine learning generative models for MOF design. MOF generative models combined with template-based assembly (Martin & Haranczyk, 2014; Lee et al., 2021) have been studied by several previous works. These models use a qualitative representation of MOF that describes the identity of the metal node, linker molecule, and topology template. The generative model can sample a combination of these components, while the 3D MOF structure is determined by the assembly software. In particular, Yao et al. 2021 proposes a variational autoencoder and property-driven inverse design is enabled through latent-space Bayesian optimization. Other works employ monte-carlo tree search (Zhang et al., 2019), Bayesian optimization (Comlek et al., 2023), genetic algorithm (Day & Wilmer, 2020; Zhou & Wu, 2022; Park et al., 2022), and deep reinforcement learning (Park et al., 2023b), respectively, to iteratively optimize MOF structures for desired properties with feedback from molecular simulation or a surrogate property predictor. Distinct from previous works, our method does not rely on predefined templates. Instead, we use a diffusion model to directly generate coarse-grained 3D structures of MOFs and maintain the physical symmetries through the use of equivariant and invariant networks. Additionally, we adopt a contrastive learning approach to model a vast space of building blocks directly extracted from MOF datasets, without the need to curate the building blocks for template compatibility.

Diffusion Models aims to generate samples from the training data distribution through a denoising diffusion process (Song & Ermon, 2019; Ho et al., 2020; Song et al., 2021). The iterative refinement sampling procedure has achieved great progress in generating 3D configurations, which is reflected in various applications spanning 3D point clouds and shapes in computer vision (Cai et al., 2020; Luo & Hu, 2021), molecular and protein conformation generation (Shi et al., 2021; Xu et al., 2022; Jing et al., 2022; Xu et al., 2023; Yim et al., 2023), protein-ligand interactions (Corso et al., 2022), molecular and protein design (Hoogeboom et al., 2022; Luo et al., 2022; Ingraham et al., 2022; Watson et al., 2023; Gruver et al., 2023), as well as inorganic crystal design (Xie et al., 2022; Jiao et al., 2023). Compared to previous works, the novelty of this paper from the diffusion model perspective lies in the treatment of coarse-grained building block representation. While existing molecular diffusion models commonly use discrete diffusion to generate discrete atom/amino-acid types, our model denoises learned embedding, encompassing a vast space of building blocks that is unfeasible to represent with a discrete variable.

Equivariant and invariant neural networks have shown great advantages in various machine learning tasks for molecules and materials (Schütt et al., 2017; Thomas et al., 2018; Xie & Grossman, 2018; Chen et al., 2019; Qiao et al., 2020; Schütt et al., 2017; Gasteiger et al., 2020; 2021; Liu et al., 2021; Wang et al., 2022; Batzner et al., 2022; Musaelian et al., 2022; Gasteiger et al., 2022). These network architectures respect the permutational, translational, and rotational symmetries in molecular systems while being expressive. The current work employs SE(3)-invariant representation for encoding building blocks and MOF and an SE(3)-equivariant network for score prediction.

B MODEL DETAILS

B.1 MOFDIFF

Building block representation. The building block encoder is a GemNet-OC model that inputs the 3D configuration of the building block, including the connection points, and outputs building block embedding b. A radius-cutoff graph is built as the building block for message passing. In addition to the contrastive loss \mathcal{L}_C , we also train the building block latent representation to encode the number of atoms N_b , the number of connection points C_b , and the largest distance between any pair of atoms l in the building block by predicting these quantities. Cross-entropy loss is used for N_b and C_b , while mean squared error loss is used for l:

$$\mathcal{L}_{B} = \text{CrossEntropy}(N_b, \hat{N}_b) + \text{CrossEntropy}(C_b, \hat{C}_b) + ||l - \hat{l}||^2$$
(3)

where $\hat{N}_b, \hat{C}_b, \hat{l}$ are model predictions. These quantities are important indicators of the size and connection pattern of the building block. The overall loss for the building block encoder is:

$$\mathcal{L}_{BB} = \mathcal{L}_{C} + \mathcal{L}_{B} + \beta_{\boldsymbol{b}} ||\boldsymbol{b}||^{2}$$
(4)

where the last term is an L_2 regularization over the building block embedding with a loss weighting of $\beta_b = 0.0001$ to constrain the norm of building block embedding. The regularization makes

the embedding numerically stable to use in diffusion modeling later. We do not apply weighting over \mathcal{L}_{C} and \mathcal{L}_{B} . Hyperparameters of the building block encoder are reported in Table 2. GemNet-OC hyperparameters are the default values for the Base version from Gasteiger et al. 2022 unless otherwise noted. After being trained to convergence, the building block encoder is frozen and used for encoding all building blocks to construct the CG representation of MOFs.

MOFDiff encoding. Before feeding the MOF structures to the periodic GNN encoder, we normalize all MOFs by dividing all lattice lengths by the mean lattice length and dividing all building block embedding by the mean of all building block embedding's L_2 -norms. This normalization makes it easier to select the noisy distributions for diffusion modeling. The coarse-grained diffusion model only operates on the coarse-grained representation. To encode a CG MOF structure, we build the coarse-grained graph with the CG connections inferred from the all-atom inter-building-block connections: two building blocks i and j have an edge with the periodic image I if an atom in building block i has a bond connection to an atom in building block j (considering periodic image I). We refer interested readers to Xie et al. 2022 for more details on the multi-graph representation of crystals. The periodic GNN encoder is an SE(3)-invariant GemNet-OC model. After invariant message passing, we apply pooling to the node embedding to obtain the CG MOF latent code z.

Diffusion process. The forward diffusion process injects noise into the coarse-grained MOF $\boldsymbol{M}^C = \boldsymbol{A}^C, \boldsymbol{X}^C, \boldsymbol{L}$) to obtain the noisy structure $\tilde{\boldsymbol{M}}_t^C = (\tilde{\boldsymbol{A}}_t^C, \tilde{\boldsymbol{X}}_t^C, \boldsymbol{L})$ for t = 0 to T, where at t = T the data is diffused to the prior distribution. At time step t, the denoiser PGNN_D inputs the noisy structure \boldsymbol{M}_t^C , latent code \boldsymbol{z} , and the time step t then predicts scores $\boldsymbol{s}_{\boldsymbol{A}_t^C,\boldsymbol{z}}, \boldsymbol{s}_{\boldsymbol{X}_t^C,\boldsymbol{z}}$ for building block embedding and coordinates. The lattice parameter remains fixed throughout the diffusion process. With contrastive building block embedding in $\mathbb{R}^{K\times d}$ (d=32 for BW-DB), we employ a DDPM (Ho et al., 2020) (variance-preserving) forward process for type embedding:

$$q(\tilde{\boldsymbol{A}}_{t}^{C}|\tilde{\boldsymbol{A}}_{t-1}^{C}) = \mathcal{N}(\sqrt{1-\beta_{t}} \cdot \tilde{\boldsymbol{A}}_{t-1}^{C}, \beta_{t}\boldsymbol{I})$$
(5)

$$q(\tilde{\boldsymbol{A}}_{t}^{C}|\tilde{\boldsymbol{A}}_{0}^{C}) = \mathcal{N}(\sqrt{\bar{\alpha}_{t}} \cdot \tilde{\boldsymbol{A}}_{0}^{C}, (1 - \bar{\alpha}_{t})\boldsymbol{I})$$

$$(6)$$

where β_1, \ldots, β_T is the variance schedule, $\alpha_t := 1 - \beta_t$ and $\bar{\alpha}_t = \prod_{s=1}^t \alpha_s$. The corresponding reverse diffusion sampling process is:

$$q(\tilde{\boldsymbol{A}}_{t-1}^{C}|\tilde{\boldsymbol{M}}_{t}^{C},\boldsymbol{z}) = \mathcal{N}\left(\frac{1}{\sqrt{\alpha_{t}}}\left(\boldsymbol{A}_{t}^{C} - \frac{1-\alpha_{t}}{\sqrt{1-\bar{\alpha}_{t}}}\boldsymbol{s}_{\boldsymbol{A}_{t}^{C},\boldsymbol{z}}\right), \frac{1-\bar{\alpha}_{t-1}}{1-\bar{\alpha}_{t}}\beta_{t}\boldsymbol{I}\right)$$
(7)

We refer interested readers to Ho et al. 2020 for a more detailed derivation of the DDPM diffusion process. We use the same noise schedule as Hoogeboom et al. 2022, a, for the building block type diffusion.

With building block coordinates in $\mathbb{R}^{K\times 3}$, we employ a variance-exploding forward diffusion process for the coordinates:

$$q(\tilde{\boldsymbol{X}}_{t}^{C}|\tilde{\boldsymbol{X}}_{0}^{C}) = \mathcal{N}(\tilde{\boldsymbol{X}}_{0}^{C}, \sigma_{t}^{2}\boldsymbol{I})$$
(8)

where $\sigma_1, \dots, \sigma_T$ are noise levels. The corresponding reverse diffusion sampling process is:

$$q(\tilde{\boldsymbol{X}}_{t-1}^{C}|\tilde{\boldsymbol{M}}_{t}^{C},\boldsymbol{z}) = \mathcal{N}\left(\tilde{\boldsymbol{X}}_{t}^{C} - \sqrt{\sigma_{t}^{2} - \sigma_{t-1}^{2}} \cdot \boldsymbol{s}_{\boldsymbol{X}_{t}^{C},\boldsymbol{z}}, \frac{\sigma_{t-1}^{2}(\sigma_{t}^{2} - \sigma_{t-1}^{2})}{\sigma_{t}^{2}}\boldsymbol{I}\right)$$
(9)

We refer interested readers to Song et al. 2021 for a more detailed derivation of the variance-exploding diffusion process. We use the same noise schedule as Song et al. 2021: $\sigma_t = \sigma_{\min} \left(\frac{\sigma_{\max}}{\sigma_{\min}}\right)^{\frac{t-1}{T-1}}$. We handle the denoising target under periodicity similarly as Xie et al. 2022 and direct readers interested in further details to this reference.

To train the denoising score network PGNN_D, we use the following loss functions:

$$\mathcal{L}_{\mathbf{A}} = \mathbb{E}_{t, \mathbf{M}^{C}, \epsilon_{\mathbf{A}}} \left[||\epsilon_{\mathbf{A}} - s_{\mathbf{A}_{t}^{C}, \mathbf{z}}||^{2} \right] \quad \text{and} \quad \mathcal{L}_{\mathbf{X}} = \mathbb{E}_{t, \mathbf{M}^{C}, \epsilon_{\mathbf{X}}} \left[\sigma_{t}^{2} ||\epsilon_{\mathbf{X}} - s_{\mathbf{X}_{t}^{C}, \mathbf{z}}||^{2} \right]$$
(10)

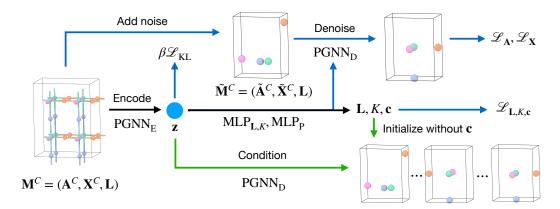


Figure 10: Training and sampling schematics of MOFDiff. Steps that are only used for training are represented with blue arrows. Steps that are only used for sampling are represented with green arrows. Steps that are used in both training and sampling are represented with black arrows. The training steps lead to the loss functions. The sampling steps lead to CG MOF samples.

where ϵ_A , $\epsilon_X \sim \mathcal{N}(0, I)$ are sampled Gaussian noises, injected through the forward diffusion processes defined in Equation (6) and Equation (8). The reverse diffusion process defined in Equation (7) and Equation (9) are used for sampling MOF structures at inference time.

In addition to the diffusion losses \mathcal{L}_A and \mathcal{L}_X , MOFDiff is also trained to predict the lattice parameters \hat{L} , the number of building blocks \hat{K} and property labels \hat{c} from the latent code z. We use a mean squared error loss for the lattice parameters and the property labels, and a cross-entropy loss for the number of building blocks:

$$\mathcal{L}_{L,K,c} = ||L - \hat{L}||^2 + \text{CrossEntropy}(K, \hat{K}) + ||c - \hat{c}||^2$$
(11)

The entire MOFDiff is then trained end-to-end with the loss function:

$$\mathcal{L}_{\text{MOFDiff}} = \mathcal{L}_{A} + \mathcal{L}_{X} + \mathcal{L}_{L,K,c} + \beta_{\text{KL}} \mathcal{L}_{\text{KL}}$$
(12)

Where the \mathcal{L}_{KL} is the KL regularization for variational autoencoders. We did not use weighting over the different loss terms except for the KL regularization, which is weighted with $\beta_{KL}=0.01$ (Higgins et al., 2016). The training and sampling process is illustrated in Figure 10. All hyperparameters are reported in Table 3.

B.2 RECOVER ATOMIC MOF STRUCTURES

The coarse-grained MOF structures generated by the diffusion model specify the lattice parameters, building block identities, and building block coordinates (the centroid of connection points). However, they do not specify the orientations of building blocks. The assembly algorithm finds the orientations of the building blocks to connect them to each other. Throughout the assembly process, we fix the centroids of the building blocks, the internal structures (atom relative coordinates) of the building blocks, and the lattice parameters. The building block orientations are the only variables that are allowed to change (Figure 4). As we change the orientation of a building block, all atoms and connection points within rotate around its centroid.

For any ground truth structure, the connection points (as defined in Section 2) of adjacent building blocks will perfectly overlap since they are midpoints of the bonds connecting inter-building-block atoms. Therefore, a viable objective for the assembly algorithm is to maximize the overlap of compatible inter-building-block connection points. Two connection points are compatible if (1) one connection point is from a metal atom, and the other is from a non-metal atom; (2) they are not from the same building block. We denote the set of all connection points as C, the number of connection points as C, the coordinate of connection point i as x_i , the Euclidean distance between connection points i and j as $d_{ij} := ||x_i - x_j||$, and the connection points compatible with i as C_i . We define

Algorithm 1 Optimize building block orientations for MOF assembly

- 1: **Input**: MOF structure $M = (A^C, X^C, L)$, the number of optimization rounds U, Gaussian kernel width $\sigma_1 > \cdots > \sigma_U$, number of nearest neighbors for overlap evaluation $k_1 > \cdots > k_U$
- 2: **Output**: Building block orientations: $\Omega = \left\{ \omega_{a_i^C} \text{ for all } a_i^C \in \mathbf{A}^C \right\}$ 3: Randomly initialize building block orientations Ω
- 4: **for** round u = 1, ..., U **do**
- Let $\sigma \leftarrow \sigma_u, k \leftarrow k_u$ minimize $\mathcal{L}_{O,k,\sigma}(\Omega)$ with respect to Ω using L-BFGS 6:
- 7: end for

the objective function:

$$\mathcal{L}_{\mathcal{O},k,\sigma} = -\frac{1}{C} \sum_{i \in \mathbf{C}} \sum_{j \in \mathbf{C}_i} \exp(\frac{-d_{ij}}{\sigma^2}) \cdot \mathbb{I}(||\{q : q \in \mathbf{C}_i, d_{iq} \le d_{ij}\}|| \le k)$$
(13)

Where I is the indicator function. This loss can be thought of as measuring the inverse of the overlap under a Gaussian kernel of width σ , and the overlap is only evaluated for the k nearest neighbors among the compatible connection points. Minimizing this loss maximizes the overlap. This loss is related to the building block orientations because the coordinate of a connection point x_i is related to the orientation ω_a (under the axis-angle representation) and CG coordinate x_a^C of the corresponding building block a through:

$$\boldsymbol{x}_i = \boldsymbol{x}_a^C + \boldsymbol{v}_{a,i} \boldsymbol{R}_a \tag{14}$$

where $v_{a,i}$ is the vector from the building block centroid to the connection point under a canonical orientation (which is invariant throughout the assembly process), and R_a is the rotation matrix corresponding to ω_a . The distance between a pair of connection points d_{ij} can then be related to the orientations of the two corresponding building blocks through Equation (14). $\mathcal{L}_{O,k,\sigma}$ is twice-differentiable with respect to building block rotations ω for all building blocks as $\mathcal{L}_{O,k,\sigma}$ is twice-differentiable with respect to d_{ij} for all connection points i, j, and d_{ij} is twice-differentiable with respect to ω_a and ω_b . This allows us to use L-BFGS, a second-order optimization algorithm.

We can now define an annealed optimization process by gradually reducing σ and k: at the beginning, the width σ and the number of other connection points we evaluate overlap with k are high, so it is easier to find overlap between connection points, and the optimization problem becomes smoother. This makes it simpler to find an approximate solution. At the end of optimization, the kernel width σ is small, and we are only computing the overlap for the closest compatible connection points. At this stage, the algorithm should have already found an approximate solution, and a stricter evaluation over overlapping can let the algorithm find more accurate orientations for matching the connection points closely.

The assembly algorithm starts by randomly initializing the orientations of the building blocks. Using the L-BFGS method, the algorithm iteratively minimizes $\mathcal{L}_{O,k,\sigma}$ by adjusting the building block orientations Ω : $\omega_{a_i^C}$ (using the axis-angle representation) for all building blocks a_i^C . We use the axis-angle representations because rotation matrices need to follow specific constraints. As explained above, we start with a relatively high σ and k and gradually reduce them in the optimization process to gradually refine the optimized orientations. The full algorithm is shown in Algorithm 1. In our experiments, we use 3 rounds: U = 3, with $\sigma = [3, 1.65, 0.3]$ and k = [30, 16, 1]. An example assembly process is visualized in Figure 4.

Force field relaxation. The relaxation process is modified from a workflow proposed in Nandy et al. 2022 and has four rounds of energy minimization using the UFF force field and the conjugate gradient algorithm in LAMMPS. At each round, we use LAMMPS's minimize function with $etol=1 \times 10^{-8}$, ftol= 1×10^{-8} , maxiter= 1×10^{6} , and maxeval= 1×10^{6} . In the first and third rounds, we only relax the atom coordinates while keeping the lattice parameters frozen. In the second and fourth rounds, we relax both atom coordinates and the lattice parameters. The relaxation process can refine the all-atom structures based on the complete MOF configuration and correct minor errors in the previous steps (such as slightly smaller/bigger unit cells). Structural optimization using classical force field is commonly done in materials and MOF design (Lee et al., 2021; Nandy et al., 2022).

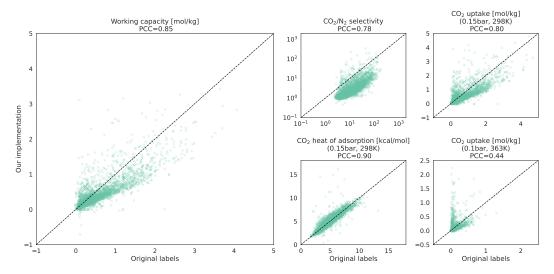


Figure 11: Benchmark GCMC results. PCC stands for "Pearson correlation coefficient".

B.3 MOF REPRESENTATION METHODS AND NETWORK ARCHITECTURE

Building block identification. We use the widely adopted Extended-Connectivity Fingerprints (ECFPs) (Rogers & Hahn, 2010) for building block identification. The fingerprint is built by iteratively updating an identifier for each atom that reflects its neighboring atoms. After de-duplication, the fingerprint bit array is obtained by hashing the final atom identifiers. For ECFP4, the number of interactions is two and the largest possible fragment will have a width of 4 bonds.

MOF deconstruction is through the metal-oxo algorithm (Bucior et al., 2019). The inorganic building blocks are first identified as metal-oxo clusters. These clusters include oxides, bound hydroxide, peroxide, and various node water species. The remaining fragments are identified as organic building blocks. Carboxylate functional groups, including the oxygen atoms, are considered part of the organic building blocks because they are covalently bonded to the rest of the molecule.

MOF identification. MOFid (Bucior et al., 2019) is a systematic identifier developed to represent MOFs and facilitate their analysis. It deconstructs the MOF to analyze its building blocks and topology to provide a string that contains the identities of the MOF building blocks and the metadata about the simplified overall topology. MOFid can be used to unambiguously tag individual MOF structures and is therefore used for determining the novelty and uniqueness of a MOF structure.

Network Architecture. All graph neural networks use the GemNet-OC architecture (Gasteiger et al., 2022). GemNet-OC is an improved version of the GemNet architecture, a symmetry-respecting message-passing neural network that incorporates directional, angular, and dihedral information in the embedding process of the edge features. On top of GemNet, GemNet-OC implements a series of enhancements in radial/angular basis functions, interaction hierarchy, and hyperparameters to achieve impressive performance on the OC20 Chanussot et al. (2021) benchmark. We refer interested readers to Gasteiger et al. 2021; 2022 for further details on GemNet-OC.

C EXPERIMENT DETAILS

Molecular simulation. As stated in Section 4.2, we implement a GCMC simulation workflow from scratch, which may produce different results compared to the closed-source workflow used in BW-DB (Boyd et al., 2019). Per-atom charges on the MOF were calculated with egulp using the MEPO parameter set and the default configuration. GCMC simulations were performed with RASPA2 using the default configuration unless otherwise noted. Charge-charge interactions were modeled with Ewald sums at a precision of 1×10^{-6} J. Other interactions were modeled with the Lennard-Jones 12-6 potential using UFF parameters for the MOF atoms with the epsilon parameters scaled by 0.635, parameters from Garcia-Sanchez et al. 2009 for CO₂, and TraPPE parameters for N₂.

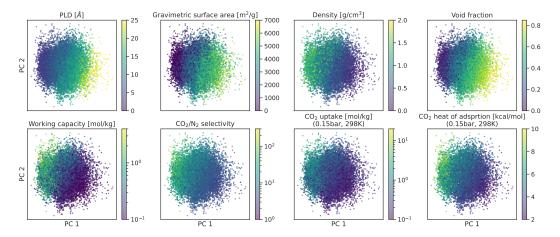


Figure 12: Principle component analysis of the MOFDiff latent space of the validation set, color-coded with various structural and gas adsorption properties.

A 12.0 Å cutoff was applied to all interactions, with potentials shifted to zero at the cutoff radius. The minimum sized supercell was constructed for each MOF such that all lattice vectors were greater than 24.0 Å in length. The allowed Monte Carlo moves for gas atoms were identity change, swap, translation, rotation, and reinsertion at a likelihood ratio of 2:2:1:1:1, and the MOF atoms were held constant throughout the simulation.

Simulations were run for 2000 equilibrium cycles followed by 2000 production cycles, with the uptake of each gas calculated as the average loading over the 2000 production cycles as implemented in RASPA2. Similarly, each enthalpy of adsorption was calculated as the average internal energy of guest molecules within the MOF averaged over the 2000 production cycles as implemented in RASPA2 and converted to heat of adsorption by changing the sign. Adsorption conditions were modeled using a mixture of CO_2 and N_2 at a partial pressure ratio of 0.15:0.85, an external temperature of 298 K, and an external pressure of 1 bar. Regeneration conditions were modeled using only CO_2 , an external temperature of 363 K, and an external pressure of 0.1 bar. Working capacity was calculated as the difference in CO_2 uptake under adsorption and regeneration conditions. CO_2/N_2 selectivity was calculated as the ratio of each gas's respective uptake under adsorption conditions.

Figure 11 shows a benchmark that compares the gas adsorption labels obtained from BW-DB (original labels) and the labels obtained from our workflow (our implementation) for 5,000 randomly sampled MOFs from BW-DB. The Pearson correlation coefficient (PCC) is also reported for each property. We observe a strong positive correlation, while the working capacity is generally underestimated. Our model is trained with the original labels, and for property optimizing inverse design, we use a property predictor trained over the original labels. Our model still demonstrates significant property improvement (Figure 7), which demonstrates the robustness of our method under a shifted property evaluator.

MOF latent space. In Figure 12, we conduct a principle component analysis (Jolliffe, 2002) to produce two-dimensional visualization of the MOFDiff latent space. The latent space exhibits smooth transitions for property values, indicating a smooth property landscape.

Compare to literature MOFs. In Table 1, we compare the top-ten MOFs generated by MOFDiff and 27 MOFs from previous literature (Madden et al., 2017; Coelho et al., 2016; González-Zamora & Ibarra, 2017; Boyd et al., 2019; Yao et al., 2021). Notably, Al-PMOF was proposed in Boyd et al. 2019, synthesized, and validated through real-world experiments. GMOF-1 to GMOF-9 are the top carbon capture candidates proposed in Yao et al. 2021.

One limitation of MOFDiff is its generated samples have a lower validity rate when the size of the MOF becomes bigger. Figure 13

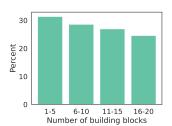


Figure 13: The percent of valid samples declines with more building blocks.

shows a declining validity percentage for samples of more building blocks. This result is unsurprising since a bigger MOF with more building blocks is inherently more complex. For a generated structure to be valid, the coordinates of every atom need to be correct, especially at every connection. The lattice parameters also need to be very accurate. Reformulating the diffusion process to enable the iterative refinement of the lattice parameters through the generation process and regularizing the diffusion process with known templates are two future directions to overcome this challenge.

Software versions. MOFid-v1.1.0, MOFChecker-v0.9.5, egulp-v1.0.0, RASPA2-v2.0.47, LAMMPS-2021-9-29, and Zeo++-v0.3 are used in our experiments. Neural network modules are implemented with PyTorch-v1.11.0 (Paszke et al., 2019), Pyg-v2.0.4 (Fey & Lenssen, 2019), and Lightning-v1.3.8 (Falcon & The PyTorch Lightning team, 2019) with CUDA 11.3. OVITO-v3.8.3 (Stukowski, 2010) is used for visualization.

Table 1: Carbon capture properties of top ten MOFDiff optimized samples and MOFs from previous literature, sorted by CO₂ working capacity.

	CO ₂ working capacity [mol/kg]	CO ₂ /N ₂ selectivity	CO ₂ uptake [mol/kg] (0.15 bar, 298 K)	CO ₂ uptake [mol/kg] (0.1 bar, 363 K)	CO ₂ heat of adsorption [kcal/mol] (0.15 bar, 298 K)	CO ₂ heat of adsorption [kcal/mol] (0.1 bar, 363 K)
MOFDiff-1	4.89	197.66	7.05	2.16	10.13	10.05
MOFDiff-2	4.86	65.17	6.57	1.71	9.39	9.00
MOFDiff-3	4.03	39.55	5.08	1.05	7.85	8.44
MOFDiff-4	4.03	26.21	4.85	0.82	9.05	8.41
MOFDiff-5	3.87	1026.38	13.27	9.40	12.61	11.27
Al-PMOF	3.82	8.74	4.95	1.13	6.97	8.26
MOFDiff-6	3.80	73.34	4.73	0.93	9.13	9.02
MOFDiff-7	3.70	19.80	4.28	0.57	7.36	7.90
MOFDiff-8	3.65	50.62	4.68	1.02	8.94	8.98
MOFDiff-9	3.61	19.13	4.18	0.57	8.07	7.77
MOFDiff-10	3.61	45.60	4.57	0.96	9.41	9.51
InOF-1	3.11	9.26	3.43	0.32	7.61	6.69
AKOXIJ_clean	2.53	11.18	3,46	0.92	8.29	7.71
SABVOH_manual	2.26	5.16	2.57	0.31	6.90	6.09
GMOF-4	2.20	11.46	2.53	0.33	7.96	7.57
GMOF-1	2.19	7.35	2.51	0.33	7.65	7.30
YEZKUL_clean	2.15	21.13	2.64	0.49	8.41	8.01
RUBTAK01_SL	2.11	19.15	2.70	0.59	7.82	8.72
AlFu	2.08	5.30	2.46	0.38	6.95	6.45
GMOF-3	1.56	4.97	1.78	0.23	7.04	6.60
SIFSIX-3-Cu	1.22	inf	2.69	1.47	11.80	11.79
NOTT-400	0.95	3.57	1.09	0.13	6.03	5.54
OOWRAV	0.88	3.11	1.02	0.14	5.93	5.66
DICRO-3-Ni-i	0.61	10.36	0.69	0.07	7.54	7.47
GMOF-2	0.59	2.44	0.69	0.10	5.58	5.27
CIGXIA_manual	0.53	3.61	0.63	0.10	5.82	6.88
GMOF-8	0.47	0.92	0.61	0.14	4.44	3.51
OCUNAC_manual	0.38	2.87	0.46	0.08	5.29	5.06
CuBTC	0.36	2.21	0.45	0.09	5.52	5.82
GMOF-9	0.35	0.64	0.48	0.12	3.18	2.40
DMOF-1	0.35	2.10	0.41	0.07	5.07	4.82
FAWCEN_SL	0.33	2.42	0.38	0.05	5.37	5.16
NIMXAK_clean	0.27	1.71	0.32	0.05	4.86	4.70
GMOF-5	0.20	0.45	0.29	0.08	2.68	2.11
GMOF-6	0.18	0.41	0.28	0.10	2.96	2.38
GMOF-7	0.10	0.30	0.16	0.06	2.06	1.59
MOF-5	0.09	1.02	0.12	0.03	3.34	3.11

Table 2: Hyperparameters for building block representation learning.

Value
32
256
128
3
20 Å
50
0.1
0.0001
512
Adam
0.0003
ReduceLROnPlateau
10 epochs
0.6

Table 3: Hyperparameters for MOFDiff.

Hyperparameter	Value
latent dimension	256
GNN hidden layer dimension	256
# encoder GNN layers	3
# decoder GNN layers	3
radius cutoff	4 (after normalization)
maximum number of neighbors	24
total number of diffusion steps (T)	2000
σ_{\min} for coordinate diffusion	0.001
$\sigma_{ m max}$ for coordinate diffusion	10
noise schedule for coordinate diffusion	$\sigma_t = \sigma_{\min} \left(rac{\sigma_{\max}}{\sigma_{\min}} ight)^{rac{t-1}{T-1}}$
noise schedule for embedding diffusion	Hoogeboom et al. 2022
time step embedding	Fourier
time step embedding dimension	64
$eta_{ m KL}$	0.01
batch size	128
optimizer	Adam
initial learning rate	0.0003
learning rate scheduler	ReduceLROnPlateau
learning rate patience	50 epochs
learning rate factor	0.6