

PPT: Adaptive Token Pruning and Pooling for Efficient Vision Transformers

Anonymous authors

Paper under double-blind review

Abstract

Vision Transformers (ViTs) have emerged as powerful models in the field of computer vision, providing superior performance in various vision tasks. However, the high computational complexity poses a significant barrier to practical applications in real-world scenarios. Motivated by the fact that not all tokens contribute equally to the final predictions and fewer tokens bring less computational cost, reducing redundant tokens has become a prevailing paradigm for accelerating vision transformers. However, we argue that it is not optimal to either only reduce inattentive redundancy by token pruning or only reduce duplicative redundancy by token merging. To this end, in this paper, we propose a novel acceleration framework, namely token Pruning & Pooling Transformers (PPT), to adaptively tackle these two types of redundancy in different layers. By heuristically integrating both token pruning and token pooling techniques in ViTs without additional trainable parameters, PPT effectively reduces the complexity of the model while maintaining its predictive accuracy. For example, PPT reduces over 37% FLOPs and improves throughput by over 45% for DeiT-S without any accuracy drop on the ImageNet dataset.

1 Introduction

In recent years, vision transformers (ViTs) have demonstrated promising results in many vision tasks such as image classification (Dosovitskiy et al., 2021; Jiang et al., 2021; Touvron et al., 2021; Yuan et al., 2021), object detection (Carion et al., 2020; Dai et al., 2021; Li et al., 2022; Zhu et al., 2021) and semantic segmentation (Kirillov et al., 2023; Liu et al., 2021; Wang et al., 2021). Compared with the convolutional neural networks (CNNs), ViTs have the property of modeling long-range dependencies with the attention mechanism (Vaswani et al., 2017), which introduces fewer inductive biases hence has the potential to absorb more training data. However, densely modeling long-range dependencies among image tokens can lead to computational inefficiency, especially when dealing with large datasets and training iterations (Carion et al., 2020; Dosovitskiy et al., 2021). This in turn limits the further implementation of ViTs in real-world scenarios.

Given the strong correlation between model complexity and the number of tokens in ViTs, a direct approach to accelerate ViTs is to reduce the number of redundant tokens. Moreover, some studies also showed that not all tokens contribute equally to the final predictions (Carion et al., 2021; Pan et al., 2021). Existing attempts to achieve token compression mainly consist of two branches of solutions, *i.e.*, token pruning and token pooling. The former approach emphasizes the design of different importance evaluation strategies to identify and retain relevant tokens while discarding irrelevant ones, as demonstrated in previous research (Fayyaz et al., 2022; Liang et al., 2022; Rao et al., 2021; Xu et al., 2022; Tang et al., 2022; 2023). The latter technique focuses mainly on merging similar image tokens using a predefined similarity evaluation metric and merging policy (Bolya et al., 2023; Marin et al., 2021). To summarize, there are two types of redundancy in vision transformers, *i.e.*, **inattentive redundancy** and **duplicate redundancy**. However, it should be noted that the aforementioned each method only addresses one type of redundancy, *i.e.*, token pruning for inattentive redundancy while token pooling for duplicative redundancy. We argue that reducing only one type of redundancy leads to suboptimal acceleration performance.

In this paper, we propose a novel framework, named as token Pruning & Pooling Transformers (PPT), to jointly tackle the two types of redundancy as shown in Figure 1. Our research investigates that the importance of image tokens becomes more distinct as the layer deepens, indicating that applying token pruning techniques at deeper layers is more suitable. In contrast, the model prefers to use token pooling methods in shallow layers, where a large number of tokens exhibit relatively high similarity. Furthermore, we observe that the distribution of token scores varies between different samples within the same layer. Therefore, we propose an instance-aware adaptive strategy to automatically choose the optimal policy of token pruning or pooling in different layers. Moreover, our method introduces *no trainable parameters*. This indicates that it can be easily integrated into pre-trained ViTs with minimal accuracy degradation, and fine-tuning with PPT can lead to improved accuracy and faster training speed, making it especially beneficial for huge models. Our method is extensively evaluated for different benchmark vision transformers on ImageNet dataset. Experiment results demonstrate that our method outperforms state-of-the-art token compression methods and achieves superior trade-off between accuracy and computational.




Figure 1: Visualizations of token compression results using different methods on the ImageNet dataset with DeiT-S. (a) Original images. (b) Token pruning methods, which discard inattentive tokens. (c) Token pooling methods, which merge similar tokens within the same color bounding box. (d) Our method can effectively address both types of redundancy while achieving superior performance.

We summarize the main contributions as follows: (1) We propose PPT, which is a heuristic framework that acknowledges the complementary potential of token pruning and token merging techniques for efficient ViTs. (2) We design a redundancy criterion to guide adaptive decision-making on prioritizing different token compression policies for various layers and instances. (3) Our method is simple yet effective and can be easily incorporated into the standard transformer block *without additional trainable parameters*. (4) We perform extensive experiments and obtain promising results for several different ViTs, *e.g.*, PPT can **reduce over 37% FLOPs** and **improve the throughput by over 45%** for DeiT-S **without any accuracy drop** on ImageNet. We hope our PPT could bring a new perspective for obtaining efficient vision transformers.

2 Related Work

Vision Transformers. Inspired by the success of Transformers in natural language processing area (Brown et al., 2020; Kenton & Toutanova, 2019; Vaswani et al., 2017), the recent advance ViT (Dosovitskiy et al., 2021) shows that the transformer can also achieve promising results in the computer vision field. However, ViT requires large-scale datasets such as ImageNet-22K and JFT-300M for model pretraining and huge computation resources. Later, DeiT (Dosovitskiy et al., 2021) addressed this issue by optimizing the training strategy and introducing a distilled token, which is designed to learn knowledge from the teacher network and improve model performance. Some following works (Chen et al., 2021; Han et al., 2021; Liu et al., 2021; Wang et al., 2021; Wu et al., 2021; Yuan et al., 2021) focus on modifying patch embedding or transformer blocks to introduce local dependencies into ViTs, resulting in significant performance improvements. LV-ViT (Jiang et al., 2021) further improves ViTs by utilizing the local information embedded in patch tokens with a new training objective called token labeling. Although the ViT and its follow-ups have achieved excellent performance and demonstrated their strong potential as an alternative to CNNs, the high computational costs remain a challenge for practical implementation in real-world scenarios. The computational cost of ViTs is mainly attributed to the quadratic and linear time complexity of the multi-head self-attention (MSA) and feed-forward network (FFN), respectively, with respect to the number of tokens. As a result, researchers have been exploring token compression as a prevalent paradigm for accelerating ViTs, which can effectively alleviate the computational burden while retaining their expressive power and performance.

Token Pruning. As a main branch of token compression, token pruning aims to retain attentive tokens and prune inattentive ones by designing importance evaluation strategies. In Tang et al. (2022), the authors adopt

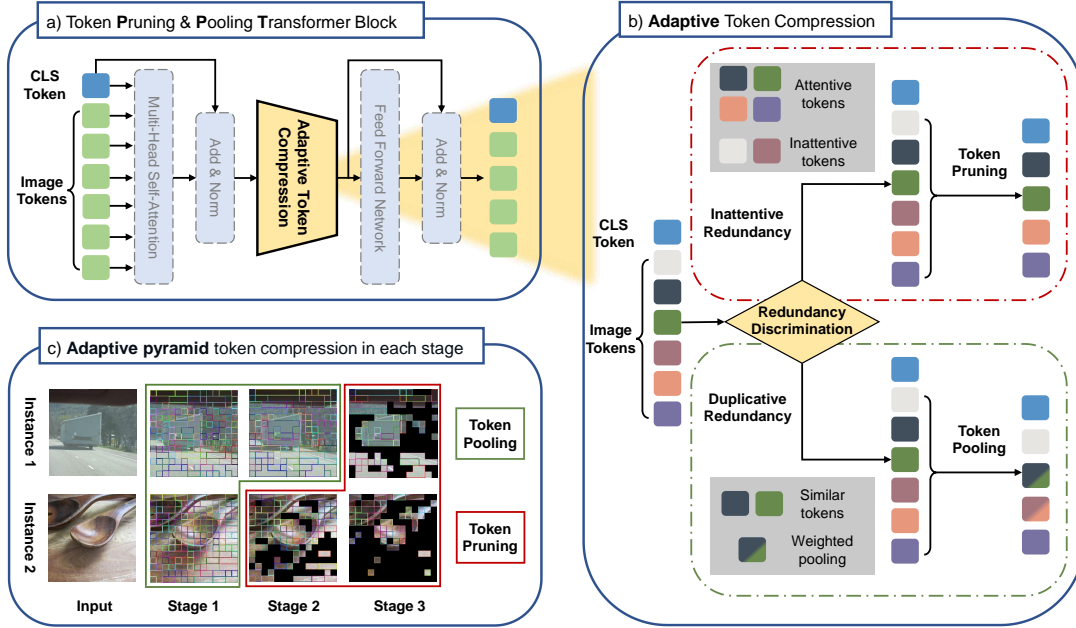


Figure 2: **Overview of the proposed PPT approach.** (a) The module **Adaptive Token Compression** is simple and can be easily inserted inside the standard transformer block *without an additional training parameter*. (b) Our module can **adaptively** select either token pruning **or** token pooling policy to tackle corresponding redundancy based on the current token distribution, which is intuitively reflected across various instances and layers in (c). (c) With PPT, similar patches within the same color bounding box are pooled into a single token, while the masked inattentive patches are pruned, resulting in promising trade-offs between the accuracy and FLOPs.

a top-down paradigm to estimate the impact of each token and remove redundant ones. The IA-RED² (Pan et al., 2021) is designed to reduce input-uncorrelated tokens hierarchically, while also taking into account interpretability. DynamicViT (Rao et al., 2021) introduces lightweight prediction modules to score tokens and discard unimportant tokens. Evo-ViT (Xu et al., 2022) and EViT (Liang et al., 2022) show that the attention scores between classification tokens and image tokens can be utilized for importance assignment. A-ViT (Yin et al., 2022) and ATS (Fayyaz et al., 2022) go further by dynamically adjusting the pruning rate based on the complexity of the input image. However, mainstream deep learning frameworks do not fully support dynamic token-length inference during batch processing. While token pruning methods achieve promising performance, we realize that they pay less attention to redundancy in the foreground region.

Token Pooling. On the other hand, there are some attempts to recognize the importance of pooling tokens together. To alleviate information loss, Evo-ViT (Xu et al., 2022), EViT (Liang et al., 2022), and TPS Wei et al. (2023) merge the tokens they pruned into a single token. To improve the efficiency of ViTs, *Token Pooling* (Marin et al., 2021) utilizes a K-Means-based clustering approach to exploit redundancies in the images, while ToMe (Bolya et al., 2023) thoroughly investigates token similarity and proposes a Bipartite Soft Matching algorithm (BSM) to gradually merge similar tokens. Token pooling methods can reduce the duplicative redundancy to a certain extent, but they do not take into account that not all tokens contribute equally to the final prediction.

3 Methodology

3.1 Overview

Compared to existing works, our method comprehensively takes into account inattentive redundancy and duplicative redundancy in images. To address these issues, we heuristically integrate both token pruning and token pooling techniques, resulting in favorable trade-offs between the accuracy and FLOPs of ViTs.

As shown in Figure 2, our approach can adaptively select either the token pruning or the token pooling policy based on the current token distribution, which is reflected across different inputs and layers. Furthermore, our method does not involve any trainable parameters, which makes it suitable *with or without training*. It can achieve impressive results even in *off-the-shelf* scenarios, where no customization or fine-tuning is required. In this section, we first introduce the token pruning and token pooling techniques utilized in our method (Section 3.2 and Section 3.3), and then describe how we integrate them to achieve adaptive token compression in detail (Section 3.4).

3.2 Token Pruning for Inattentive Redundancy

In general, the token pruning paradigm consists of two steps, token scoring and token selecting. Token scoring assigns a score to each token based on its importance to the task, and then token selection determines which tokens to keep and which to discard.

Token Scoring. There are quite a few non-parametric scoring mechanisms for tokens in prior work, *e.g.*, the attention scores \mathbf{A}_{cls} between the classification token and image tokens (Liang et al., 2022; Xu et al., 2022). Furthermore, ATS (Fayyaz et al., 2022) takes the values matrix \mathbf{V} into consideration and proposes a more comprehensive token scoring metric:

$$\mathbf{A} = \text{Softmax}\left(\frac{\mathbf{Q} \cdot \mathbf{K}^T}{\sqrt{d}}\right), \quad \text{Score}_i = \frac{\mathbf{A}_{1,i+1} \times \|\mathbf{V}_{i+1}\|}{\sum_{j=1}^N \mathbf{A}_{1,j+1} \times \|\mathbf{V}_{j+1}\|}. \quad (1)$$

Token Selecting. For token selection, we return to the traditional Top-K selection policy for more controllable compression ratio, *i.e.*, preserve the Top-K important tokens while remove the other inattentive tokens, which is widely used in many works (Liang et al., 2022; Rao et al., 2021).

3.3 Token Pooling for Duplicative Redundancy

The token pooling techniques aims to merge similar image tokens together and can decrease the duplicative redundancy in the model. Recently, the Bipartite Soft Matching algorithm (BSM) algorithm (Bolya et al., 2023) shows superior performance in token merging. BSM first partitions the tokens into two sets of roughly equal size. It then draws an edge from each token in one set to the token in the other set with the highest *cosine* similarity score. The top-K-similar edges are selected, and tokens that are still connected are merged by averaging their features.

In addition, it is necessary to maintain a variable \mathbf{s} that tracks the size of the tokens in order to minimize information loss. \mathbf{s} is a row vector that reflects the number of tokens represented and are combined with tokens any time. In addition, it is also used as a weight to reflect its importance in the calculation of attention matrix:

$$\mathbf{A} = \text{Softmax}\left(\frac{\mathbf{Q} \cdot \mathbf{K}^T}{\sqrt{d}} + \log \mathbf{s}\right). \quad (2)$$

3.4 Token Pruning & Pooling Transformer

It is a non-trivial idea to combine token pruning for inattentive tokens and token pooling for attentive tokens. For example, an intuitive approach is to utilize both techniques within the same block. However, we find that this simple strategy does not obtain satisfactory performance, as shown in Section 4.2. To dig deeper into the possible reason behind, we first perform a comprehensive analysis of token pruning and token pooling techniques and find out an interesting observation for the token redundancy of different layers. To this end, we propose an adaptive token compression method to automatically discover the best policies to deal with the two types of redundancy in different layers.

A Closer Look at Token Pruning and Token Pooling. We first conduct some analysis of the importance scores in different layers. Our research reveals an intriguing phenomenon: the variance of significance scores assigned to image tokens for each sample increases as the number of layers in the model increases, as depicted in Figure 3. (**deeper analyses are shown in Section A of the Appendix**). This suggests that *the*

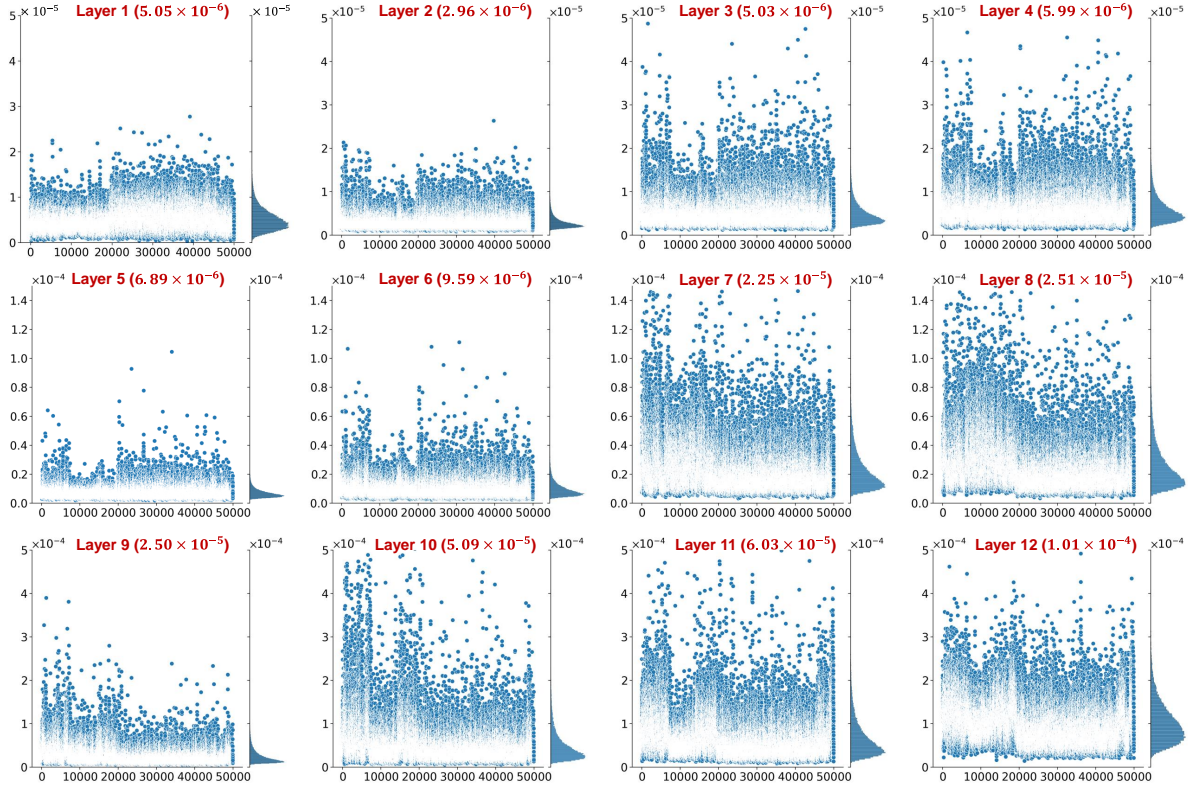


Figure 3: The scatter and the histogram of the variance of the significance scores assigned to image tokens at each layer of the DeiT-S model on the ImageNet validation set. The y-axis corresponds to the variance value and the x-axis to the index of samples in the dataset. We display the average variance of each layer at the top of each graph in red to track the trend of variance changes as the layers go deeper.

importance of image tokens becomes more distinct as the layer deepens. As a result, *token pruning techniques may be preferred at deeper layers*, where certain tokens exhibit significantly lower importance scores and are therefore more likely to be pruned. Meanwhile, premature token pruning at shallow layers may result in irreversible information loss and negatively impact model performance.

On the contrary, we find *that token pooling techniques are preferably applied in shallow layers* through our analysis. Since we use a pyramid compression approach for tokens, there are plenty of tokens in the shallow layers that exhibit relatively high similarity. This makes it less concerning to merge dissimilar tokens during token pooling under the Top-K strategy, as it is unlikely to affect the performance of the model. Moreover, since we maintain the vector \mathbf{s} that reflects the size of each token, the loss of information and the impact on model performance caused by merging highly similar tokens can be almost negligible. Additionally, due to the decreasing number of similar tokens, the utilization of token pooling techniques in deeper layers is not applicable.

Adaptive Token Pruning & Pooling Strategy. Based on the above discussion, we propose an adaptive token compression method to automatically discover the best policies for removing duplicative and inattentive redundancy. In this way, our method can adaptively select either token pruning **or** token pooling to tackle corresponding redundancy based on the current significance scores of tokens. In addition, we observe that the variance of the significance scores assigned to image tokens *varies among different samples* within the same layer in Figure 3. This implies that defining token compression rules solely based on the layer is not sufficient. Therefore, we propose an adaptive strategy that takes into account both the instances and layers,

Table 1: Comparison of accelerated vision transformers with various techniques on multiple standard ViTs on ImageNet-1K. '*' denotes the incorporation of extra knowledge distillation. '†' indicates the models are trained from scratch. Our method achieves an improved balance between accuracy and computational efficiency, requiring fewer fine-tuning epochs. Moreover, when employed in an off-the-shelf (without fine-tuning) setting, it delivers comparable performance to other fine-tuned models.

Model	Method	Epochs	Top-1 ACC (%)	Params (M)	FLOPs (G)	Throughput (image/s)
DeiT-Ti	Baseline	-	72.2	5.6	1.3	2675
	DynamicViT*	30	71.4 (↓ 0.8)	5.9	0.8 (↓ 38.5%)	3765 (↑ 40.7%)
	Evo-ViT†	300	72.0 (↓ 0.2)	5.9	0.8 (↓ 38.5%)	3781 (↑ 41.3%)
	EViT	30	71.9 (↓ 0.3)	5.6	0.8 (↓ 38.5%)	3387 (↑ 26.6%)
	ToMe†	300	71.4 (↓ 0.8)	5.6	0.8 (↓ 38.5%)	3685 (↑ 37.7%)
	PPT (Ours) (Off-the-shelf)	0	71.6 (↓ 0.6)	5.6	0.8 (↓ 38.5%)	3572 (↑ 33.5%)
	PPT (Ours)	30	72.1 (↓ 0.1)	5.6	0.8 (↓ 38.5%)	3572 (↑ 33.5%)
DeiT-S	Baseline	-	79.8	22.1	4.6	993
	DynamicViT*	30	79.3 (↓ 0.5)	22.8	3.0 (↓ 34.8%)	1440 (↑ 45.0%)
	IA-RED ²	90	79.1 (↓ 0.7)	-	3.2 (↓ 30.4%)	-
	PS-ViT	30	79.4 (↓ 0.4)	22.1	2.6 (↓ 43.5%)	1321 (↑ 33.0%)
	Evo-ViT†	300	79.4 (↓ 0.4)	22.4	3.0 (↓ 34.8%)	1414 (↑ 42.4%)
	EViT	30	79.5 (↓ 0.3)	22.1	3.0 (↓ 34.8%)	1378 (↑ 38.8%)
	ATS	30	79.7 (↓ 0.1)	22.1	2.9 (↓ 37.0%)	1382 (↑ 39.2%)
	ToMe†	300	79.4 (↓ 0.4)	22.1	2.7 (↓ 41.3%)	1552 (↑ 56.3%)
	TPS	30	79.7 (↓ 0.1)	22.1	3.0 (↓ 34.8%)	1392 (↑ 40.2%)
	SViT	30	79.4 (↓ 0.4)	22.1	3.0 (↓ 34.8%)	-
	PPT (Ours) (Off-the-shelf)	0	79.5 (↓ 0.3)	22.1	2.9 (↓ 37.0%)	1448 (↑ 45.8%)
	PPT (Ours)	30	79.8 (↓ 0.0)	22.1	2.9 (↓ 37.0%)	1448 (↑ 45.8%)
DeiT-B	Baseline	-	81.8	86.6	17.6	295
	DynamicViT	30	81.3 (↓ 0.4)	89.4	11.5 (↓ 34.6%)	454 (↑ 53.8%)
	IA-RED ²	90	80.3 (↓ 1.5)	-	11.8 (↓ 33.0%)	453 (↑ 53.6%)
	Evo-ViT†	300	81.3 (↓ 0.5)	87.3	11.7 (↓ 33.5%)	429 (↑ 45.4%)
	EViT	30	81.3 (↓ 0.5)	86.6	11.6 (↓ 34.1%)	440 (↑ 49.2%)
	PPT (Ours) (Off-the-shelf)	0	80.3 (↓ 1.5)	86.6	11.6 (↓ 34.1%)	445 (↑ 50.8%)
	PPT (Ours)	30	81.4 (↓ 0.4)	86.6	11.6 (↓ 34.1%)	445 (↑ 50.8%)

as follows:

$$S_{op_i} = \text{var}(\text{Score}_i), \text{ Policy}_i = \begin{cases} \text{Token Pruning, if } S_{op_i} > \tau \\ \text{Token Pooling, otherwise} \end{cases}, \quad (3)$$

where the Score_i is calculated in formula 1 and the τ is a hyperparameter, *i.e.*, decision threshold, that regulates the model's preference for either of the two strategies. The impact of τ on model performance is thoroughly explored in Section 4.2. Taking a holistic view of our approach, we find that *no additional learnable parameter* is introduced, which indicates that our method can be seamlessly integrated with pre-trained ViTs and yields competitive performance, as demonstrated by our experiment results.

4 Experiments

In this section, we empirically investigate the superiority of the proposed PPT through extensive experiments on ImageNet-1K (ILSVRC2012) (Deng et al., 2009), which contains approximately 1.28M training images and

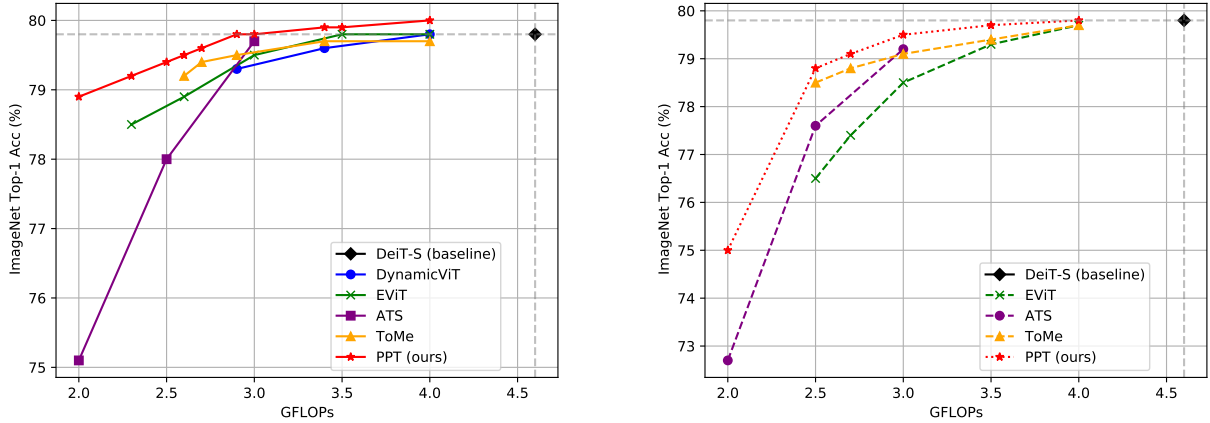


Figure 4: **Comparison between our method and other methods under different FLOPs.** We conducted a comprehensive comparison of the performance of various methods after **fine-tuning** (left) and **off-the-shelf** (right), which highlights the superiority of our method.

50K validation images. We compare our proposed model with state-of-the-art models and conduct thorough ablation studies to gain a better understanding of its effectiveness.

Implementation details. We conduct experiments on the standard ViTs (Dosovitskiy et al., 2021) (including DeiT-Ti, DeiT-S, DeiT-B (Touvron et al., 2021)) and the different variants of ViTs (such as LV-ViT-S (Jiang et al., 2021), T2T-ViT (Yuan et al., 2021), and PS-ViT (Yue et al., 2021)). Following Liang et al. (2022), we specifically introduce our method into the 4th, 7th, and 10th layers of DeiT models and into the 5th, 9th, and 13th layers of LV-ViT models. For all comparative experiments, we report the performance of our method in terms of both *off-the-shelf* and *fine-tuned*. Following the approach in Rao et al. (2021), we initialize the backbone models with official pre-trained ViTs. If fine-tuning is applied, we jointly train the entire models for 30 epochs, similar to other works (Fayyaz et al., 2022; Liang et al., 2022; Rao et al., 2021). Regarding training strategies and optimization methods, we follow the setup described in the original papers of DeiT and LV-ViT, except that the basic learning rates are set to $\frac{batchsize}{128} \times 10^{-5}$. The image resolution used for both training and testing is 224×224 . The decision threshold τ we introduced in our framework is 7×10^{-5} and 5×10^{-4} in DeiT and LV-ViT-S, respectively. All experiments are conducted using PyTorch on NVIDIA GPUs. We report the classification accuracy of the top-1 and floating-point operations (FLOPs) to evaluate the efficiency of the model. Additionally, we measure the throughput of the models on a single NVIDIA V100 GPU with batch size fixed to 256 same as Tang et al. (2022); Xu et al. (2022).

4.1 Main Results

Comparisons with existing methods. Even though we do not add extra parameters as Rao et al. (2021), or apply complicated token reorganization tricks as Liang et al. (2022); Xu et al. (2022), the experimental results, as presented in Table 1 and Figure 4, demonstrate that our method achieves higher accuracy with comparable computation cost. Specifically, PPT reduces FLOPs by over 37% and improves throughput by over 45% without any drop in accuracy in DeiT-S, as shown in Table 1. Furthermore, the superiority of PPT is evident across various FLOPs compared to other token compression methods, as shown in Figure 4. Specifically, our method excels in the following three aspects: First, at lower FLOPs (below 2.5 G), our method shows a notable performance improvement of 0.7%-3.8% compared to other methods. Second, at higher FLOPs (3.0 G above), our method outperforms the baseline model and surpasses the capabilities of the comparison methods. Lastly, when used in an off-the-shelf setting, PPT shows a significant improvement of 0.1%-2.3% across various FLOPs compared to other methods, achieving competitive results with those obtained by fine-tuned models.

Application on different variants of ViTs. Apart from the standard ViTs, subsequent studies (Chen et al., 2021; Han et al., 2021; Heo et al., 2021; Jiang et al., 2021; Liu et al., 2021; Radosavovic et al., 2020;

Table 2: Comparisons with different variants of ViTs on ImageNet. We compress the LV-ViT-S (Jiang et al., 2021) as the base model and achieve promising accuracy-FLOPs trade-off.

Model	Params (M)	FLOPs (G)	Top-1 Acc. (%)
DeiT-S	22.1	4.6	79.8
DeiT-B	86.6	17.6	81.8
PVT-Small	24.5	3.8	79.8
PVT-Medium	44.2	6.7	81.2
Coat-Lite Small	20.0	4.0	81.9
CrossViT-S	26.7	5.6	81.0
Swin-T	29.0	4.5	81.3
Swin-S	50.0	8.7	83.0
T2T-ViT-14	22.0	4.8	81.5
T2T-ViT-24	64.1	14.1	82.3
RegNetY-8G	39.0	8.0	81.7
RegNetY-16G	84.0	16.0	82.9
PS-ViT-B/14	21.3	5.4	81.5
PS-ViT-B/18	21.3	8.8	82.3
PiT-S	23.5	2.9	80.9
PiT-B	73.8	12.5	82.0
CvT-13	20.0	4.5	81.6
TNT-S	23.8	5.2	81.5
TNT-B	66.0	14.1	82.9
LV-ViT-S	26.2	6.6	83.3
DynamicViT-LV-S	26.9	4.6	83.0
PS-LV-ViT-S	26.2	4.7	82.4
EViT-LV-S	26.2	4.7	83.0
PPT-LV-S (Ours) (off-the-shelf)	25.8	4.6	82.8
PPT-LV-S (Ours)	25.8	4.6	83.1

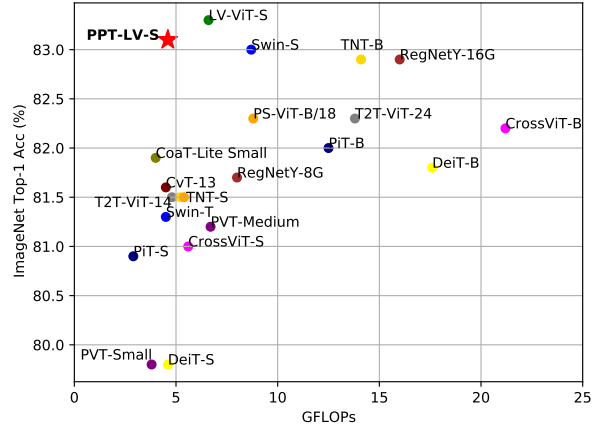


Figure 5: Comparison of different models with various accuracy-FLOPs trade-off. Our PPT-LV-S achieves a quite competitive trade-off than other variants of ViTs.

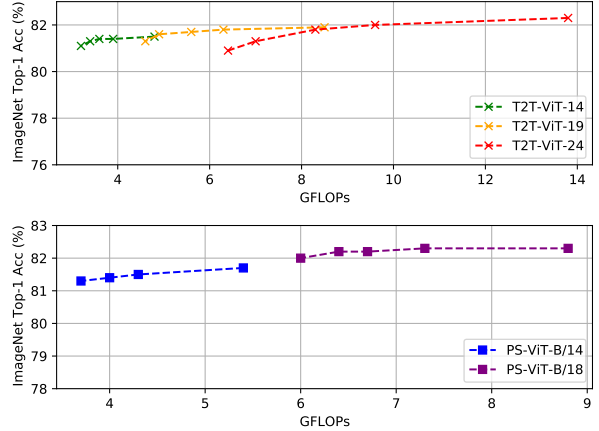


Figure 6: The performance of applying our method to more variants of ViTs (without fine-tuning).

Wang et al., 2021; Wu et al., 2021; Xu et al., 2021; Yuan et al., 2021; Yue et al., 2021) further improve the performance of ViTs by varying the initial architecture or optimization strategies. To further showcase the potential and superiority of our approach, we extend the integration of PPT with the LV-ViT-S. As shown in Table 2 and Figure 5, our PPT-LV-S can achieve a highly competitive performance among numerous vision transformers from the perspective of accuracy-computation trade-off, and further demonstrate superiority over other token compression methods on LV-ViT-S. To further demonstrate the generality of our approach, we also apply PPT on T2T-ViT and PS-ViT, as shown in Figure 6.

Visualizations of token compression results. To gain further insight into the interpretability of PPT, we conducted a visualization analysis of the intermediate process of our token compression in Figure 7. As expected, we observe that PPT tends to implement token pooling in shallow layers and token pruning in deep layers, and leverage incompletely consistent compression strategies for different images. As the network deepens, the duplicative redundancy and inattentive redundancy gradually removed, while the most informative tokens are reserved. From the final output, we observed that PPT can assist ViTs in focusing on patches specific to the target class, and we also demonstrated that background patches can be meaningful for recognition. The visualizations corroborate that our approach is effective in processing images irrespective of whether the backgrounds are simple or complex. And the results demonstrate that the model is more cautious when processing complex and information-rich images, preferring token pooling strategies with lower information loss. Conversely, for simpler images, the model is more decisive and tends to use token pruning strategies. These observations intuitively underscore the importance of our adaptive token compression strategy to a certain extent.




Figure 7: **Visualizations of token compression results on DeiT-S.** The masked regions represent the inattentive redundancy and are pruned, whereas the patches with the same inner and border color mean the duplicative redundancy and are pooled. The redundancy in the image is pyramidally reduced, and our method can adaptively execute different strategies at different stages based on the input. We demonstrate the generalization of our method to images of varying complexity. More results are visualized in Section C of the appendix.

4.2 Ablation Study

We conduct extensive ablation studies to explore the effectiveness of each component in our method. The DeiT-S is used as the default model.

Effectiveness of techniques integration. First, we analyze the effectiveness of our proposed framework by exploring the performance of using token pruning or token pooling separately, and a comparatively trivial integration approach, *i.e.*, naively combining token pruning and pooling within a block, under different FLOPs settings. As illustrated in Figure 8, when only using one technique, token pooling performed better than token pruning *in our framework*. Combining the two techniques within a block demonstrates the advantage of techniques integration at lower FLOPs, but it may reduce the performance of token pooling at higher FLOPs. In contrast, our framework achieves optimal performance under different Flops, demonstrating its effectiveness.

Impact of the decision threshold. As a key hyperparameter in PPT, the decision threshold τ controls the model’s preference for token pruning and token pooling techniques. When the τ is a smaller value, the model is more likely to use the token pruning policy, and vice versa. It is important to set an optimal τ to balance the two strategies. Motivated by the statistical data in Figure 3, we explore the τ range from the average variance of first layer (5×10^{-6}) to the last layer (1×10^{-4}) and show the results in Figure 9. We observe that the optimal τ is 6×10^{-5} with fine-tuning and 7×10^{-5} under *on-the-shelf*, respectively.

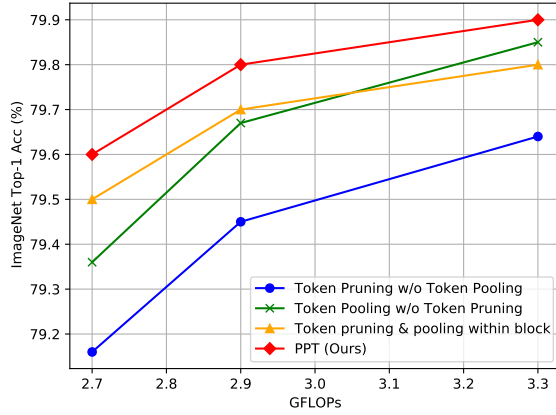
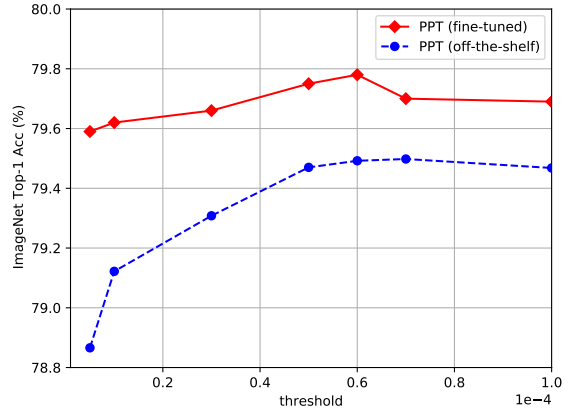


Figure 8: Comparison of the PPT framework with the individual modules and an alternative combination method.

Figure 9: Impact of the decision threshold τ on the performance with or without training.

Different policy selection mechanisms. We believe that different images possess varying levels of complexity and exhibit different types of redundancy. Therefore, dynamically selecting strategies based on input can enhance the flexibility of the model, as demonstrated in Figure 3 and Figure 7. To further demonstrate the necessity of this strategy, we conduct additional experiments (under an off-the-shelf scenario) to compare our adaptive selection strategy with the random policy and the rule-based policy. The rule-based policy involved using token pooling for the initial half of the blocks and transitioning to token pruning for the remaining ones. Additionally, we explored the inversion of our policy decision, wherein pruning was performed instead of pooling, and vice versa. This exploration aimed to reinforce our claims that token pooling techniques are typically applied in shallow layers, while token pruning techniques are preferably employed in deeper layers. Detailed experimental results are presented in Table 3.

Table 3: Effectiveness of different policy selection mechanism.

FLOPs (G)	Top-1 Acc(%) of various mechanisms			
	Random	Rule-Based	Adaptive (Ours)	Policy Inversion
2.5	77.5	78.4	78.8	76.5
2.7	78.2	78.8	79.1	77.6
2.9	79.0	79.2	79.5	78.6

Different metrics for redundancy discrimination. The reason we use the variance of the significant score as our policy score in our approach is because the variance reflects the dispersion of the values. A larger variance indicates a clearer distinction between important and unimportant image tokens, which is beneficial for token pruning. Conversely, when the variance is smaller, token pooling is more suitable. Additionally, we have explored another metric, the average of token similarity, which also reflects the redundancy level of tokens in different layers. However, through ablation study (without fine-tuning), we have observed that its performance is inferior to our chosen metric.

Table 4: Comparison between different metrics for redundancy discrimination.

Metrics	GFLOPs	Top-1 ACC (%)
average of token similarity	2.9	79.2
variance of the significant score		79.5

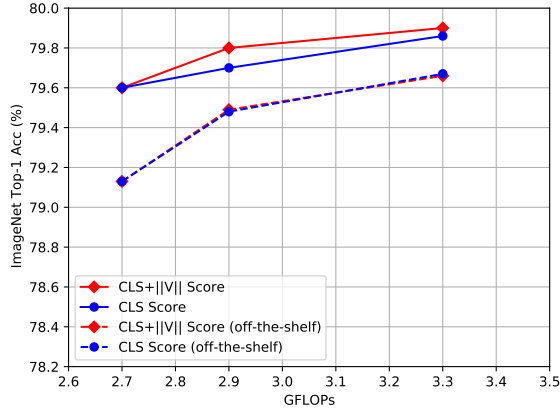


Figure 10: Impact of different score assignment methods when token pruning applied in our framework.

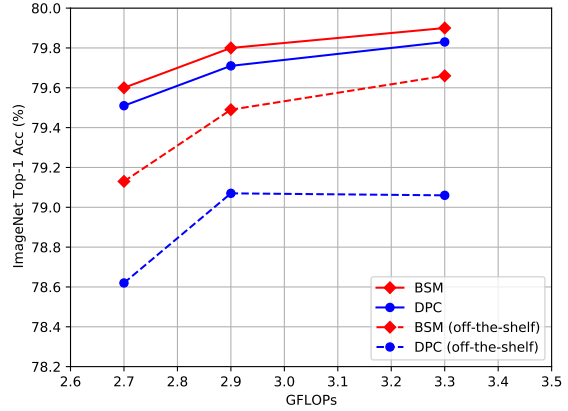


Figure 11: BSM *V.S.* DPC when token pooling applied in our framework

Different token pruning policy. As described in Section 3.2, considering the values matrix \mathbf{V} plays a critical role in influencing the model’s performance. To delve deeper, we conducted a comprehensive exploration of various token scoring mechanisms. As illustrated in Figure 10, we observed that the performance of the two methods is closely comparable when evaluated *off-the-shelf*. However, scoring with the norm of \mathbf{V} yields slightly better results after fine-tuning. This indicates that incorporating the norm of \mathbf{V} can enhance the model’s effectiveness, especially after the fine-tuning process. These insights highlight the nuanced impact of different scoring mechanisms on model performance.

Different token pooling policy. Here we discuss different design choices for token pooling. For example, we could also utilize the efficient density peak clustering algorithm (DPC) (Rodriguez & Laio, 2014) for token merging. It identifies density peaks based on the local density and distance between image tokens, and assigns each token to the nearest density peak and forms clusters by merging nearby tokens that belong to the same peak. Figure 11 presents the effects of different token pooling policies. Our experiments demonstrate that BSM can surpass the results of DPC by approximately 0.1% with fine-tuning, and the advantage gap is even larger without training.

5 Conclusion

In this work, we bring a new perspective for obtaining efficient vision transformers by integrating both token pruning and token pooling techniques. Our proposed framework, named token Pruning & Pooling Transformers (PPT), adaptively decides different token compression policies for various layers and instances. The proposed method is simple, yet effective and can be easily incorporated into the standard transformer block without additional trainable parameters. Extensive experiments demonstrate the effectiveness of our method. Specifically, our PPT can reduce more than 37% FLOPs and improve the throughput by over 45% for DeiT-S without any reduction in accuracy on ImageNet. Despite the promising results, there are still some limitations to our proposed method that should be acknowledged. Specifically, PPT cannot be directly applied to dense prediction tasks and self-supervised learning because the classification token plays an important role in our framework.

Overall, our work offers a valuable contribution to the development of efficient vision transformers, highlighting the importance of adaptive token compression and providing new insights into the integration of token pruning and token pooling techniques. We hope that our method inspires new research and leads to further improvements in the field of efficient transformer-based models.

References

- Daniel Bolya, Cheng-Yang Fu, Xiaoliang Dai, Peizhao Zhang, Christoph Feichtenhofer, and Judy Hoffman. Token merging: Your vit but faster. In *International Conference on Learning Representations*, 2023.
- Tom Brown, Benjamin Mann, Nick Ryder, Melanie Subbiah, Jared D Kaplan, Prafulla Dhariwal, Arvind Neelakantan, Pranav Shyam, Girish Sastry, Amanda Askell, et al. Language models are few-shot learners. *Advances in Neural Information Processing Systems*, 33:1877–1901, 2020.
- Nicolas Carion, Francisco Massa, Gabriel Synnaeve, Nicolas Usunier, Alexander Kirillov, and Sergey Zagoruyko. End-to-end object detection with transformers. In *Computer Vision–ECCV 2020: 16th European Conference, Glasgow, UK, August 23–28, 2020, Proceedings, Part I 16*, pp. 213–229, 2020.
- Mathilde Caron, Hugo Touvron, Ishan Misra, Hervé Jégou, Julien Mairal, Piotr Bojanowski, and Armand Joulin. Emerging properties in self-supervised vision transformers. In *Proceedings of the IEEE/CVF International Conference on Computer Vision*, pp. 9650–9660, 2021.
- Chun-Fu Richard Chen, Quanfu Fan, and Rameswar Panda. CrossViT: Cross-attention multi-scale vision transformer for image classification. In *Proceedings of the IEEE/CVF International Conference on Computer Vision*, pp. 357–366, 2021.
- Zhigang Dai, Bolun Cai, Yugeng Lin, and Junying Chen. UP-DETR: Unsupervised pre-training for object detection with transformers. In *Proceedings of the IEEE/CVF Conference on Computer Vision and Pattern Recognition*, pp. 1601–1610, 2021.
- Jia Deng, Wei Dong, Richard Socher, Li-Jia Li, Kai Li, and Li Fei-Fei. ImageNet: A large-scale hierarchical image database. In *Proceedings of the IEEE/CVF Conference on Computer Vision and Pattern Recognition*, pp. 248–255, 2009.
- Alexey Dosovitskiy, Lucas Beyer, Alexander Kolesnikov, Dirk Weissenborn, Xiaohua Zhai, Thomas Unterthiner, Mostafa Dehghani, Matthias Minderer, Georg Heigold, Sylvain Gelly, Jakob Uszkoreit, and Neil Houlsby. An image is worth 16x16 words: Transformers for image recognition at scale. In *International Conference on Learning Representations*, 2021.
- Mohsen Fayyaz, Soroush Abbasi Koohpayegani, Farnoush Rezaei Jafari, Sunando Sengupta, Hamid Reza Vaezi Joze, Eric Sommerlade, Hamed Pirsiavash, and Jürgen Gall. Adaptive token sampling for efficient vision transformers. In *Computer Vision–ECCV 2022: 17th European Conference, Tel Aviv, Israel, October 23–27, 2022, Proceedings, Part XI*, pp. 396–414. Springer, 2022.
- Kai Han, An Xiao, Enhua Wu, Jianyuan Guo, Chunjing Xu, and Yunhe Wang. Transformer in transformer. *Advances in Neural Information Processing Systems*, 34:15908–15919, 2021.
- Byeongho Heo, Sangdoo Yun, Dongyoon Han, Sanghyuk Chun, Junsuk Choe, and Seong Joon Oh. Rethinking spatial dimensions of vision transformers. In *Proceedings of the IEEE/CVF International Conference on Computer Vision*, pp. 11936–11945, 2021.
- Zi-Hang Jiang, Qibin Hou, Li Yuan, Daquan Zhou, Yujun Shi, Xiaojie Jin, Anran Wang, and Jiashi Feng. All tokens matter: Token labeling for training better vision transformers. *Advances in Neural Information Processing Systems*, 34:18590–18602, 2021.
- Jacob Devlin Ming-Wei Chang Kenton and Lee Kristina Toutanova. BERT: Pre-training of deep bidirectional transformers for language understanding. In *Proceedings of NAACL-HLT*, pp. 4171–4186, 2019.
- Alexander Kirillov, Eric Mintun, Nikhila Ravi, Hanzi Mao, Chloe Rolland, Laura Gustafson, Tete Xiao, Spencer Whitehead, Alexander C Berg, Wan-Yen Lo, et al. Segment anything. *arXiv preprint arXiv:2304.02643*, 2023.
- Yanghao Li, Hanzi Mao, Ross Girshick, and Kaiming He. Exploring plain vision transformer backbones for object detection. In *Computer Vision–ECCV 2022: 17th European Conference, Tel Aviv, Israel, October 23–27, 2022, Proceedings, Part IX*, pp. 280–296. Springer, 2022.

- Youwei Liang, Chongjian Ge, Zhan Tong, Yibing Song, Jue Wang, and Pengtao Xie. Not all patches are what you need: Expediting vision transformers via token reorganizations. 2022.
- Ze Liu, Yutong Lin, Yue Cao, Han Hu, Yixuan Wei, Zheng Zhang, Stephen Lin, and Baining Guo. Swin transformer: Hierarchical vision transformer using shifted windows. In *Proceedings of the IEEE/CVF International Conference on Computer Vision*, pp. 10012–10022, 2021.
- Dmitrii Marin, Jen-Hao Rick Chang, Anurag Ranjan, Anish Prabhu, Mohammad Rastegari, and Oncel Tuzel. Token pooling in vision transformers. *arXiv preprint arXiv:2110.03860*, 2021.
- Bowen Pan, Rameswar Panda, Yifan Jiang, Zhangyang Wang, Rogerio Feris, and Aude Oliva. IA-RED²: Interpretability-aware redundancy reduction for vision transformers. *Advances in Neural Information Processing Systems*, 34:24898–24911, 2021.
- Ilija Radosavovic, Raj Prateek Kosaraju, Ross Girshick, Kaiming He, and Piotr Dollár. Designing network design spaces. In *Proceedings of the IEEE/CVF Conference on Computer Vision and Pattern Recognition*, pp. 10428–10436, 2020.
- Yongming Rao, Wenliang Zhao, Benlin Liu, Jiwen Lu, Jie Zhou, and Cho-Jui Hsieh. DynamicViT: Efficient vision transformers with dynamic token sparsification. *Advances in Neural Information Processing Systems*, 34:13937–13949, 2021.
- Alex Rodriguez and Alessandro Laio. Clustering by fast search and find of density peaks. *science*, 344(6191): 1492–1496, 2014.
- Quan Tang, Bowen Zhang, Jiajun Liu, Fagui Liu, and Yifan Liu. Dynamic token pruning in plain vision transformers for semantic segmentation. In *Proceedings of the IEEE/CVF International Conference on Computer Vision*, pp. 777–786, 2023.
- Yehui Tang, Kai Han, Yunhe Wang, Chang Xu, Jianyuan Guo, Chao Xu, and Dacheng Tao. Patch slimming for efficient vision transformers. In *Proceedings of the IEEE/CVF Conference on Computer Vision and Pattern Recognition*, pp. 12165–12174, 2022.
- Hugo Touvron, Matthieu Cord, Matthijs Douze, Francisco Massa, Alexandre Sablayrolles, and Hervé Jégou. Training data-efficient image transformers & distillation through attention. In *International Conference on Machine Learning*, pp. 10347–10357, 2021.
- Ashish Vaswani, Noam Shazeer, Niki Parmar, Jakob Uszkoreit, Llion Jones, Aidan N Gomez, Łukasz Kaiser, and Illia Polosukhin. Attention is all you need. *Advances in Neural Information Processing Systems*, 30, 2017.
- Wenhai Wang, Enze Xie, Xiang Li, Deng-Ping Fan, Kaitao Song, Ding Liang, Tong Lu, Ping Luo, and Ling Shao. Pyramid vision transformer: A versatile backbone for dense prediction without convolutions. In *Proceedings of the IEEE/CVF International Conference on Computer Vision*, pp. 568–578, 2021.
- Siyuan Wei, Tianzhu Ye, Shen Zhang, Yao Tang, and Jiajun Liang. Joint token pruning and squeezing towards more aggressive compression of vision transformers. In *Proceedings of the IEEE/CVF Conference on Computer Vision and Pattern Recognition*, pp. 2092–2101, 2023.
- Haiping Wu, Bin Xiao, Noel Codella, Mengchen Liu, Xiyang Dai, Lu Yuan, and Lei Zhang. Cvt: Introducing convolutions to vision transformers. In *Proceedings of the IEEE/CVF International Conference on Computer Vision*, pp. 22–31, 2021.
- Weijian Xu, Yifan Xu, Tyler Chang, and Zhuowen Tu. Co-scale conv-attentional image transformers. In *Proceedings of the IEEE/CVF International Conference on Computer Vision*, pp. 9981–9990, 2021.
- Yifan Xu, Zhijie Zhang, Mengdan Zhang, Kekai Sheng, Ke Li, Weiming Dong, Liqing Zhang, Changsheng Xu, and Xing Sun. Evo-ViT: Slow-fast token evolution for dynamic vision transformer. In *Proceedings of the AAAI Conference on Artificial Intelligence*, volume 36, pp. 2964–2972, 2022.

- Hongxu Yin, Arash Vahdat, Jose M Alvarez, Arun Mallya, Jan Kautz, and Pavlo Molchanov. A-ViT: Adaptive tokens for efficient vision transformer. In *Proceedings of the IEEE/CVF Conference on Computer Vision and Pattern Recognition*, pp. 10809–10818, 2022.
- Li Yuan, Yunpeng Chen, Tao Wang, Weihao Yu, Yujun Shi, Zi-Hang Jiang, Francis EH Tay, Jiashi Feng, and Shuicheng Yan. Tokens-to-Token ViT: Training vision transformers from scratch on imagenet. In *Proceedings of the IEEE/CVF International Conference on Computer Vision*, pp. 558–567, 2021.
- Xiaoyu Yue, Shuyang Sun, Zhanghui Kuang, Meng Wei, Philip HS Torr, Wayne Zhang, and Dahua Lin. Vision transformer with progressive sampling. In *Proceedings of the IEEE/CVF International Conference on Computer Vision*, pp. 387–396, 2021.
- Xizhou Zhu, Weijie Su, Lewei Lu, Bin Li, Xiaogang Wang, and Jifeng Dai. Deformable DETR: Deformable transformers for end-to-end object detection. In *International Conference on Learning Representations*, 2021.

A Deeper Analysis

Distributions of significance scores. In Figure 12, we further investigate the impact of our method on the distribution of significance scores across different layers. Specifically, we introduce our method into the 4th, 7th, and 10th layers of the DeiT-S model. As shown in comparison to the original model (Figure 3 in the main text), the first four layers remain unaffected, while the introduction of PPT in the fourth layer leads to a significant increase in variance for the subsequent layers. This phenomenon indicates that *our method makes the importance of image tokens more distinct*, which may be the underlying reason for the performance improvement achieved by our method.

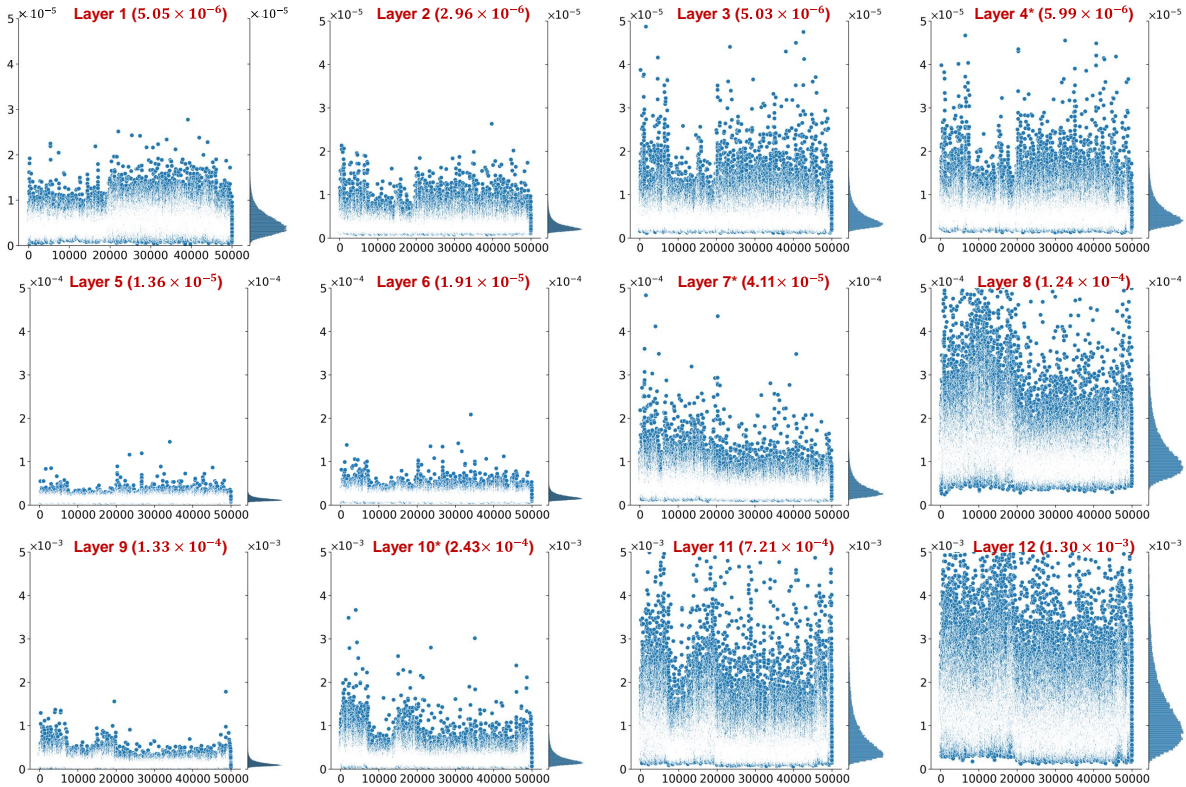


Figure 12: The scatter and the histogram of the variance of the significance scores assigned to image tokens at each layer of the **compressed** DeiT-S model on the ImageNet validation set, **the layer with '*' indicate the PPT block is inserted**. The y-axis corresponds to the variance value and the x-axis to the index of samples in the dataset. We display the average variance of each layer at the top of each graph.

In Figure 13, we further demonstrate our analysis by computing the average variance of significance scores across layers for different ViTs. We can observe a similar phenomenon across different ViTs, where *the variance increases with layer depth, and compressed ViTs exhibit greater variance*. This phenomenon to some extent validates the effectiveness and generality of our method.

B Full Results

We provide more detailed performance results of PPT on DeiT and LV-ViT-S in Table 5. Again, the superiority of PPT is evident under different FLOPs. Specifically, PPT maintains remarkably high accuracy even at higher compression rates, and interestingly, it even outperforms the original model at lower compression rates.

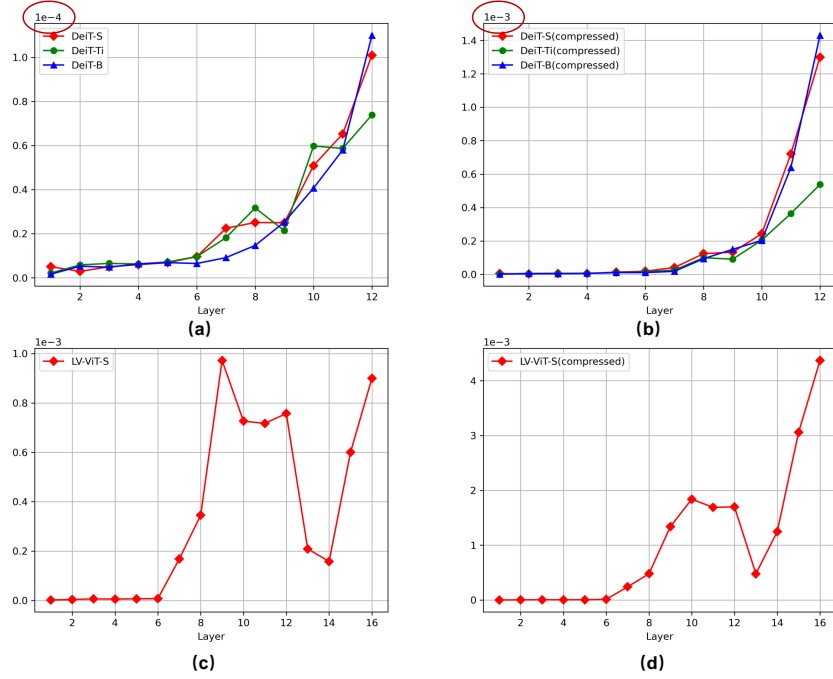


Figure 13: **The average variance of the significance scores at each layer** of different ViTs on the ImageNet validation set. Figure (a) and Figure (c) are generated based on the original models, while Figure (b) and Figure (d) are generated based on the compressed models with our method.

Table 5: Results of PPT on different ViTs under various FLOPs, ACC* indicates that the ACC is evaluated under off-the-shelf (without fine-tuning).

Model	Removed tokens per stage	FLOPs (G)	Top-1 Acc. (%)	Top-1 Acc*. (%)
ViT (DeiT)-Ti	0	1.3	72.2	72.2
	10	1.16	72.32	72.09
	20	1.07	72.26	72.05
	30	0.97	72.25	72.06
	40	0.89	72.10	71.74
	45	0.84	71.99	71.61
	50	0.80	71.90	71.28
	60	0.74	71.58	70.54
ViT (DeiT)-S	0	4.6	79.8	79.8
	10	4.26	79.99	79.79
	20	3.92	80.00	79.81
	30	3.59	79.94	79.72
	40	3.26	79.89	79.65
	50	2.94	79.76	79.49
ViT (DeiT)-B	0	17.6	81.8	81.8
	40	12.48	81.47	80.88
	47	11.60	81.37	80.30
	50	11.27	81.19	80.04
LV-ViT-S	0	6.6	83.3	83.3
	40	4.94	83.25	83.03
	50	4.60	83.09	82.82
	60	4.33	82.82	82.57

In addition, we provide the detailed data for plots in Figure 4, as shown in Table 6 and Table 7.

Table 6: The corresponding data for Figure.4 (a)

FLOPs (G)	Top-1 Acc(%) of Models (Fine-tunned)				
	Dynamic ViT	EViT	ATS	ToMe	PPT (Ours)
2.0	-	-	75.1	-	78.9
2.3	-	78.5	-	-	79.2
2.5	-	-	78.0	-	79.4
2.6	-	78.9	-	79.2	79.5
2.7	-	-	-	79.4	79.6
2.9	79.3	-	-	79.5	79.8
3.0	-	79.5	79.7	-	79.8
3.4	79.6	-	-	79.7	79.9
3.5	-	79.8	-	-	79.9
4.0	79.8	79.8	-	79.7	80.0

Table 7: The corresponding data for Figure.4 (b)

FLOPs (G)	Top-1 Acc(%) of Models (Off-the-shelf)			
	EViT	ATS	ToMe	PPT(Ours)
2.0	-	72.7	-	75.0
2.5	76.5	77.6	-	78.8
2.7	77.4	-	78.8	79.1
3.0	78.5	79.2	79.1	79.5
3.5	79.3	-	79.4	79.7
4.0	79.7	-	79.7	79.8

C More Visualization



Figure 14: **Extended visualizations of our token compression results on DeiT-S with 12 layers.** The input image is sampled from the validation of ImageNet. The masked regions represent the inattentive redundancy and are pruned, while the patches with the same inner and border color means the duplicative redundancy and are pooled. The redundancy in the image is pyramid reduced, and our method can adaptively execute different strategies at different stages based on the input. We demonstrate our method works well for different images from various categories with various complexity.