

Read Between the Layers: Leveraging Intra-Layer Representations for Rehearsal-Free Continual Learning with Pre-Trained Models

Anonymous authors

Paper under double-blind review

Abstract

We address the Continual Learning (CL) problem, wherein a model must learn a sequence of tasks from non-stationary distributions while preserving prior knowledge upon encountering new experiences. With the advancement of foundation models, CL research has pivoted from the initial learning-from-scratch paradigm towards utilizing generic features from large-scale pre-training. However, existing approaches to CL with pre-trained models primarily focus on separating class-specific features from the final representation layer and neglect the potential of intermediate representations to capture low- and mid-level features, which are more invariant to domain shifts. In this work, we propose LayUP, a new prototype-based approach to continual learning that leverages second-order feature statistics from multiple intermediate layers of a pre-trained network. Our method is conceptually simple, does not require access to prior data, and works out of the box with any foundation model. LayUP surpasses the state of the art in four of the seven class-incremental learning benchmarks, all three domain-incremental learning benchmarks and in six of the seven online continual learning benchmarks, while significantly reducing memory and computational requirements compared to existing baselines. Our results demonstrate that fully exhausting the representational capacities of pre-trained models in CL goes well beyond their final embeddings. The code will be made publicly available upon acceptance.

1 Introduction

Continual Learning (CL) is a subfield of machine learning dedicated to developing models capable of learning from a stream of data while striking the balance between adapting to new concepts and retaining previously acquired knowledge without forgetting (Parisi et al., 2019; Chen & Liu, 2018). While traditional works on CL primarily focus on the learning-from-scratch paradigm, the introduction of large foundation models has initiated a growing interest in developing CL methods upon the powerful representations resulting from large-scale pre-training. Continual learning with pre-trained models builds on the assumption that a large all-purpose feature extractor provides strong knowledge transfer capabilities and great robustness to catastrophic forgetting (McCloskey & Cohen, 1989) during incremental adaptation to downstream tasks.

Such methods for downstream adaptation can be categorized into two general strategies (Wang et al., 2023a; McDonnell et al., 2023): (i) carefully fine-tuning the pre-trained representations (*full body adaptation*), or (ii) keeping the pre-trained backbone fixed while learning a small set of additional parameters such as prompts (Lester et al., 2021; Liu et al., 2023; Jia et al., 2022), adapters (Rebuffi et al., 2017a; Hounsby et al., 2019; Hu et al., 2022; Chen et al., 2022; 2023), or other methods (Ke et al., 2021; Marullo et al., 2023; Lian et al., 2022). This strategy is commonly referred to as parameter-efficient transfer learning (PETL). Both strategies (i) and (ii) have in common that they do not rely on rehearsal from past data to perform well, unlike many of the top-performing CL strategies used for models trained from scratch. Despite their merits, most approaches to CL with pre-trained models that fall under one of those strategies update a fully connected classification head (*linear probe*) via iterative gradient methods during training and inference, which is subject to task-recency bias (Mai et al., 2021; Rymarczyk et al., 2023; Wang et al., 2023b) and catastrophic forgetting (Zhang et al.,

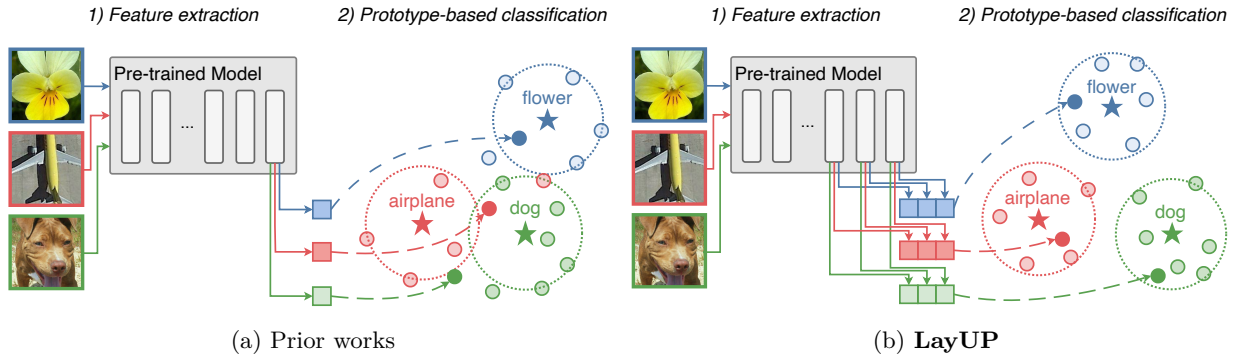


Figure 1: **Overview of LayUP.** Prior works on CL with pre-trained models use only final representation layer features for classification. LayUP enhances the last layer representations of pre-trained models by incorporating features from intermediate layers, resulting in more accurately calibrated similarity measures for prototype-based classification and greater robustness to domain gaps in the CL setting. Stars (★) denote class prototypes.

2023; Ramasesh et al., 2021). Class-prototype methods (Zhou et al., 2023b; Janson et al., 2022; McDonnell et al., 2023) have been established as a viable alternative, as they utilize extracted features directly, which is not only computationally efficient but also superior to CL methods applied to the trainable linear probe.

Despite their effectiveness, contemporary class-prototype methods for CL extract only the features obtained from the last layer of the backbone for prototype construction. However, as the discrepancy between the pre-training and fine-tuning domains widens, the high-level features from the last layer may not generalize sufficiently to ensure adequate class separability in the target domain. Thus, the challenge lies in developing a prototype-based classifier that utilizes the representations of a pre-trained feature extractor in a holistic manner, ideally with low memory and computational costs.

In this work, we hypothesize that representations are most effectively leveraged from multiple layers to construct a classifier based on first-order (class prototypes) and second-order (Gram matrix) feature statistics. Such a strategy is inspired by works on Neural Style Transfer (Gatys et al., 2016; Jing et al., 2020), which involve applying the artistic style of one image to the content of another image, a problem that can be viewed through the lens of domain adaptation (Li et al., 2017). To achieve neural style transfer, a model has to disentangle image information into content and style (e.g., textures, patterns, colors). While content information is expressed in terms of activations of features at different layers (which translates to calculating intra-layer class prototypes in our case), style information is expressed as correlations between features of different layers (which corresponds to calculating intra-layer Gram matrices).

We thus propose **Intra-Layer Universal Prototypes (LayUP)**, a class-prototype method for CL that is based on the aforementioned strategy to disentangle style and content information of images at multiple layers of a pre-trained network. An overview of our method is given in Fig. 1. LayUP obtains rich and fine-grained information about images to perform a more informed classification that is less sensitive to domain shifts. We additionally experiment with different parameter-efficient fine-tuning strategies to further refine the intra-layer representations obtained by LayUP. Across various CL benchmarks and learning settings, our method enhances performance and narrows the gap to the upper bound by as much as 80% (Stanford Cars-196 in the CIL setting) compared to the next best baseline, while also reducing its memory and compute requirements by 81% and up to 90%, respectively.

Our contributions are threefold: (1) We present and examine in detail the CL strategy with pre-trained models and show why it benefits from using intra-layer representations for classification. We further demonstrate the advantages of leveraging cross-correlations between intra-layer and inter-layer features to decorrelate class prototypes. (2) Building on our insights, we propose LayUP, a novel class-prototype approach to CL that leverages second-order statistics of features from multiple layers of a pre-trained model. Inspired by prior works (Zhou et al., 2023a; McDonnell et al., 2023), we experiment with different methods for parameter-

efficient model tuning and extend our method towards first session adaptation. Our final approach is not only conceptually simple, but also benefits from low memory and computational requirements, and integrates seamlessly with any pre-trained model. (3) We report performance improvements with a pre-trained ViT-B/16 (Dosovitskiy et al., 2021) backbone on the majority of benchmarks the Class-Incremental Learning (CIL) and Domain-Incremental Learning (DIL) settings (van de Ven & Tolias, 2019) as well as in the challenging Online Continual Learning (OCL) setting. We show that LayUP is especially effective under large distributional shifts and in the low-data regime. Our results highlight the importance of taking a deeper look at the intermediate layers of pre-trained models to better leverage their powerful representations, thus identifying promising directions for CL in the era of large foundation models.

2 Related Work

2.1 Continual learning

Traditional approaches to CL consider training a model from scratch on a sequence of tasks, while striking a balance between adapting to the currently seen task and maintaining high performance on previous tasks. They can be broadly categorized into the paradigms of *regularization* (Kirkpatrick et al., 2017; Zenke et al., 2017; Li & Hoiem, 2018; Aljundi et al., 2018; Dhar et al., 2019), which selectively restricts parameter updates, (*pseudo*)-*rehearsal* (Rebuffi et al., 2017b; Chaudhry et al., 2019; Buzzega et al., 2020; Prabhu et al., 2020), which recovers data either from a memory buffer or from a generative model, and *dynamic architectures* (Rusu et al., 2016; Yoon et al., 2018; Serra et al., 2018), which allocate disjoint parameter spaces for each task.

2.2 Continual learning with pre-trained models

Leveraging the powerful representations from large foundation models for downstream continual learning has shown to not only facilitate knowledge transfer, but also to increase robustness against forgetting (Ramasesh et al., 2022; Ostapenko et al., 2022). L2P (Wang et al., 2022c) and DualPrompt (Wang et al., 2022b) outperform traditional CL baselines by training a pool of learnable parameters (i.e., prompts), which serve as queries to guide a Vision Transformer (ViT) (Dosovitskiy et al., 2021) towards adapting to downstream tasks. These approaches provide the foundation for numerous more recent prompt learning methods, such as S-Prompt (Wang et al., 2022a), DAP (Jung et al., 2023), and CODA-Prompt (Smith et al., 2023a), which further enhance performance.

Contrary to prompt learning methods that keep the backbone parameters fixed while updating a small set of additional parameters, some parallel works explore methods for making careful adjustments to the backbone parameters. SLCA (Zhang et al., 2023) uses a small learning rate for updates to the ViT backbone while training a linear probing layer with a larger learning rate. L2 (Smith et al., 2023b) applies regularization to the self-attention parameters of a ViT during continual fine-tuning. First Session Adaptation (FSA) (Panos et al., 2023) makes adjustments to the parameters of the backbone only during first task training to bridge the gap between pre-training and downstream CL domains.

As an alternative to the methods above that adjust the feature space via cross-entropy loss and backpropagation, constructing prototypes directly from the pre-trained features can avoid catastrophic forgetting during CL without storing data. Janson et al. (2022) and Zhou et al. (2023b) find that a conceptually simple Nearest Mean Classifier (NMC) outperforms various prompt learning methods. ADAM (Zhou et al., 2023b) combines NMC with FSA and concatenates the features from the initial pre-trained ViT and the adapted parameters. Other methods leverage second-order feature statistics, i.e., covariance information, for class prototype accumulation: FSA+LDA (Panos et al., 2023) applies an incremental version of linear discriminant analysis to a pre-trained ResNet encoder (He et al., 2016). RanPAC (McDonnell et al., 2023) uses high-dimensional random feature projections to decorrelate class prototypes of a pre-trained ViT backbone.

All the aforementioned approaches have in common that they consider only the last layer representations (or, features) for classification. We provide a different perspective to the prototype-based approach to CL and show that intra-layer representations can add valuable information to the linear transformation of class prototypes (cf. Eq. (5)), which leads to better class separability and increased robustness to large distributional shifts.

3 Preliminaries

3.1 Continual learning problem formulation

We consider a feature extractor $\phi(\cdot)$ composed of L consecutive layers and a sequence of training datasets $\mathcal{D} = \{\mathcal{D}_1, \dots, \mathcal{D}_T\}$, where the t^{th} task $\mathcal{D}_t = \{(\mathbf{x}_{t,n}, y_{t,n})\}_{n=1}^{N_t}$ contains pairs of input samples $\mathbf{x}_{t,n} \in \mathcal{X}_t$ and their ground-truth labels $y_{t,n} \in \mathcal{Y}_t$. The total number of classes seen in \mathcal{D} (i.e., the number of unique elements in \mathcal{Y}) is denoted with C . We represent the d_l -dimensional encoded features from the l^{th} layer of model ϕ from some test image $\mathbf{x} \in \mathcal{D}_{\text{test}}$ with unknown label during inference as $\phi_l(\mathbf{x}) \in \mathbb{R}^{d_l}$. We consider rehearsal-free CL, where historical data cannot be fetched for replay. In the *Class-Incremental Learning* (CIL) setting, label spaces are partially disjoint between tasks. Conversely, in the *Domain-Incremental Learning* (DIL) setting, label spaces are kept across tasks, but samples within a label space are subject to distributional shifts. *Online Continual Learning* (OCL) is a more tightened definition of the aforementioned settings towards each datum in the stream of tasks being observed only once. All three CL settings prohibit the access of the model to task identifiers during testing (notably, our method does not require access to task-specific information during training either).

3.2 Class-prototype methods for CL with pre-trained models

To leverage the powerful representations from large-scale pre-training while overcoming the limitations of full body adaptation and linear probing, *class-prototype* methods construct representatives for each class from the last layer features of a pre-trained model. The most straightforward class-prototype method is the Nearest Mean Classifier (NMC), which aggregates per-class training sample features via averaging (denoted as $\bar{\mathbf{c}}_y$ for each class y) and, during inference, selects for each test sample's feature vector the class with the smallest Euclidean distance (Janson et al., 2022) or highest cosine similarity (Zhou et al., 2023b) with its class prototype. Considering the cosine similarity measure and some $\mathbf{x} \in \mathcal{D}_{\text{test}}$, the predicted class label is obtained by:

$$\hat{y} = \arg \max_{y \in \{1, \dots, C\}} s_y, \quad s_y := \frac{\phi_L(\mathbf{x})^T \bar{\mathbf{c}}_y}{\|\phi_L(\mathbf{x})\| \cdot \|\bar{\mathbf{c}}_y\|}, \quad (1)$$

where $\|\cdot\|$ denotes the L^2 -norm. However, it was found that the assumption of an isotropic covariance of features (i.e., features are mutually uncorrelated) that is made under Eq. (1) does not hold for pre-trained models. To account for correlations between features as a means to better “calibrate” similarity measures, class-prototype methods that leverage second-order statistics are proposed (Panos et al., 2023; McDonnell et al., 2023). One such method is based on the closed-form ordinary least square solution to ridge regression (Murphy, 2012), which is very effective in decorrelating class prototypes in CL (McDonnell et al., 2023). It takes Gram matrix \mathbf{G} and class prototypes (or, regressands) \mathbf{c}_y that are aggregated via summation (instead of averaging to obtain $\bar{\mathbf{c}}_y$) to yield:

$$\hat{y} = \arg \max_{y \in \{1, \dots, C\}} s_y, \quad s_y := \phi_L(\mathbf{x})^T (\mathbf{G} + \lambda \mathbf{I})^{-1} \mathbf{c}_y \quad (2)$$

for a regression parameter $\lambda \geq 0$, d_L -dimensional identity matrix \mathbf{I} , and \mathbf{G} expressed as summation over outer products as

$$\mathbf{G} = \sum_{t=1}^T \sum_{n=1}^{N_t} \phi_L(\mathbf{x}_{t,n}) \otimes \phi_L(\mathbf{x}_{t,n}) \quad (3)$$

Although Eq. (1) and Eq. (2) are defined with respect to the maximum number of classes C after observing all T tasks, they can be applied after seeing any task $t \leq T$ or any sample $n \leq N_t$. When denoting the extracted features of some input datum $\mathbf{x}_{t,n} \in \mathcal{D}_t$ as $\mathbf{f}_{t,n} = \phi_L(\mathbf{x}_{t,n})$ and considering $\mathbf{F} \in \mathbb{R}^{N \times d_L}$ as concatenated row-vector features $\mathbf{f}_{t,n}$ of all N training samples, Eq. (3) is reduced to $\mathbf{G} = \mathbf{F}^T \mathbf{F}$, which corresponds to the original definition of a Gram matrix as used in the closed-form ridge estimator (Hoerl & Kennard, 1970).

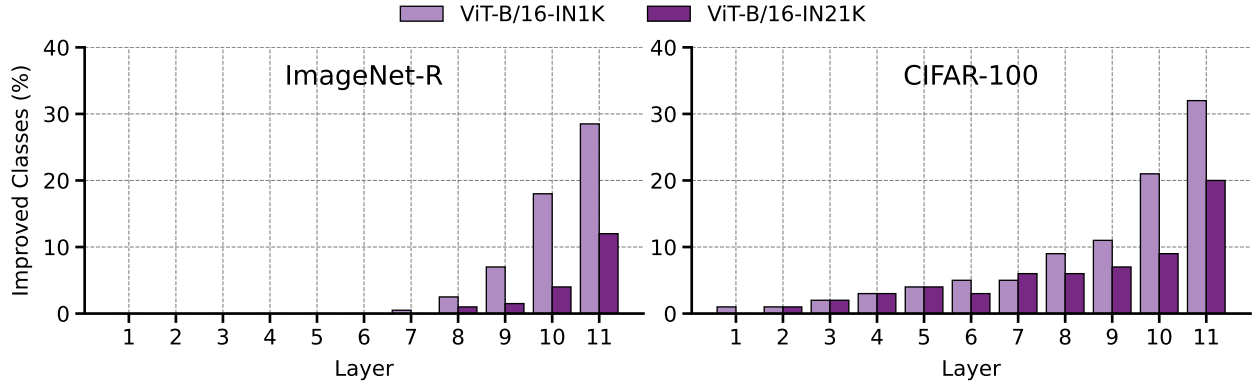


Figure 2: **Classification performance of intermediate layers.** Comparison for two different pre-training paradigms of a ViT-B/16 (Dosovitskiy et al., 2021) backbone and split ImageNet-R and CIFAR-100 datasets. For each intermediate layer $l \in \{1, \dots, L-1\}$ (where $L = 12$ denotes the final representation layer), the bars represent the percentage of classes for which a classifier, utilizing Eq. (2) at layer l , surpasses the accuracy of the classifier at the L -th layer.

4 LayUP

4.1 Class prototyping from second-order intermediate features

We argue that a combination of (i) enriching the last layer representations with hierarchical intra-layer features and (ii) decorrelating intra-layer features, which represent image properties such as content and style, via Gram matrix transformation increases robustness to domain shifts and thus improves generalizability to downstream continual tasks. To this end, we propose to integrate embeddings from multiple layers via concatenation into a ridge regression estimator as defined in Eq. (2). Let

$$\Phi_{-k:}(\mathbf{x}) = (\phi_{L-k+1}(\mathbf{x}), \dots, \phi_{L-1}(\mathbf{x}), \phi_L(\mathbf{x})) \quad (4)$$

denote the concatenated input features of some input sample $\mathbf{x} \in \mathcal{D}_{\text{test}}$, extracted from the last k layers of the pre-trained model $\phi(\cdot)$. Such features can be, e.g., class embeddings ([CLS]) of a transformer (Vaswani et al., 2017) encoder or flattened feature maps of a ResNet (He et al., 2016) encoder. This yields a modified estimator

$$s_y := \Phi_{-k:}(\mathbf{x})^T (\mathbf{G} + \lambda \mathbf{I})^{-1} \mathbf{c}_y \quad (5)$$

with $(d_{L-k+1} + \dots + d_{L-1} + d_L)$ -dimensional identity matrix \mathbf{I} and

$$\mathbf{G} = \sum_{t=1}^T \sum_{n=1}^{N_t} \Phi_{-k:}(\mathbf{x}_{t,n}) \otimes \Phi_{-k:}(\mathbf{x}_{t,n}) \quad (6)$$

We first motivate our approach by showing that intra-layer representations capture expressive class statistics for prototype-based classification. For the split CIFAR-100 (Krizhevsky, 2009) and ImageNet-R (Hendrycks et al., 2021a) datasets and two ViT models, we construct one prototype-based classifier using Eq. (2) per layer $l \in \{1, \dots, L-1\}$ and measure the percentage of classes that layer l predicts better than the last layer L ($L = 12$ for ViT-B/16). The results are provided in Fig. 2. Across both datasets, the classifiers from the last five intermediate layers outperform the representation layer classifier in up to 32% of the classes. The advantage of intra-layer classifiers is more pronounced in the ViT model pre-trained on 1000 different ImageNet classes (IN1K) compared to the ViT model pre-trained on 21 000 different ImageNet classes (IN21K). The results indicate that representations derived from intermediate layers generally provide meaningful knowledge to more effectively distinguish classes at various hierarchical levels.

There are two intuitive ways to integrate intra-layer representations into the class-prototype classifier: Averaging over k separate classifiers per Eq. (2) or concatenating representations from the last k layers

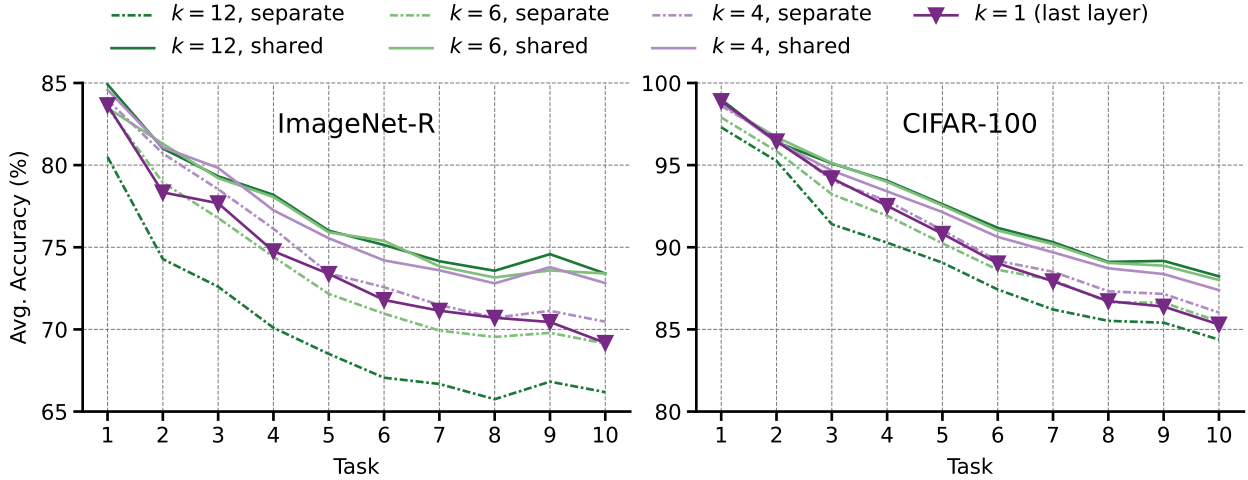


Figure 3: **Comparison of techniques to integrate intra-layer representations.** LayUP implementations for different values of k using a shared representation and Gram matrix as in Eq. (5) versus averaging over separate ridge (or, Gram) classifiers for each layer using Eq. (2). Results are reported as average accuracy scores over CL training on split ImageNet-R (*left*) and CIFAR-100 (*right*) datasets following phase B of Alg. 1.

to obtain shared class prototypes per Eq. (5). Fig. 3 shows average accuracies for two split datasets and different values of k . For each k , transforming shared class-specific information via Gram matrix inversion, as described in Eq. (5), proves to be superior to averaging across separate classifiers. This finding indicates that the correlations across layers, captured in the shared Gram matrix (cf. Eq. (6)), add meaningful information to enhance class separability.

While performance generally benefits from higher values of k , the difference in performance between $k = 4$ and $k = 6$ is more pronounced than that between $k = 6$ and $k = 12$. Considering that a higher k corresponds to increased computational and memory demands as \mathbf{G} and \mathbf{c}_y increase in dimension, this substantiates $k = 6$ as a reasonable choice for maximum representation depth. Although concatenating representations from multiple consecutive layers results in higher memory demands compared with using a last layer classifier or averaging over layer-wise classifiers, we will demonstrate in Sec. 4.3 that our method remains significantly lighter in memory and computational requirements than other competitive class-prototype methods for CL.

Interestingly, the performance of the last-layer classifier $k = 1$, as illustrated in Fig. 3, is approximately equivalent to that achieved by averaging over separate classifiers for $k = 4$ and $k = 6$. This observation challenges the argument that class embeddings from multiple consecutive layers, which are individually strong at predicting specific classes (cf. Fig. 2), might introduce noise that impairs performance when combined via averaging.

4.2 Combination with parameter-efficient model adaptation

A benefit of class-prototype methods for CL is that they can be orthogonally combined with adaptation techniques to refine the pre-trained representations. As accumulated class prototypes are subject to discrepancy upon distributional shifts during supervised fine-tuning, any adaptation strategies to the latent representations should be carefully tailored to the class-prototype method used. Previous works (Panos et al., 2023; Zhou et al., 2023b) find adaptation to downstream continual tasks during First Session Adaptation (FSA) on \mathcal{D}_1 as sufficient to bridge the domain gap while maintaining full compatibility with CL.

To maintain the powerful generic features of the pre-trained backbone, we choose to apply FSA to an additional set of learnable PETL parameters while keeping the backbone frozen throughout. To update PETL parameters during FSA, we train a linear classification head with N_1 outputs via Adam optimizer (Kingma & Ba, 2015) and cross-entropy loss only during the first CL stage and discard the classification head

afterward. During the CL phase, we keep all model parameters frozen and update \mathbf{G} and \mathbf{c}_y only. We follow prior works (Zhou et al., 2023b; McDonnell et al., 2023) and experiment with Visual Prompt Tuning (VPT) (Jia et al., 2022), Scaling and Shifting of Features (SSF) (Lian et al., 2022), and AdaptFormer (Chen et al., 2022) as PETL methods and refer to the cited papers for details.

The pseudocode of the LayUP algorithm for the CIL setting is presented in Alg. 1. It is noteworthy that both \mathbf{G} and \mathbf{c}_{y_t} can be updated incrementally, one sample at a time, and Eq. (5) can be applied after every sample, thereby ensuring full compatibility with online (or, streaming) learning settings. For the OCL comparison, the FSA stage is omitted, and a fixed λ is utilized, since a dynamic search for λ necessitates multiple passes over the input data.

4.3 Memory and runtime complexity comparisons

We compare the memory and runtime requirements of LayUP with the three competitive CL methods ADAM (Zhou et al., 2023b), SLCA (Zhang et al., 2023), and RanPAC (McDonnell et al., 2023) for a typical class count of $C = 200$ and AdaptFormer (Chen et al., 2022) as PETL method. We neglect the memory cost of the ViT backbone, the fully connected classification layer, and the class prototypes, as they are similar to all baselines. LayUP stores $\sim 1\text{M}$ PETL parameters and an additional intra-layer Gram matrix in memory. The size of this layer depends on the choice of k and has $(d_{L-k+1} + \dots + d_{L-1} + d_L)^2$ entries (note that for the ViT-B/16 (Dosovitskiy et al., 2021) architecture, every layer outputs tokens of the same dimensionality, such that $d_l = 768$ for $l \in \{1, \dots, L\}$). For $k = 6$, which we use in our final experiments, the matrix stores $\sim 21\text{M}$ values. RanPAC with random projection dimension $M = 10\,000$, as used throughout the original paper, updates a Gram matrix of size 100M and requires an additional $\sim 11\text{M}$ parameters for the random projection layer and PETL parameters. SLCA stores C additional covariance matrices of size d_L^2 with a total of $\sim 118\text{M}$ entries. Finally, ADAM stores a second copy of the feature extractor, necessitating 84M additional parameters. Assuming a comparable memory cost for model parameters and matrix entries, our method reduces additional memory requirements by 81%, 82%, and 75% compared with RanPAC, SLCA, and ADAM, respectively.

Considering runtime complexity during training, ADAM performs fine-tuning of a full ViT-B/16 backbone during first-task adaptation. SLCA requires updates to a full ViT-B/16 backbone during slow learning and additionally performs Cholesky decomposition (Cholesky, 1924) on the class-wise covariance matrices for pseudo-rehearsal, which requires $C \cdot d_L^3 \approx 10^{11}$ operations. RanPAC and LayUP only make updates to PETL parameters during training and perform matrix inversion during inference, albeit with differently constructed and sized Gram matrices. For $k = 6$, the matrix inversion needs $(d_{L-k+1} + \dots + d_{L-1} + d_L)^3 \approx 10^{11}$ operations for LayUP and $10\,000^3 = 10^{12}$ for RanPAC, thus LayUP reduces RanPAC’s runtime complexity during inference by up to 90%.

5 Experiments

In what follows, we conduct a series of experiments to assess our approach under various CL settings. We start with an overview of the datasets and implementation details in Sec. 5.1, followed by empirical comparisons of our method against recent strong baselines under CIL, DIL, and OCL settings in Sec. 5.2 and Sec. 5.3. Ablation studies are presented in Sec. 5.4. We explore the impact of different configurations of the last k

Algorithm 1 LayUP Training

Require: Pre-trained network $\phi(\cdot)$

Require: PETL parameters

Require: Data $\mathcal{D} = \{\mathcal{D}_1, \dots, \mathcal{D}_T\}$

Require: k

Phase A: First Session Adaptation with PETL

for every sample $(\mathbf{x}, y) \in \mathcal{D}_1$ **do**

 Collect $\phi_L(\mathbf{x})$

 Update PETL parameters

Phase B: Continual Learning with LayUP

for task $t = 1, \dots, T$ **do**

for every sample $(\mathbf{x}_t, y_t) \in \mathcal{D}_t$ **do**

 Collect $\Phi_{-k}(\mathbf{x}_t)$ (Eq. (4))

$\mathbf{G} \leftarrow \mathbf{G} + \Phi_{-k}(\mathbf{x}_t) \otimes \Phi_{-k}(\mathbf{x}_t)$

$\mathbf{c}_{y_t} \leftarrow \mathbf{c}_{y_t} + \Phi_{-k}(\mathbf{x}_t)$

Cf. Appendix A.1

 Optimize λ to compute $(\mathbf{G} + \lambda \mathbf{I})^{-1}$

layers on classifier performance in Sec. 5.5 and conclude our empirical analysis by investigating the range of classes that benefit from intra-layer features in Sec. 5.6.

5.1 Datasets and implementation details

Following prior works (Wang et al., 2022b;c; Zhou et al., 2023b; Zhang et al., 2023; McDonnell et al., 2023), we experiment with two ViT-B/16 (Dosovitskiy et al., 2021) models, the former with self-supervised pre-training on ImageNet-21K (ViT-B/16-IN21K) (Ridnik et al., 2021), the latter with additional supervised fine-tuning on ImageNet-1K (ViT-B/16-IN1K) (Krizhevsky et al., 2012). During adaptation in the CIL and DIL settings, PETL parameters are trained using a batch size of 48 for 20 epochs, Adam (Kingma & Ba, 2015) with momentum for optimization, and learning rate scheduling via cosine annealing, starting with 0.03. We train five prompt tokens for VPT and use a bottleneck dimension of 16 for AdaptFormer. All baselines are rehearsal-free and trained on the same aforementioned ViT backbones.

For the CIL and OCL settings, the seven representative split datasets are CIFAR-100 (CIFAR) (Krizhevsky, 2009), ImageNet-R (IN-R) (Hendrycks et al., 2021a), ImageNet-A (IN-A) (Hendrycks et al., 2021b), CUB-200 (CUB) (Wah et al., 2011), OmniBenchmark (OB) (Zhang et al., 2022), Visual Task Adaptation Benchmark (VTAB) (Zhai et al., 2020), and Stanford Cars-196 (Cars) (Krause et al., 2013). We use $T = 10$ for all datasets, except VTAB, which has a commonly used task count of $T = 5$. Additional results for task counts $T = 5$ and $T = 20$ can be found in Appendix C.4. For the DIL setting, baselines are trained on Continual Deepfake Detection Benchmark Hard (CDDDB-H) (Li et al., 2023) with $T = 5$, a sub-sampled version of DomainNet (S-DomainNet) (Peng et al., 2019) with $T = 6$, and the domain-incremental formulation of ImageNet-R (IN-R (D)) with $T = 15$. Detailed descriptions and summary statistics of all datasets can be found in Appendix B.

For comparison, we use the average accuracy (Lopez-Paz & Ranzato, 2017) metric $A_t = \frac{1}{t} \sum_{i=1}^t R_{t,i}$, with $R_{t,i}$ denoting the classification accuracy on the i^{th} task after training on the t^{th} task. Based on the observations detailed in Sec. 4.1, utilizing features from the second half of the network layers for prototype construction emerges as an effective yet cost-efficient strategy in terms of memory and computational resources. Consequently, all experiments are conducted with $k = 6$, unless specified otherwise. For a comprehensive comparison of performance across different choices of k for all datasets, refer to Sec. 5.5. In all experiments in the main paper, the reported metric is average accuracy A_T after learning the last task for random seed 1993 and the best combination of PETL method and ViT backbone (similar to McDonnell et al. (2023); Zhou et al. (2023b)). We refer to Appendix C.1 for analysis of each A_t , forgetting measures, and variability across random initialization, and to Appendix C.3 for average accuracy over training for different PETL methods and pre-trained backbones in the CIL setting.

5.2 Performance in the CIL and DIL settings

In the CIL setting, we compare LayUP with several prompt learning, fine-tuning, and class-prototype methods for CL. We additionally report results for joint fine-tuning (FT) of the full backbone and a linear probe. As shown in Tab. 1, LayUP surpasses all baselines for four of the seven split datasets. Interestingly, these four datasets (IN-R, IN-A, VTAB, Cars) have two distinctive characteristics: First, they have the highest domain gap among all datasets, as indicated by the cosine distance to the pre-trained *mini*ImageNet domain for the offline setting and 50 shots (cf. Panos et al. (2023)). Second, they have significantly less training data than CIFAR, OB, and CUB (cf. Appendix B). The former confirms our initial hypothesis that intra-layer representations are more domain-invariant and consequently more robust to large distributional shifts from the source to the target domain. The latter indicates that especially in the low-data regime, in contrast to other methods that tend to overfit to the target domain, LayUP constructs class prototypes and decision boundaries that generalize well even if the amount of training data is scarce compared with the data used for ViT pre-training. It is further noteworthy that RanPAC, which is the only baseline that LayUP does not consistently outperform, is considerably more expensive regarding both memory and computation (cf. Sec. 4.3).

Results for the DIL setting are reported in Tab. 2. We compare our method with several strong class-prototype methods for CL and, similar to the CIL comparison, we additionally report results for joint fine-tuning of the

Method	CIFAR	IN-R	IN-A	CUB	OB	VTAB	Cars
Joint FT (full)	93.6	86.6	71.0	91.1	80.3	92.5	83.7
Joint FT (linear probe)	87.9	71.2	56.4	89.1	78.8	90.4	66.4
L2P (Wang et al., 2022c)	84.6	72.5	42.5	65.2	64.7	77.1	38.2
DualPrompt (Wang et al., 2022b)	81.3	71.0	45.4	68.5	65.5	81.2	40.1
CODA-P (Smith et al., 2023a)	86.3	75.5	74.5	79.5	68.7	87.4	43.2
NMC+FSA (Janson et al., 2022)	87.8	70.1	49.7	85.4	73.4	88.2	40.5
ADAM (Zhou et al., 2023b)	87.6	72.3	52.6	87.1	74.3	84.3	41.4
SLCA (Zhang et al., 2023)	91.5	77.0	59.8*	84.7	73.1*	89.2*	67.7
RanPAC (McDonnell et al., 2023)	92.2	78.1	61.8	90.3	79.9	92.6	77.7
LayUP	92.0	81.4	62.2	88.1	77.6	93.3	82.5
Ablations							
$k = 1$	90.8	78.8	60.4	86.7	72.0	92.4	74.9
w/o FSA	88.7	73.1	57.7	86.2	77.0	92.6	78.6
$k = 1$, w/o FSA	86.5	69.4	55.4	85.4	70.7	91.6	69.1
LayNMC	88.1	59.3	50.0	82.5	68.9	86.5	40.0
NMC	83.4	61.2	49.3	85.1	73.1	88.4	37.7

Table 1: **Comparison of prompting, backbone fine-tuning, and class-prototype methods for the CIL setting.** Results are taken from McDonnell et al. (2023) except results for SLCA marked with (*), which are reproduced using the officially released code.

Method	CDDDB-H	S-DomainNet	IN-R (D)
Joint FT (full)	92.9	62.8	86.6
Joint FT (linear probe)	74.0	57.2	71.2
NMC+FSA (Janson et al., 2022)	49.8	44.0	76.3
ADAM (Zhou et al., 2023b)	70.7	–	–
RanPAC (McDonnell et al., 2023)	86.2	58.8	77.2
LayUP	88.1	59.4	80.0
Ablations			
$k = 1$	84.0	54.2	77.8
w/o FSA	86.7	58.3	73.3
$k = 1$, w/o FSA	77.7	53.7	69.0
LayNMC	61.4	34.4	59.1
NMC	57.6	43.5	64.1

Table 2: **Comparison of class-prototype methods for the DIL setting.** Results for ADAM and RanPAC on CDDDB-H are taken from McDonnell et al. (2023).

backbone and a linear probe. LayUP consistently outperforms all baselines. These results confirm that our method effectively utilizes the domain-invariant information contained in the low- and mid-level intermediate features of the pre-trained model, thereby enhancing its robustness to domain shifts.

5.3 Performance in the OCL setting

We are interested in assessing the performance of our method in the challenging OCL setting, where only a single pass over the continual data stream is allowed. All baselines are class-prototype methods for continual learning on a frozen embedding network (thus we omit FSA stages for NMC, RanPAC, and our approach), except for sequential fine-tuning, where we update the parameters of the pre-trained ViT via cross-entropy loss and Adam optimizer during a single epoch. Note that NMC exhibits identical behavior in both CIL and OCL settings, as it uses each training sample only once for running-mean calculation, consequently producing

Method	CIFAR	IN-R	IN-A	CUB	OB	VTAB	Cars
Sequential FT	12.8	5.3	6.9	5.1	3.3	7.3	10.9
NMC (Janson et al., 2022)	83.4	61.2	49.3	85.1	73.1	88.4	37.7
RanPAC $_{\lambda=0}$ (McDonnell et al., 2023)	88.7	70.6	1.4	0.9	76.9	9.3	0.6
RanPAC $_{\lambda=1}$ (McDonnell et al., 2023)	88.7	70.6	0.9	0.7	76.9	9.0	0.6
LayUP $_{\lambda=0}$	88.7	73.4	40.9	86.4	77.0	10.4	66.3
LayUP $_{\lambda=1}$	88.7	73.4	51.6	86.9	77.0	92.9	77.5
Ablations							
$k = 1, \lambda = 0$	86.5	69.6	55.6	85.4	72.8	92.2	69.2
$k = 1, \lambda = 1$	86.5	69.6	55.6	85.4	76.3	92.3	69.2

Table 3: **Comparison of class-prototype methods for the OCL setting.** Results for RanPAC and NMC are reproduced according to the officially released code in McDonnell et al. (2023).

the same outcomes as the ablation baseline in Tab. 1. Given that the choice of the ridge regression parameter λ , as utilized in RanPAC and our method, necessitates prior knowledge about the downstream continual data—a requirement unmet in realistic streaming learning settings—we opt for comparison with two simplified versions of Gram matrix inversion $(\mathbf{G} + \lambda \mathbf{I})^{-1}$ (cf. Eq. (2) and Eq. (5)): In the first variant, we omit λ -based regularization completely, such that $\lambda = 0$ and the Gram matrix is inverted without regularization (i.e., \mathbf{G}^{-1}). In the second variant, e.g., as used in Panos et al. (2023), we choose $\lambda = 1$, such that we linearly transform identity-regularized class prototypes (i.e., $(\mathbf{G} + \mathbf{I})^{-1}$).

As indicated in Tab. 3, unrestricted fine-tuning of the backbone is detrimental to the generalizability of the pre-trained embeddings and leads to forgetting and low performance. Consequently, the sequential FT baseline is outperformed by class-prototype methods in the OCL setting for most benchmarks. With the exception of VTAB, LayUP is largely robust to missing regularization ($\lambda = 0$) and maintains a high performance across all benchmarks for regularization with $\lambda = 1$. On the contrary, RanPAC exhibits high variability in performance across benchmarks, occasionally resulting in near-zero accuracy. This outcome is likely due to the high-dimensional prototypes and Gram matrix in RanPAC, obtained after random projections, overfitting the training data, which consequently hampers their ability to generalize. LayUP’s superior robustness in the online learning setting renders it a more favorable approach for continual learning scenarios where the length of the input stream and the nature of the data might not be known in advance.

5.4 Ablation study

The purpose of the following ablation study is to demonstrate the advantages of leveraging intra-layer representations over solely utilizing features from the final representation layer (i.e., $k = 1$) for class-prototype construction in CL. As LayUP integrates intra-layer representations with second-order statistics via Gram matrix inversion as well as first-session adaptation in the CIL and DIL settings, we consider three configurations for ablating intra-layer representations: (i) in the standard setting with both FSA and second-order statistics (LayUP vs. $k = 1$), (ii) excluding the FSA stage, i.e., omitting phase A in Alg. 1 (w/o FSA vs. $k = 1$, w/o FSA), and (iii) excluding FSA and second-order statistics, which corresponds to traditional nearest-mean classifiers (LayNMC vs. NMC). Results for the baselines constructed for settings (i)-(iii) can be found in the bottom sections of Tab. 1 and Tab. 2. For (i), enriching the final layer with intermediate features consistently results in absolute performance gains ranging from 1.2% to 5.7% (CIL) and 2.2% to 5.2% (DIL). For (ii), except for the VTAB dataset in the CIL setting, leveraging intra-layer features yields absolute accuracy improvements of up to 9.5% (CIL) and 9.0% (DIL). Lastly, for (iii), LayNMC does not show superior performance to the NMC baseline. Such results indicate that the benefits of intermediate features diminish when not decorrelated via Gram matrix inversion, as they contain more lower-level noisy information than final layer representations.

In the lower section of Tab. 3, further comparisons are made between ablated versions of LayUP and prototypes using final representations ($k = 1$) in the OCL setting for two selected values of the regularization parameter

k	CIFAR	IN-R	IN-A	CUB	OB	VTAB	Cars
1	89.2	79.2	60.8	85.3	71.6	92.7	75.5
2	90.1	79.9	62.2	86.9	73.9	90.7	78.7
3	90.2	80.7	62.5	87.3	74.5	93.2	81.4
4	90.4	81.1	62.0	87.6	76.7	93.1	81.7
5	90.7	81.5	62.8	87.3	77.0	93.0	82.4
6	91.0	81.2	62.2	87.3	77.5	92.2	82.5
7	90.9	81.6	63.4	87.5	77.7	93.4	82.6
8	90.8	81.4	62.8	87.7	77.2	92.1	82.3
9	91.0	81.5	62.1	87.4	78.3	92.0	82.6
10	90.9	81.4	63.4	87.9	77.4	94.0	81.5
11	91.1	81.5	62.0	87.6	78.1	93.7	81.4
12	90.8	80.8	62.8	88.0	77.8	93.9	82.3

Table 4: **Comparison of maximum representation depths.** LayUP performance for different values of k for a pre-trained ViT-B/16-IN1K and FSA with AdaptFormer. The 1st, 2nd, and 3rd highest scores and the 1st, 2nd, and 3rd lowest scores are highlighted.

λ . LayUP generally outperforms its ablated versions, although it demonstrates decreased performance in low-data benchmarks such as IN-A and VTAB, particularly when omitting regularization ($\lambda = 0$). This decline in performance may stem from the increased dimensionality of class prototypes and the Gram matrix due to the addition of intra-layer representations, thereby elevating the risk of overfitting. Consequently, the absence of regularization, combined with limited training data, may render intra-layer features detrimental. However, in any other case, they enhance classification accuracy by 0.6% to 8.3%.

5.5 Analysis of intra-layer representation depth

To provide more insights into the impact of the intra-layer representation depth on LayUP performance, we plot in Tab. 4 the average accuracy after training for different choices of k using a ViT-B/16-IN1K backbone and AdaptFormer as PETL method.

The final layer classifier ($k = 1$) exhibits the lowest performance in comparison to all other k values across all datasets, except for the split VTAB dataset. Conversely, LayUP configurations with medium or large k values almost consistently outperform those with small k values, demonstrating the broad advantages of leveraging representations from multiple intermediate layers for class-prototype construction. While the optimal choice of k varies across datasets, performance generally improves or stabilizes with increasing k values, thereby selecting intermediate features from a higher number of consecutive layers. However, a larger k value corresponds to increased memory and runtime complexity during inference, necessitating careful consideration of its choice based on the demands and constraints at different dimensions.

5.6 How *universal* are intra-layer prototypes?

We aim to assess the universality of intra-layer prototypes for classification, specifically, the breadth of classes benefiting from LayUP. To this end, we report the proportion of classes for each dataset whose test accuracy scores are higher, equal, or lower with LayUP compared to the final layer ridge classifier (cf. Eq. (2)). Beyond merely counting the classes that are better predicted by either method, we also examine the extent of the benefit one method has over the other per improved class. Consequently, we calculate the average difference in accuracy scores between LayUP and the final layer classifier ($k = 1$), and vice versa, for each class that shows improvement.

Fig. 4 illustrates that a higher percentage of classes (between 18% and 72%) is more effectively classified upon introducing intermediate representations to class-prototype construction. Although the difference in the number of improved classes is not as pronounced for IN-A and CUB compared with all other benchmarks, the relative difference in accuracy per improved class between LayUP and the final representation layer

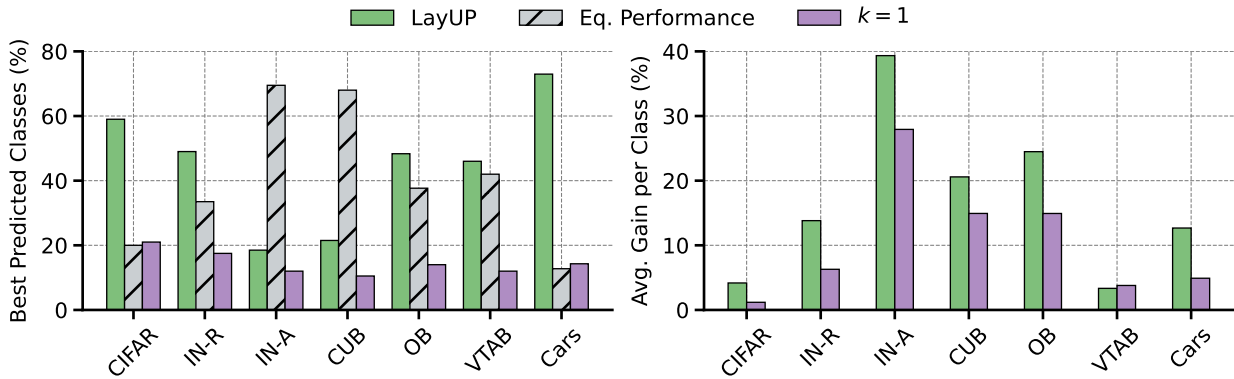


Figure 4: **LayUP vs. classification from the final representation layer.** *Left:* Percentage of classes per dataset that are better classified with LayUP (with $k = 6$) compared with the last layer ridge classifier (equivalent to LayUP with $k = 1$). *Right:* Difference of absolute accuracy per improved class between LayUP and the last layer classifier ($k = 1$), and vice versa.

classifier reaches as high as 39% for IN-A and 22% for CUB. This indicates that for these two datasets, the introduction of intra-layer representations significantly benefits a few classes rather than slightly benefiting a large number of classes, as observed with the other benchmarks. Despite the variability with respect to the number of classes per dataset that benefit from LayUP and the extent of the benefit, our results demonstrate the universal applicability of intra-layer prototypes across a broad spectrum of tasks, classes, or domains.

6 Conclusion

In this paper, we propose LayUP, a simple yet effective rehearsal-free class-prototype method for continual learning with pre-trained models. LayUP leverages intra-layer representations of a pre-trained feature extractor to increase robustness and generalizability, especially under large domain gaps and in low-data regimes. It further computes second-order feature statistics to decorrelate class prototypes, combined with parameter-efficient first-task adaptation. Extensive experiments across a range of image classification datasets and continual learning settings demonstrate that LayUP performs strongly against competitive baselines while requiring significantly less memory and computational complexity. In future work, we will further investigate integrating class-prototype methods with continual adaptation of pre-trained models beyond first-task adaptation, which is particularly beneficial for learning under multiple distributional shifts. Intra-layer representations serve as a potent source of knowledge that is inherently available in pre-trained models. Based on the findings made in this work, we encourage further exploration into making explicit use of these representations (i.e., *reading between the layers*) in future approaches to continual learning.

References

- Rahaf Aljundi, Francesca Babiloni, Mohamed Elhoseiny, Marcus Rohrbach, and Tinne Tuytelaars. Memory aware synapses: Learning what (not) to forget. In *Proceedings of the European Conference on Computer Vision (ECCV)*, September 2018.
- Pietro Buzzega, Matteo Boschini, Angelo Porrello, Davide Abati, and Simone Calderara. Dark Experience for General Continual Learning: a Strong, Simple Baseline. In H. Larochelle, M. Ranzato, R. Hadsell, M. F. Balcan, and H. Lin (eds.), *Advances in Neural Information Processing Systems*, volume 33, pp. 15920–15930. Curran Associates, Inc., 2020. URL <https://proceedings.neurips.cc/paper/2020/file/b704ea2c39778f07c617f6b7ce480e9e-Paper.pdf>.
- Arslan Chaudhry, Puneet K. Dokania, Thalaiyasingam Ajanthan, and Philip H. S. Torr. Riemannian Walk for Incremental Learning: Understanding Forgetting and Intransigence. In *Proceedings of the European Conference on Computer Vision (ECCV)*, September 2018.

- Arslan Chaudhry, Marc’Aurelio Ranzato, Marcus Rohrbach, and Mohamed Elhoseiny. Efficient Lifelong Learning with A-GEM. In *International Conference on Learning Representations*, 2019. URL https://openreview.net/forum?id=Hkf2_sC5FX.
- Shoufa Chen, Chongjian GE, Zhan Tong, Jiangliu Wang, Yibing Song, Jue Wang, and Ping Luo. AdaptFormer: Adapting Vision Transformers for Scalable Visual Recognition. In S. Koyejo, S. Mohamed, A. Agarwal, D. Belgrave, K. Cho, and A. Oh (eds.), *Advances in Neural Information Processing Systems*, volume 35, pp. 16664–16678. Curran Associates, Inc., 2022. URL https://proceedings.neurips.cc/paper_files/paper/2022/file/69e2f49ab0837b71b0e0cb7c555990f8-Paper-Conference.pdf.
- Zhe Chen, Yuchen Duan, Wenhai Wang, Junjun He, Tong Lu, Jifeng Dai, and Yu Qiao. Vision Transformer Adapter for Dense Predictions. In *The Eleventh International Conference on Learning Representations*, 2023. URL <https://openreview.net/forum?id=plKu2GByCNW>.
- Zhiyuan Chen and Bing Liu. Lifelong Machine Learning, Second Edition. *Synthesis Lectures on Artificial Intelligence and Machine Learning*, 12(3), 2018. doi: 10/gd8g2p.
- Gong Cheng, Junwei Han, and Xiaoqiang Lu. Remote Sensing Image Scene Classification: Benchmark and State of the Art. *Proceedings of the IEEE*, 105(10):1865–1883, October 2017. ISSN 0018-9219, 1558-2256. doi: 10.1109/JPROC.2017.2675998. URL <http://ieeexplore.ieee.org/document/7891544/>.
- André-Louis Cholesky. Note sur une méthode de résolution des équations normales provenant de l’application de la méthode des moindres carrés à un système d’équations linéaires en nombre inférieur à celui des inconnues. Application de la méthode à la résolution d’un système défini d’équations linéaires. *Bulletin Géodésique*, 2(1):67–77, April 1924. ISSN 0007-4632, 1432-1394. doi: 10.1007/BF03031308. URL <http://link.springer.com/10.1007/BF03031308>.
- Mircea Cimpoi, Subhransu Maji, Iasonas Kokkinos, Sammy Mohamed, and Andrea Vedaldi. Describing Textures in the Wild. In *Proceedings of the IEEE Conference on Computer Vision and Pattern Recognition (CVPR)*, June 2014.
- Prithviraj Dhar, Rajat Vikram Singh, Kuan-Chuan Peng, Ziyang Wu, and Rama Chellappa. Learning Without Memorizing. In *Proceedings of the IEEE/CVF Conference on Computer Vision and Pattern Recognition (CVPR)*, June 2019.
- Alexey Dosovitskiy, Lucas Beyer, Alexander Kolesnikov, Dirk Weissenborn, Xiaohua Zhai, Thomas Unterthiner, Mostafa Dehghani, Matthias Minderer, Georg Heigold, Sylvain Gelly, Jakob Uszkoreit, and Neil Houlsby. An Image is Worth 16x16 Words: Transformers for Image Recognition at Scale. In *International Conference on Learning Representations*, 2021. URL <https://openreview.net/forum?id=YicbFdNTTy>.
- Leon Gatys, Alexander Ecker, and Matthias Bethge. A Neural Algorithm of Artistic Style. *Journal of Vision*, 16(12):326, September 2016. ISSN 1534-7362. doi: 10.1167/16.12.326. URL <http://jov.arvojournals.org/article.aspx?doi=10.1167/16.12.326>.
- Kaiming He, Xiangyu Zhang, Shaoqing Ren, and Jian Sun. Deep Residual Learning for Image Recognition. In *Proceedings of the IEEE Conference on Computer Vision and Pattern Recognition (CVPR)*, June 2016. URL https://openaccess.thecvf.com/content_cvpr_2016/html/He_Deep_Residual_Learning_CVPR_2016_paper.html.
- Patrick Helber, Benjamin Bischke, Andreas Dengel, and Damian Borth. EuroSAT: A Novel Dataset and Deep Learning Benchmark for Land Use and Land Cover Classification. *IEEE Journal of Selected Topics in Applied Earth Observations and Remote Sensing*, 12(7):2217–2226, July 2019. ISSN 1939-1404, 2151-1535. doi: 10.1109/JSTARS.2019.2918242. URL <https://ieeexplore.ieee.org/document/8736785/>.
- Dan Hendrycks, Steven Basart, Norman Mu, Saurav Kadavath, Frank Wang, Evan Dorundo, Rahul Desai, Tyler Zhu, Samyak Parajuli, Mike Guo, Dawn Song, Jacob Steinhardt, and Justin Gilmer. The Many Faces of Robustness: A Critical Analysis of Out-of-Distribution Generalization. In *Proceedings of the IEEE/CVF International Conference on Computer Vision (ICCV)*, pp. 8340–8349, October 2021a.

- Dan Hendrycks, Kevin Zhao, Steven Basart, Jacob Steinhardt, and Dawn Song. Natural Adversarial Examples. In *Proceedings of the IEEE/CVF Conference on Computer Vision and Pattern Recognition (CVPR)*, pp. 15262–15271, June 2021b.
- Arthur E. Hoerl and Robert W. Kennard. Ridge Regression: Biased Estimation for Nonorthogonal Problems. *Technometrics*, 12(1):55–67, February 1970. ISSN 0040-1706, 1537-2723. doi: 10.1080/00401706.1970.10488634. URL <http://www.tandfonline.com/doi/abs/10.1080/00401706.1970.10488634>.
- Neil Houlsby, Andrei Giurgiu, Stanislaw Jastrzebski, Bruna Morrone, Quentin De Laroussilhe, Andrea Gesmundo, Mona Attariyan, and Sylvain Gelly. Parameter-Efficient Transfer Learning for NLP. In Kamalika Chaudhuri and Ruslan Salakhutdinov (eds.), *Proceedings of the 36th International Conference on Machine Learning*, volume 97 of *Proceedings of Machine Learning Research*, pp. 2790–2799. PMLR, June 2019. URL <https://proceedings.mlr.press/v97/houlsby19a.html>.
- Edward J. Hu, yelong shen, Phillip Wallis, Zeyuan Allen-Zhu, Yuanzhi Li, Shean Wang, Lu Wang, and Weizhu Chen. LoRA: Low-Rank Adaptation of Large Language Models. In *International Conference on Learning Representations*, 2022. URL <https://openreview.net/forum?id=nZeVKeeFYf9>.
- Paul Janson, Wenxuan Zhang, Rahaf Aljundi, and Mohamed Elhoseiny. A Simple Baseline that Questions the Use of Pretrained-Models in Continual Learning. In *NeurIPS 2022 Workshop on Distribution Shifts: Connecting Methods and Applications*, 2022. URL <https://openreview.net/forum?id=dnVNYctP3S>.
- Menglin Jia, Luming Tang, Bor-Chun Chen, Claire Cardie, Serge Belongie, Bharath Hariharan, and Ser-Nam Lim. Visual Prompt Tuning. In Shai Avidan, Gabriel Brostow, Moustapha Cissé, Giovanni Maria Farinella, and Tal Hassner (eds.), *Computer Vision – ECCV 2022*, pp. 709–727, Cham, 2022. Springer Nature Switzerland. ISBN 978-3-031-19827-4.
- Yongcheng Jing, Yezhou Yang, Zunlei Feng, Jingwen Ye, Yizhou Yu, and Mingli Song. Neural Style Transfer: A Review. *IEEE Transactions on Visualization and Computer Graphics*, 26(11):3365–3385, November 2020. ISSN 1077-2626, 1941-0506, 2160-9306. doi: 10.1109/TVCG.2019.2921336. URL <https://ieeexplore.ieee.org/document/8732370/>.
- Dahuin Jung, Dongyoon Han, Jihwan Bang, and Hwanjun Song. Generating Instance-level Prompts for Rehearsal-free Continual Learning. In *Proceedings of the IEEE/CVF International Conference on Computer Vision (ICCV)*, pp. 11847–11857, October 2023.
- Zixuan Ke, Hu Xu, and Bing Liu. Adapting BERT for Continual Learning of a Sequence of Aspect Sentiment Classification Tasks. In *Proceedings of the 2021 Conference of the North American Chapter of the Association for Computational Linguistics: Human Language Technologies*, pp. 4746–4755, Online, June 2021. Association for Computational Linguistics. doi: 10/gk9m6d. URL <https://aclanthology.org/2021.naacl-main.378>.
- Diederik P Kingma and Jimmy Lei Ba. Adam: A Method for Stochastic Optimization. In *International Conference on Learning Representations*, 2015.
- James Kirkpatrick, Razvan Pascanu, Neil Rabinowitz, Joel Veness, Guillaume Desjardins, Andrei A. Rusu, Kieran Milan, John Quan, Tiago Ramalho, Agnieszka Grabska-Barwinska, Demis Hassabis, Claudia Clopath, Dharmashan Kumaran, and Raia Hadsell. Overcoming catastrophic forgetting in neural networks. *Proceedings of the National Academy of Sciences*, 114(13):3521–3526, March 2017. ISSN 0027-8424, 1091-6490. doi: 10/gfvjcp. URL <https://pnas.org/doi/full/10.1073/pnas.1611835114>.
- Jonathan Krause, Michael Stark, Jia Deng, and Li Fei-Fei. 3D Object Representations for Fine-Grained Categorization. In *Proceedings of the IEEE International Conference on Computer Vision (ICCV) Workshops*, June 2013.
- Alex Krizhevsky. Learning Multiple Layers of Features from Tiny Images. *Master’s thesis, University of Toronto*, 2009.

- Alex Krizhevsky, Ilya Sutskever, and Geoffrey E Hinton. ImageNet Classification with Deep Convolutional Neural Networks. In F. Pereira, C. J. Burges, L. Bottou, and K. Q. Weinberger (eds.), *Advances in Neural Information Processing Systems*, volume 25. Curran Associates, Inc., 2012. URL https://proceedings.neurips.cc/paper_files/paper/2012/file/c399862d3b9d6b76c8436e924a68c45b-Paper.pdf.
- Brian Lester, Rami Al-Rfou, and Noah Constant. The Power of Scale for Parameter-Efficient Prompt Tuning. In *Proceedings of the 2021 Conference on Empirical Methods in Natural Language Processing*, pp. 3045–3059, Online and Punta Cana, Dominican Republic, 2021. Association for Computational Linguistics. doi: 10/gqfkxd. URL <https://aclanthology.org/2021.emnlp-main.243>.
- Chuang Li, Zhiwu Huang, Danda Pani Paudel, Yabin Wang, Mohamad Shahbazi, Xiaopeng Hong, and Luc Van Gool. A Continual Deepfake Detection Benchmark: Dataset, Methods, and Essentials. In *Proceedings of the IEEE/CVF Winter Conference on Applications of Computer Vision (WACV)*, pp. 1339–1349, January 2023.
- Yanhao Li, Naiyan Wang, Jiaying Liu, and Xiaodi Hou. Demystifying Neural Style Transfer. In *Proceedings of the 26th International Joint Conference on Artificial Intelligence, IJCAI’17*, pp. 2230–2236. AAAI Press, 2017. ISBN 978-0-9992411-0-3. Place: Melbourne, Australia.
- Zhizhong Li and Derek Hoiem. Learning without Forgetting. *Transactions on Pattern Analysis and Machine Intelligence*, 40(12), 2018. doi: 10/gfwmwx.
- Dongze Lian, Daquan Zhou, Jiashi Feng, and Xinchao Wang. Scaling & Shifting Your Features: A New Baseline for Efficient Model Tuning. In S. Koyejo, S. Mohamed, A. Agarwal, D. Belgrave, K. Cho, and A. Oh (eds.), *Advances in Neural Information Processing Systems*, volume 35, pp. 109–123. Curran Associates, Inc., 2022. URL https://proceedings.neurips.cc/paper_files/paper/2022/file/00bb4e415ef117f2dee2fc3b778d806d-Paper-Conference.pdf.
- Pengfei Liu, Weizhe Yuan, Jinlan Fu, Zhengbao Jiang, Hiroaki Hayashi, and Graham Neubig. Pre-train, Prompt, and Predict: A Systematic Survey of Prompting Methods in Natural Language Processing. *ACM Computing Surveys*, 55(9):1–35, September 2023. ISSN 0360-0300, 1557-7341. doi: 10/gq5fh2. URL <https://dl.acm.org/doi/10.1145/3560815>.
- David Lopez-Paz and Marc’ Aurelio Ranzato. Gradient Episodic Memory for Continual Learning. In I. Guyon, U. Von Luxburg, S. Bengio, H. Wallach, R. Fergus, S. Vishwanathan, and R. Garnett (eds.), *Advances in Neural Information Processing Systems*, volume 30. Curran Associates, Inc., 2017. URL <https://proceedings.neurips.cc/paper/2017/file/f87522788a2be2d171666752f97ddeb-Paper.pdf>.
- Zheda Mai, Ruiwen Li, Hyunwoo Kim, and Scott Sanner. Supervised Contrastive Replay: Revisiting the Nearest Class Mean Classifier in Online Class-Incremental Continual Learning. In *Proceedings of the IEEE/CVF Conference on Computer Vision and Pattern Recognition (CVPR) Workshops*, pp. 3589–3599, June 2021.
- Simone Marullo, Matteo Tiezzi, Marco Gori, Stefano Melacci, and Tinne Tuytelaars. Continual Learning with Pretrained Backbones by Tuning in the Input Space, June 2023. URL <http://arxiv.org/abs/2306.02947>. arXiv:2306.02947 [cs].
- Michael McCloskey and Neal J. Cohen. Catastrophic Interference in Connectionist Networks: The Sequential Learning Problem. *Psychology of Learning and Motivation - Advances in Research and Theory*, 24(C), 1989. doi: 10/ckpftf.
- Mark D. McDonnell, Dong Gong, Amin Parveneh, Ehsan Abbasnejad, and Anton van den Hengel. RanPAC: Random Projections and Pre-trained Models for Continual Learning. In *Advances in Neural Information Processing Systems*. Curran Associates, Inc., 2023.
- Kevin P. Murphy. *Machine learning: a probabilistic perspective*. Adaptive computation and machine learning series. MIT Press, Cambridge, MA, 2012. ISBN 978-0-262-01802-9.

- M.-E. Nilsback and A. Zisserman. A Visual Vocabulary for Flower Classification. In *2006 IEEE Computer Society Conference on Computer Vision and Pattern Recognition - Volume 2 (CVPR'06)*, volume 2, pp. 1447–1454, New York, NY, USA, 2006. IEEE. ISBN 978-0-7695-2597-6. doi: 10.1109/CVPR.2006.42. URL <http://ieeexplore.ieee.org/document/1640927/>.
- Oleksiy Ostapenko, Timothee Lesort, Pau Rodriguez, Md Rifat Arefin, Arthur Douillard, Irina Rish, and Laurent Charlin. Continual Learning with Foundation Models: An Empirical Study of Latent Replay. In Sarath Chandar, Razvan Pascanu, and Doina Precup (eds.), *Proceedings of The 1st Conference on Lifelong Learning Agents*, volume 199 of *Proceedings of Machine Learning Research*, pp. 60–91. PMLR, August 2022. URL <https://proceedings.mlr.press/v199/ostapenko22a.html>.
- Aristeidis Panos, Yuriko Kobe, Daniel Olmeda Reino, Rahaf Aljundi, and Richard E. Turner. First Session Adaptation: A Strong Replay-Free Baseline for Class-Incremental Learning. In *Proceedings of the IEEE/CVF International Conference on Computer Vision (ICCV)*, pp. 18820–18830, October 2023.
- German I. Parisi, Ronald Kemker, Jose L. Part, Christopher Kanan, and Stefan Wermter. Continual lifelong learning with neural networks: A review. *Neural Networks*, 113:54–71, 2019. ISSN 0893-6080. doi: <https://doi.org/10.1016/j.neunet.2019.01.012>. URL <https://www.sciencedirect.com/science/article/pii/S0893608019300231>.
- O. M. Parkhi, A. Vedaldi, A. Zisserman, and C. V. Jawahar. Cats and dogs. In *2012 IEEE Conference on Computer Vision and Pattern Recognition*, pp. 3498–3505, Providence, RI, June 2012. IEEE. ISBN 978-1-4673-1228-8 978-1-4673-1226-4 978-1-4673-1227-1. doi: 10.1109/CVPR.2012.6248092. URL <http://ieeexplore.ieee.org/document/6248092/>.
- Xingchao Peng, Qinxun Bai, Xide Xia, Zijun Huang, Kate Saenko, and Bo Wang. Moment Matching for Multi-Source Domain Adaptation. In *Proceedings of the IEEE/CVF International Conference on Computer Vision (ICCV)*, October 2019.
- Ameya Prabhu, Philip H. S. Torr, and Puneet K. Dokania. GDumb: A Simple Approach that Questions Our Progress in Continual Learning. In Andrea Vedaldi, Horst Bischof, Thomas Brox, and Jan-Michael Frahm (eds.), *Computer Vision – ECCV 2020*, pp. 524–540, Cham, 2020. Springer International Publishing. ISBN 978-3-030-58536-5.
- Vinay Venkatesh Ramasesh, Ethan Dyer, and Maithra Raghu. Anatomy of Catastrophic Forgetting: Hidden Representations and Task Semantics. In *International Conference on Learning Representations*, 2021. URL <https://openreview.net/forum?id=LhY8QdUGSuv>.
- Vinay Venkatesh Ramasesh, Aitor Lewkowycz, and Ethan Dyer. Effect of scale on catastrophic forgetting in neural networks. In *International Conference on Learning Representations*, 2022. URL https://openreview.net/forum?id=GhVS8_yPeEa.
- Sylvestre-Alvise Rebuffi, Hakan Bilen, and Andrea Vedaldi. Learning multiple visual domains with residual adapters. In I. Guyon, U. Von Luxburg, S. Bengio, H. Wallach, R. Fergus, S. Vishwanathan, and R. Garnett (eds.), *Advances in Neural Information Processing Systems*, volume 30. Curran Associates, Inc., 2017a. URL https://proceedings.neurips.cc/paper_files/paper/2017/file/e7b24b112a44fdd9ee93bdf998c6ca0e-Paper.pdf.
- Sylvestre-Alvise Rebuffi, Alexander Kolesnikov, Georg Sperl, and Christoph H. Lampert. iCaRL: Incremental Classifier and Representation Learning. In *Proceedings of the IEEE Conference on Computer Vision and Pattern Recognition (CVPR)*, July 2017b.
- Tal Ridnik, Emanuel Ben-Baruch, Asaf Noy, and Lihi Zelnik-Manor. ImageNet-21K Pretraining for the Masses. In *Thirty-fifth Conference on Neural Information Processing Systems Datasets and Benchmarks Track (Round 1)*, 2021. URL https://openreview.net/forum?id=Zkj_VcZ6ol.
- Andrei A. Rusu, Neil C. Rabinowitz, Guillaume Desjardins, Hubert Soyer, James Kirkpatrick, Koray Kavukcuoglu, Razvan Pascanu, and Raia Hadsell. Progressive Neural Networks. *arXiv:1606.04671 [cs]*, September 2016. URL <http://arxiv.org/abs/1606.04671>. arXiv: 1606.04671.

- Dawid Rymarczyk, Joost van de Weijer, Bartosz Zieliński, and Bartłomiej Twardowski. ICICLE: Interpretable Class Incremental Continual Learning. In *Proceedings of the IEEE/CVF International Conference on Computer Vision (ICCV)*, pp. 1887–1898, October 2023.
- Joan Serra, Didac Suris, Marius Miron, and Alexandros Karatzoglou. Overcoming Catastrophic Forgetting with Hard Attention to the Task. In Jennifer Dy and Andreas Krause (eds.), *Proceedings of the 35th International Conference on Machine Learning*, volume 80 of *Proceedings of Machine Learning Research*, pp. 4548–4557. PMLR, July 2018. URL <https://proceedings.mlr.press/v80/serra18a.html>.
- James Seale Smith, Leonid Karlinsky, Vyshnavi Gutta, Paola Cascante-Bonilla, Donghyun Kim, Assaf Arbelle, Rameswar Panda, Rogerio Feris, and Zsolt Kira. CODA-Prompt: COntinual Decomposed Attention-Based Prompting for Rehearsal-Free Continual Learning. In *Proceedings of the IEEE/CVF Conference on Computer Vision and Pattern Recognition (CVPR)*, pp. 11909–11919, June 2023a.
- James Seale Smith, Junjiao Tian, Shaunak Halbe, Yen-Chang Hsu, and Zsolt Kira. A Closer Look at Rehearsal-Free Continual Learning. In *Proceedings of the IEEE/CVF Conference on Computer Vision and Pattern Recognition (CVPR) Workshops*, pp. 2409–2419, June 2023b.
- Gido M. van de Ven and Andreas S. Tolias. Three scenarios for continual learning, April 2019. URL <http://arxiv.org/abs/1904.07734>. arXiv:1904.07734 [cs, stat].
- Ashish Vaswani, Noam Shazeer, Niki Parmar, Jakob Uszkoreit, Llion Jones, Aidan N Gomez, Łukasz Kaiser, and Illia Polosukhin. Attention is All you Need. In I. Guyon, U. Von Luxburg, S. Bengio, H. Wallach, R. Fergus, S. Vishwanathan, and R. Garnett (eds.), *Advances in Neural Information Processing Systems*, volume 30. Curran Associates, Inc., 2017. URL https://proceedings.neurips.cc/paper_files/paper/2017/file/3f5ee243547dee91fbd053c1c4a845aa-Paper.pdf.
- Catherine Wah, Steve Branson, Peter Welinder, Pietro Perona, and Serge Belongie. The Caltech-UCSD Birds-200-2011 Dataset. Technical report, California Institute of Technology, 2011. Publisher: California Institute of Technology.
- Liyuan Wang, Xingxing Zhang, Hang Su, and Jun Zhu. A Comprehensive Survey of Continual Learning: Theory, Method and Application, June 2023a. URL <http://arxiv.org/abs/2302.00487>. arXiv:2302.00487 [cs].
- Quanzhang Wang, Renzhen Wang, Yichen Wu, Xixi Jia, and Deyu Meng. CBA: Improving Online Continual Learning via Continual Bias Adaptor. In *Proceedings of the IEEE/CVF International Conference on Computer Vision (ICCV)*, pp. 19082–19092, October 2023b.
- Yabin Wang, Zhiwu Huang, and Xiaopeng Hong. S-Prompts Learning with Pre-trained Transformers: An Occam’s Razor for Domain Incremental Learning. In S. Koyejo, S. Mohamed, A. Agarwal, D. Belgrave, K. Cho, and A. Oh (eds.), *Advances in Neural Information Processing Systems*, volume 35, pp. 5682–5695. Curran Associates, Inc., 2022a. URL https://proceedings.neurips.cc/paper_files/paper/2022/file/25886d7a7cf4e33fd44072a0cd81bf30-Paper-Conference.pdf.
- Zifeng Wang, Zizhao Zhang, Sayna Ebrahimi, Ruoxi Sun, Han Zhang, Chen-Yu Lee, Xiaoqi Ren, Guolong Su, Vincent Perot, Jennifer Dy, and Tomas Pfister. DualPrompt: Complementary Prompting for Rehearsal-Free Continual Learning. In Shai Avidan, Gabriel Brostow, Moustapha Cissé, Giovanni Maria Farinella, and Tal Hassner (eds.), *Computer Vision – ECCV 2022*, pp. 631–648, Cham, 2022b. Springer Nature Switzerland. ISBN 978-3-031-19809-0.
- Zifeng Wang, Zizhao Zhang, Chen-Yu Lee, Han Zhang, Ruoxi Sun, Xiaoqi Ren, Guolong Su, Vincent Perot, Jennifer Dy, and Tomas Pfister. Learning To Prompt for Continual Learning. In *Proceedings of the IEEE/CVF Conference on Computer Vision and Pattern Recognition (CVPR)*, pp. 139–149, June 2022c.
- Jaehong Yoon, Eunho Yang, Jeongtae Lee, and Sung Ju Hwang. Lifelong Learning with Dynamically Expandable Networks. In *International Conference on Learning Representations*, 2018. URL <https://openreview.net/forum?id=Sk7KsfW0->.

- Friedemann Zenke, Ben Poole, and Surya Ganguli. Continual Learning Through Synaptic Intelligence. In Doina Precup and Yee Whye Teh (eds.), *Proceedings of the 34th International Conference on Machine Learning*, volume 70 of *Proceedings of Machine Learning Research*, pp. 3987–3995. PMLR, August 2017. URL <https://proceedings.mlr.press/v70/zenke17a.html>.
- Xiaohua Zhai, Joan Puigcerver, Alexander Kolesnikov, Pierre Ruyssen, Carlos Riquelme, Mario Lucic, Josip Djolonga, Andre Susano Pinto, Maxim Neumann, Alexey Dosovitskiy, Lucas Beyer, Olivier Bachem, Michael Tschannen, Marcin Michalski, Olivier Bousquet, Sylvain Gelly, and Neil Houlsby. A Large-scale Study of Representation Learning with the Visual Task Adaptation Benchmark, February 2020. URL <http://arxiv.org/abs/1910.04867>. arXiv:1910.04867 [cs, stat].
- Gengwei Zhang, Liyuan Wang, Guoliang Kang, Ling Chen, and Yunchao Wei. SLCA: Slow Learner with Classifier Alignment for Continual Learning on a Pre-trained Model. In *Proceedings of the IEEE/CVF International Conference on Computer Vision (ICCV)*, pp. 19148–19158, October 2023.
- Yuanhan Zhang, Zhenfei Yin, Jing Shao, and Ziwei Liu. Benchmarking Omni-Vision Representation Through the Lens of Visual Realms. In Shai Avidan, Gabriel Brostow, Moustapha Cissé, Giovanni Maria Farinella, and Tal Hassner (eds.), *Computer Vision – ECCV 2022*, pp. 594–611, Cham, 2022. Springer Nature Switzerland. ISBN 978-3-031-20071-7.
- Da-Wei Zhou, Qi-Wei Wang, Han-Jia Ye, and De-Chuan Zhan. A Model or 603 Exemplars: Towards Memory-Efficient Class-Incremental Learning. In *The Eleventh International Conference on Learning Representations*, 2023a. URL <https://openreview.net/forum?id=S07feAlQHgM>.
- Da-Wei Zhou, Han-Jia Ye, De-Chuan Zhan, and Ziwei Liu. Revisiting Class-Incremental Learning with Pre-Trained Models: Generalizability and Adaptivity are All You Need, March 2023b. URL <http://arxiv.org/abs/2303.07338>. arXiv:2303.07338 [cs].

Appendix

A Training and Implementation Details

A.1 Optimization of ridge regression parameter λ

The optimization process for selecting the regression parameter λ (cf. Alg. 1) proceeds as follows: For each task t , we stratify the training data by ground truth labels and perform a four-fold split. For each split, we temporarily update \mathbf{G} and \mathbf{c}_y for all $y \in \mathcal{Y}_t$, and calculate the accuracy for values of $\lambda \in \{10^{-8}, 10^{-4}, 10^{-3.5}, 10^{-3}, 10^{-2.5}, 10^{-2}, 10^{-1.5}, 10^{-1}, 10^{-0.5}, 10^0, 10^{0.5}, 10^1, 10^{1.5}, 10^2, 10^{2.5}, 10^3\}$ to determine which yields the highest per-sample accuracy on the remaining training data fold. We then calculate the mean accuracy across all folds for each λ and select the value that results in the highest overall accuracy. Finally, we update \mathbf{G} and \mathbf{c}_y for all $y \in \mathcal{Y}_t$ using the complete training dataset for task t , and repeat the process for task $t + 1$. Note that this procedure, when performed at time t , does not require access to data from any prior task, thus maintaining full compatibility with the rehearsal-free CL setting.

A.2 Data augmentation

During CL training, data augmentation is applied to all datasets, incorporating random cropping of the images to varying sizes, ranging from 70% to 100% of their original dimensions, while maintaining an aspect ratio between 3:4 and 4:3. After resizing, images are randomly flipped horizontally, and brightness, contrast, saturation, and hue are varied randomly within a 10% range. Finally, the images are center-cropped to 224×224 pixels for all datasets, except for CIFAR-100, where images are directly resized from the original 32×32 to 224×224 pixels. During inference, images of all datasets are resized to 224×224 pixels without further modification.

A.3 Compute resources

All experiments in this work were conducted on an Ubuntu system version 20.04.6 with a single NVIDIA GeForce RTX 3080 Ti (12GB memory) GPU.

B Datasets

We summarize the datasets compared in the main experiments in Tab. 5.

Datasets for the CIL/OCL settings. CIFAR-100 (**CIFAR**) comprises 100 classes of natural images across various domains and topics, aligning relatively closely with the pre-training domains of ImageNet-1K and ImageNet-21K in terms of distribution. ImageNet-R (**IN-R**) consists of image categories that overlap with ImageNet-1K, yet it features out-of-distribution samples for the pre-training dataset, including challenging examples or newly collected data of various styles. Similarly, ImageNet-A (**IN-A**) shares categories with ImageNet-1K but encompasses real-world, adversarially filtered images designed to deceive existing classifiers pre-trained on ImageNet. The Caltech-UCSD Birds-200-2011 (**CUB**) dataset is a specialized collection of labeled images of 200 bird species, encompassing a diverse range of poses and backgrounds. OmniBenchmark (**OB**) serves as a compact benchmark designed to assess the generalization capabilities of pre-trained models across semantic super-concepts or realms, encompassing images of 300 categories that represent distinct concepts. The Visual Task Adaptation Benchmark (**VTAB**) as used in our work is a composition of the five datasets Resisc45 (Cheng et al., 2017), DTD (Cimpoi et al., 2014), Pets (Parkhi et al., 2012), EuroSAT (Helber et al., 2019), and Flowers (Nilsback & Zisserman, 2006) and is commonly split into $T = 5$ tasks in the CL version. The Stanford Cars-196 (**Cars**) dataset comprises images of cars belonging to one of 196 unique combinations of model and make.

Datasets for the DIL setting. The Continual Deepfake Detection Benchmark Hard (**CDDDB-H**) is a framework designed to evaluate the performance of deepfake detection models under continuously changing attack scenarios (*gaugan*, *biggan*, *wild*, *whichfaceisreal*, and *san*). DomainNet is a multi-source domain

Setting	Name	Original	CL Formulation	T	N_{train}	N_{val}	C
CIL/OCL	CIFAR	Krizhevsky (2009)	Rebuffi et al. (2017b)	10	50 000	10 000	100
	IN-R	Hendrycks et al. (2021a)	Wang et al. (2022b)	10	24 000	6 000	200
	IN-A	Hendrycks et al. (2021b)	Zhou et al. (2023b)	10	6 056	1 419	200
	CUB	Wah et al. (2011)	Zhou et al. (2023b)	10	9 465	2 323	200
	OB	Zhang et al. (2022)	Zhou et al. (2023b)	10	89 668	5 983	300
	VTAB	Zhai et al. (2020)	Zhou et al. (2023b)	5	1 796	8 619	50
	Cars	Krause et al. (2013)	Zhang et al. (2023)	10	8 144	8 041	196
DIL	CDDb-H	Li et al. (2023)	Li et al. (2023)	5	16 068	10 706	2
	S-DomainNet	Peng et al. (2019)	Peng et al. (2019)	6	20 624	176 743	345
	IN-R (D)	Hendrycks et al. (2021a)	–	15	24 000	6 000	200

Table 5: Overview of datasets. Original publication, split formulation for CL setting, number of tasks (T) in the main experiments in Sec. 5, number of training samples (N_{train}), number of validation samples (N_{val}), and number of classes (C). Although IN-R was originally proposed for domain generalization tasks, we are not aware of any prior work to use it in the DIL setting.

adaptation benchmark, comprising the six image style domains *real*, *quickdraw*, *painting*, *sketch*, *infograph*, and *clipart*. As the original training dataset of DomainNet comprises more than 400 000 samples, we use a sub-sampled version of DomainNet (**S-DomainNet**), that caps the number of training samples at 10 per class and domain, while maintaining the original validation set unchanged. Finally, with the domain-incremental split of ImageNet-R (**IN-R (D)**), a sequence of fifteen image style domains is learned (*sketch*, *art*, *cartoon*, *deviantart*, *embroidery*, *graffiti*, *graphic*, *misc*, *origami*, *painting*, *sculpture*, *sticker*, *tattoo*, *toy*, and *videogame*).

C Additional Results

We use the following two metrics in our work for experimental evaluation: *Average accuracy* A_t (following the definition of Lopez-Paz & Ranzato (2017)) and *average forgetting* F_t (following the definition of Chaudhry et al. (2018)). Average accuracy is defined as

$$A_t = \frac{1}{t} \sum_{i=1}^t R_{t,i}, \quad (7)$$

where $R_{t,i}$ denotes the classification accuracy on task i after training on task t . Using the same notion of $R_{t,i}$, average forgetting is defined as

$$F_t = \frac{1}{t-1} \sum_{i=1}^{t-1} \arg \max_{t' \in \{1, \dots, t-1\}} R_{t',i} - R_{t,i} \quad (8)$$

As the number of different classes to choose from in a CIL and an OCL setting grows as new tasks are being introduced, A_t tends to decrease and F_t tends to rise over the course of training. While we only report on average accuracy metric in the main paper, the experimental results in Appendix C.1, Appendix C.2, and Appendix C.3 are reported both with respect to average accuracy and average forgetting.

C.1 Variability across seeds and performance over time

As the choice of the random seed has an influence on both the task order and PETL parameter initialization, we calculate average accuracy and forgetting with standard error for all seven datasets over the course of class-incremental training (phase B in Alg. 1) using seeds 1993-1997. Results are shown in Fig. 5. There are almost no differences between final performance after the last task across seeds, which indicates LayUP being robust to different task orders and initialization of PETL parameters. The highest variability can be observed for the VTAB benchmark, where we have $T = 5$ and classes belong to very distinct domains. Therefore, the task order—and consequently the set of classes that the representations are adjusted to during first session

adaptation—has a greater influence on the generalization capabilities of the model during CL. As expected, the average forgetting increases as more tasks are being introduced, as the model has more classes to tell apart during inference.

C.2 Experiments with different layer choice k

To analyze the learning behavior over time in the CIL setting among different choices of maximum representation depth k for prototype construction, we plot average accuracy and forgetting for $k = 1$ (last layer only), $k = 6$, and $k = 12$ (all layers) in Fig. 6. Clearly, the classification performance based on last layer representations only is inferior to intra-layer representations as used in LayUP, as it yields both a lower accuracy and a higher forgetting rate. At the same time, there is no performance difference between $k = 6$ and $k = 12$ evident, indicating that the model’s early layers do not contribute meaningful knowledge to the classification process, yet they do not detriment it either. Considering that the choice of k is subject to a trade-off between performance gain and both memory and computational costs, the results corroborate $k = 6$, as used in the main experiments detailed in Sec. 5, to be a reasonable choice.

C.3 Experiments with different backbones and PETL methods

Following prior works (Zhou et al., 2023b; McDonnell et al., 2023), we experiment with different PETL methods and ViT-B/16 models for LayUP, as the additional benefit from additional fine-tuning of the representations differs depending on the characteristics of the downstream domain (Panos et al., 2023). Results are shown in Fig. 7.

In all but one dataset, we found adapter methods (AdaptFormer) to be superior to prompt learning (VPT) or feature modulation (SSF). However, there is no combination of PETL method and pre-trained model that generally outperforms all other variants. Such results confirm the findings of (Panos et al., 2023) and underline the importance of considering different pre-training schemes and strategies for additional fine-tuning.

C.4 Experiments with different task counts T

To show whether a benefit of intra-layer representations can be observed for different task counts, we compare average accuracy scores after training for six different datasets, three different task counts $T \in \{5, 10, 20\}$, and three different choices of k last layers for class prototype generation. $k = 1$ corresponds to classification only based on the last layer (i.e., final) representations of the backbone, as it is done in prior work. $k = 6$ means to concatenate layer-wise features from the latter half of the network layers. Finally, $k = 12$ uses concatenated features of all layers of the pre-trained ViT for classification. Results are presented in Tab. 6.

Performance scores across task counts and datasets are consistently higher for intra-layer representations ($k = 6$ and $k = 12$) compared with only final representations ($k = 1$). However, there is no considerable difference in performance between $k = 6$ and $k = 12$. Thus, incorporating intermediate representations from layers in the second half of the model provides sufficient information for class separation, while features from early layers contribute minimally. This supports the observations noted in the preliminary analysis in Sec. 4.1.

k	T	CIFAR	IN-R	IN-A	CUB	OB	Cars
1	5	89.5	80.4	61.9	85.0	72.4	75.1
	10	89.2	79.2	60.8	85.3	71.6	75.5
	20	88.4	77.3	57.1	83.6	72.2	75.6
6	5	91.8	82.8	64.0	87.1	77.4	81.7
	10	91.0	81.2	62.2	87.3	77.5	82.5
	20	88.8	79.9	59.6	85.9	77.4	82.2
12	5	91.6	83.2	64.0	87.4	78.3	82.1
	10	90.8	80.8	62.8	88.0	77.8	82.3
	20	88.9	80.2	60.0	86.0	78.1	82.8

Table 6: Average accuracy (%) after training: Comparison of different task counts T for $k = 1$ (prototype construction from last layer only), $k = 6$ (prototype construction from second half of the network layers, as utilized in Sec. 5), and $k = 12$ (prototype construction from all network layers). Scores listed are for AdaptFormer and ViT-B/16-IN1K. VTAB is omitted from the comparison due to its fixed number of datasets from which tasks are constructed ($T = 5$).

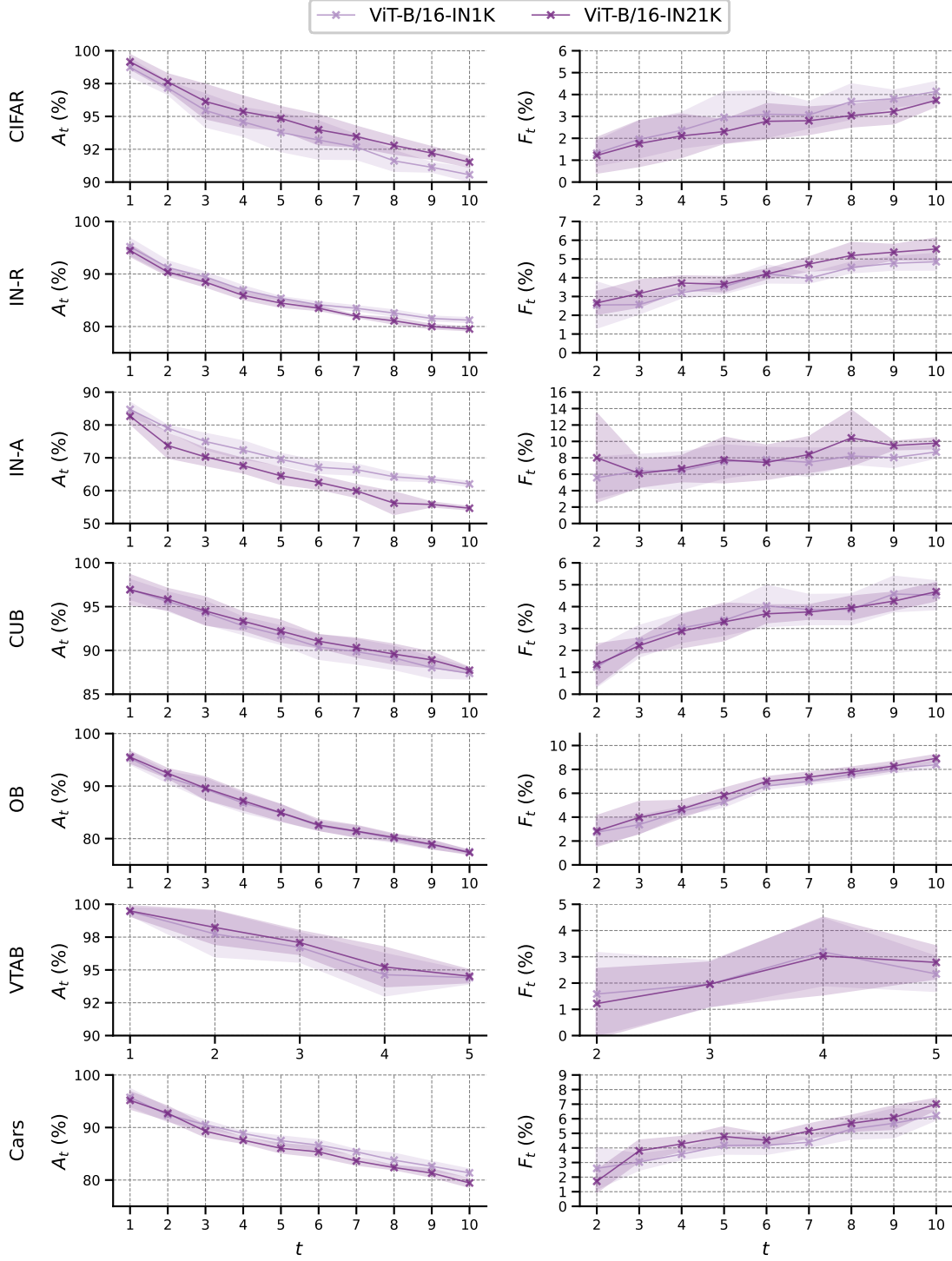


Figure 5: Average accuracy (*left*) and average forgetting (*right*) after training on each task t in the CIL setting: Variability across random seeds for each ViT-B/16 models after first session training with AdaptFormer as PETL method. Results are reported for seeds 1993-1997 to ensure reproducibility with the resulting standard error indicated by shaded area.

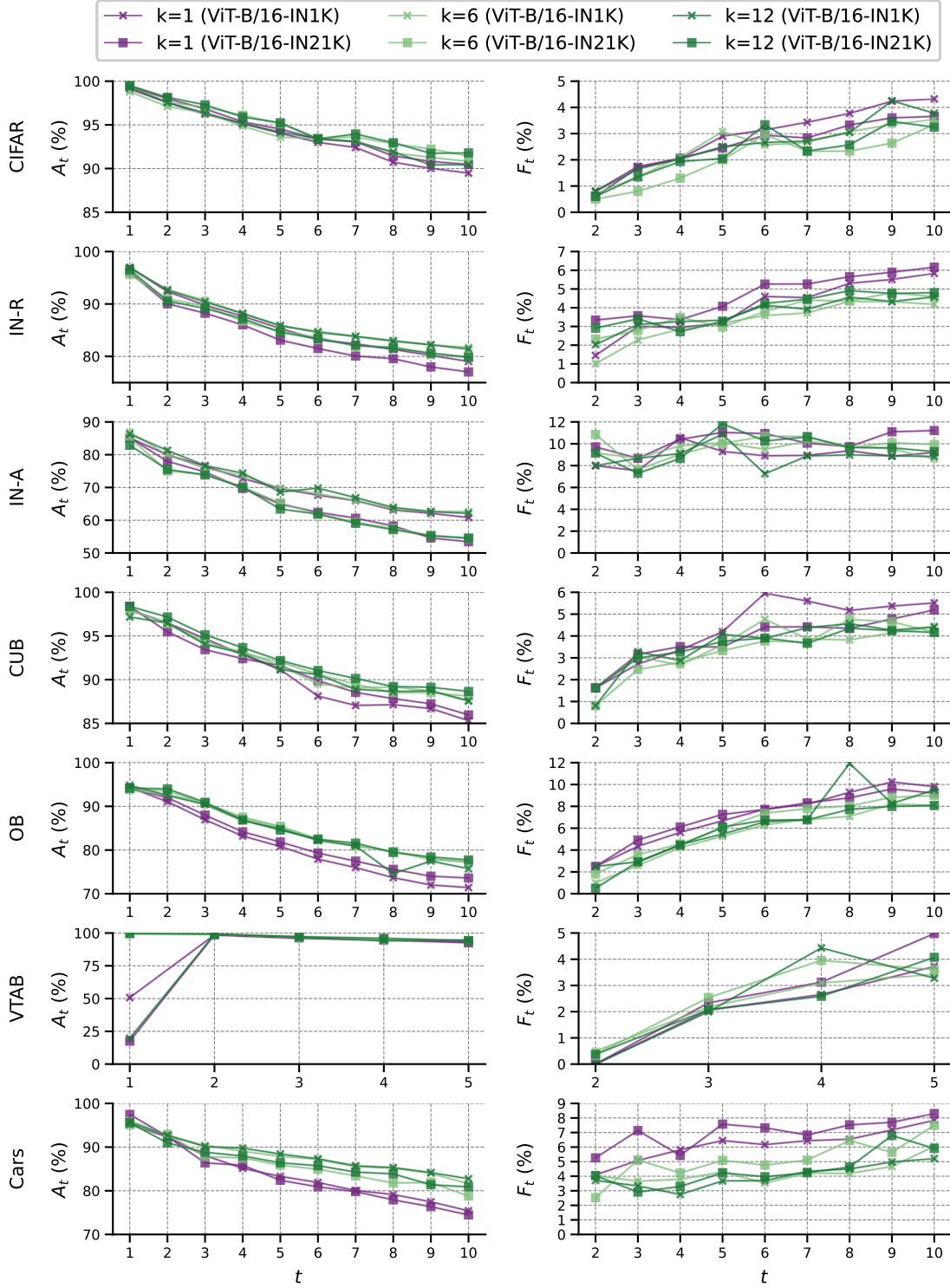


Figure 6: Average accuracy (*left*) and average forgetting (*right*) after training on each task t in the CIL setting: Comparison of different choices of k last layers for prototype construction ($k \in \{1, 6, 12\}$) and ViT-B/16 models after first session training with AdaptFormer as PETL method.

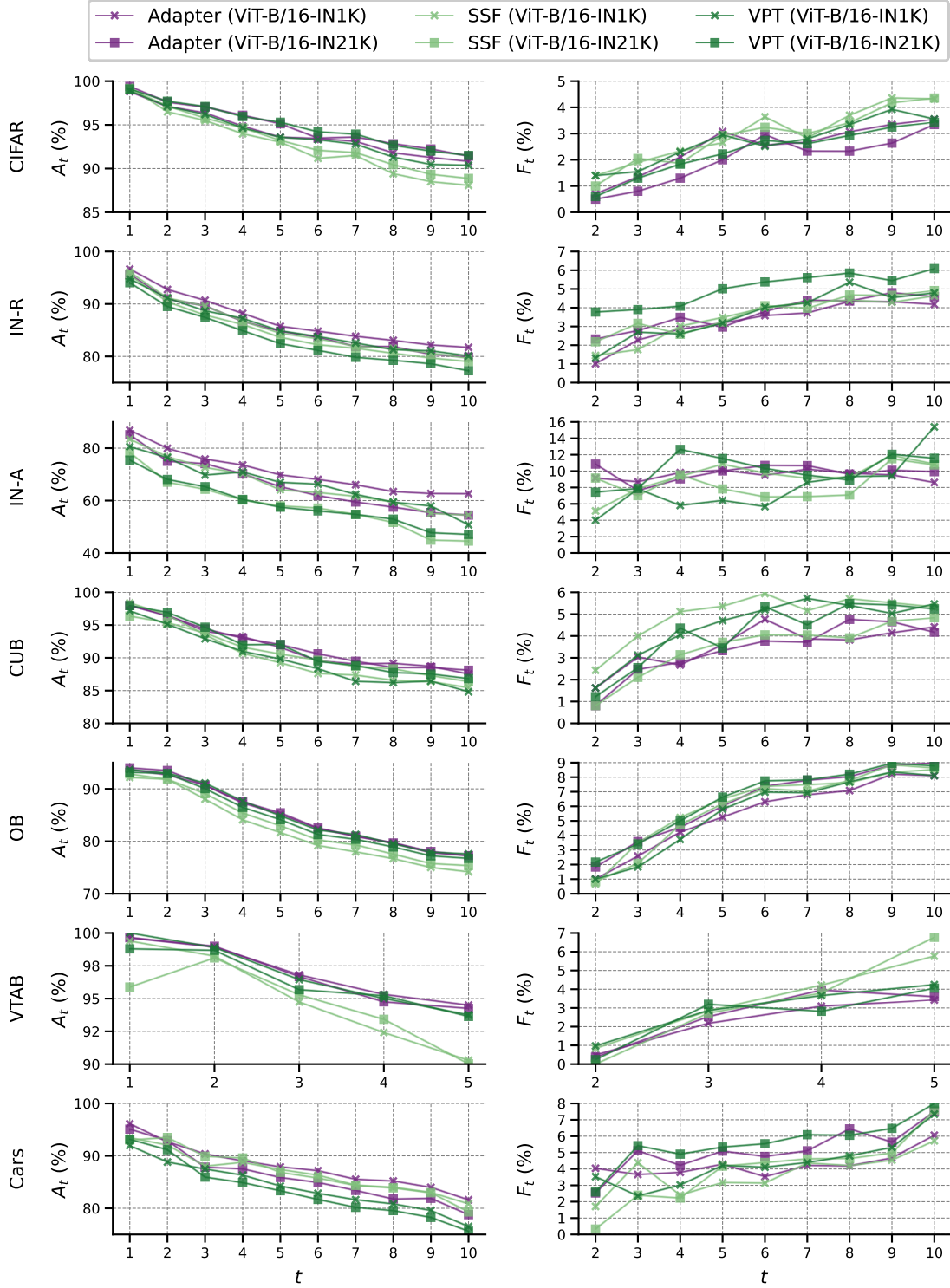


Figure 7: Average accuracy (*left*) and average forgetting (*right*) after training on each task t in the CIL setting: Comparison of different PETL methods (AdaptFormer (Chen et al., 2022), SSF (Lian et al., 2022), and VPT (Jia et al., 2022)) and ViT-B/16 models.