INSTAREVIVE: ONE-STEP IMAGE ENHANCEMENT VIA DYNAMIC SCORE MATCHING

Yixuan Zhu^{1*}, Haolin Wang^{1*}, Ao Li², Wenliang Zhao¹, Jingxuan Niu², Yansong Tang², Lei Chen^{1,†}, Jie Zhou¹, Jiwen Lu¹

ABSTRACT

Image enhancement finds wide-ranging applications in real-world scenarios due to complex environments and the inherent limitations of imaging devices. Recent diffusion-based methods yield promising outcomes but necessitate prolonged and computationally intensive iterative sampling. In response, we propose InstaRevive, a straightforward yet powerful image enhancement framework that employs scorebased diffusion distillation to harness potent generative capability and minimize the sampling steps. To fully exploit the potential of the pre-trained diffusion model, we devise a practical and effective diffusion distillation pipeline using dynamic control to address inaccuracies in updating direction during score matching. Our control strategy enables a dynamic diffusing scope, facilitating precise learning of denoising trajectories within the diffusion model and ensuring accurate distribution matching gradients during training. Additionally, to enrich guidance for the generative power, we incorporate textual prompts via image captioning as auxiliary conditions, fostering further exploration of the diffusion model. Extensive experiments substantiate the efficacy of our framework across a diverse array of challenging tasks and datasets, unveiling the compelling efficacy and efficiency of InstaRevive in delivering high-quality and visually appealing results. Code is available at https://github.com/EternalEvan/InstaRevive.

1 Introduction

Image enhancement seeks to improve the visual quality since images captured in wild scenarios always suffer from various degradations, like noise, blur, downsampling and compression due to the limitations of current imaging devices and complex environments. In recent years, great development has been achieved in the image enhancement field using deep learning methods (Dong et al., 2014; Zhang et al., 2017; Liang et al., 2021; Chen et al., 2021; Wang et al., 2022b; Zamir et al., 2022; Chen et al., 2023b). While these methods yield commendable outcomes under specific, well-defined degradations, they often fall short when faced with the complex conditions of real-world scenarios. Thus, our basic goal is to construct an effective and robust image enhancement framework capable of addressing various degradation conditions. This framework aims to deliver high-quality, visually appealing results within a limited computational budget, making it more practical for real-world use.

Image enhancement is ill-posed due to unknown degradation processes, allowing for various possible high-quality (HQ) results from low-quality (LQ) inputs. To address this problem, researchers have explored a wide range of deep learning methods, which can be generally categorized into three classes: predictive (Huang et al., 2020; Gu et al., 2019; Zhang et al., 2018a), GAN-based (Wang et al., 2021a; Yuan et al., 2018; Fritsche et al., 2019; Zhang et al., 2021; Wang et al., 2021c) and diffusion-based (Kawar et al., 2022; Wang et al., 2022a; Fei et al., 2023; Lin et al., 2023b; Yue et al., 2023). Predictive methods use convolutional networks to estimate blurring kernels and recover images but struggle with real-world conditions. To better handle real-world challenges, some approaches leverage Generative Adversarial Networks (GANs) (Goodfellow et al., 2014) to jointly learn the data distribution of the images and various degradation types. GAN-based methods significantly enhance

¹Department of Automation, Tsinghua University

²Tsinghua Shenzhen International Graduate School, Tsinghua University

^{*}Equal contribution. †Corresponding author.



Figure 1: Our InstaRevive showcases remarkable image enhancement capabilities across diverse tasks. Leveraging highly effective dynamic score matching with textual prompts, our framework adeptly harnesses the rich knowledge within the pre-trained diffusion model for (a) blind image superresolution and (b) blind face restoration using **only one single step**. Furthermore, we demonstrate that InstaRevive seamlessly generalizes to additional related tasks such as (c) face cartoonization.

image quality but require careful tuning of sensitive hyper-parameters during training. Recently, diffusion models (DMs) (Ho et al., 2020; Rombach et al., 2022) have shown impressive visual generation capacity for image synthesis tasks. Some methods (Kawar et al., 2022; Wang et al., 2022a; Lin et al., 2023b; Yue et al., 2023) adopt the pre-trained diffusion models and restore the images during the denoising sampling. Despite their improvements in visual quality, these methods require lengthy and computationally intensive iterative inference.

To address the aforementioned challenges, we propose a novel diffusion distillation framework tailored for image enhancement. To maintain the image quality of diffusion models, we leverage the score-based distillation to align the HQ and generated data distributions. To accurately learn denoising trajectories, we introduce a dynamic control strategy for the diffusion noise scope, enabling the computation of precise scores and pseudo-GTs. This method not only refines distribution matching gradients but also overcomes the deficiency of conventional score matching, as depicted in Figure 2. After the dynamic score matching, our framework establishes a one-step mapping from low-quality inputs to high-quality results. This mapping is carefully optimized to ensure that the output images closely resemble the real-world HQ data distribution while distinctly diverging from undesirable distributions characterized by visible artifacts. To further exploit the generative priors embedded within the pre-trained text-to-image diffusion model, we use image captioning to extract natural language prompts, incorporating these as conditioning inputs for our framework.

We evaluate our framework on two representative image enhancement tasks: 1) blind face restoration (BFR) and 2) blind image super-resolution (BSR). Experimental results underscore the proficiency of our InstaRevive across these tasks. For BFR, InstaRevive achieves 22.3259 PSNR and 19.78 FID on the synthetic CelebA-Test. Additionally, it sets new benchmarks with a FID of 38.73 on the real-world LFW-Test. For BSR, we attain 0.4501 and 0.4722 MANIQA on the RealSet65 and RealSR datasets, demonstrating both high enhancement quality and efficiency in a single step. To further explore the potential of InstaRevive, we extend the applications of our framework to face cartoonization. InstaRevive consistently delivers visually appealing and plausible enhancements, underscoring the versatility and effectiveness of our framework, as illustrated in Figure 1.

2 RELATED WORKS

Image enhancement. Image enhancement involves tasks like denoising, deraining, and superresolution, *etc*. Conventional works (Dong et al., 2014; Huang et al., 2020; Zhang et al., 2018a; Dong et al., 2015) utilize predictive models to estimate blur kernels and restore HQ images. With the rise of vision transformers (Dosovitskiy et al., 2020; Liu et al., 2021), some methods (Chen et al., 2021) incorporate the attention mechanism into basic architectures, yielding high-quality results. However, these models struggle with real-world degradations. The advent of generative models has introduced two main approaches in image enhancement, achieving significant success in complex blind image

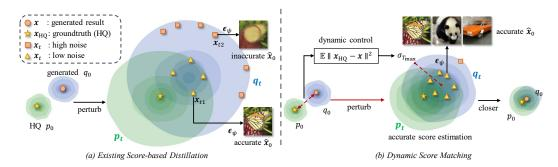


Figure 2: Comparison with existing score-based matching. (a) Existing score-based distillation uses a broad range of perturbations, causing large noise to shift the generated result x far from the GT. This results in inaccurate score estimations (depicted by low-quality pseudo-GT \hat{x}_0) and impedes the distillation. (b) Our dynamic score matching adjusts $\sigma_{T_{\max}}$ to control the perturbation scale, ensuring more accurate score estimations and aligning distributions more closely.

restoration tasks. One approach is GAN-based methods (Wang et al., 2021a; Yuan et al., 2018; Fritsche et al., 2019; Zhang et al., 2021; Wang et al., 2021c;b; Yang et al., 2021; Zhou et al., 2022), which process images in the latent space to handle tasks like BSR and BFR. However, GAN-based methods require meticulous hyper-parameter tuning and they are often tailored to specific tasks, limiting their versatility. The other approach involves diffusion models (Ho et al., 2020; Rombach et al., 2022), known for their impressive image generation capabilities. Methods like (Wang et al., 2023c; Yue & Loy, 2022; Yue et al., 2023; Kawar et al., 2022; Fei et al., 2023; Lin et al., 2023b; Yu et al., 2024) design specific denoising structures to transfer image generation framework to image enhancement task. However, the sampling of diffusion models is time-consuming. To address this, some methods like (Xie et al., 2024; Wang et al., 2024; Zhu et al., 2024; Wu et al., 2024) employ distillation frameworks to process images in less steps. Nevertheless, distillation results often suffer from over-smoothing and reduced diversity, especially when facing complex degeneration.

Diffusion distillation. Diffusion distillation has gained attention for accelerating inference. Traditional diffusion acceleration methods such as (Zhao et al., 2023; Lu et al., 2022a;b) reduce sampling steps from 1000 to around 50 by solving ordinary differential equations (ODEs), significantly cutting inference time. Researchers have since introduced distillation techniques to reduce it to just a few or even one step. Methods like (Huang et al., 2023; Luhman & Luhman, 2021) use regression loss in pixel space for knowledge distillation. However, directly distilling the student model is challenging due to the complexity of predicting noise at each time step and the extensive training required on large-scale datasets. Progressive distillation (Meng et al., 2023; Salimans & Ho, 2022) address this by iteratively reducing inference steps. Inspired by these approaches, some methods (Liu et al., 2023; 2022; Luo et al., 2023; Song et al., 2023) aim to find a straighter inference path that shortens the sampling time to less than 5 steps. For one-step inference, (Yin et al., 2023; Nguyen & Tran, 2024) propose one-step frameworks using score-based distillation and produce commendable image quality. However, directly applying the score-based methods to image enhancement can result in inaccuracies and over-smoothing. To overcome this, our InstaRevive introduces dynamic control, which precisely learns the denoising trajectories and significantly improves enhancement results.

3 METHODOLOGY

In this section, we present the core concepts and detailed design of our InstaRevive. We will start with a brief introduction to diffusion models and score-based distillation. Subsequently, we will elucidate the motivation behind and the methodology of our dynamic score matching approach. Following this, we discuss the additional guidance with natural language prompts and describe the implementation of the framework. The overall pipeline of InstaRevive is depicted in Figure 3.

3.1 Preliminaries

Diffusion models. Diffusion models are a family of generative models that can reconstruct the distribution of data by learning the reverse process of a diffusion process. In this process, noise

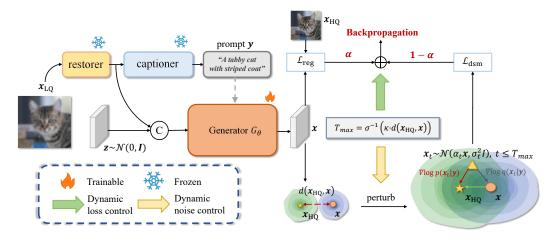


Figure 3: **The overall framework of** *InstaRevive*. InstaRevive utilizes a score-based diffusion distillation framework for image enhancement. During training, we employ two score estimators to calculate the gradients of the KL divergence. To improve estimation accuracy, we devise a dynamic control strategy to regulate the diffusing scope and adjust loss function weights. During inference, our generator can yield high-quality and visually appealing results in a single step.

is incrementally added to data, while the reverse process predicts the distribution of progressively denoised data points. Given a random noise $\epsilon \sim \mathcal{N}(0, \mathbf{I})$, the diffusion process is defined as:

$$x_t = \alpha_t x_0 + \sigma_t \epsilon, \tag{1}$$

where x_0 and x_t are the clean and noisy image, and $\{(\alpha_t, \sigma_t)\}_{t=1}^T$ is the noise schedule. Conversely, the reverse process starts from a pure noise $x_T \sim \mathcal{N}(0, \mathbf{I})$, and a denoising model ϵ_{ψ} iteratively predicts the noise, transitioning from x_{t+1} to x_t . Specifically, in text-to-image diffusion models, the text prompt y serves as guidance during each denoising step. The training objective is to minimize:

$$\mathcal{L}_{\text{DM}} = \mathbb{E}_{\boldsymbol{x}_0, \boldsymbol{\epsilon}, t} \left\| \boldsymbol{\epsilon} - \boldsymbol{\epsilon}_{\psi}(\boldsymbol{x}_t, t, \boldsymbol{y}) \right\|_2^2.$$
 (2)

After training, the diffusion model learns the gradient of data density $\nabla_{x_t} \log p_t(x_t|y)$ via the noise prediction network ϵ_{ψ} . We denote this gradient as the *score function* of p_t and it can be approximated by $\nabla_{x_t} \log p_t(x_t|y) \approx -\epsilon_{\psi}(x_t,t,y)/\sigma_t$.

Score-based distillation. The score-based distillation (Poole et al., 2022; Wang et al., 2023a; Lin et al., 2023a) was firstly introduced in text-to-3D generation. Given a 3D representation θ (e.g. NeRF) and a rendering function $g(\cdot,c)$, the rendered image can be obtained by $\boldsymbol{x}_0 = g(\theta,c)$ with a specific camera position c. The objective is to optimize this representation θ such that its 2D-rendered images align with the pre-trained diffusion model's outputs given a text prompt. However, directly addressing this optimization problem is challenging due to the complexity of the diffusion model's distribution, often resulting in issues such as over-saturation or over-smoothing. To tackle this problem, (Wang et al., 2023d) proposes Variational Score Distillation (VSD) by introducing an additional score function estimated by another model $\epsilon_{\phi}(\boldsymbol{x}_t,t,\boldsymbol{y},c)$, which can be finetuned with LoRA (Hu et al., 2021) during optimization with the diffusion loss as described in Equation 2. The final optimization objective of VSD is derived as:

$$\min_{\mu} \mathbb{E}_{t,c} \left[(\sigma_t / \alpha_t) \omega(t) D_{\text{KL}} (q_t^{\mu}(\boldsymbol{x}_t | c, \boldsymbol{y}) || p_t(\boldsymbol{x}_t | \boldsymbol{y}^c)) \right], \tag{3}$$

where $t \sim \mathcal{U}(T_{\min}, T_{\max})$, w(t) is a weighting function, \mathbf{y}^c is a view-specific prompt, and $\mu(\theta|\mathbf{y})$ is the probabilistic density of θ given the prompt.

3.2 Dynamic score matching for image enhancement

Simplify the objective of image enhancement. The primary objective in optimizing image enhancement tasks typically involves a regression term that penalizes the distance between the generated result and the ground truth. However, relying solely on the regression term \mathcal{L}_{reg} to train the generator G_{θ} often yields unsatisfactory results. This is due to the complex and often irreversible degradation

process $x_{\rm LQ} = D(x_{\rm HQ})$ encountered in real-world scenarios, which significantly impairs image information. Under such challenging degradation conditions, it is difficult to construct a one-to-one mapping between HQ and LQ images with only a simple regression approach. To ease this challenge, we relax the optimization with another term that penalizes the distance between the distributions of generated results and HQ images. Inspired by the score-based distillation, we formulated this term as the KL divergence, and the optimization objective is revised as follows:

$$\min_{\theta} \mathbb{E}_{\boldsymbol{x}_{LQ} \sim \mathcal{X}} \|G_{\theta}(\boldsymbol{x}_{LQ}) - \boldsymbol{x}_{HQ}\|_{2}^{2} + \lambda D_{KL} \left(p_{0} || q_{0}\right), \tag{4}$$

where \mathcal{X} represents the set of LQ images, p_0 and q_0 denote the distribution of HQ images and generated results, and λ is the weight factor. By minimizing these two terms concurrently, we alleviate the learning difficulty and improve result diversity. The generated result x is not strictly forced to match x_{HQ} , but rather to fall within the HQ distribution, allowing for various plausible results that reduce penalties. This additional term also acts as a regularization, preventing overfitting and bolstering generator robustness. Unlike GANs, which train a discriminator and only provide the probability of realness, our approach aims to expand the gradient of this term as score tensors that explicitly point out the updating direction. Given the robust gradient estimation and extensive knowledge of HQ images inherent in diffusion models, we leverage these models to compute the gradient of these two distributions and optimize our generator through diffusion distillation.

Score matching distillation framework. To solve the optimization problem in Equation 4, we aim to diminish the KL divergence term $D_{\mathrm{KL}}(q_0||p_0)$. Given the prompts ${\pmb y}$, we condition the probability distributions on ${\pmb y}$. However, $p_0({\pmb x}|{\pmb y})$ vanishes when ${\pmb x}$ is far away from HQ images, which makes the training difficult to converge effectively. In response, Score-SDE (Song & Ermon, 2019; Song et al., 2020) introduces a method that diffuses the original distributions with varying scales of noise indexed by t and optimizes a series of KL divergences between these diffused distributions, $D_{\mathrm{KL}}(p_t||q_t)$, the gradient of which is:

$$\nabla_{\theta} D_{\text{KL}} = \mathbb{E}_{t, \boldsymbol{\epsilon}, \boldsymbol{x}_{\text{LQ}}} \left[-\omega(t) \left(\nabla_{\boldsymbol{x}_{t}} \log p_{t}(\boldsymbol{x}_{t} | \boldsymbol{y}) - \nabla_{\boldsymbol{x}_{t}} \log q_{t}(\boldsymbol{x}_{t} | \boldsymbol{y}) \right) \frac{\partial G_{\theta}(\boldsymbol{x}_{\text{LQ}}, \boldsymbol{y})}{\partial \theta} \right]$$

$$= \mathbb{E}_{t, \boldsymbol{\epsilon}, \boldsymbol{x}_{\text{LQ}}} \left[\sigma_{t} \omega(t) \left(\boldsymbol{\epsilon}_{\psi}(\boldsymbol{x}_{t}, \boldsymbol{y}) - \boldsymbol{\epsilon}_{\phi}(\boldsymbol{x}_{t}, \boldsymbol{y}) \right) \frac{\partial G_{\theta}(\boldsymbol{x}_{\text{LQ}}, \boldsymbol{y})}{\partial \theta} \right],$$
(5)

where x_t is the noisy image obtained by Equation 1, p_t and q_t are the diffused distributions, and $\omega(t)$ is the weight related to timestep t. (For detailed derivations, please refer to A.8.1.) The scores of the diffused distributions can be estimated using two diffusion models, ϵ_{ψ} and ϵ_{ϕ} , as mentioned earlier. With increasing t from 0 to T, the overlap between the diffused distributions grows, making the scores well-defined and facilitating the calculation via the diffusion models. During training, we backpropagate the gradient in Equation 5 to update the generator. Simultaneously, we update the diffusion model ϵ_{ϕ} to align with the generated distribution using the diffusion loss in Equation 2.

Dynamic noise control for effective matching. The accuracy of Equation 5 depends on the precise estimation of gradients by the two score functions, $\nabla_{x_t} \log p_t(x_t|y)$ and $\nabla_{x_t} \log q_t(x_t|y)$. In an ideal scenario, the diffusion models accurately compute these scores. However, during actual training, we observe that the estimates from the diffusion models might deviate, leading to potential inaccuracies, especially as t nears T_{max} . As shown in Figure 2, this discrepancy can yield incorrect gradients for the KL divergence, impeding effective parameter updates and hindering training progress. To overcome this challenge, we propose the dynamic noise control strategy. Unlike the typical application scenarios like text-to-image generation, where the generated image distribution diverges significantly from the target distribution initially, in image enhancement, the generated distribution closely approximates the high-quality distribution from the outset. Hence, we employ relatively subtle Gaussian noise perturbations to the data distributions, ensuring the rationality of the two score functions. Furthermore, this controlled noise diminishes the gap between x_t and x_{GT} , contributing to accurate score estimates. Specifically, we regulate the added Gaussian noise level as follows:

$$T_{\text{max}} = \sigma^{-1}[\kappa \cdot d(\boldsymbol{x}_{\text{HQ}}, \boldsymbol{x})], \ t \sim \mathcal{U}[0.02T_{\text{max}}, T_{\text{max}}]$$
 (6)

$$d(\mathbf{x}_{HQ}, \mathbf{x}) = \sqrt{\sum_{i=1}^{B} ||\mathbf{x}_{HQ}^{(i)} - \mathbf{x}^{(i)}||_{2}^{2}/B}$$
(7)

where σ^{-1} is the inverse function of σ_t , κ is the control factor and B is the batch size. By adjusting T_{\max} , we assure that $\mathrm{Var}(\boldsymbol{x}_t - \boldsymbol{x}) \leq \mathrm{Var}(\boldsymbol{x}_{T_{\max}} - \boldsymbol{x}) = \sigma_{T_{\max}}^2 \boldsymbol{I}$, controlling the distance between

 x_t and x_{HQ} via the triangle inequality (elaborated in Equation 15), which ensures more accurate score computation at x_t . Additionally, our score matching strategy is dynamic, allowing the generator to focus on varying noise levels during different training stages. We denote the score matching loss governed by this dynamic scheme as \mathcal{L}_{dsm} . Specifically, Equation 6 results in different T_{max} with respect to the current discrepancy between HQ and generated distribution. As training advances and these two distribution data become more aligned, a smaller T_{max} guides the generator to concentrate mainly on refining detailed artifacts in generated images.

Dynamic loss control for stable training. Next, we compare the regression loss and dynamic score matching loss. Regression loss, commonly used in image restoration, penalizes pixel-level errors but may miss perceptual quality. In contrast, dynamic score matching loss evaluates distribution similarity between real and generated data, enhancing realism and texture, but lacking pixel-level guidance. We employ two diffusion models ϵ_{ψ} and ϵ_{ϕ} , to estimate the gradients of the real and generated data distribution, respectively. Both are initialized from pre-trained image generation diffusion models. While ϵ_{ψ} accurately estimates the gradient of the real data distribution, the gradient estimated by ϵ_{ϕ} is significantly less accurate. Consequently, Equation 5 fails to provide proper optimization directions for minimizing the KL divergence, potentially hindering generator training or even introducing negative effects. To balance these loss functions, we propose a dynamic control strategy. Early in training, the regression loss drives effective optimization, as dynamic score matching is biased. As the generator improves, regression loss becomes less informative, and score matching focuses on refining finer details. In deployment, we use α to control the ratio between the two loss functions, which is obtained by linearly mapping $T_{\rm max}$ to the interval [0,1].

3.3 GUIDANCE WITH NATURAL LANGUAGE PROMPTS

Leveraging the pre-trained diffusion model's knowledge of the relationship between textual and visual information, we introduce additional textual guidance to further improve image processing capabilities. Unlike implicit visual features from LQ images, textual prompts provide explicit and detailed descriptions, significantly aiding in our image enhancement. This is especially valuable for severely degraded images, where visual perception alone may be ambiguous. To enable the captioner to handle extremely low-quality images, we employ a pre-trained image restorer for coarse restoration. Compared to the model backbone, the restorer holds much fewer parameters and exerts minimal impact on inference speed. By incorporating proper textual prompts, we can set clear goals for the enhancement result and generate reasonable outcomes from chaotic LQ images. This approach also allows for creative and editable results, offering high controllability through human guidance, enhancing restoration performance and extending the framework's flexibility.

3.4 IMPLEMENTATION

We maintain a consistent framework structure across all tasks, employing the pre-trained diffusion model to initialize the student and teacher models. This approach exploit the rich pre-trained knowledge of image understanding and vision-language relationships acquired during the generation task. Specifically, for the generator G_{θ} and two score estimators, ϵ_{ψ} and ϵ_{ϕ} , we initialize them with identical weights from the pre-trained text-to-image diffusion model. To estimate the generated distribution, we unfreeze the parameters of the score estimator ϵ_{ϕ} . For the restorer, we employ the lightweight module in (Liang et al., 2021) following (Lin et al., 2023b) to perform a coarse restoration. To gather textual prompts, we utilize the multi-modal BLIP (Li et al., 2022a) as the image captioner, extracting semantic contents in the images. To enhance the diversity, we concatenate $x_{\rm LQ}$ with random noise z and use a convolution layer to align the channel dimension. To approximate the degradation conditions in BFR and BSR, we produce the synthetic data from HQ image by $x_{\rm LQ} = [(k*x_{\rm HQ})\downarrow_r + n]_{\rm JPEG}$, which consists of blur, noise, resize and JPEG compression.

4 EXPERIMENTS

4.1 EXPERIMENT SETUPS

Datasets. For blind face restoration (BFR), we utilize the Flickr-Faces-HQ (FFHQ) (Karras et al., 2019), which encompasses 70,000 high-resolution images. We resize them to 512×512 to match

Table 1: Quantitative comparisons for BFR on the synthetic and real-world datasets. We highlight the best and second best performance in **bold** and <u>underline</u>, respectively. We categorize the methods into conventional (up), diffusion-based (middle) and distilled (bottom). Our InstaRevive shows very competitive results compared with existing methods. We obtain remarkable image quality and identity consistency with the leading FID and PSNR scores. Our framework also exhibits much faster inference than the diffusion-based method.

Method	Synthetic Dataset CelebA				Wild Datasets LFW WIDER		FPS↑	
	PSNR↑	SSIM↑	LPIPS↓	FID↓	IDS↑	FID↓	FID↓	
GPEN (Yang et al., 2021)	21.3995	0.5742	0.4687	23.92	0.48	51.97	46.35	7.278
GCFSR (He et al., 2022)	21.8791	0.6072	0.4577	35.49	0.44	52.20	40.86	9.243
GFPGAN (Wang et al., 2021b)	21.6953	0.6060	0.4304	21.69	0.49	52.11	41.70	8.152
VQFR (Gu et al., 2022)	21.3014	0.6132	0.4116	20.30	0.48	49.88	37.87	3.837
RestoreFormer (Wang et al., 2022c)	21.0025	0.5283	0.4789	43.77	0.56	48.43	49.79	4.964
DMDNet (Li et al., 2022b)	21.6617	0.6000	0.4828	64.79	0.67	43.36	40.51	3.454
CodeFormer (Zhou et al., 2022)	22.1519	0.5948	0.4055	22.19	0.47	52.37	38.78	5.188
DifFace-100 (Yue & Loy, 2022)	22.1483	0.6057	0.4129	19.95	0.61	46.17	37.42	0.225
ResShift-4 (Yue et al., 2023)	21.6858	0.5829	0.4082	20.03	0.59	50.09	<u>37.21</u>	3.623
InstaRevive (Ours)	22.3259	0.6109	0.4025	19.78	0.65	38.73	35.29	7.967

the input scale of the diffusion model. For evaluation, we leverage the widely used CelebA-Test dataset (Liu et al., 2015), which consists of 3,000 synthetic HQ-LQ pairs. Additionally, to further validate the effectiveness on real-world data, we employ 2 wild face datasets, LFW-Test (Wang et al., 2021b) and WIDER-Test (Zhou et al., 2022) which contain face images with varying degrees of degradation. For blind image super-resolution, we train our framework using the large-scale ImageNet dataset (Deng et al., 2009) and evaluate on the RealSR (Cai et al., 2019) and RealSet65 (Yue et al., 2023). Specifically, RealSR contains 100 LQ images captured by two different cameras in diverse scenarios, while RealSet65 comprises 65 LQ images sourced from widely used datasets and the Internet. For face cartoonization, we create a stylized dataset using the iterative sampling of ControlNet (Zhang et al., 2023). This dataset includes 130,000 512 × 512 images based on FFHQ.

Training details. We unfreeze two models in our framework during training: the generator G_{θ} and the score estimator ϵ_{ϕ} for the generated distribution. Both models are optimized with a batch size of 32 and a learning rate of 1e-6 using two AdamW optimizers with a weight decay of 1e-2. We initialize the generator and two score estimators by replicating the denoising transformer blocks in (Chen et al., 2023a). For BFR and BSR, we employ the high-order degradation model in (Wang et al., 2021c), training for 25K and 35K steps with 4 Nvidia A800 GPUs, respectively. For face cartoonization, we finetune our pre-trained BFR model for an additional 10K steps. We set the KL term weight to 1.0 and the control factor to 1.5 for optimal performance.

Metrics. To evaluate our InstaRevive's performance on BFR, we calculate three traditional metrics, including PSNR, SSIM and LPIPS (Zhang et al., 2018b), on the CelebA-Test dataset. However, these metrics have their limitations in assessing visual quality as they often penalize high-frequence details in our generated images, *e.g.*, hair texture. Therefore, we also include the widely-used FID (Heusel et al., 2017) score to measure overall image quality. Additionally, we compute the identity similarity (IDS) using a pre-trained face perception network (Deng et al., 2019). For BSR, we leverage four non-reference metrics MANIQA (Yang et al., 2022), MUSIQ (Ke et al., 2021), CLIPIQA (Wang et al., 2023b) and NIQE to assess image quality. To demonstrate the efficiency of InstaRevive, we also compare the throughput (FPS) of our framework with other methods.

4.2 Main results

Blind face restoration. Blind face restoration necessitates a convincing mapping from LQ to the desired face image with high-quality details. We evaluate InstaRevive on both synthetic CelebA-Test (Liu et al., 2015), with in-the-wild LFW-Test (Wang et al., 2021b) and WIDER-Test (Zhou et al., 2022). Our comparative analysis involves recent state-of-the-art methods, including GPEN (Yang et al., 2021), GCFSR (He et al., 2022), GFPGAN (Wang et al., 2021b), VQFR (Gu et al., 2022), RestoreFormer (Wang et al., 2022c), DMDNet (Li et al., 2022b), CodeFormer (Zhou et al., 2022), DifFace (Yue & Loy, 2022) (100 steps) and ResShift (Yue et al., 2023) (4 steps). As depicted in Table 1, our InstaRevive achieves notable performance metrics, including 19.78 FID, 22.3258 PSNR




Figure 4: **Qualitative comparisons on the real-world faces.** Our method demonstrates impressive enhancement capabilities on real-world faces, producing high-fidelity and visually appealing faces. Compared to other methods, InstaRevive exhibits robustness when handling challenging cases. Table 2: **Quantitative comparisons for BSR on real-world datasets.** Our framework achieves high-quality enhancement and outperforms existing methods in various image quality metrics.

Type	Method	RealSet65				RealSR			
		MANIQA [†]	MUSIQ↑	NIQE↓	CLIPIQA↑	MANIQA [†]	MUSIQ↑	NIQE↓	CLIPIQA↑
GAN	RealSR-JPEG (Ji et al., 2020)	0.2923	50.537	4.8042	0.5280	0.1738	36.071	6.9528	0.3614
	RealESRGAN (Wang et al., 2021c)	0.3064	42.366	4.8909	0.3737	0.2037	29.034	7.7273	0.2363
	BSRGAN (Zhang et al., 2021)	0.3876	65.578	5.5852	0.6160	0.3705	63.584	4.6606	0.5434
	SwinIR-GAN (Liang et al., 2021)	0.2699	44.975	8.0458	0.4225	0.2727	43.219	7.7362	0.3637
Diffusion	StableSR (Wang et al., 2023c)	0.3643	59.670	4.8932	0.5633	0.3807	61.362	4.6778	0.5530
	GDP (Fei et al., 2023)	0.2757	55.874	6.8496	0.6339	0.2865	59.378	7.0729	0.6533
	ResShift-15 (Yue et al., 2023)	0.3958	61.330	5.9425	0.6537	0.3640	59.873	5.9820	0.5958
	LDM-15 (Rombach et al., 2022)	0.2760	47.600	6.2490	0.4203	0.2909	50.926	5.9172	0.3932
Distilled	SinSR (Wang et al., 2024)	0.4374	62.635	5.9675	0.7138	0.4015	59.278	6.2683	0.6638
	InstaRevive (Ours)	0.4571	65.849	4.1995	0.6755	0.4722	64.535	4.2781	0.6577

and 0.4025 LPIPS, outperforming other methods. We also obtain comparable SSIM and IDS and establish a higher upper bound of the diffusion-based methods. Furthermore, we achieve 38.73 FID on the LFW-Test, demonstrating high restoration quality for real-world images. We also attain competitive performance on WIDER-Test. Besides, our InstaRevive demonstrates rapid processing with a 7.967 FPS, significantly outpacing the diffusion-based methods. The qualitative results in Figure 4 further illustrate that our method effectively restores face images degraded by real-world conditions, consistently delivering visually appealing outcomes with single-step inference.

Blind image super-resolution. Blind image super-resolution involves general image prior and low-level structural knowledge. We evaluate our InstaRevive on RealSR (Cai et al., 2019) and RealSet65 (Yue et al., 2023), comparing it with cutting-edge methods, including GAN-based RealESR-GAN (Wang et al., 2021c), BSRGAN (Zhang et al., 2021), SwinIR-GAN (Liang et al., 2021), and diffusion-based GDP (Fei et al., 2023), ResShift (Yue et al., 2023), LDM (Rombach et al., 2022) and StableSR (Wang et al., 2023c). As shown in Table 2, our InstaRevive achieves outstanding image quality with the highest MANIQA, MUSIQ and NIQE on both datasets. Note that our one-step generator outperforms other methods that use iterative sampling by a significant margin on NIQE. Additionally, we attain competitive CLIPIQA scores compared with the most recent method employing diffusion distillation. We also provide qualitative comparison in Figure 5 with recent multi-step models like DiffBIR (Lin et al., 2023b). As illustrated, our generator produces high-quality enhancements and plausible details, despite utilizing only a single inference step, demonstrating an excellent balance between efficiency and performance. Further analysis of the model parameters and inference time is discussed in Section A.4. Moreover, on the synthetic ImageNet-Test dataset, our method achieves impressive PSNR and SSIM metrics, as reported in Table 4 in the appendix.

4.3 ANALYSIS

Effective distillation of diffusion priors. The major challenge in adapting diffusion distillation to image enhancement is converting the generative capacity into restoration power within a single-step model. To demonstrate our framework enables effective diffusion distillation, we perform direct distillation using only regression loss to supervise the generator's outputs. Results in Table 3 and Figure 6 indicate that this approach (w/o score) yields blurry outcomes with visible artifacts. In contrast, our score matching approach, by minimizing the KL divergence, updates the student model in a "softer" and more effective way, thereby reducing the distance between the HQ image and the



Figure 5: **Qualitative comparisons on real-world datasets.** Our InstaRevive delivers exceptional details with just one-step inference. The numbers following each method indicate the corresponding inference steps. More results and comparisons can be found in Figure. 9 and Figure. 10.



Figure 6: **Visual results of the ablations.** Our dynamic score matching and prompt guidance significantly enhance both image quality and controllability in the generated outputs.

current generated results. Unlike the one-to-one mapping, the KL divergence term allows for a range of plausible outcomes, imparting more detailed and comprehensive knowledge to the student model.

Dynamic control for accurate learning. To evaluate the dynamic noise and loss control strategy, we conducted an ablation study by removing it while keeping other hyper-parameters fixed. The results (w/o dynamic), presented in Table 3 and Figure 6, demonstrate that the dynamic control strategy greatly improves the quality of the generated images. Furthermore, the loss curves in Figure 7 indicate that this approach accelerates training and shortens convergence time significantly. This highlights the importance of maintaining the noise level within an appropriate range during the diffusion process and dynamically adjusting the loss weights. This dynamic control strategy is particularly well-suited for enhancement tasks, where the distributions of the generated and real images initially overlap, necessitating a focus on the noisy image not too far away from $\boldsymbol{x}_{\rm HQ}$, thus reducing the training difficulty and enhancing the model performance.

Additional guidance with textual prompts. Textual prompts offer clear and explicit guidance for the enhancement target. To evaluate their significance, we perform an ablation study using null textual input for training and evaluation. As shown in Table 3 and Figure 6, the absence of textual prompts (w/o prompt) results in a drop in performance, especially in more challenging scenarios. This suggests that textual prompts are crucial for the teacher model ϵ_{ψ} to generate the correct scores.

Limitations. Despite InstaRevive's promising results within a one-step paradigm, it may produce suboptimal results when encountering extreme degradation or complex content, as shown in Figure 19. How to utilize the generative power to address these challenges remains an area for future exploration.



Figure 7: **Loss curves of the ablations.** Our design promotes faster convergence.

Table 3: **Ablation studies.** We perform ablations on BFR and BSR to validate the effectiveness of InstaRevive's components. The results demonstrate that score matching leads to effective distillation and that dynamic control and textual prompts are beneficial for overall performance.

Method	FIL	D↓	MANIQA↑		
	CelebA	LFW	RealSet65	RealSR	
w/o score w/o dynamic w/o prompt	26.45 22.43 19.90	51.03 45.39 39.38	0.4085 0.4287 0.4374	0.4259 0.4463 0.4541	
InstaRevive (Ours)	19.78	38.73	0.4571	0.4722	



Figure 8: **Qualitative results on face cartoonization.** InstaRevive delivers high-quality results (Col.2 and 5). Furthermore, we can edit the details with textual prompts (Col.3, 4, 6 and 7), showcasing high controllability. More comparisons can be found in Figure 13.

4.4 EXTENSIONS

To showcase InstaRevive's versatility and controllability, we extend its application to the complex task of controllable face cartoonization. This task entails not only altering the global style of the images but also editing their detailed content based on the natural language prompts. After fine-tuning our framework on the stylized face dataset, InstaRevive learns to edit the style and the semantic regions from the pre-trained diffusion model and textual prompts. As illustrated in Figure 8, our generator produces high-quality results with remarkable controllability. These results also affirm InstaRevive's potential for broader applications in image editing and enhancement tasks. To ensure high *identity consistency* during image-to-image transitions, we utilize the IP-Adapter (Ye et al., 2023) as our teacher model. The details and results are presented in Section. A.5. We further explore more tasks including *low-light enhancement* and *face inpainting*, with findings detailed in Section. A.3.

5 Conclusion

We propose InstaRevive, a one-step image enhancement framework that excels in efficiency and effectiveness across various tasks. Empowered by the dynamic control strategy for score matching distillation and additional guidance with textual prompts, InstaRevive enables accurate computation of gradients for both HQ and generated data distributions, thereby significantly accelerating the training process while improving the result quality in only one-step inference. We also extend InstaRevive to face cartoonization, showcasing its strong generalization. We hope our attempt can inspire future work to further exploit diffusion priors for image enhancement.

Acknowledgment: This work was supported in part by the National Key Research and Development Program of China under Grant 2023YFB280690, and in part by the National Natural Science Foundation of China under Grant Grant 62125603, Grant 62321005, Grant 62336004 and Grant 62306031.

REFERENCES

- Tim Brooks, Aleksander Holynski, and Alexei A Efros. Instructpix2pix: Learning to follow image editing instructions. In *CVPR*, pp. 18392–18402, 2023.
- Jianrui Cai, Hui Zeng, Hongwei Yong, Zisheng Cao, and Lei Zhang. Toward real-world single image super-resolution: A new benchmark and a new model. In *ICCV*, pp. 3086–3095, 2019.
- Hanting Chen, Yunhe Wang, Tianyu Guo, Chang Xu, Yiping Deng, Zhenhua Liu, Siwei Ma, Chunjing Xu, Chao Xu, and Wen Gao. Pre-trained image processing transformer. In CVPR, pp. 12299–12310, 2021.
- Junsong Chen, YU Jincheng, GE Chongjian, Lewei Yao, Enze Xie, Zhongdao Wang, James Kwok, Ping Luo, Huchuan Lu, and Zhenguo Li. Pixart-alpha: Fast training of diffusion transformer for photorealistic text-to-image synthesis. In *ICLR*, 2023a.
- Xiangyu Chen, Xintao Wang, Jiantao Zhou, Yu Qiao, and Chao Dong. Activating more pixels in image super-resolution transformer. In *CVPR*, pp. 22367–22377, 2023b.
- Jia Deng, Wei Dong, Richard Socher, Li-Jia Li, Kai Li, and Li Fei-Fei. Imagenet: A large-scale hierarchical image database. In *CVPR*, pp. 248–255. Ieee, 2009.
- Jiankang Deng, Jia Guo, Niannan Xue, and Stefanos Zafeiriou. Arcface: Additive angular margin loss for deep face recognition. In *CVPR*, pp. 4690–4699, 2019.
- Chao Dong, Chen Change Loy, Kaiming He, and Xiaoou Tang. Learning a deep convolutional network for image super-resolution. In *ECCV*, pp. 184–199. Springer, 2014.
- Chao Dong, Chen Change Loy, Kaiming He, and Xiaoou Tang. Image super-resolution using deep convolutional networks. *TPAMI*, 38(2):295–307, 2015.
- Alexey Dosovitskiy, Lucas Beyer, Alexander Kolesnikov, Dirk Weissenborn, Xiaohua Zhai, Thomas Unterthiner, Mostafa Dehghani, Matthias Minderer, Georg Heigold, Sylvain Gelly, et al. An image is worth 16x16 words: Transformers for image recognition at scale. In *ICLR*, 2020.
- Ben Fei, Zhaoyang Lyu, Liang Pan, Junzhe Zhang, Weidong Yang, Tianyue Luo, Bo Zhang, and Bo Dai. Generative diffusion prior for unified image restoration and enhancement. In *CVPR*, pp. 9935–9946, 2023.
- Manuel Fritsche, Shuhang Gu, and Radu Timofte. Frequency separation for real-world super-resolution. In *ICCVW*, pp. 3599–3608. IEEE, 2019.
- Xueyang Fu, Jiabin Huang, Delu Zeng, Yue Huang, Xinghao Ding, and John Paisley. Removing rain from single images via a deep detail network. In *CVPR*, pp. 3855–3863, 2017.
- Ian Goodfellow, Jean Pouget-Abadie, Mehdi Mirza, Bing Xu, David Warde-Farley, Sherjil Ozair, Aaron Courville, and Yoshua Bengio. Generative adversarial nets. *NeurIPS*, 27, 2014.
- Jinjin Gu, Hannan Lu, Wangmeng Zuo, and Chao Dong. Blind super-resolution with iterative kernel correction. In *CVPR*, pp. 1604–1613, 2019.
- Yuchao Gu, Xintao Wang, Liangbin Xie, Chao Dong, Gen Li, Ying Shan, and Ming-Ming Cheng. Vqfr: Blind face restoration with vector-quantized dictionary and parallel decoder. In *ECCV*, pp. 126–143. Springer, 2022.
- Jingwen He, Wu Shi, Kai Chen, Lean Fu, and Chao Dong. Gcfsr: a generative and controllable face super resolution method without facial and gan priors. In *CVPR*, pp. 1889–1898, 2022.
- Martin Heusel, Hubert Ramsauer, Thomas Unterthiner, Bernhard Nessler, and Sepp Hochreiter. Gans trained by a two time-scale update rule converge to a local nash equilibrium. *NeurIPS*, 30, 2017.
- Jonathan Ho, Ajay Jain, and Pieter Abbeel. Denoising diffusion probabilistic models. *NeurIPS*, 33: 6840–6851, 2020.

- Edward J Hu, Yelong Shen, Phillip Wallis, Zeyuan Allen-Zhu, Yuanzhi Li, Shean Wang, Lu Wang, and Weizhu Chen. Lora: Low-rank adaptation of large language models. arXiv preprint arXiv:2106.09685, 2021.
- Tao Huang, Yuan Zhang, Mingkai Zheng, Shan You, Fei Wang, Chen Qian, and Chang Xu. Knowledge diffusion for distillation. *NeurIPS*, 36, 2023.
- Yan Huang, Shang Li, Liang Wang, Tieniu Tan, et al. Unfolding the alternating optimization for blind super resolution. *NeurIPS*, 33:5632–5643, 2020.
- Xiaozhong Ji, Yun Cao, Ying Tai, Chengjie Wang, Jilin Li, and Feiyue Huang. Real-world super-resolution via kernel estimation and noise injection. In *CVPRW*, June 2020.
- Tero Karras, Samuli Laine, and Timo Aila. A style-based generator architecture for generative adversarial networks. In *CVPR*, pp. 4401–4410, 2019.
- Bahjat Kawar, Michael Elad, Stefano Ermon, and Jiaming Song. Denoising diffusion restoration models. *NeurIPS*, 35:23593–23606, 2022.
- Junjie Ke, Qifei Wang, Yilin Wang, Peyman Milanfar, and Feng Yang. Musiq: Multi-scale image quality transformer. In *ICCV*, pp. 5148–5157, 2021.
- Gihyun Kwon and Jong Chul Ye. Clipstyler: Image style transfer with a single text condition. In *CVPR*, pp. 18062–18071, 2022.
- Junnan Li, Dongxu Li, Caiming Xiong, and Steven Hoi. Blip: Bootstrapping language-image pretraining for unified vision-language understanding and generation. In *ICML*, pp. 12888–12900. PMLR, 2022a.
- Xiaoming Li, Shiguang Zhang, Shangchen Zhou, Lei Zhang, and Wangmeng Zuo. Learning dual memory dictionaries for blind face restoration. *TPAMI*, 45(5):5904–5917, 2022b.
- Jingyun Liang, Jiezhang Cao, Guolei Sun, Kai Zhang, Luc Van Gool, and Radu Timofte. Swinir: Image restoration using swin transformer. In *ICCV*, pp. 1833–1844, 2021.
- Chen-Hsuan Lin, Jun Gao, Luming Tang, Towaki Takikawa, Xiaohui Zeng, Xun Huang, Karsten Kreis, Sanja Fidler, Ming-Yu Liu, and Tsung-Yi Lin. Magic3d: High-resolution text-to-3d content creation. In *CVPR*, pp. 300–309, 2023a.
- Xinqi Lin, Jingwen He, Ziyan Chen, Zhaoyang Lyu, Ben Fei, Bo Dai, Wanli Ouyang, Yu Qiao, and Chao Dong. Diffbir: Towards blind image restoration with generative diffusion prior. *arXiv* preprint arXiv:2308.15070, 2023b.
- Xingchao Liu, Chengyue Gong, et al. Flow straight and fast: Learning to generate and transfer data with rectified flow. In *ICLR*, 2022.
- Xingchao Liu, Xiwen Zhang, Jianzhu Ma, Jian Peng, et al. Instaflow: One step is enough for high-quality diffusion-based text-to-image generation. In *ICLR*, 2023.
- Ze Liu, Yutong Lin, Yue Cao, Han Hu, Yixuan Wei, Zheng Zhang, Stephen Lin, and Baining Guo. Swin transformer: Hierarchical vision transformer using shifted windows. In *ICCV*, pp. 10012–10022, 2021.
- Ziwei Liu, Ping Luo, Xiaogang Wang, and Xiaoou Tang. Deep learning face attributes in the wild. In *ICCV*, pp. 3730–3738, 2015.
- Cheng Lu, Yuhao Zhou, Fan Bao, Jianfei Chen, Chongxuan Li, and Jun Zhu. Dpm-solver: A fast ode solver for diffusion probabilistic model sampling in around 10 steps. *NeurIPS*, 35:5775–5787, 2022a.
- Cheng Lu, Yuhao Zhou, Fan Bao, Jianfei Chen, Chongxuan Li, and Jun Zhu. Dpm-solver++: Fast solver for guided sampling of diffusion probabilistic models. *arXiv preprint arXiv:2211.01095*, 2022b.

- Eric Luhman and Troy Luhman. Knowledge distillation in iterative generative models for improved sampling speed. *arXiv preprint arXiv:2101.02388*, 2021.
- Calvin Luo. Understanding diffusion models: A unified perspective. *arXiv preprint arXiv:2208.11970*, 2022.
- Simian Luo, Yiqin Tan, Longbo Huang, Jian Li, and Hang Zhao. Latent consistency models: Synthesizing high-resolution images with few-step inference. *arXiv preprint arXiv:2310.04378*, 2023.
- Chenlin Meng, Yutong He, Yang Song, Jiaming Song, Jiajun Wu, Jun-Yan Zhu, and Stefano Ermon. Sdedit: Guided image synthesis and editing with stochastic differential equations. In *ICLR*, 2021.
- Chenlin Meng, Robin Rombach, Ruiqi Gao, Diederik Kingma, Stefano Ermon, Jonathan Ho, and Tim Salimans. On distillation of guided diffusion models. In *CVPR*, pp. 14297–14306, 2023.
- Thuan Hoang Nguyen and Anh Tran. Swiftbrush: One-step text-to-image diffusion model with variational score distillation. CVPR, 2024.
- Ben Poole, Ajay Jain, Jonathan T Barron, and Ben Mildenhall. Dreamfusion: Text-to-3d using 2d diffusion. In *ICLR*, 2022.
- Robin Rombach, Andreas Blattmann, Dominik Lorenz, Patrick Esser, and Björn Ommer. High-resolution image synthesis with latent diffusion models. In *CVPR*, pp. 10684–10695, 2022.
- Tim Salimans and Jonathan Ho. Progressive distillation for fast sampling of diffusion models. In *ICLR*, 2022.
- Yang Song and Stefano Ermon. Generative modeling by estimating gradients of the data distribution. *NeurIPS*, 32, 2019.
- Yang Song, Jascha Sohl-Dickstein, Diederik P Kingma, Abhishek Kumar, Stefano Ermon, and Ben Poole. Score-based generative modeling through stochastic differential equations. In *ICLR*, 2020.
- Yang Song, Prafulla Dhariwal, Mark Chen, and Ilya Sutskever. Consistency models. In *ICML*, pp. 32211–32252. PMLR, 2023.
- Haochen Wang, Xiaodan Du, Jiahao Li, Raymond A Yeh, and Greg Shakhnarovich. Score jacobian chaining: Lifting pretrained 2d diffusion models for 3d generation. In *CVPR*, pp. 12619–12629, 2023a.
- Jianyi Wang, Kelvin CK Chan, and Chen Change Loy. Exploring clip for assessing the look and feel of images. In *AAAI*, volume 37, pp. 2555–2563, 2023b.
- Jianyi Wang, Zongsheng Yue, Shangchen Zhou, Kelvin CK Chan, and Chen Change Loy. Exploiting diffusion prior for real-world image super-resolution. In *arXiv preprint arXiv:2305.07015*, 2023c.
- Longguang Wang, Yingqian Wang, Xiaoyu Dong, Qingyu Xu, Jungang Yang, Wei An, and Yulan Guo. Unsupervised degradation representation learning for blind super-resolution. In *CVPR*, pp. 10581–10590, 2021a.
- Xintao Wang, Yu Li, Honglun Zhang, and Ying Shan. Towards real-world blind face restoration with generative facial prior. In *CVPR*, pp. 9168–9178, 2021b.
- Xintao Wang, Liangbin Xie, Chao Dong, and Ying Shan. Real-esrgan: Training real-world blind super-resolution with pure synthetic data. In *ICCV*, pp. 1905–1914, 2021c.
- Yinhuai Wang, Jiwen Yu, and Jian Zhang. Zero-shot image restoration using denoising diffusion null-space model. In *ICLR*, 2022a.
- Yufei Wang, Wenhan Yang, Xinyuan Chen, Yaohui Wang, Lanqing Guo, Lap-Pui Chau, Ziwei Liu, Yu Qiao, Alex C Kot, and Bihan Wen. Sinsr: Diffusion-based image super-resolution in a single step. *CVPR*, 2024.

- Zhendong Wang, Xiaodong Cun, Jianmin Bao, Wengang Zhou, Jianzhuang Liu, and Houqiang Li. Uformer: A general u-shaped transformer for image restoration. In *CVPR*, pp. 17683–17693, 2022b.
- Zhengyi Wang, Cheng Lu, Yikai Wang, Fan Bao, Chongxuan Li, Hang Su, and Jun Zhu. Prolificdreamer: High-fidelity and diverse text-to-3d generation with variational score distillation. In *NeurIPS*, 2023d.
- Zhouxia Wang, Jiawei Zhang, Runjian Chen, Wenping Wang, and Ping Luo. Restoreformer: High-quality blind face restoration from undegraded key-value pairs. In *CVPR*, pp. 17512–17521, 2022c.
- Chen Wei, Wenjing Wang, Wenhan Yang, and Jiaying Liu. Deep retinex decomposition for low-light enhancement. *arXiv preprint arXiv:1808.04560*, 2018.
- Rongyuan Wu, Lingchen Sun, Zhiyuan Ma, and Lei Zhang. One-step effective diffusion network for real-world image super-resolution. *NeurIPS*, 2024.
- Rui Xie, Ying Tai, Kai Zhang, Zhenyu Zhang, Jun Zhou, and Jian Yang. Addsr: Accelerating diffusion-based blind super-resolution with adversarial diffusion distillation. *arXiv preprint arXiv:2404.01717*, 2024.
- Serin Yang, Hyunmin Hwang, and Jong Chul Ye. Zero-shot contrastive loss for text-guided diffusion image style transfer. In *ICCV*, pp. 22873–22882, 2023.
- Sidi Yang, Tianhe Wu, Shuwei Shi, Shanshan Lao, Yuan Gong, Mingdeng Cao, Jiahao Wang, and Yujiu Yang. Maniqa: Multi-dimension attention network for no-reference image quality assessment. In *CVPR*, pp. 1191–1200, 2022.
- Tao Yang, Peiran Ren, Xuansong Xie, and Lei Zhang. Gan prior embedded network for blind face restoration in the wild. In *CVPR*, pp. 672–681, 2021.
- Wenhan Yang, Robby T Tan, Jiashi Feng, Jiaying Liu, Zongming Guo, and Shuicheng Yan. Deep joint rain detection and removal from a single image. In *CVPR*, pp. 1357–1366, 2017.
- Wenhan Yang, Robby T Tan, Jiashi Feng, Zongming Guo, Shuicheng Yan, and Jiaying Liu. Joint rain detection and removal from a single image with contextualized deep networks. *TPAMI*, 42(6): 1377–1393, 2019.
- Hu Ye, Jun Zhang, Sibo Liu, Xiao Han, and Wei Yang. Ip-adapter: Text compatible image prompt adapter for text-to-image diffusion models. *arXiv preprint arXiv:2308.06721*, 2023.
- Tianwei Yin, Michaël Gharbi, Richard Zhang, Eli Shechtman, Fredo Durand, William T Freeman, and Taesung Park. One-step diffusion with distribution matching distillation. *arXiv* preprint arXiv:2311.18828, 2023.
- Fanghua Yu, Jinjin Gu, Zheyuan Li, Jinfan Hu, Xiangtao Kong, Xintao Wang, Jingwen He, Yu Qiao, and Chao Dong. Scaling up to excellence: Practicing model scaling for photo-realistic image restoration in the wild. CVPR, 2024.
- Fisher Yu, Haofeng Chen, Xin Wang, Wenqi Xian, Yingying Chen, Fangchen Liu, Vashisht Madhavan, and Trevor Darrell. Bdd100k: A diverse driving dataset for heterogeneous multitask learning. In *CVPR*, pp. 2636–2645, 2020.
- Yuan Yuan, Siyuan Liu, Jiawei Zhang, Yongbing Zhang, Chao Dong, and Liang Lin. Unsupervised image super-resolution using cycle-in-cycle generative adversarial networks. In *CVPRW*, pp. 701–710, 2018.
- Zongsheng Yue and Chen Change Loy. Difface: Blind face restoration with diffused error contraction. *arXiv preprint arXiv*:2212.06512, 2022.
- Zongsheng Yue, Jianyi Wang, and Chen Change Loy. Resshift: Efficient diffusion model for image super-resolution by residual shifting. *NeurIPS*, 36, 2023.

- Syed Waqas Zamir, Aditya Arora, Salman Khan, Munawar Hayat, Fahad Shahbaz Khan, and Ming-Hsuan Yang. Restormer: Efficient transformer for high-resolution image restoration. In *CVPR*, pp. 5728–5739, 2022.
- Kai Zhang, Wangmeng Zuo, Yunjin Chen, Deyu Meng, and Lei Zhang. Beyond a gaussian denoiser: Residual learning of deep cnn for image denoising. *TIP*, 26(7):3142–3155, 2017.
- Kai Zhang, Wangmeng Zuo, and Lei Zhang. Learning a single convolutional super-resolution network for multiple degradations. In *CVPR*, pp. 3262–3271, 2018a.
- Kai Zhang, Jingyun Liang, Luc Van Gool, and Radu Timofte. Designing a practical degradation model for deep blind image super-resolution. In *ICCV*, pp. 4791–4800, 2021.
- Lvmin Zhang, Anyi Rao, and Maneesh Agrawala. Adding conditional control to text-to-image diffusion models. In *ICCV*, pp. 3836–3847, 2023.
- Richard Zhang, Phillip Isola, Alexei A Efros, Eli Shechtman, and Oliver Wang. The unreasonable effectiveness of deep features as a perceptual metric. In *CVPR*, pp. 586–595, 2018b.
- Wenliang Zhao, Lujia Bai, Yongming Rao, Jie Zhou, and Jiwen Lu. Unipc: A unified predictor-corrector framework for fast sampling of diffusion models. *NeurIPS*, 36, 2023.
- Shangchen Zhou, Kelvin Chan, Chongyi Li, and Chen Change Loy. Towards robust blind face restoration with codebook lookup transformer. *NeurIPS*, 35:30599–30611, 2022.
- Yixuan Zhu, Wenliang Zhao, Ao Li, Yansong Tang, Jie Zhou, and Jiwen Lu. Flowie: Efficient image enhancement via rectified flow. In *Proceedings of the IEEE/CVF Conference on Computer Vision* and Pattern Recognition, pp. 13–22, 2024.



Figure 9: More qualitative results on real-world images with larger resolution. InstaRevive excels at enhancing real-world images with high resolutions, such as 2K. This figure contrasts the input (left) with InstaRevive's output (right), highlighting its impressive visual performance.

A APPENDIX

A.1 MORE QUALITATIVE RESULTS

We extend our framework to accommodate higher-resolution images with diverse aspect ratios. As illustrated in Figure 9, we provide more qualitative results on larger-scale images, demonstrating our model's ability to manage high-resolution images and restore pixel-level details. For further




Figure 10: **More qualitative comparisons on real-world datasets.** InstaRevive demonstrates high-performance blind image super-resolution on real-world images, consistently producing clear and detailed results with only a single inference step.

evaluation, we compare our method with recent state-of-the-art approaches, including OSEDiff (Wu et al., 2024) and SUPIR (Yu et al., 2024), in Figure 12. The results reveal that our framework delivers highly competitive performance. Moreover, we showcase more comparisons on the BSR task in Figure 10, highlighting InstaRevive's versatility in enhancing styles ranging from comic images to real photos. We also provide more qualitative results of BFR tasks in Figure 11. Our InstaRevive successfully restores real-world images with challenging degradations, demonstrating the efficacy and robustness of our framework. For face cartoonization, we compare our InstaRevive with current diffusion-based methods like SDEdit (Meng et al., 2021) (40 steps) and InstuctPix2Pix (Brooks et al., 2023) (100 steps). As shown in Figure 13, our framework yields visually appealing outcomes with finer details. Note that our framework only requires one step for inference.

A.2 QUANTITATIVE RESULT ON SYNTHETIC DATASET

To further assess the consistency of results in the BSR task, we conduct evaluations on the synthetic ImageNet-Test dataset, as proposed in ResShift (Yue et al., 2023). This dataset comprises 3,000 images randomly selected from the ImageNet validation set based on the widely-used degradation model. The results, presented in Table 4, indicate that our method achieves highly competitive consistency metrics, such as PSNR and SSIM. Additionally, we report the performance of SwinIR-GAN (Liang et al., 2021), which serves as the restorer in our framework. The results reveal that the restorer struggles to handle complex degradation scenarios, resulting in subpar performance.




Figure 11: **More qualitative comparisons on the real-world faces.** Our method performs plausible enhancement on real-world faces, producing high-fidelity and visually satisfactory faces. Compared to other methods, InstaRevive enjoys robustness in front of challenging cases.



Figure 12: **Qualitative comparisons with recent methods.** We present visual comparisons with additional methods, demonstrating that our model consistently delivers satisfactory results.

This highlights the strength of the generator in our framework, further validating its effectiveness in addressing challenging degradations.

Table 4: **Quantitative comparison on ImageNet-Test.** Our InstaRevive demonstrates strong performance across various consistency metrics.

Method	PSNR↑	SSIM ↑	LPIPS ↓
BSRGAN (Zhang et al., 2021)	24.42	0.659	0.259
SwinIR-GAN (Liang et al., 2021)	23.97	0.667	0.239
ResShift (Yue et al., 2023)	24.90	0.673	0.228
SinSR (Wang et al., 2024)	24.56	0.657	0.221
InstaRevive (Ours)	25.77	0.721	0.232

A.3 MORE EXTENDED TASKS

Our framework is versatile and not specifically designed for any single task. To demonstrate its broader applicability, we extend our experiments to include (1) face inpainting, (2) low-light image enhancement, (3) denoising, (4) deblurring, (5) image-to-image transition, (6) deraining. We also compare part of our performance with GDP (Fei et al., 2023). Notably, our generator performs one-step inference while GDP requires 1,000 steps for sampling.

Face inpainting. For face inpainting, we employ the script from GPEN (Yang et al., 2021) to draw irregular polyline masks on face images as our inputs and fine-tune our BFR model for 10K iteration. During inference, we resize the mask to the latent map's shape and use it to maintain the visible area on the inputs. As shown in Figure 14, our InstaRevive successfully reconstructs the challenging cases and seamlessly completes them with coherent content.

Low-light image enhancement. For low-light image enhancement, we fine-tune the BSR model with 10K iterations using the LoL dataset (Wei et al., 2018). Our results, shown in Figure 14, demonstrate




Figure 13: **More qualitative comparisons on face cartoonization.** Our InstaRevive produces high-quality results compared with other diffusion-based methods, underscoring its exceptional generalization capability for various enhancement tasks.




Figure 14: **Face inpainting and low-light enhancement of** *InstaRevive*. Our framework demonstrates the capability to produce satisfactory results across a range of challenging tasks.

promising outcomes with less noise compared to GDP. These findings illustrate that our method can effectively generalize to these additional challenges.

Denoising. To evaluate the denoising capabilities of our approach, we focus on addressing salt-and-pepper noise, a common artifact arising during imaging or data transmission. Our one-step generator is trained over 8K iterations using randomly generated salt-and-pepper noise with probabilities varying between 0.02 and 0.1. As illustrated in Row 1 of Figure 15, the proposed method effectively removes this noise while preserving the fidelity of the input content.

Deblurring. The trained BSR model is inherently capable of performing deblurring tasks, as it leverages the degradation model from Real-ESRGAN Wang et al. (2021c), which incorporates a variety of blur types. As demonstrated in Row 2 of Figure 15, our proposed InstaRevive effectively restores clarity to blurred images, delivering sharper details and well-defined edges.

Image-to-image transition. Beyond face cartoonization, a more complex challenge lies in transitioning between real-world image domains. To investigate this, we utilize the BDD100k dataset Yu et al. (2020) for training, specifically focusing on the "day-to-night" transition. Our generator is trained for 10K iterations to achieve this task. As shown in Figure 15, the proposed model generates visually realistic and temporally consistent night-time images from daytime inputs.

Deraining. For training, we employ the RainTrainH Yang et al. (2017), RainTrainL Yang et al. (2017), and Rain12600 Fu et al. (2017) datasets, and evaluate our framework on the Rain-100L dataset Yang et al. (2019). As illustrated in Figure 15, our approach effectively eliminates rainy regions, producing clean and visually appealing results.

A.4 PARAMETERS AND INFERENCE TIME

As noted in our limitations, our one-step generator cannot surpass larger models employing multi-step inference. However, it achieves a favorable balance between efficiency and performance. To provide a clear comparison of model parameters and inference time (evaluated on an Nvidia 3090 GPU), we




Figure 15: More extended tasks of *InstaRevive*. Our framework demonstrates strong performance across more tasks, including denoising, deblurring, image-to-image transitions, and deraining.

present Table 5, which includes state-of-the-art methods on RealSet65. Additionally, we fine-tune a generator based on the denoising U-Net from Stable Diffusion 2.1 and include its results for reference. As demonstrated in Table 5, our DiT-based generator achieves image quality comparable to SUPIR (Yu et al., 2024) and DiffBIR (Lin et al., 2023b), while maintaining the inference speed advantages of one-step methods. The U-Net variant also delivers competitive results, although it exhibits a minor decrease in efficiency compared to the DiT-based model. Furthermore, our method achieves comparable performance to OSEDiff (Wu et al., 2024), which incorporates additional tuning of the VAE encoder within the diffusion model.

Table 5: **Comparison on parameter and inference time.** Our generator strikes an effective balance between computational efficiency and performance.

Method	Params.	Inference Time (s)	MANIQA [†]	MUSIQ↑
ResShift-15 (Yue et al., 2023)	121M	1.13	0.3958	61.33
SinSR-1 (Wang et al., 2024)	119 M	0.12	0.4374	62.64
OSEDiff-1 (Wu et al., 2024)	866M	0.18	0.4573	65.68
SUPIR-50 (Yu et al., 2024)	3.86B	14.88	0.4735	66.79
DiffBIR-50 (Lin et al., 2023b)	1.22B	10.27	0.4612	66.24
InstaRevive-1 (U-Net) InstaRevive-1 (DiT)	865M 611M	0.18 0.14	0.4547 0.4571	65.48 65.85

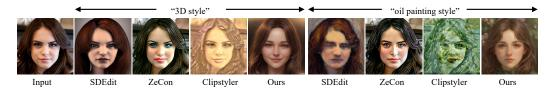


Figure 16: Qualitative comparison with style transfer methods. Please zoom in for the best view.



Figure 17: **Image-to-image transition with identity consistency.** The generated image maintains a similar identity to that of the input image.

A.5 IMAGE-TO-IMAGE TRANSITION WITH IDENTITY CONSISTENCY

In tasks like image cartoonization, maintaining the source image's identity is not essential. However, in many other applications, such as face swapping and style transfer, identity consistency is crucial. Compared with style transfer methods like Clipstyler (Kwon & Ye, 2022) and ZeCon (Yang et al., 2023), our face cartoonization model falls behind in identity similarity, as shown in Figure 16. To address this, we can utilize a teacher model equipped with identity-preservation capabilities. This enables our generator to learn image-to-image transitions while retaining identity. In our experiment, we employed the IP-Adapter (Ye et al., 2023), a diffusion-based model with an image prompt adapter, as our teacher model ϵ_{ϕ} . After training with InstaRevive's framework, our generator demonstrated a proficient capacity for identity preservation, as illustrated in Figure 17.

A.6 ABOUT DIVERSITY AND CONSISTENCY

Consistency is our primary concern in the BFR and BSR tasks. We employ a regression loss to ensure consistency and prevent unnecessary hallucinations during training. However, it is important to stress that, as discussed in works like BSRGAN (Zhang et al., 2021), these tasks are inherently ill-posed. The degradation processes in real-world scenarios are often complex and unknown, leading to irreversible damage to images. This allows various plausible results from the low-quality input. It's notable that the allowance for multiple results does not necessarily cause inconsistency as long as they align with the input. To demonstrate the diversity of the output, we provide visual results in Figure 18, showing five diverse outputs from different initial noises. These outputs include various shapes of the hat and slight differences in face identity, but all share consistency with the input.

A.7 FAILURE CASES

InstaRevive encounters challenges when dealing with extremely challenging scenarios. As illustrated in Figure 19, our model faces difficulties with severely blurred inputs (left half) and images containing intensive objects and complex content (right half). Compared to GAN-based methods like BSRGAN (Zhang et al., 2021) which introduce many artifacts and blur, InstaRevive generates cleaner images. However, the final results may still exhibit unrealistic regions due to the challenging scenarios. Recently, some multi-step methods like SUPIR (Yu et al., 2024) attempt to handle these limitations with large-scale models that generate finer details but at the cost of significant computational resources and extended inference times. Despite these advancements, they also fall short in completely resolving these issues, sometimes leading to artificial and unrealistic regions.



Figure 18: **Diversity of** *InstaRevive*. Our framework can produce a range of results based on different initial noise inputs. While all outcomes are plausible, they exhibit slight variations in detail.



Figure 19: **Failure cases.** Our framework may give unsatisfactory results when confronted with severe degradation or complex content.

A.8 THEORY OF DYNAMIC SCORE MATCHING

A.8.1 Details about score matching distillation

We start by expanding the KL divergence term $D_{KL}(q_0||p_0)$ as:

$$D_{\mathrm{KL}}(q_0||p_0) = \mathbb{E}_{\boldsymbol{x} \sim q_0} \left(\log \left(\frac{q_0(\boldsymbol{x}|\boldsymbol{y})}{p_0(\boldsymbol{x}|\boldsymbol{y})} \right) \right) = \mathbb{E}_{\substack{\boldsymbol{x}_{\mathrm{LQ}} \sim \mathcal{X} \\ \boldsymbol{x} = G_{\theta}(\boldsymbol{x}_{\mathrm{LQ}}, \boldsymbol{y})}} \left(-\left(\log p_0(\boldsymbol{x}|\boldsymbol{y}) - \log q_0(\boldsymbol{x}|\boldsymbol{y}) \right) \right), \quad (8)$$

where \mathcal{X} is the LQ image dataset. To find the optimal point, we calculate the gradient as follows:

$$\nabla_{\theta} D_{\text{KL}} = \mathbb{E}_{\substack{\boldsymbol{x}_{\text{LQ}} \sim \mathcal{X} \\ \boldsymbol{x} = G_{\theta}(\boldsymbol{x}_{\text{LQ}}, \boldsymbol{y})}} \left[-\left(\nabla_{\boldsymbol{x}} \log p_0(\boldsymbol{x}|\boldsymbol{y}) - \nabla_{\boldsymbol{x}} \log q_0(\boldsymbol{x}|\boldsymbol{y})\right) \frac{\partial G_{\theta}(\boldsymbol{x}_{\text{LQ}}, \boldsymbol{y})}{\partial \theta} \right], \tag{9}$$

where we denote the first two gradient terms $\nabla_{\boldsymbol{x}} \log p_0(\boldsymbol{x}|\boldsymbol{y})$ and $\nabla_{\boldsymbol{x}} \log q_0(\boldsymbol{x}|\boldsymbol{y})$ as the scores of HQ images and generated images, respectively. These scores, akin to gradients of data density, suggest the use of diffusion models for computation. Ideally, the above optimization will match the distributions of HQ images and generated results. However, the score can easily diverge when the probability term is small—specifically, $p_0(\boldsymbol{x}|\boldsymbol{y})$ vanishes when \boldsymbol{x} is far away from HQ images. Another issue is that the score estimator, the diffusion model, performs best with noisy images obtained through the diffusion process. Score-SDE (Song & Ermon, 2019; Song et al., 2020) introduces a method that diffuses the original distributions with varying scales of noise indexed by t and optimizes a series of KL divergences between these diffused distributions, $D_{\mathrm{KL}}(q_t||p_t)$.

Assuming that the characteristic functions of distribution q_0 and p_0 are $\phi_{q_0}(s)$ and $\phi_{p_0}(s)$. The diffusion process satisfying that $\boldsymbol{x}_t = \alpha_t \boldsymbol{x} + \sigma_t \boldsymbol{\epsilon}$, where $\boldsymbol{\epsilon} \sim \mathcal{N}(0, \boldsymbol{I})$. Considering the property of characteristic function, we obtain that:

$$\phi_{p_t}(s) = \phi_{p_0}(\alpha_t s)\phi_{\epsilon}(\sigma_t s) = \exp(-\frac{\sigma_t^2 s^2}{2})\phi_{p_0}(\alpha_t s)$$
(10)

In the same way, we can get $\phi_{q_t}(s) = \exp(-\frac{\sigma_t^2 s^2}{2})\phi_{q_0}(\alpha_t s)$. Therefore, we conclude that

$$D_{\mathrm{KL}}(q_t||p_t) = 0 \Leftrightarrow q_t = p_t \Leftrightarrow \phi_{q_t} = \phi_{p_t} \Leftrightarrow \phi_{q_0} = \phi_{p_0} \Leftrightarrow q_0 = p_0 \tag{11}$$

For each t, $D_{\mathrm{KL}}(q_t||p_t)$ and $D_{\mathrm{KL}}(q_0||p_0)$ reach their minimum values simultaneously. So it is equivalent to minimize $D_{KL}(q_t||p_t)$. Similar to Equation equation 9, the gradient of this KL divergence is:

$$\nabla_{\theta} D_{\text{KL}} = \mathbb{E}_{t, \boldsymbol{\epsilon}, \boldsymbol{x}_{\text{LQ}}} \left[- \left(\nabla_{\boldsymbol{x}_t} \log p_t(\boldsymbol{x}_t | \boldsymbol{y}) - \nabla_{\boldsymbol{x}_t} \log q_t(\boldsymbol{x}_t | \boldsymbol{y}) \right) \frac{\partial G_{\theta}(\boldsymbol{x}_{\text{LQ}}, \boldsymbol{y})}{\partial \theta} \right]$$
(12)

Additionally, we adopt the same time-dependent scalar weight $\omega(t)$ for better training dynamics. We utilize a pre-trained diffusion model ϵ_{ϕ} to estimate $\nabla_{\boldsymbol{x}_t} \log q_t(\boldsymbol{x}_t|\boldsymbol{y})$ and train another diffusion model ϵ_{ψ} to predict $\nabla_{\boldsymbol{x}_t} \log p_t(\boldsymbol{x}_t|\boldsymbol{y})$. Therefore, the total gradient of the KL divergence becomes:

$$\nabla_{\theta} D_{\mathrm{KL}} = \mathbb{E}_{t, \boldsymbol{\epsilon}, \boldsymbol{x}_{\mathrm{LQ}}} \left[\omega(t) \sigma_t \left(\boldsymbol{\epsilon}_{\psi}(\boldsymbol{x}_t | \boldsymbol{y}) - \boldsymbol{\epsilon}_{\phi}(\boldsymbol{x}_t | \boldsymbol{y}) \right) \frac{\partial G_{\theta}(\boldsymbol{x}_{\mathrm{LQ}}, \boldsymbol{y})}{\partial \theta} \right], \tag{13}$$

A.8.2 Details about dynamic noise control

Predicted noise ϵ_{ψ} , **pseudo-GT** \hat{x}_0 and score s_{ψ} . We first clarify the relationship between these three important predicted targets in diffusion models. As detailed in (Luo, 2022), we actually have $\hat{x}_0 = (x_t - \sigma_t \epsilon_{\psi})/\alpha_t$, and $s_{\psi} = -\epsilon_{\psi}/\sigma_t$. Furthermore, we have:

$$\|\boldsymbol{s}_{\psi}(\boldsymbol{x}_{t}, t, \boldsymbol{y}) - \nabla_{\boldsymbol{x}_{t}} \log p(\boldsymbol{x}_{t}|\boldsymbol{y})\|_{2}^{2} = \frac{1}{\sigma_{t}^{2}} \|\boldsymbol{\epsilon}_{\psi} - \boldsymbol{\epsilon}_{0}\|_{2}^{2} = \frac{\sqrt{\alpha_{t} \alpha_{t-1}^{3}}}{\sigma_{t}^{4}} \|\hat{\boldsymbol{x}}_{0}(\boldsymbol{x}_{t}, t) - \boldsymbol{x}_{0}\|_{2}^{2}$$
(14)

Where x_0 is GT, and ϵ_0 is the GT noise. Therefore, we conclude that the accuracy of predicted noise ϵ_{ψ} , pseudo-GT \hat{x}_0 and score s_{ψ} is consistent, allowing us to determine the accuracy of the other two based on the accuracy of any one of them.

The motivation and rationale for controlling T_{max} . As figured out in 2, the estimates of gradients for real data distribution could be inaccurate or overly smoothed when x_t is far away from x_{HQ} , so we hope to limit their mean distance. Considering the diffusion process that $x_t = \alpha_t x + \sigma_t \epsilon$, $\epsilon \sim \mathcal{N}(0, I)$ and using triangle inequality, we obtain that

$$\mathbb{E}_{t} \| \boldsymbol{x}_{t} - \boldsymbol{x}_{HQ} \|_{2} \leq \mathbb{E}_{t} \| \boldsymbol{x}_{t} - \boldsymbol{x} \|_{2} + \| \boldsymbol{x}_{HQ} - \boldsymbol{x} \|_{2}
= \mathbb{E}_{t} \| (\alpha_{t} - 1) \boldsymbol{x} + \sigma_{t} \boldsymbol{\epsilon} \|_{2} + \| \boldsymbol{x}_{HQ} - \boldsymbol{x} \|_{2}
\leq |\alpha_{t} - 1| \| \boldsymbol{x} \|_{2} + \sigma_{t} \mathbb{E}_{t} \| \boldsymbol{\epsilon} \|_{2} + \| \boldsymbol{x}_{HQ} - \boldsymbol{x} \|_{2}$$
(15)

Given that $\|\boldsymbol{x}\|_2$, $\mathbb{E}_t\|\boldsymbol{\epsilon}\|_2$, $\|\boldsymbol{x}_{\mathrm{HQ}}-\boldsymbol{x}\|_2$ are all constants, the upper bound of $\mathbb{E}_t\|\boldsymbol{x}_t-\boldsymbol{x}_{\mathrm{HQ}}\|_2$ is indeed controlled by noise schedule α_t , σ_t . When t=0, $\alpha_t=1$ and $\sigma_t=0$. As t increases, α_t approaches 0, while σ_t tends to 1. Therefore, the upper bound of $\mathbb{E}_t\|\boldsymbol{x}_t-\boldsymbol{x}_{\mathrm{HQ}}\|_2$ will monotonically increase with t. By utilizing a limited T_{max} , we can reduce the expected distance between \boldsymbol{x}_t and $\boldsymbol{x}_{\mathrm{HQ}}$, thus ensuring better score estimates.

A.9 More implementation details

Datasets. For BFR, we use FFHQ (CC BY-NC-SA 4.0) (Karras et al., 2019) for training, which contains 70,000 face images in 1024×1024 resolution. For evaluation, we utilize synthetic dataset CelebA (custom, research-only, non-commercial) (Liu et al., 2015) with 3,000 HQ-LQ pairs. We also employ LFW-Test (custom, research-only) (Wang et al., 2021b) and WIDER-Test (custom, research-only) (Zhou et al., 2022) for in-the-wild evaluation. For BSR task, we use large-scale ImageNet (custom, research, non-commercial) (Deng et al., 2009) for training, and we leverage RealSR (repository link) (Cai et al., 2019) and RealSet65 (NTU S-Lab License 1.0) (Yue et al., 2023) as benchmarks.

Training details. The training process is efficient with our dynamic score matching strategy, which focuses on refining detailed content in LQ images. To train this framework, we utilize 4 Nvidia A800 GPUs with approximately 2.5 days. As demonstrated in Section. 3, we concurrently update the parameters of the generator G_{θ} and the score estimator ϵ_{ϕ} . To achieve this, we adopt a two-stage training pipeline. Firstly, we calculate the regression loss and the KL divergence using the generated result x. For the regression loss, we employ the Learned Perceptual Image Patch Similarity (LPIPS) (Zhang et al., 2018b) for better quality. The KL divergence is backpropagated as equation 5. Following this, we update the score estimator ϵ_{ϕ} to align the generated distribution q_0 . We detach x and compute the diffusion loss according to equation 2. This step ensures that ϵ_{ϕ} accurately learns

the distribution of the generated images and provides precise scores. Note that we use two optimizers for these two models, respectively. In our framework, we mainly manipulate images in a latent space established by a trained VQGAN, which comprises an encoder $\mathcal E$ and a decoder $\mathcal D$, facilitating seamless conversion between pixel space and latent space. To compute the LPIPS, we need to convert the latent codes to pixel space with the decoder $\mathcal D$.

A.10 CODE

We have included the complete source code for our method in the ./code folder. This folder contains all the necessary files and instructions to reproduce our experiments with the InstaRevive framework.