

Hyper-parameter Tuning for Fair Classification without Sensitive Attribute Access

Anonymous authors

Paper under double-blind review

Abstract

Fair machine learning methods seek to train models that balance model performance across demographic subgroups defined over sensitive attributes like race and gender. Although sensitive attributes are typically assumed to be known during training, they may not be available in practice due to privacy and other logistical concerns. Recent work has sought to train fair models without sensitive attributes on training data. However, these methods need extensive hyper-parameter tuning to achieve good results, and hence assume that sensitive attributes are known on validation data. However, this assumption too might not be practical. Here, we propose Antigone, a framework to train fair classifiers without access to sensitive attributes on either training or validation data. Instead, we generate pseudo sensitive attributes on the validation data by training a ERM model and using the classifier’s incorrectly (correctly) classified examples as proxies for disadvantaged (advantaged) groups. Since fairness metrics like demographic parity, equal opportunity and subgroup accuracy can be estimated to within a proportionality constant even with noisy sensitive attribute information, we show theoretically and empirically that these proxy labels can be used to maximize fairness under average accuracy constraints. Key to our results is a principled approach to select the hyper-parameters of the ERM model in a completely unsupervised fashion (meaning without access to ground truth sensitive attributes) that minimizes the gap between fairness estimated using noisy versus ground-truth sensitive labels. We demonstrate that Antigone outperforms existing methods on CelebA, Waterbirds, and UCI datasets.

1 Introduction

Despite their success on a range of real-world tasks, prior work (Hovy & Søgaard, 2015; Oren et al., 2019; Hashimoto et al., 2018a) has found that state-of-the-art deep neural networks exhibit unintended biases towards specific subgroups, for instance towards disadvantaged subgroups or because of tendency to learn spurious correlations and simplicity bias, especially harming disadvantaged groups. Seminal work by Buolamwini & Gebu (2018) demonstrated, for instance, that commercial face recognition systems had lower accuracy on darker-skinned women than other groups. A body of work has sought to design fair machine learning algorithms that account for a model’s performance on a per-group basis (Prost et al., 2019; Liu et al., 2021; Sohoni et al., 2020).

Prior work typically assumes that attributes, *e.g.* gender and race, on which we seek to train fair models are available on training and validation data (Sagawa* et al., 2020; Prost et al., 2019). We will refer to these as *sensitive attributes* (SA). However, recent work (Veale & Binns, 2017; Holstein et al., 2019) has highlighted many real-world settings in which SA may not be available. For example, data subjects may abstain from providing sensitive information for privacy reasons or to evade future discrimination (Markos et al., 2017). Attributes on which the model discriminates might not be known or available during training and only identified post-deployment (Citron & Pasquale, 2014; Pasquale, 2015). For instance, recent work shows that fair NLP models trained on western datasets discriminate based on last names when re-contextualized to geo-cultural settings like India (Bhatt et al., 2022). Similarly, reports suggest that Nikon’s face detection models repeatedly identify Asian faces as blinking, a bias that was only identified retrospectively (Leslie, 2020). Unfortunately, by this point, at least some harm is already incurred.

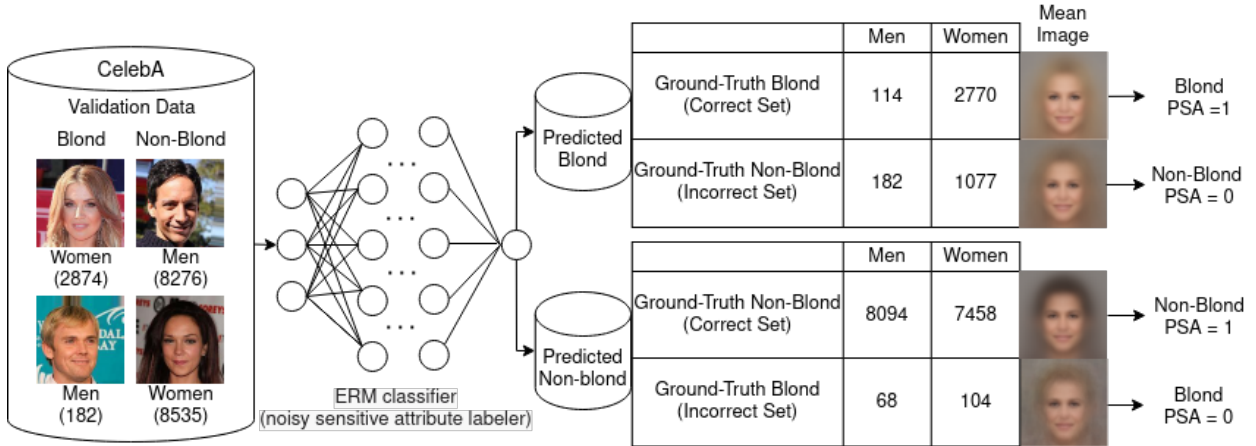


Figure 1: Antigone on CelebA dataset with hair color as target label and gender as (unknown) sensitive attribute. Blond men are discriminated against. Correspondingly, the mean image of the Blond class incorrect set (row 4) has more male features than that of its correct set (row 1), reflecting this bias. Similarly, a bias against non-blond women is also reflected. $PSA = 0$ corresponds to disadvantaged groups, and $PSA = 1$ corresponds to advantaged groups.

Recent work has therefore sought to train fair classifiers *without* SA on the training set (Liu et al., 2021; Creager et al., 2021; Nam et al., 2020; Hashimoto et al., 2018a). At their core, these methods first identify advantaged and disadvantaged groups within the training dataset; i.e., subgroups with high and low accuracy, respectively. Then, they deploy various training strategies to boost performance on disadvantaged groups. However, these methods are *highly* sensitive to the choice of hyperparameters, and can actually *hurt* fairness compared to baseline empirical risk minimization (ERM) without proper hyperparameter tuning (Liu et al., 2021). Hence, with the exception of GEORGE (Sohoni et al., 2020) and ARL (Lahoti et al., 2020), prior work has assumed access to SA on the validation data. However, in practical settings, SA may not be available for the same reasons they are unavailable on training data.

In this paper, we propose Antigone, a principled approach that enables hyperparameter tuning for fairness without access to SA on training *and* validation data. Antigone enables effective hyperparameter tuning of methods like JTT (that currently assume ground-truth SAs on validation data) and improves fairness when GEORGE’s and ARL’s own hyperparameter tuning methods are replaced with Antigone. Antigone works for fairness metrics including demographic parity, equal opportunity and worst sub-group accuracy.

Antigone starts with a baseline ERM model trained to predict target labels (note these target labels are known and different from SAs). Subgroups advantaged by the baseline ERM model will be over-represented in the set of correctly classified inputs; similarly, disadvantaged subgroups are over-represented in the set of incorrectly classified inputs. Hence, Antigone uses the ERM model’s correctly and incorrectly classified validation data as proxies for advantaged and disadvantaged subgroups, respectively. We refer to these as pseudo-sensitive attributes (PSA). Note that PSA labels are *noisy*; some inputs from the advantaged subgroups will be incorrectly classified, and vice-versa. Can they still be used for hyperparameter tuning? Prior work shows that under certain theoretical assumptions on label noise, called the mutually corrupted (MC) noise model, fairness measured on PSA is proportional to ground-truth fairness (Lamy et al., 2019). Thus, PSA labels on validation data can still be used to compare different models for fairness, and consequently for hyperparameter tuning.

However, this sets up a new problem: how do we tune the hyperparameters of the ERM model itself to maximize the accuracy (or minimize the noise) of our PSA? We *cannot* directly measure PSA accuracy or noise since we do not have any ground-truth SA labels. Here, we show formally that under the MC noise model, minimizing noise is equivalent to maximizing the Euclidean distance between the mean (EDM) images in the correct and incorrect classes. Since the EDM *can* be directly measured, we train a family of ERM models with different hyper-parameters and pick the model with the largest EDM on the validation dataset.

The PSAs obtained are then used to tune hyperparameters for fairness schemes like JTT, GEORGE and ARL.

For more intuition, consider the example in Figure 1 on the CelebA dataset. The target label is hair color, and the (unknown) SA is gender. The baseline ERM model discriminates against blond men. The correct set for the ground-truth blond class has only 4% blond men while the incorrect set has 65% blond men. This is also reflected in the mean images for these two classes: the correct set for the ground-truth blond individuals has more female features while the incorrect set has more male features. As noted above, Antigone picks an ERM model with the largest distance between these mean images so as to maximize PSA label accuracy.

We evaluate Antigone in conjunction with three state-of-art methods, JTT (Liu et al., 2021), GEORGE (Sohoni et al., 2020) and ARL (Lahoti et al., 2020), on binary SA using demographic parity, equal opportunity, and worst subgroup accuracy as fairness metrics across the CelebA, Waterbirds and Adult datasets. Empirically, we find that: (1) Antigone produces more accurate PSA labels on validation data compared to GEORGE’s unsupervised clustering approach (Table 1); (2) used with JTT, Antigone comes close to matching the fairness of JTT tuned with ground-truth SA (Table 2); and (3) improves the fairness of both GEORGE and ARL when Antigone’s PSA labels are used instead of their own hyperparameter tuning methods (Table 3, Table 4). Specifically, the worst-group accuracy increases by 4.2% and 8.6% on the CelebA and Waterbirds datasets for GEORGE, respectively, and by up to 11.6% on the Adult dataset for ARL. Ablation and sensitivity studies demonstrate the effectiveness of Antigone’s EDM metric versus alternatives (Table 1) and shed light on discrepancies between the ideal MC assumptions and its use in practice (Appendix Table 9). Overall, our key contributions are:

- We propose Antigone (subsection 2.2), a new method for the often overlooked problem of hyperparameter tuning for fair classification in setting where sensitive attributes are unavailable on both training and validation data. Antigone generates PSA labels on validation data using the correctly and incorrectly classified examples of an ERM model as proxies for advantaged and disadvantaged subgroups.
- We propose an unsupervised approach to tune Antigone’s own hyperparameters (specifically, those of its ERM model) by maximizing the Euclidean distance between the mean (EDM) images of the correctly and incorrectly classified sets. We theoretically justify this choice under the MC noise model, proving that maximizing EDM minimizes PSA label noise in an idealized setting (subsection 2.3). Empirically, we show that gap between our practical implementation and the idealized MC noise model is small.
- Experimentally, we find that Antigone based hyperparameter tuning boosts fairness for three state-of-art methods, JTT, GEORGE and ARL (section 3), even surpassing their own hyperparameter tuning techniques. Antigone also generates more accurate PSA labels compared to GEORGE’s unsupervised clustering approach (section 4).

2 Proposed Methodology

We now describe Antigone, starting with the problem formulation (Section 2.1) followed by a description of the Antigone algorithm (Section 2.2).

2.1 Problem Setup

Consider a data distribution over set $\mathcal{D} = \mathcal{X} \times \mathcal{A} \times \mathcal{Y}$, the product of input data (\mathcal{X}), sensitive attributes (\mathcal{A}) and target labels (\mathcal{Y}) triplets. We are given a training set $D^{tr} = \{x_i^{tr}, a_i^{tr}, y_i^{tr}\}_{i=1}^{N^{tr}}$ with N^{tr} training samples, and a validation set $D^{val} = \{x_i^{val}, a_i^{val}, y_i^{val}\}_{i=1}^{N^{val}}$ with N^{val} validation samples. We will assume binary sensitive attributes ($\mathcal{A} \in \{0, 1\}$) and target labels ($\mathcal{Y} \in \{0, 1\}$).

We seek to train a machine learning model, say a deep neural network (DNN), which can be represented as a parameterized function $f_\theta : \mathcal{X} \rightarrow \mathcal{Y} \in \{0, 1\}$, where $\theta \in \Theta$ are the trainable parameters, e.g., DNN weights and biases. Standard fairness unaware empirical risk minimization (ERM) optimizes over trainable

parameters θ to minimize average binary cross-entropy loss on D^{tr} . Optimized model parameters θ^* are obtained by invoking a training algorithm, for instance stochastic gradient descent (SGD), on the training dataset and model, i.e., $\theta^{*,\gamma} = \mathcal{M}^{ERM}(D^{tr}, f_\theta, \gamma)$, where $\gamma \in \Gamma$ are hyper-parameters of the training algorithm including learning rate, training epochs etc. Hyper-parameters are tuned by evaluating models $f_{\theta^{*,\gamma}}$ for all $\gamma \in \Gamma$ on D^{val} and picking the best model. More sophisticated algorithms like Bayesian optimization can also be used. Next, we review three commonly used fairness metrics that we account for in this paper.

Demographic parity (DP): DP requires the model’s outcomes to be independent of sensitive attribute. In practice, we seek to minimize the demographic parity gap:

$$\Delta_\theta^{DP} = \mathbb{P}[f_\theta(X) = 1|A = 1] - \mathbb{P}[f_\theta(X) = 1|A = 0] \quad (1)$$

Equal opportunity (EO): EO aims to equalize only the model’s true positive rates across sensitive attributes. In practice, we seek to minimize

$$\Delta_\theta^{EO} = \mathbb{P}[f_\theta(X) = 1|A = 1, Y = 1] - \mathbb{P}[f_\theta(X) = 1|A = 0, Y = 1] \quad (2)$$

Worst-group accuracy (WGA): WGA seeks to maximize the minimum accuracy over all sub-groups (over sensitive attributes and target labels). That is, we seek to maximize:

$$WGA_\theta = \min_{a \in \{0,1\}, y \in \{0,1\}} \mathbb{P}[f_\theta(x) = y|A = a, Y = y] \quad (3)$$

In all three settings, we seek to train models that optimize fairness under a constraint on average *target label accuracy*, i.e., accuracy in predicting the target label. For example, for equal opportunity, we seek $\theta^* = \arg \min_{\theta \in \Theta} \Delta_\theta^{EO}$ such that $\mathbb{P}[f_\theta(x) = Y] \in [Acc_{lower}^{thr}, Acc_{upper}^{thr})$, where Acc_{lower}^{thr} and Acc_{upper}^{thr} are user-specified lower and upper bounds on target label accuracies, respectively.

2.2 Antigone Algorithm

We now describe the Antigone algorithm which consists of three main steps. In step 1, we train multiple ERM models that each provide pseudo sensitive attribute (PSA) labels on validation data. In step 2, we use the proposed EDM metric to pick a single ERM model from step 1 with the most accurate PSA labels. Finally, in step 3, we use the PSA labelled validation set from step 2 to tune the hyper-parameters of methods like JTT that train fair classifiers without SA labels on training data.

Step 1: Generating PSA labels on validation set. In step 1, we use the training dataset and standard ERM training to obtain a set of classifiers, $\theta^{*,\gamma} = \mathcal{M}^{ERM}(D^{tr}, f_\theta, \gamma)$, each corresponding to a different value of training hyper-parameters $\gamma \in \Gamma$. As we discuss in Section 2.1, these include learning rate, weight decay and number of training epochs. Each classifier, which predicts the target label for a given input, generates a validation set with PSA labels as follows:

$$D_{PSA}^{val,\gamma} = \{x_i^{val}, a_i^{val,\gamma}, y_i^{val}\}_{i=1}^{N^{val}} \quad \forall \gamma \in \Gamma, \text{ where} \quad (4)$$

$$a_i^{val,\gamma} = \begin{cases} 1, & \text{if } f_{\theta^{*,\gamma}}(x_i^{val}) = y_i^{val} \\ 0, & \text{otherwise.} \end{cases} \quad (5)$$

where $a_i^{val,\gamma}$ now refers to PSA labels. In the next step, we search over the set Γ to find hyperparameters $\gamma \in \Gamma$ that maximize PSA accuracy.

Step 2: Picking the most accurate PSA labeller. From Step 1, let the correct set be $X_{A=1,PSA}^{val,\gamma} = \{x_i^{val} : a_i^{val,\gamma} = 1\}$ and the incorrect set be $X_{A=0,PSA}^{val,\gamma} = \{x_i^{val} : a_i^{val,\gamma} = 0\}$. We define Euclidean distance between the means (EDM) of these sets as:

$$EDM^\gamma = \|\mu(X_{A=1,PSA}^{val,\gamma}) - \mu(X_{A=0,PSA}^{val,\gamma})\|_2, \quad (6)$$

where $\mu(\cdot)$ represents the empirical mean of a dataset. Antigone picks γ^* that maximizes EDM, i.e., $\gamma^* = \arg \max_{\gamma \in \Gamma} EDM^\gamma$. We justify this choice in two ways. Intuitively, PSA labels on validation data distinguish between advantaged and disadvantaged classes, e.g., placing blond men and blond women in different groups as in Figure 1, resulting in larger differences in the mean images of the two groups. Formally, we show the optimality of this strategy under the MC noise model in Subsection 2.3.

Step 3: Training a fair model. Step 2 yields $D_{\text{PSA}}^{\text{val}, \gamma^*}$, a validation dataset with (estimated) pseudo sensitive attribute labels. We can provide $D_{\text{PSA}}^{\text{val}, \gamma^*}$ as an input to any method that trains fair models without access to SA on training data, but requires a validation set with SA labels to tune its own hyper-parameters. In our experimental results, we use $D_{\text{PSA}}^{\text{val}, \gamma^*}$ to tune the hyper-parameters of JTT (Liu et al., 2021), GEORGE (Sohoni et al., 2020) and ARL (Lahoti et al., 2020).

2.3 Analyzing Antigone under Ideal MC Noise

Prior theoretical work (Lamy et al., 2019) has studied the impact of noisy sensitive attribute labels on fairness under the “mutually contaminated” (MC) noise model (Scott et al., 2013). Here, it is assumed that we have access to PSA labels, $X_{A=0, \text{PSA}} \in \mathcal{X}$ and $X_{A=1, \text{PSA}} \in \mathcal{X}$, corresponding to disadvantaged (PSA = 0) and advantaged (PSA = 1) groups, respectively, that are contaminated (or, noisy) versions of their corresponding ground-truth SA labels, $X_{A=0} \in \mathcal{X}$ and $X_{A=1} \in \mathcal{X}$:

$$X_{A=1, \text{PSA}} = (1 - \alpha)X_{A=1} + \alpha X_{A=0} \text{ and } X_{A=0, \text{PSA}} = \beta X_{A=1} + (1 - \beta)X_{A=0} \quad (7)$$

where α and β are noise parameters. With some abuse of terminology for conciseness, Equation 7 says that fraction α of the pseudo advantaged group, $X_{A=1, \text{PSA}}$, is contaminated with data from the disadvantaged group, and fraction β of the pseudo disadvantaged group, $X_{A=0, \text{PSA}}$, is contaminated with data from the advantaged group. We construct $D_{A=0, \text{PSA}}$ by appending input instances in $X_{A=0, \text{PSA}}$ with their corresponding PSA labels (i.e., $a_i = 0$) and target labels, respectively. We do the same for $D_{A=1, \text{PSA}}$. The noise can also be target dependent, in which case we use α_i and β_i as noise parameters for label i . Under this model, Lamy et al. (2019) show the following result:

Proposition 2.1. (Lamy et al., 2019) *Under the ideal MC noise model in Equation 7, DP and EO gaps measured on the noisy datasets are proportional to the true DP and EO gaps. Mathematically:*

$$\Delta^{DP}(D_{A=0, \text{PSA}} \cup D_{A=1, \text{PSA}}) = (1 - \alpha - \beta)\Delta^{DP}(D_{A=0} \cup D_{A=1}), \text{ and} \quad (8)$$

$$\Delta^{EO}(D_{A=0, \text{PSA}} \cup D_{A=1, \text{PSA}}) = (1 - \alpha_1 - \beta_1)\Delta^{EO}(D_{A=0} \cup D_{A=1}). \quad (9)$$

Equation 8 and Equation 9 show that under the ideal MC noise model, the DP and EO gaps can be minimized using PSA labels instead of ground-truth SA labels, although asymptotically with infinite validation data samples. In practice, we seek to minimize the total noise $\alpha + \beta$, or equivalently maximize the proportionality constant $1 - \alpha - \beta$ to obtain the most reliable fairness estimates. We show that this can be done by maximizing EDM.

Lemma 2.2. *Assume $X_{A=0, \text{PSA}}$ and $X_{A=1, \text{PSA}}$ correspond to the input data of noisy datasets in the ideal MC model. Then, maximizing the EDM between $X_{A=0, \text{PSA}}$ and $X_{A=1, \text{PSA}}$, i.e., $\|\mu(X_{A=0, \text{PSA}}) - \mu(X_{A=1, \text{PSA}})\|_2$ maximizes $1 - \alpha - \beta$.*

Proof. From Equation 7, we can see that $\|\mu(X_{A=0, \text{PSA}}) - \mu(X_{A=1, \text{PSA}})\|_2 = (1 - \alpha - \beta)^2 \|\mu(X_{A=0}) - \mu(X_{A=1})\|_2$. Here $\|\mu(X_{A=0}) - \mu(X_{A=1})\|_2$ is the EDM between the ground truth advantaged and disadvantaged data and is therefore a constant. Hence, maximizing EDM between $X_{A=0, \text{PSA}}$ and $X_{A=1, \text{PSA}}$ maximizes $1 - \alpha - \beta$. \square

Remark 2.3. The MC noise model assumes *independent* label noise. However, when using ERM classifiers to generate PSAs, this noise can be instance dependent. Although we use the simplified MC noise model to inform our practical implementation, we do not claim that Antigone inherits the MC model’s theoretical guarantees. In Table 9, we do show empirically that the gap between fairness achieved with Antigone and under ideal MC noise is small.

3 Experimental Setup

3.1 Baseline Methods

We evaluate Antigone with state-of-the-art fairness methods that work without SA on training data: JTT (Liu et al., 2021), GEORGE Sohoni et al. (2020) and ARL Lahoti et al. (2020). GEORGE and ARL additionally do not require SA on validation data. Below, we describe these baselines.

JTT: JTT operates in two stages. In the first stage, a biased model is trained using T epochs of standard ERM training to identify the incorrectly classified training examples. In the second stage, the misclassified examples are upsampled λ times, and the model is trained again to completion with standard ERM. The hyperparameters of stage 1 and stage 2 classifiers, including early stopping epoch T , learning rate and weight decay for stage 1 and upsampling factor λ for stage 2, are jointly tuned using a validation dataset with ground-truth SA labels. We refer to this as the **Ground-Truth + JTT** baseline.

GEORGE: GEORGE is a competing approach to Antigone in that it does not assume access to SA on either training or validation data. GEORGE operates in two stages: In stage 1, an ERM model is trained until completion on the ground-truth target labels. The activation in the penultimate layer of the ERM model are clustered into k clusters to generate PSA labels on both the training and validation datasets. In Stage 2, these PSA are used to train a Group DRO model Sagawa* et al. (2020) and tune its early stopping hyper-parameter.

ARL: Adversarially Reweighted Learning (ARL) seeks to improve the worst-group performance without access to SA on either training or validation datasets. ARL framework considers a mini-max game between a learner and adversary. The goal of the learner is to output fair predictions by minimizing the weighted cross entropy classification loss function. Whereas, the adversary maximizes the weighted cross entropy loss so as to identify high loss training data points and upweight them during the training of the learner. Since ARL does not assume access to SA on validation set, it tries to maximize the target label accuracy by performing a grid search over the joint hyper-parameter space of both learner and adversary.

3.2 Antigone + Baseline

Antigone+JTT: Here, we replace the ground-truth SA in the validation dataset with PSA obtained from Antigone and use it to tune JTT’s hyper-parameters.

Antigone+GEORGE: For a fair comparison with GEORGE, we replace its stage 1 with Antigone, and use the resulting validation PSA labels to tune the hyper-parameters of GEORGE’s stage 2.

Antigone+ARL: Instead of tuning the target label accuracy on the validation set, we use Antigone’s validation PSA labels to tune the hyper-parameters of ARL. We also tune the hyper-parameters of ARL with ground-truth SA labels and refer to it as **Ground-Truth+ARL**.

3.3 Datasets and Parameter Settings

We empirically evaluate Antigone on the CelebA and Waterbirds datasets, which allow for a direct comparison with related work (Liu et al., 2021; Sohoni et al., 2020). We also evaluate Antigone on UCI Adult Dataset, a tabular dataset commonly used in the fairness literature to directly compare with ARL Lahoti et al. (2020) (see Appendix A) for more details.

CelebA Dataset: CelebA (Liu et al., 2015) is an image dataset, consisting of 202,599 celebrity face images annotated with 40 attributes including gender, hair colour, age, smiling, etc. The task is to predict hair color, which is either blond $Y = 1$ or non-blond $Y = 0$ and the sensitive attribute is gender $A = \{\text{Men}, \text{Women}\}$. In all our experiments using CelebA dataset, we fine-tune a pre-trained ResNet50 architecture for a total of 50 epochs using SGD optimizer and a batch size of 128. We tune JTT over the same hyper-parameters as in their paper: three pairs of learning rates and weight decays,

$(1e-04, 1e-04), (1e-04, 1e-02), (1e-05, 1e-01)$ for both stages, and over ten early stopping points up to $T = 50$ and $\lambda \in \{20, 50, 100\}$ for stage 2. For Antigone, we explore over the same learning rate and weight decay values, as well as early stopping at any of the 50 training epochs. We report results for DP, EO and WGA fairness metrics. In each case, we seek to optimize fairness while constraining average target label accuracy to ranges $\{[90, 91), [91, 92), [92, 93), [93, 94), [94, 95)\}$.

Waterbirds Dataset: Waterbirds is a synthetically generated dataset, containing 11,788 images of water and land birds overlaid on top of either water or land backgrounds (Sagawa* et al., 2020). The task is to predict the bird type, which is either a waterbird $Y = 1$ or a landbird $Y = 0$ and the sensitive attribute is the background $A = \{\text{Water background}, \text{Land background}\}$. In all our experiments using Waterbirds dataset, we fine-trained ResNet50 architecture for a total of 300 epoch using the SGD optimizer and a batch size of 64. We tune JTT over the same hyper-parameters as in their paper: three pairs of learning rates and weight decays, $(1e-03, 1e-04), (1e-04, 1e-01), (1e-05, 1.0)$ for both stages, and over 14 early stopping points up to $T = 300$ and $\lambda \in \{20, 50, 100\}$ for stage 2. For Antigone, we explore over the same learning rate and weight decay values, as well as early stopping points at any of the 300 training epochs. In each case, we seek to optimize fairness while constraining average accuracy to ranges $\{[94, 94.5), [94.5, 95), [95, 95.5), [95.5, 96), [96, 96.5)\}$.

In case of GEORGE, for both CelebA and Waterbirds datasets, we use the same architecture and early stopping stage 2 hyper-parameters ($T = 50$ for CelebA and $T = 300$ for Waterbirds) reported in their paper. For Antigone+GEORGE, we replace GEORGE’s stage 1 with the Antigone model, which is identified by searching over the same hyperparameter space as in Antigone+JTT.

4 Experimental Results

Accuracy of Antigone’s PSA labels: Antigone seeks to generate accurate PSA labels on validation data, referred to as *pseudo label accuracy*, based on the EDM criterion (Lemma 2.2). In Figure 2, we empirically validate Lemma 2.2 by plotting EDM and noise parameters α_1 (contamination in advantaged group), β_1 (contamination in disadvantaged group) and $1 - \alpha_1 - \beta_1$ (proportionality constant between true and estimated fairness) on Waterbirds dataset (similar plot for CelebA dataset is in Appendix Figure 3(b)). From the figure, we observe that in both cases the EDM metric indeed captures the trend in $1 - \alpha_1 - \beta_1$, enabling early stopping at an epoch that minimizes contamination. The best early stopping points based on EDM and oracular knowledge of $1 - \alpha_1 - \beta_1$ are shown in a blue dot and star, respectively, and are very close.

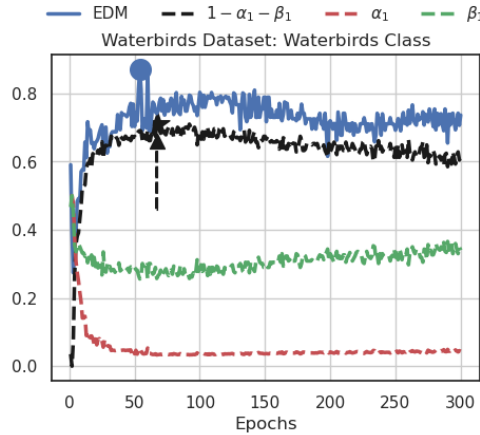


Figure 2: Euclidean Distance between Means (EDM) and noise parameters (α_1, β_1 and $1 - \alpha_1 - \beta_1$) for the positive target class of Waterbirds dataset. Blue dot indicates the model picked by Antigone, while black star indicates the model that maximizes $1 - \alpha_1 - \beta_1$.

In Table 1 we compare Antigone’s PSA labels’ F1 Score to GEORGE with the baseline $k = 5$ and with $k = 2$ clusters on CelebA and Waterbirds. We find that Antigone outperforms GEORGE on all but one sub-group in CelebA, and all Waterbirds. Table 1 also reports results on a version of Antigone that uses standard ERM training instead of EDM (Antigone (w/o EDM)). We find that Antigone provides higher pseudo-label accuracy compared to this baseline. Appendix Table 5 shows precision and recall of Antigone’s PSA labels and reaches the same conclusion. We also study the impact of varying the fraction of disadvantaged group individuals from 5%, 20%, 35%, 50% in the CelebA dataset (see Appendix Table 6). As the dataset gets more balanced, the models themselves are more fairer, and PSA label accuracy reduces (as expected). Nonetheless, disadvantaged group individuals are over-represented in incorrect sets for up to 35% imbalance.

Table 1: F1 scores and *pseudo label accuracies* (Ps. Acc.) We mark the best performance in bold. BM (blond men), BW (blond women), NBW (non-blond women) and NBM (non-blond men) for CelebA; WL (waterbirds landbkgd), WW (waterbirds waterbkgd), LW (landbirds waterbkgd) and LL (landbirds landbkgd) for Waterbirds.

| | Antigone (w/o EDM) | GEORGE | GEORGE ($k = 2$) | Antigone (w/ EDM) |
|------------------------|-----------------------|-----------------|---------------------------------|----------------------------------|
| CelebA (F1 Scores) | | | | |
| BM | 0.28 \pm 0.01 | 0.13 \pm 0.02 | 0.12 \pm 0.01 | 0.35\pm 0.04 |
| BW | 0.95 \pm 0.01 | 0.43 \pm 0.04 | 0.51 \pm 0.02 | 0.96\pm 0.00 |
| NBW | 0.22 \pm 0.02 | 0.42 \pm 0.01 | 0.6\pm 0.01 | 0.22 \pm 0.01 |
| NBM | 0.67 \pm 0.01 | 0.4 \pm 0.02 | 0.31 \pm 0.01 | 0.68\pm 0.01 |
| Ps. Acc. | 0.59 \pm 0.01 | 0.33 \pm 0.01 | 0.48 \pm 0.00 | 0.60\pm 0.00 |
| Waterbirds (F1 Scores) | | | | |
| WL | 0.41 \pm 0.02 | 0.43 \pm 0.02 | 0.52 \pm 0.01 | 0.76\pm 0.03 |
| WW | 0.72 \pm 0.00 | 0.36 \pm 0.02 | 0.43 \pm 0.02 | 0.83\pm 0.01 |
| LW | 0.58 \pm 0.02 | 0.44 \pm 0.03 | 0.55 \pm 0.03 | 0.78\pm 0.04 |
| LL | 0.76 \pm 0.01 | 0.34 \pm 0.02 | 0.55 \pm 0.03 | 0.84\pm 0.02 |
| Ps. Acc. | 0.68 \pm 0.01 | 0.30 \pm 0.02 | 0.53 \pm 0.03 | 0.81\pm 0.02 |

Antigone+JTT: In Table 2, we compare the test target label accuracy and fairness achieved by Antigone with JTT (Antigone+JTT) vs. JTT using ground-truth SA (Ground-Truth+JTT). On DP and EO, Antigone+JTT is very close to Ground-Truth+JTT in terms of both target label accuracy and fairness, and substantially improves on standard ERM. Antigone+JTT improves WGA from 38.7% for standard ERM to 68.1% at the expense of 3% target label accuracy drop. Ground-Truth+JTT improves WGA further up to 78.6% but with a 4.4% target label accuracy drop. Waterbirds (Appendix Table 7) and UCI Adult (Appendix Table 8) have the same trends.

Comparison with GEORGE: As already noted in Table 1, Antigone’s PSA labels are more accurate and have higher F1 scores than GEORGE’s. In Table 3, Antigone+GEORGE shows marked improvements over GEORGE in both WGA (8.6% higher) and target label accuracy on Waterbirds. For CelebA, Antigone+GEORGE has a 4.2 % higher WGA but with a small drop of 0.4% in target label accuracy. Fairness improvement are statistically significant under paired t-tests; over 10 runs, Antigone+GEORGE always equals or betters GEORGE in terms of WGA (Appendix Figure 4).

Comparison with ARL: In Table 4 (full table in Appendix Table 10), we compare the target label accuracies and fairness of Antigone+ARL vs. just ARL for different validation accuracy thresholds on the Adult UCI. Antigone+ARL has 4.5%-11.6% higher WGA than ARL alone, but with a small ($< 0.6\%$) drop in target label accuracy. Similar observations hold on DP Gap and EO Gap.

Ablation Studies: We perform two ablation experiments to understand the benefits of Antigone’s proposed EDM metric. We already noted in Table 1 that Antigone with the proposed EDM metric produces higher quality PSA labels compared to a version of Antigone that picks hyper-parameters using standard

Table 2: (Avg. target label accuracy, Fairness) on test data for different validation accuracy thresholds on the CelebA dataset. Lower DP and EO gaps are better. Higher WGA is better.

| Val. Thresh. | Method | DP Gap | EO Gap | Worst-group Acc. |
|--------------|--------------------|-------------------------------|-------------------------------|-------------------------------|
| [94, 95) | Antigone + JTT | (94.6, 15.0) \pm (0.2, 0.7) | (94.7, 30.1) \pm (0.2, 3.2) | (94.4, 59) \pm (0.2, 4.7) |
| | Ground-Truth + JTT | (94.7, 14.9) \pm (0.2, 0.6) | (94.5, 30.4) \pm (0.2, 2.3) | (94.3, 62.1) \pm (0.3, 3.2) |
| [93, 94) | Antigone + JTT | (93.7, 13.1) \pm (0.2, 0.7) | (93.6, 26.4) \pm (0.4, 5.0) | (93.4, 62.6) \pm (0.2, 7.0) |
| | Ground-Truth + JTT | (93.6, 13.1) \pm (0.1, 0.6) | (93.6, 22.7) \pm (0.3, 2.7) | (93.4, 67.9) \pm (0.1, 1.9) |
| [92, 93) | Antigone + JTT | (92.7, 11.1) \pm (0.2, 0.5) | (92.3, 20.2) \pm (0.2, 3.4) | (92.7, 68.1) \pm (0.4, 3.7) |
| | Ground-Truth + JTT | (92.7, 11.2) \pm (0.3, 0.5) | (92.7, 16.9) \pm (0.4, 2.9) | (92.7, 72.5) \pm (0.2, 1.3) |
| [91, 92) | Antigone + JTT | (91.7, 9.6) \pm (0.1, 0.5) | (91.5, 16.3) \pm (0.3, 3.4) | (91.3, 63.2) \pm (0.3, 2.6) |
| | Ground-Truth + JTT | (91.8, 9.7) \pm (0.2, 0.5) | (91.8, 10.1) \pm (0.3, 4.1) | (91.8, 77.3) \pm (0.1, 2.4) |
| [90, 91) | Antigone + JTT | (91.0, 8.3) \pm (0.2, 0.4) | (90.9, 13.1) \pm (0.1, 3.6) | (90.9, 63.1) \pm (0.5, 4.4) |
| | Ground-Truth + JTT | (91.0, 8.4) \pm (0.2, 0.4) | (90.7, 6.8) \pm (0.4, 3.7) | (91.4, 78.6) \pm (0.2, 2.0) |
| | ERM | (95.8, 18.6) \pm (0.0, 0.3) | (95.8, 46.4) \pm (0.0, 2.2) | (95.8, 38.7) \pm (0.0, 2.8) |

Table 3: Performance of GEORGE using Antigone’s validation PSA compared with GEORGE by itself. We observe that on CelebA and Waterbirds dataset, Antigone + GEORGE out-performs GEORGE, even if GEORGE assumes knowledge of number of clusters ($k = 2$) in its clustering step. * (**) indicates p - value $< 0.01(0.001)$.

| Method | CelebA | | Waterbirds | |
|-----------------------------|--------------|----------------|----------------|----------------|
| | Avg Acc | WGA | Avg Acc | WGA |
| ERM | 95.75 | 35.14 | 95.91 | 29.70 |
| GEORGE | 93.61 | 60.44 | 95.39 | 49.15 |
| Antigone + GEORGE | 93.56 | 62.45* | 95.99** | 57.73** |
| GEORGE ($k=2$) | 94.62 | 60.75 | 94.61 | 42.98 |
| Antigone + GEORGE ($k=2$) | 94.18 | 64.94** | 95.56** | 52.80* |

Table 4: Comparison of (Avg. target label accuracy, Fairness) between ARL using Antigone’s noisy validation data, ARL alone, and ground-truth validation data on the UCI Adult dataset. Lower DP and EO gaps indicate better fairness, while higher WGA is better. Antigone + ARL consistently outperforms ARL across various validation accuracy thresholds and fairness metrics. The p -values are marked with * accordingly: * for $p < 0.1$, ** for $p < 0.05$, and *** for $p < 0.01$.

| Val. Thresh. | Method | DP Gap | EO Gap | Worst-group Acc. |
|--------------|--------------------|---|---|---|
| [84.5, 85) | Antigone + ARL | (84.51, 16.84)** \pm (0.13, 1.08) | (84.1, 5.64)*** \pm (0.08, 1.43) | (84.14, 59.68)*** \pm (0.13, 1.27) |
| | ARL | (84.53, 19.01) \pm (0.13, 0.97) | (84.53, 9.35) \pm (0.13, 0.88) | (84.53, 55.08) \pm (0.13, 3.03) |
| | Ground-Truth + ARL | (84.5, 15.86) \pm (0.24, 1.02) | (84.43, 4.97) \pm (0.17, 1.23) | (84.08, 62.66) \pm (0.32, 0.71) |
| [84, 84.5) | Antigone + ARL | (84.12, 15.55)*** \pm (0.21, 1.14) | (83.7, 6.65)** \pm (0.22, 1.61) | (83.47, 60.9)** \pm (0.22, 2.1) |
| | ARL | (84.02, 18.35) \pm (0.17, 1.04) | (84.02, 8.04) \pm (0.17, 1.21) | (84.02, 55.69) \pm (0.17, 2.93) |
| | Ground-Truth + ARL | (84.23, 15.26) \pm (0.12, 0.9) | (83.81, 5.57) \pm (0.12, 1.58) | (83.62, 64.74) \pm (0.14, 0.65) |
| [83.5, 84) | Antigone + ARL | (83.29, 15.13)*** \pm (0.21, 1.17) | (83.07, 5.36)** \pm (0.22, 2.86) | (82.93, 62.17)*** \pm (0.13, 1.63) |
| | ARL | (83.54, 19.43) \pm (0.12, 1.17) | (83.54, 10.52) \pm (0.12, 2.16) | (83.54, 53.72) \pm (0.12, 2.66) |
| | Ground-Truth + ARL | (83.53, 14.7) \pm (0.19, 0.87) | (83.17, 4.34) \pm (0.17, 0.69) | (83.31, 66.61) \pm (0.24, 1.6) |
| [83, 83.5) | Antigone + ARL | (82.98, 15.05)*** \pm (0.18, 1.45) | (82.69, 5.4)* \pm (0.16, 3.15) | (82.55, 65.85)*** \pm (0.31, 0.58) |
| | ARL | (83.2, 18.24) \pm (0.13, 2.45) | (83.2, 8.69) \pm (0.13, 3.68) | (83.2, 54.21) \pm (0.13, 4.99) |
| | Ground-Truth + ARL | (82.86, 14.84) \pm (0.13, 1.26) | (83.04, 6.03) \pm (0.13, 1.56) | (82.47, 66.75) \pm (0.16, 1.56) |
| | ERM | (84.69, 18.27) \pm (0.08, 0.5) | (84.69, 9.39) \pm (0.08, 1.11) | (84.69, 53.36) \pm (0.08, 1.97) |

ERM. We evaluated these two approaches using JTT’s training algorithm and find that Antigone with EDM results in a 5.7% increase in WGA and a small 0.06% increase in average target label accuracy. Second, in Appendix Table 9, we also compare Antigone+JTT against a synthetically labeled validation dataset that exactly follows the ideal MC noise model in Section 2.3. We find that on DP Gap and EO Gap fairness metrics, Antigone’s results are comparable (in fact sometimes slightly better) with those derived from the ideal MC model. On WGA, the most challenging fairness metric to optimize for, we find that the ideal MC model has a best-case WGA of 73.9% compared to Antigone’s 69.4%. This reflects the loss in fairness due to the gap between the assumptions of the idealized model versus Antigone’s implementation; however, the reduction in fairness is marginal when compared to the ERM baseline which has only a 38% WGA.

5 Limitations

Antigone has some notable limitations that we discuss here, along with potential avenues to mitigate these concerns. First, in its current form, Antigone only explicitly deals with *binary* sensitive attributes. In practice, multiple subgroups could in fact be over-represented in the incorrect set, and as such accounted for during hyperparameter tuning but *not* explicitly. We note that downstream robustness methods, like JTT, that we demonstrate Antigone in conjunction with and others like Creager et al. (2021) have the same limitation. Antigone+JTT can improve fairness for these sub-groups as a whole but cannot, for example, have different up-weighting factors for each subgroup. However, this limitation is not fundamental and can be addressed by further sub-dividing the incorrect set, or via multiple rounds of Antigone+JTT where in each round we address any remaining fairness gaps. We note also that although GEORGE addresses multiple (k) subgroups, tuning k is challenging and results for larger k are sometimes worse than $k = 2$.

A second concern is whether the assumptions of the MC noise model, independent label noise in particular, hold strictly. While they do not, we are not claiming the theoretical fairness guarantees of Lamy et al. (2019). Antigone is a practical solution to improve fairness like other works we evaluate against. In Appendix Table 9, we do compare Antigone+JTT against a synthetically labeled validation dataset that exactly follows the MC noise model and find that Antigone’s reduction in fairness is marginal. In Figure 2, we also empirically validate that the proportionality constant $1 - \alpha - \beta$ minimizes the gap between the true and estimated fairness values.

6 Related Work

Methods that seek to achieve fairness are of three types: pre-processing, in-processing and post-processing algorithms. Pre-processing (Quadrianto et al., 2019; Ryu et al., 2018) methods focus on curating the dataset that includes removal of sensitive information or balancing the datasets. In-processing methods (Hashimoto et al., 2018b; Agarwal et al., 2018; Zafar et al., 2019; Lahoti et al., 2020; Prost et al., 2019; Liu et al., 2021; Sohoni et al., 2020) alter the training mechanism by adding fairness constraints to the loss function or by training an adversarial framework to make predictions independent of sensitive attributes (Zhang et al., 2018). Post-processing methods (Hardt et al., 2016; Wang et al., 2020b; Savani et al., 2020) alter the outputs, for *e.g.* use different threshold for different sensitive attributes. In this work, we focus on *in-processing* algorithms.

Prior in-processing algorithms, including the ones referenced above, assume access to sensitive attributes on the training data and validation dataset. Recent work sought to train fair models without training data annotations (Liu et al., 2021; Nam et al., 2020; Hashimoto et al., 2018a; Creager et al., 2021; Levy et al., 2020; Duchi & Namkoong, 2018; Nam et al., 2022; Zhang et al., 2022; LaBonte et al., 2023) but require sensitive attributes on validation dataset to tune the hyperparameters. With Antigone, we seek to remove this restriction. Since JTT already compared against Nam et al. (2020) and Levy et al. (2020), a scalable version of (Duchi & Namkoong, 2018), we compare against JTT only, although we believe Antigone can be used with these methods also.

GEORGE (Sohoni et al., 2020) and ARL (Lahoti et al., 2020) are two methods that like Antigone do not require PSAs on validation data. Qualitative and empirical comparisons in section 4 show that Antigone outperforms both. ARL is demonstrated to be effective only on smaller datasets and on simple

structured network architectures. Prior works (Sohoni et al., 2020; Wang, 2022) have also noted ARL does not scale well to complex network architectures (e.g.: ResNet18) and large vision datasets. On the other hand, both methods can account for multiple subgroups, although as we noted before, Antigone still helps improve fairness for both. There are also some *post-processing* methods to improve fairness without access to sensitive attributes but assuming a small set of labelled data for auditing Kim et al. (2019). One could use Antigone to create this auditing dataset, albeit with noise. Evaluating Antigone with these post-processing methods is an avenue for future work.

Finally, a parallel body of work has looked at fairness with noisy sensitive attributes and incomplete information from a theoretical perspective using simplified but representative mathematical models (Lamy et al., 2019; Wang et al., 2020a; Awasthi et al., 2021; Celis et al., 2021), and sometimes with restrictions on the classifier types, etc. Yet these methods have largely not been translated to practical implementations on large datasets and state-of-art deep networks, which is Antigone’s end goal. Antigone is one of the first methods to bring insights from this line of work to bear on practical implementations. As a side note, we observe that Lemma 2.2 adds an extra result that might be of interest to this stream of research.

7 Conclusion

We propose Antigone, a method to enable hyper-parameter tuning for fair ML models without access to sensitive attributes on training or validation sets. Antigone generates high-quality PSA labels by training a family of ERM models and using correctly (incorrectly) classified examples as proxies for majority (minority) group membership. We propose a hyperparameter free approach to pick the ERM models that obtains the most accurate PSA labels, and provide theoretical justification for this choice using the ideal MC noise model. Antigone produces more accurate sensitive attributes estimates compared to the state-of-art, and can be used to effectively tune hyperparameters of state-of-art fairness methods. Future work will also seek to address the variance in fairness metrics (Mozannar et al., 2020) introduced by finite sample size under the ideal MC noise model and extend Antigone to non-binary sensitive attributes.

References

- Alekh Agarwal, Alina Beygelzimer, Miroslav Dudík, John Langford, and Hanna Wallach. A reductions approach to fair classification, 2018.
- Pranjal Awasthi, Alex Beutel, Matthäus Kleindessner, Jamie Morgenstern, and Xuezhi Wang. Evaluating fairness of machine learning models under uncertain and incomplete information. In *Proceedings of the 2021 ACM Conference on Fairness, Accountability, and Transparency*, pp. 206–214, 2021.
- Shaily Bhatt, Sunipa Dev, Partha Talukdar, Shachi Dave, and Vinodkumar Prabhakaran. Re-contextualizing fairness in nlp: The case of india, 2022. URL <https://arxiv.org/abs/2209.12226>.
- Joy Buolamwini and Timnit Gebru. Gender shades: Intersectional accuracy disparities in commercial gender classification. In Soelle A. Friedler and Christo Wilson (eds.), *Proceedings of the 1st Conference on Fairness, Accountability and Transparency*, volume 81 of *Proceedings of Machine Learning Research*, pp. 77–91. PMLR, 23–24 Feb 2018. URL <https://proceedings.mlr.press/v81/buolamwini18a.html>.
- L. Elisa Celis, Lingxiao Huang, Vijay Keswani, and Nisheeth K. Vishnoi. Fair classification with noisy protected attributes: A framework with provable guarantees. In Marina Meila and Tong Zhang (eds.), *Proceedings of the 38th International Conference on Machine Learning*, volume 139 of *Proceedings of Machine Learning Research*, pp. 1349–1361. PMLR, 18–24 Jul 2021. URL <https://proceedings.mlr.press/v139/celis21a.html>.
- Danielle Keats Citron and Frank Pasquale. The scored society: Due process for automated predictions. *Wash. L. Rev.*, 89:1, 2014.
- Elliot Creager, Jörn-Henrik Jacobsen, and Richard Zemel. Environment inference for invariant learning. In *International Conference on Machine Learning*, 2021.

- Dheeru Dua and Casey Graff. UCI machine learning repository, 2017. URL <http://archive.ics.uci.edu/ml>.
- John Duchi and Hongseok Namkoong. Learning models with uniform performance via distributionally robust optimization. *arXiv preprint arXiv:1810.08750*, 2018.
- Moritz Hardt, Eric Price, Eric Price, and Nati Srebro. Equality of opportunity in supervised learning. In D. Lee, M. Sugiyama, U. Luxburg, I. Guyon, and R. Garnett (eds.), *Advances in Neural Information Processing Systems*, volume 29. Curran Associates, Inc., 2016. URL <https://proceedings.neurips.cc/paper/2016/file/9d2682367c3935defcb1f9e247a97c0d-Paper.pdf>.
- Tatsunori Hashimoto, Megha Srivastava, Hongseok Namkoong, and Percy Liang. Fairness without demographics in repeated loss minimization. In *International Conference on Machine Learning*, pp. 1929–1938. PMLR, 2018a.
- Tatsunori B. Hashimoto, Megha Srivastava, Hongseok Namkoong, and Percy Liang. Fairness without demographics in repeated loss minimization. In *ICML*, 2018b.
- Kenneth Holstein, Jennifer Wortman Vaughan, Hal Daumé, Miro Dudik, and Hanna Wallach. Improving fairness in machine learning systems: What do industry practitioners need? In *Proceedings of the 2019 CHI Conference on Human Factors in Computing Systems*, CHI ’19, pp. 1–16, New York, NY, USA, 2019. Association for Computing Machinery. ISBN 9781450359702. doi: 10.1145/3290605.3300830. URL <https://doi.org/10.1145/3290605.3300830>.
- Dirk Hovy and Anders Søgaard. Tagging performance correlates with author age. In *Proceedings of the 53rd Annual Meeting of the Association for Computational Linguistics and the 7th International Joint Conference on Natural Language Processing (Volume 2: Short Papers)*, pp. 483–488, Beijing, China, July 2015. Association for Computational Linguistics. doi: 10.3115/v1/P15-2079. URL <https://aclanthology.org/P15-2079>.
- Michael P Kim, Amirata Ghorbani, and James Zou. Multiaccuracy: Black-box post-processing for fairness in classification. In *Proceedings of the 2019 AAAI/ACM Conference on AI, Ethics, and Society*, pp. 247–254, 2019.
- Tyler LaBonte, Vidya Muthukumar, and Abhishek Kumar. Towards last-layer retraining for group robustness with fewer annotations. *arXiv preprint arXiv:2309.08534*, 2023.
- Preethi Lahoti, Alex Beutel, Jilin Chen, Kang Lee, Flavien Prost, Nithum Thain, Xuezhi Wang, and Ed H. Chi. Fairness without demographics through adversarially reweighted learning, 2020.
- Alexandre Lamy, Ziyuan Zhong, Aditya Krishna Menon, and Nakul Verma. *Noise-Tolerant Fair Classification*. Curran Associates Inc., Red Hook, NY, USA, 2019.
- David Leslie. Understanding bias in facial recognition technologies. Technical report, 2020. URL <https://zenodo.org/record/4050457>.
- Daniel Levy, Yair Carmon, John C Duchi, and Aaron Sidford. Large-scale methods for distributionally robust optimization. *Advances in Neural Information Processing Systems*, 33:8847–8860, 2020.
- Evan Z Liu, Behzad Haghighi, Annie S Chen, Aditi Raghunathan, Pang Wei Koh, Shiori Sagawa, Percy Liang, and Chelsea Finn. Just train twice: Improving group robustness without training group information. In Marina Meila and Tong Zhang (eds.), *Proceedings of the 38th International Conference on Machine Learning*, volume 139 of *Proceedings of Machine Learning Research*, pp. 6781–6792. PMLR, 18–24 Jul 2021. URL <https://proceedings.mlr.press/v139/liu21f.html>.
- Ziwei Liu, Ping Luo, Xiaogang Wang, and Xiaoou Tang. Deep learning face attributes in the wild. In *Proceedings of International Conference on Computer Vision (ICCV)*, December 2015.

- Ereni Markos, George R. Milne, and James W. Peltier. Information sensitivity and willingness to provide continua: A comparative privacy study of the united states and brazil. *Journal of Public Policy & Marketing*, 36(1):79–96, 2017. doi: 10.1509/jppm.15.159. URL <https://doi.org/10.1509/jppm.15.159>.
- Hussein Mozannar, Mesrob I. Ohannessian, and Nathan Srebro. Fair learning with private demographic data. In *Proceedings of the 37th International Conference on Machine Learning, ICML’20*. JMLR.org, 2020.
- Junhyun Nam, Hyuntak Cha, Sungsoo Ahn, Jaeho Lee, and Jinwoo Shin. Learning from failure: Training debiased classifier from biased classifier. In *Advances in Neural Information Processing Systems*, 2020.
- Junhyun Nam, Jaehyung Kim, Jaeho Lee, and Jinwoo Shin. Spread spurious attribute: Improving worst-group accuracy with spurious attribute estimation. *arXiv preprint arXiv:2204.02070*, 2022.
- Yonatan Oren, Shiori Sagawa, Tatsunori B. Hashimoto, and Percy Liang. Distributionally robust language modeling. In *Proceedings of the 2019 Conference on Empirical Methods in Natural Language Processing and the 9th International Joint Conference on Natural Language Processing (EMNLP-IJCNLP)*, pp. 4227–4237, Hong Kong, China, November 2019. Association for Computational Linguistics. doi: 10.18653/v1/D19-1432. URL <https://aclanthology.org/D19-1432>.
- Frank Pasquale. *The black box society: The secret algorithms that control money and information*. Harvard University Press, 2015.
- Flavien Prost, Hai Qian, Qiuwen Chen, Ed H. Chi, Jilin Chen, and Alex Beutel. Toward a better trade-off between performance and fairness with kernel-based distribution matching, 2019.
- Novi Quadrianto, Viktoriia Sharmanska, and Oliver Thomas. Discovering fair representations in the data domain. In *Proceedings of the IEEE/CVF Conference on Computer Vision and Pattern Recognition (CVPR)*, June 2019.
- Hee Jung Ryu, Hartwig Adam, and Margaret Mitchell. Inclusivefacenet: Improving face attribute detection with race and gender diversity, 2018.
- Shiori Sagawa*, Pang Wei Koh*, Tatsunori B. Hashimoto, and Percy Liang. Distributionally robust neural networks. In *International Conference on Learning Representations*, 2020. URL <https://openreview.net/forum?id=ryxGuJrFvS>.
- Yash Savani, Colin White, and Naveen Sundar Govindarajulu. Intra-processing methods for debiasing neural networks, 2020.
- Clayton Scott, Gilles Blanchard, and Gregory Handy. Classification with asymmetric label noise: Consistency and maximal denoising. In Shai Shalev-Shwartz and Ingo Steinwart (eds.), *Proceedings of the 26th Annual Conference on Learning Theory*, volume 30 of *Proceedings of Machine Learning Research*, pp. 489–511, Princeton, NJ, USA, 12–14 Jun 2013. PMLR. URL <https://proceedings.mlr.press/v30/Scott13.html>.
- Nimit Sohoni, Jared Dunnmon, Geoffrey Angus, Albert Gu, and Christopher Ré. No subclass left behind: Fine-grained robustness in coarse-grained classification problems. In H. Larochelle, M. Ranzato, R. Hadsell, M.F. Balcan, and H. Lin (eds.), *Advances in Neural Information Processing Systems*, volume 33, pp. 19339–19352. Curran Associates, Inc., 2020. URL <https://proceedings.neurips.cc/paper/2020/file/e0688d13958a19e087e123148555e4b4-Paper.pdf>.
- Michael Veale and Reuben Binns. Fairer machine learning in the real world: Mitigating discrimination without collecting sensitive data. *Big Data & Society*, 4(2):2053951717743530, 2017. doi: 10.1177/2053951717743530. URL <https://doi.org/10.1177/2053951717743530>.
- Serena Wang, Wenshuo Guo, Harikrishna Narasimhan, Andrew Cotter, Maya Gupta, and Michael Jordan. Robust optimization for fairness with noisy protected groups. In H. Larochelle, M. Ranzato, R. Hadsell,

- M.F. Balcan, and H. Lin (eds.), *Advances in Neural Information Processing Systems*, volume 33, pp. 5190–5203. Curran Associates, Inc., 2020a. URL https://proceedings.neurips.cc/paper_files/paper/2020/file/37d097caf1299d9aa79c2c2b843d2d78-Paper.pdf.
- Xiaoxue Wang. *Learning Fair Representations without Demographics*. PhD thesis, Michigan State University, 2022. Copyright - Database copyright ProQuest LLC; ProQuest does not claim copyright in the individual underlying works; Last updated - 2023-03-08.
- Zeyu Wang, Klint Qinami, Ioannis Christos Karakozis, Kyle Genova, Prem Nair, Kenji Hata, and Olga Russakovsky. Towards fairness in visual recognition: Effective strategies for bias mitigation, 2020b.
- Yun Xu and Royston Goodacre. On splitting training and validation set: a comparative study of cross-validation, bootstrap and systematic sampling for estimating the generalization performance of supervised learning. *Journal of analysis and testing*, 2(3):249–262, 2018.
- Muhammad Bilal Zafar, Isabel Valera, Manuel Gomez-Rodriguez, and Krishna P. Gummadi. Fairness constraints: A flexible approach for fair classification. *Journal of Machine Learning Research*, 20(75):1–42, 2019. URL <http://jmlr.org/papers/v20/18-262.html>.
- Rich Zemel, Yu Wu, Kevin Swersky, Toni Pitassi, and Cynthia Dwork. Learning fair representations. In *International conference on machine learning*, pp. 325–333. PMLR, 2013.
- Brian Hu Zhang, Blake Lemoine, and Margaret Mitchell. Mitigating unwanted biases with adversarial learning, 2018.
- Michael Zhang, Nimit S Sohoni, Hongyang R Zhang, Chelsea Finn, and Christopher Ré. Correct-n-contrast: A contrastive approach for improving robustness to spurious correlations. *arXiv preprint arXiv:2203.01517*, 2022.

Appendix

Availability

Code with README.txt file is available at: https://anonymous.4open.science/r/fairness_without_demographics-3BD0/README.md

A Experimental Setup

A.1 Compute

We trained all the models employing the JTT approach using Quadro RTX8000 (48 GB) NVIDIA GPU cards, whereas, for both GEORGE and ARL approaches, we used GeForce RTX3090 (24 GB) NVIDIA GPU cards.

A.2 CelebA Dataset

Dataset details: CelebA (Liu et al., 2015) is an image dataset, consisting of 202,599 celebrity face images annotated with 40 attributes including gender, hair colour, age, smiling, etc. The task is to predict hair color, which is either blond $Y = 1$ or non-blond $Y = 0$ and the sensitive attribute is gender $A = \{\text{Men}, \text{Women}\}$. The dataset is split into training, validation and test sets with 162770, 19867 and 19962 images, respectively. Only 15% of individuals in the dataset are blond, and only 6% of blond individuals are men. Consequently, the baseline ERM model under-performs on the blond men.

Hyper-parameter settings: In all our experiments using CelebA dataset, we fine-tune a pre-trained ResNet50 architecture for a total of 50 epochs using SGD optimizer and a batch size of 128. We tune JTT over the same hyper-parameters as in their paper: three pairs of learning rates and weight decays, $(1e-04, 1e-04)$, $(1e-04, 1e-02)$, $(1e-05, 1e-01)$ for both stages, and over ten early stopping points up to $T = 50$ and $\lambda \in \{20, 50, 100\}$ for stage 2. For Antigone, we explore over the same learning rate and weight decay values, as well as early stopping at any of the 50 training epochs. We report results for DP, EO and WGA fairness metrics. In each case, we seek to optimize fairness while constraining average target label accuracy to ranges $\{[90, 91), [91, 92), [92, 93), [93, 94), [94, 95)\}$.

A.3 Waterbirds Dataset

Dataset details: Waterbirds is a synthetically generated dataset, containing 11,788 images of water and land birds overlaid on top of either water or land backgrounds (Sagawa* et al., 2020). The task is to predict the bird type, which is either a waterbird $Y = 1$ or a landbird $Y = 0$ and the sensitive attribute is the background $A = \{\text{Water background}, \text{Land background}\}$. The dataset is split into training, validation and test sets with 4795, 1199 and 5794 images, respectively. While the validation and test sets are balanced within each target class, the training set contains a majority of waterbirds (landbirds) in water (land) backgrounds and a minority of waterbirds (landbirds) on land (water) backgrounds. Thus, the baseline ERM model under-performs on the minority group.

Hyper-parameter settings: In all our experiments using Waterbirds dataset, we fine-trained ResNet50 architecture for a total of 300 epoch using the SGD optimizer and a batch size of 64. We tune JTT over the same hyper-parameters as in their paper: three pairs of learning rates and weight decays, $(1e-03, 1e-04)$, $(1e-04, 1e-01)$, $(1e-05, 1.0)$ for both stages, and over 14 early stopping points up to $T = 300$ and $\lambda \in \{20, 50, 100\}$ for stage 2. For Antigone, we explore over the same learning rate and weight decay values, as well as early stopping points at any of the 300 training epochs. In each case, we seek to optimize fairness while constraining average accuracy to ranges $\{[94, 94.5), [94.5, 95), [95, 95.5), [95.5, 96), [96, 96.5)\}$.

In case of GEORGE, for both CelebA and Waterbirds datasets, we use the same architecture and early stopping stage 2 hyper-parameters ($T = 50$ for CelebA and $T = 300$ for Waterbirds) reported in their paper. For Antigone+GEORGE, we replace GEORGE’s stage 1 with the Antigone model, which is identified by

searching over the same hyper-parameter space as in Antigone+JTT. To establish statistical significance and determine if Antigone+GEORGE’s performance is significantly greater than GEORGE by itself, we conducted a paired statistical t-test. The null hypothesis (H0) states that the mean of Antigone+GEORGE is less than or equal to the mean of GEORGE, while the alternative hypothesis (H1) states that the mean of Antigone+GEORGE is greater than that of GEORGE.

A.4 UCI Adult Dataset

Dataset details: Adult dataset (Dua & Graff, 2017) is used to predict if an individual’s annual income is $\leq 50K$ ($Y = 0$) or $> 50K$ ($Y = 1$) based on several continuous and categorical attributes like the individual’s education level, age, gender, occupation, etc. The sensitive attribute is gender $A = \{\text{Men}, \text{Women}\}$ Zemel et al. (2013). The dataset consists of 45,000 instances and is split into training, validation and test sets with 21112, 9049 and 15060 instances, respectively. The dataset has twice as many men as women, and only 15% of high income individuals are women. Consequently, the baseline ERM model under-performs on the minority group.

Hyper-parameter settings: In all our experiments using Adult dataset, we train a multi-layer neural network with one hidden layer consisting of 64 neurons. We train for a total of 100 epochs using the SGD optimizer and a batch size of 256. We tune Antigone and JTT by performing grid search over learning rates $\in \{1e-03, 1e-04, 1e-05\}$ and weight decays $\in \{1e-01, 1e-03\}$. For JTT, we explore over $T \in \{1, 2, 5, 10, 15, 20, 30, 35, 40, 45, 50, 65, 80, 95\}$ and $\lambda \in \{5, 10, 20\}$. In each case, we seek to optimize fairness while constraining average accuracy to ranges $\{[82, 82.5), [81.5, 82), [81, 81.5), [80.5, 81), [80, 80.5)\}$.

For ARL, we train for a total of 100 epochs. We choose the best learning rate and batch size by exploring all possible hyper-parameters for the learner and adversary in the hyper-parameter search space given by batch size $\in \{32, 64, 128, 256, 512\}$ and learning rate $\in \{0.001, 0.01, 0.1, 1, 2, 5\}$, as in their paper. The learner is a fully connected two layer feed-forward network with 64 and 32 hidden units in the hidden layers, with ReLU activation function. The adversary is a fully connected one layer feed-forward network with 32 hidden units in the single hidden layer, with ReLU activation function. For Antigone+ARL, we use Antigone’s pseudo sensitive attribute labels, for hyper-parameter tuning, identified by searching over the same hyper-parameter space as in Antigone+JTT. We seek to optimize fairness while constraining average accuracy to ranges $\{[84.5, 85), [84, 84.5), [83.5, 84), [83, 83.5), [82.5, 83), [82, 82.5)\}$. A paired statistical t-test is used to establish statistical significance and determine if the fairness of Antigone+ARL is significantly greater than that of ARL alone. The null hypothesis (H0) states that the mean fairness of Antigone+ARL is less than or equal to that of ARL, while the alternative hypothesis (H1) states that the mean fairness of Antigone+ARL is greater.

B Quality of Antigone’s Sensitive Attribute Labels

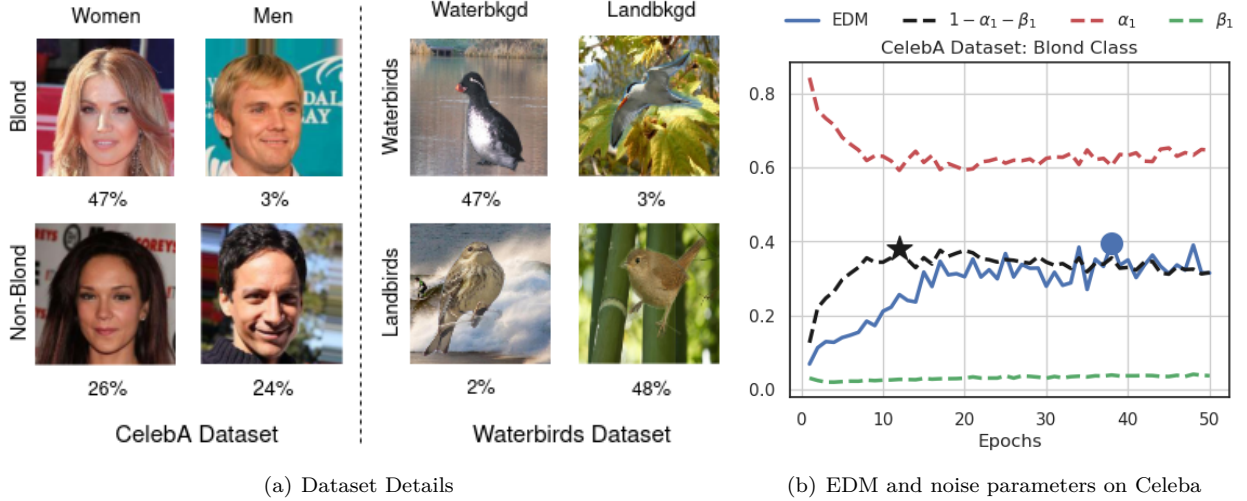


Figure 3: Figure (a) illustrates CelebA and Waterbirds datasets along with fraction of each sub-group examples in their respective training dataset. Figure (b) shows Euclidean Distance between Means (EDM) and noise parameters α_1, β_1 and $1 - \alpha_1 - \beta_1$ for the positive target class of CelebA dataset. The noise parameters are unknown in practice. Blue dot indicates the model that we pick to generate pseudo sensitive attributes, while black star indicates the model that maximizes $1 - \alpha_1 - \beta_1$.

Table 5: We tabulate the precision, recall, F1-score of the noisy validation groups generated from ERM model, GEORGE, GEORGE with number of clusters = 2 and Antigone. We observe that Antigone has higher precision and F1 scores across different noisy groups on CelebA and Waterbirds, respectively.

| | Antigone (w/o EDM) | GEORGE | GEORGE ($k = 2$) | Antigone (w/ EDM) |
|---|--|--|--|--|
| CelebA (Precision, Recall, F1 Scores) | | | | |
| Blond Men | 0.26, 0.31, 0.28 (0.02, 0.03, 0.01) | 0.09, 0.32, 0.13 (0.01, 0.09, 0.02) | 0.06, 0.70, 0.12 (0.01, 0.05, 0.01) | 0.36, 0.34, 0.35 (0.05, 0.04, 0.04) |
| Blond Women | 0.95, 0.94, 0.95 (0.01, 0.01, 0.01) | 0.94, 0.28, 0.43 (0.01, 0.04, 0.04) | 0.95, 0.35, 0.51 (0.00, 0.02, 0.02) | 0.96, 0.96, 0.96 (0.0, 0.0, 0.0) |
| Non-blond Women | 0.82, 0.13, 0.22 (0.01, 0.01, 0.02) | 0.51, 0.36, 0.42 (0.00, 0.01, 0.01) | 0.5, 0.76, 0.6 (0.00, 0.01, 0.01) | 0.86, 0.13, 0.22 (0.01, 0.01, 0.01) |
| Non-blond Men | 0.52, 0.97, 0.67 (0.00, 0.00, 0.01) | 0.53, 0.33, 0.40 (0.01, 0.02, 0.02) | 0.47, 0.23, 0.31 (0.01, 0.01, 0.01) | 0.52, 0.98, 0.68 (0.0, 0.0, 0.0) |
| CelebA Accuracy | 0.59 ± 0.01 | 0.33 ± 0.01 | 0.48 ± 0.00 | 0.60 ± 0.00 |
| Waterbirds (Precision, Recall, F1 Scores) | | | | |
| Waterbirds Landbkgd | 0.94, 0.26, 0.41 (0.01, 0.02, 0.02) | 0.56, 0.34, 0.43 (0.03, 0.02, 0.02) | 0.48, 0.57, 0.52 (0.01, 0.01, 0.01) | 0.96, 0.63, 0.76 (0.01, 0.04, 0.03) |
| Waterbirds Waterbkgd | 0.57, 0.98, 0.72 (0.01, 0.00, 0.00) | 0.55, 0.27, 0.36 (0.07, 0.03, 0.02) | 0.48, 0.39, 0.43 (0.02, 0.02, 0.02) | 0.73, 0.97, 0.83 (0.02, 0.01, 0.01) |
| Landbirds Waterbkgd | 0.96, 0.42, 0.58 (0.00, 0.03, 0.02) | 0.57, 0.36, 0.44 (0.04, 0.03, 0.03) | 0.55, 0.55, 0.55 (0.03, 0.03, 0.03) | 0.97, 0.65, 0.78 (0.00, 0.05, 0.04) |
| Landbirds Landbkgd | 0.63, 0.98, 0.76 (0.01, 0.00, 0.01) | 0.55, 0.24, 0.34 (0.04, 0.04, 0.02) | 0.55, 0.56, 0.55 (0.03, 0.04, 0.03) | 0.74, 0.98, 0.84 (0.03, 0.00, 0.02) |
| Waterbirds Accuracy | 0.68 ± 0.01 | 0.30 ± 0.02 | 0.53 ± 0.03 | 0.81 ± 0.02 |

Table 6: We tabulate the precision, recall, F1-score, *pseudo label accuracy* of the noisy validation groups generated by varying the fraction of minority group examples in each class of CelebA dataset. We observe that Antigone has higher precision, recall, F1 score and *pseudo label accuracy* if the imbalance is more in the training dataset.

| Fraction Minority | 5% | 20% | 35% | 50% |
|----------------------------|-----------------------------|------------------|------------------|------------------|
| | Precision, Recall, F1 Score | | | |
| Blond Men (Minority) | 0.57, 0.40, 0.47 | 0.81, 0.17, 0.29 | 0.67, 0.15, 0.24 | 0.75, 0.14, 0.24 |
| Blond Women (Majority) | 0.97, 0.98, 0.98 | 0.83, 0.99, 0.90 | 0.68, 0.96, 0.79 | 0.53, 0.95, 0.68 |
| $1 - \alpha_1 - \beta_1$ | 0.54 | 0.64 | 0.35 | 0.28 |
| Blond Ps. Acc | 0.95 | 0.83 | 0.68 | 0.55 |
| Non-blond Women (Minority) | 0.45, 0.26, 0.33 | 0.59, 0.17, 0.26 | 0.63, 0.18, 0.28 | 0.63, 0.16, 0.26 |
| Non-blond Men (Majority) | 0.96, 0.98, 0.97 | 0.82, 0.97, 0.89 | 0.68, 0.94, 0.79 | 0.52, 0.91, 0.66 |
| $1 - \alpha_0 - \beta_0$ | 0.41 | 0.41 | 0.31 | 0.15 |
| Non-blond Ps. Acc. | 0.94 | 0.81 | 0.67 | 0.54 |
| Overall Ps. Acc. | 0.95 | 0.81 | 0.67 | 0.54 |

C Antigone + JTT

Appendix Table 7 and Appendix Table 8 show the performance of Antigone in conjunction with JTT on Waterbirds and UCI Adult datasets, respectively. While we observed on the validation set that Ground-Truth+JTT consistently exhibits higher (or equal) fairness compared to Antigone+JTT, it is important to note that fairness measurements may differ on test sets due to potential distribution shifts Xu & Goodacre (2018).

To show that Antigone is effective on multiple binary sensitive attributes, we evaluate the trained Antigone+JTT models with age as the sensitive attribute on the CelebA dataset. The baseline ERM model achieves target label accuracy of 95.83% and worst-group accuracy (WGA) of 78.14%. Antigone improves WGA to 86.23% with a target label accuracy of 95.25%; and improves WGA further to 91.22% with target label accuracy of 93.53%. Antigone similarly improves demographic parity gap (2.21% to 1.81%) and equal opportunity gap (4.88% to 2.59%) with target label accuracy >95%.

Table 7: We report the (Test average target label accuracy, Test fairness metric) for different validation accuracy thresholds on Waterbirds dataset. We observe that Antigone + JTT (our noisy sensitive attributes) improves fairness over baseline ERM model and closes the gap with Ground-Truth + JTT (ground-truth sensitive attributes).

| Val. Thresh. | Method | DP Gap | EO Gap | Worst-group |
|--------------|--------------------|-------------------------------|-------------------------------|-------------------------------|
| [96, 96.5] | Antigone + JTT | (95.8, 3.9) \pm (0.4, 0.4) | (96.2, 10.7) \pm (0.3, 7.1) | (96.3, 83.0) \pm (0.4, 1.3) |
| | Ground-Truth + JTT | (95.8, 3.9) \pm (0.4, 0.4) | (96.0, 7.1) \pm (0.3, 1.4) | (96.3, 83.0) \pm (0.4, 1.3) |
| [95.5, 96] | Antigone + JTT | (95.4, 2.8) \pm (0.1, 0.1) | (96.0, 7.5) \pm (0.2, 1.5) | (96.3, 83.2) \pm (0.3, 0.6) |
| | Ground-Truth + JTT | (95.4, 2.9) \pm (0.4, 1.1) | (95.6, 6.0) \pm (0.3, 2.1) | (96.1, 83.5) \pm (0.5, 0.8) |
| [95, 95.5] | Antigone + JTT | (94.5, 1.5) \pm (0.6, 0.6) | (94.7, 4.2) \pm (0.9, 3.1) | (94.7, 85.9) \pm (0.9, 1.4) |
| | Ground-Truth + JTT | (94.4, 1.7) \pm (0.7, 0.7) | (94.3, 1.1) \pm (0.5, 0.6) | (95.1, 86.8) \pm (0.6, 1.1) |
| [94.5, 95] | Antigone + JTT | (94.2, 0.4) \pm (0.4, 0.4) | (93.8, 2.0) \pm (0.5, 1.4) | (94.2, 86.7) \pm (0.8, 1.8) |
| | Ground-Truth + JTT | (93.6, 0.6) \pm (0.5, 0.5) | (93.8, 2.0) \pm (0.5, 1.4) | (94.1, 88.2) \pm (0.6, 0.7) |
| [94.0, 94.5] | Antigone + JTT | (93.0, 1.5) \pm (0.6, 0.3) | (93.6, 4.8) \pm (1.2, 3.0) | (93.7, 87.9) \pm (0.5, 1.4) |
| | Ground-Truth + JTT | (93.1, 1.5) \pm (0.3, 0.4) | (93.2, 4.0) \pm (1.0, 2.1) | (93.8, 88.1) \pm (0.7, 1.1) |
| | ERM | (97.3, 21.3) \pm (0.2, 1.1) | (97.3, 35.0) \pm (0.2, 3.4) | (97.3, 59.1) \pm (0.2, 3.8) |

Table 8: (Avg. target label accuracy, Fairness) on test data for different validation accuracy thresholds on the UCI Adult dataset. Lower DP and EO gaps are better. Higher WGA is better.

| Val. Thresh. | Method | DP Gap | EO Gap | Worst-group Acc. |
|----------------|--------------------|-----------------------------------|----------------------------------|-----------------------------------|
| >=82 and <82.5 | Antigone + JTT | (81.85, 11.76) \pm (0.11, 3.53) | (81.46, 2.68) \pm (0.24, 5.67) | (81.65, 54.58) \pm (0.20, 0.87) |
| | Ground-Truth + JTT | (81.83, 11.92) \pm (0.18, 3.62) | (81.49, 3.14) \pm (0.17, 4.97) | (81.65, 54.58) \pm (0.16, 0.76) |
| >=81.5 and <82 | Antigone + JTT | (81.74, 11.72) \pm (0.15, 3.48) | (81.65, 6.39) \pm (0.18, 1.14) | (81.56, 56.32) \pm (0.4, 1.22) |
| | Ground-Truth + JTT | (81.57, 10.97) \pm (0.24, 3.87) | (81.75, 6.1) \pm (0.37, 1.85) | (81.52, 57.24) \pm (0.34, 1.32) |
| >=81 and <81.5 | Antigone + JTT | (81.01, 9.11) \pm (0.19, 3.67) | (81.14, 1.43) \pm (0.24, 1.25) | (81.19, 54.46) \pm (0.25, 1.64) |
| | Ground-Truth + JTT | (81.05, 8.92) \pm (0.25, 3.34) | (81.11, 2.63) \pm (0.22, 1.50) | (81.07, 55.04) \pm (0.34, 1.07) |
| >=80.5 and <81 | Antigone + JTT | (80.71, 8.36) \pm (0.31, 2.54) | (80.57, 2.28) \pm (0.35, 1.31) | (80.63, 56.3) \pm (0.29, 1.81) |
| | Ground-Truth + JTT | (80.41, 7.04) \pm (0.4, 2.97) | (80.87, 5.93) \pm (0.28, 1.52) | (80.53, 56.23) \pm (0.23, 0.98) |
| >=80 and <80.5 | Antigone + JTT | (80.09, 7.54) \pm (0.26, 2.18) | (80.19, 2.54) \pm (0.32, 1.39) | (80.18, 57.67) \pm (0.22, 1.73) |
| | Ground-Truth + JTT | (80.09, 5.63) \pm (0.39, 2.59) | (80.23, 6.84) \pm (0.15, 1.85) | (79.88, 57.50) \pm (0.44, 1.75) |
| | ERM | (84.82, 53.83) \pm (0.09, 0.20) | (84.82, 9.70) \pm (0.09, 0.75) | (84.82, 53.14) \pm (0.09, 0.58) |

D Comparison with GEORGE

Appendix Figure 4 and Appendix Figure 5 shows the performance of both Antigone+GEORGE and GEORGE experiments across multiple runs on CelebA and Waterbirds datasets, respectively.

Table 9: Antigone + JTT vs Ideal MC Model + JTT (Avg. target label accuracy, Fairness) comparison on test data for different validation accuracy thresholds on the CelebA dataset. Lower DP and EO gaps are better. Higher WGA is better.

| | | DP Gap | EO Gap | WGA |
|----------|----------------|--------------|--------------|--------------|
| [94, 95) | Antigone + JTT | (94.9, 14.7) | (94.6, 33.7) | (94.5, 61.7) |
| | Ideal MC + JTT | (94.9, 14.7) | (94.4, 34.1) | (94.4, 58.3) |
| [93, 94) | Antigone + JTT | (93.7, 12.2) | (93.9, 30.3) | (93.3, 60.0) |
| | Ideal MC + JTT | (93.7, 12.2) | (93.5, 26.3) | (93.7, 65.0) |
| [92, 93) | Antigone + JTT | (93.1, 12.1) | (92.4, 22.9) | (92.9, 65.6) |
| | Ideal MC + JTT | (93.1, 12.1) | (93.0, 22.7) | (93.2, 69.4) |
| [91, 92) | Antigone + JTT | (91.9, 9.3) | (91.1, 13.9) | (91.1, 66.7) |
| | Ideal MC + JTT | (91.9, 9.3) | (92.2, 19.1) | (91.8, 73.9) |
| [90, 91) | Antigone + JTT | (91.1, 7.9) | (91.1, 13.9) | (91.1, 66.7) |
| | Ideal MC + JTT | (90.9, 8) | (90.4, 18.9) | (91.4, 72.2) |

Table 10: Comparison of (Avg. target label accuracy, Fairness) between ARL using Antigone’s noisy validation data, ARL alone, and ground-truth validation data on the UCI Adult dataset. Lower DP and EO gaps indicate better fairness, while higher WGA is better. Antigone + ARL consistently outperforms ARL across various validation accuracy thresholds and fairness metrics (as shown in bold). The p -values are marked with * accordingly: * for $p < 0.1$, ** for $p < 0.05$, *** for $p < 0.01$, and **** for $p < 0.001$.

| Val. Thresh. | Method | DP Gap | EO Gap | Worst-group Acc. |
|--------------|--------------------|--|---|--|
| [84.5, 85) | Antigone + ARL | (84.51, 16.84)** \pm (0.13, 1.08) | (84.1, 5.64)*** \pm (0.08, 1.43) | (84.14, 59.68)*** \pm (0.13, 1.27) |
| | ARL | (84.53, 19.01) \pm (0.13, 0.97) | (84.53, 9.35) \pm (0.13, 0.88) | (84.53, 55.08) \pm (0.13, 3.03) |
| | Ground-Truth + ARL | (84.5, 15.86) \pm (0.24, 1.02) | (84.43, 4.97) \pm (0.17, 1.23) | (84.08, 62.66) \pm (0.32, 0.71) |
| [84, 84.5) | Antigone + ARL | (84.12, 15.55)*** \pm (0.21, 1.14) | (83.7, 6.65)** \pm (0.22, 1.61) | (83.47, 60.9)** \pm (0.22, 2.1) |
| | ARL | (84.02, 18.35) \pm (0.17, 1.04) | (84.02, 8.04) \pm (0.17, 1.21) | (84.02, 55.69) \pm (0.17, 2.93) |
| | Ground-Truth + ARL | (84.23, 15.26) \pm (0.12, 0.9) | (83.81, 5.57) \pm (0.12, 1.58) | (83.62, 64.74) \pm (0.14, 0.65) |
| [83.5, 84) | Antigone + ARL | (83.29, 15.13)*** \pm (0.21, 1.17) | (83.07, 5.36)** \pm (0.22, 2.86) | (82.93, 62.17)*** \pm (0.13, 1.63) |
| | ARL | (83.54, 19.43) \pm (0.12, 1.17) | (83.54, 10.52) \pm (0.12, 2.16) | (83.54, 53.72) \pm (0.12, 2.66) |
| | Ground-Truth + ARL | (83.53, 14.7) \pm (0.19, 0.87) | (83.17, 4.34) \pm (0.17, 0.69) | (83.31, 66.61) \pm (0.24, 1.6) |
| [83, 83.5) | Antigone + ARL | (82.98, 15.05)*** \pm (0.18, 1.45) | (82.69, 5.4)* \pm (0.16, 3.15) | (82.55, 65.85)*** \pm (0.31, 0.58) |
| | ARL | (83.2, 18.24) \pm (0.13, 2.45) | (83.2, 8.69) \pm (0.13, 3.68) | (83.2, 54.21) \pm (0.13, 4.99) |
| | Ground-Truth + ARL | (82.86, 14.84) \pm (0.13, 1.26) | (83.04, 6.03) \pm (0.13, 1.56) | (82.47, 66.75) \pm (0.16, 1.56) |
| [82.5, 83) | Antigone + ARL | (82.69, 14.16)**** \pm (0.17, 1.42) | (82.32, 8.23)** \pm (0.14, 2.84) | (82.12, 66.93)**** \pm (0.16, 1.46) |
| | ARL | (82.71, 20.27) \pm (0.37, 0.62) | (82.71, 10.32) \pm (0.37, 2.17) | (82.71, 54.4) \pm (0.37, 3.28) |
| | Ground-Truth + ARL | (82.63, 13.79) \pm (0.18, 1.52) | (82.21, 4.31) \pm (0.28, 3.04) | (81.91, 69.08) \pm (0.21, 1.52) |
| [82, 82.5) | Antigone + ARL | (82.3, 13.63)**** \pm (0.18, 0.69) | (81.88, 8.76)** \pm (0.16, 1.46) | (81.39, 66.61)*** \pm (0.29, 1.97) |
| | ARL | (82.16, 21.63) \pm (0.33, 1.69) | (82.16, 13.55) \pm (0.33, 2.98) | (82.16, 52.82) \pm (0.33, 5.58) |
| | Ground-Truth + ARL | (82.34, 13.21) \pm (0.25, 1.07) | (81.97, 3.39) \pm (0.38, 2.71) | (81.35, 69.98) \pm (0.23, 1.38) |
| | ERM | (84.69, 18.27) \pm (0.08, 0.5) | (84.69, 9.39) \pm (0.08, 1.11) | (84.69, 53.36) \pm (0.08, 1.97) |

E Comparison with ARL

Appendix Table 10 shows the performance of Antigone+ARL on UCI Adult dataset.

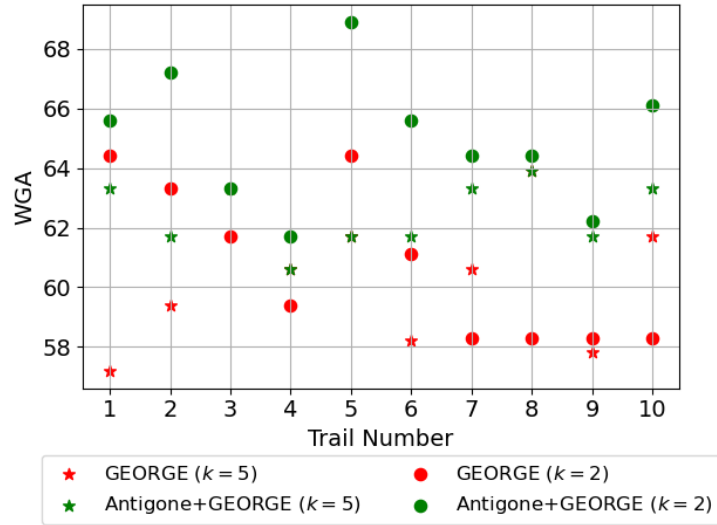


Figure 4: Figure illustrates the performance of Antigone+GEORGE and GEORGE in terms of target label accuracy and WGA across multiple trials for both $k = 5$ and $k = 2$ on the CelebA dataset.

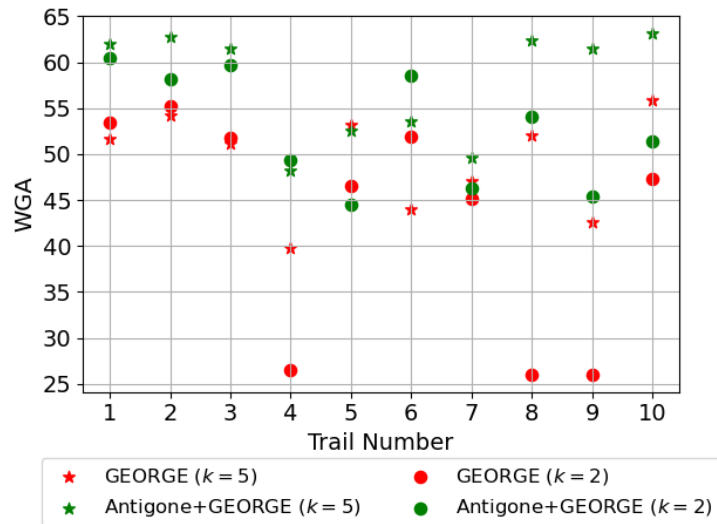


Figure 5: Figure illustrates the performance of Antigone+GEORGE and GEORGE in terms of target label accuracy and WGA across multiple trials for both $k = 5$ and $k = 2$ on the Waterbirds dataset.