

Rotate the ReLU to Sparsify Deep Networks Implicitly

Anonymous authors

Paper under double-blind review

Abstract

Compact and energy-efficient models have become essential in this era when deep learning-based solutions are widely used for various real-life tasks. In this paper, we propose rotating the ReLU activation to give an additional degree of freedom in conjunction with the appropriate initialization of the rotation. This combination leads to implicit sparsification without the use of a regularizer. We show that this rotated ReLU (RReLU) activation improves the representation capability of the parameters/filters in the network and eliminates those parameters/filters that are not crucial for the task, giving rise to significant savings in memory and computation. While the state-of-the-art regularization-based Network-Slimming method achieves 32.33% saving in memory and 26.38% saving in computation with ResNet-164, RReLU achieves a saving of 35.92% in memory and 25.97% in the computation [with a better accuracy](#). [The savings in memory and computation further increase by 64.67% and 52.96%, respectively, with the introduction of \$L_1\$ regularization to the RReLU slopes](#). We note that the slopes of the rotated ReLU activations act as coarse feature extractors and can eliminate unnecessary features before retraining. Our studies indicate that features always choose to pass through a lesser number of filters. We demonstrate the results with popular datasets such as MNIST, CIFAR-10, CIFAR-100, SVHN, and Imagenet with different architectures, including Vision Transformers [and EfficientNet](#). We also briefly study the impact of adversarial attacks on RReLU-based ResNets and observe that we get better adversarial accuracy for the architectures with RReLU than ReLU. We also demonstrate how this concept of rotation can be applied to the GELU [and SiLU](#) activation functions, commonly utilized in Transformer [and EfficientNet](#) architectures, respectively. [The proposed method can be utilized by combining with other structural pruning methods resulting in better sparsity](#). For the GELU-based multi-layer perceptron (MLP) part of the Transformer, we obtain 2.6% improvement in accuracy with 6.32% saving in both memory and computation.

1 Introduction

Machine Learning has garnered significant attention in recent times for achieving superhuman-level performance in a wide range of problem domains, encompassing real-world applications and intricate tasks. This remarkable progress is primarily attributed to the utilization of Deep Neural Networks (DNNs) endowed with millions of parameters. In the realm of image classification, Convolutional Neural Networks (CNNs) such as AlexNet (Krizhevsky et al., 2012) with 60 million parameters and VGGNet (Simonyan & Zisserman, 2014) with 138 million parameters have set the benchmark. However, deep networks are prone to overfitting and encounter exploding and vanishing gradient problems. To address this issue, He et al. (2016a) introduce ResNet, a neural architecture that surpasses VGGNet in depth and can be extended to include thousands of layers while maintaining relatively lower computational complexity. Zagoruyko & Komodakis (2016) illustrate that achieving a marginal improvement in ResNet performance necessitates doubling the number of layers. Consequently, they introduce WideResNet (WRN) as an alternative approach to enhance performance by widening the ResNet architectures instead of increasing their depth.

Increasing depth or width to improve accuracy also leads to storing a significantly higher number of parameters. For resource-constrained, energy-efficient green networks, the major concerns regarding the deployable network are (i) model size, (ii) run-time memory, and (iii) computation in terms of floating point operations (FLOPs). In order to reduce the complexity without degrading the performance, different compression

techniques have been introduced - for example, low-rank approximation (Denton et al., 2014), quantization (Han et al., 2015), binarization (Courbariaux et al., 2015; Rastegari et al., 2016), and transfer learning (Kim et al., 2020). Numerous studies have been conducted (Han et al., 2015; Molchanov et al., 2016; Li et al., 2017; He et al., 2017; Liu et al., 2017) that put forth methodologies involving the pruning of connections, weights, and filters in deep neural networks. Typically, regularization techniques are employed to induce sparsity in weight matrices as a means of facilitating efficient pruning, as demonstrated in previous studies (Han et al., 2015; Wen et al., 2016; Liu et al., 2019). However, these techniques primarily target memory reduction without significantly impacting computational efficiency. To address the dual objectives of memory and computation savings, a group sparsity-based regularization approach has been introduced in the context of CNNs in various investigations conducted by Meier et al. (2008); Wang et al. (2017); Nayak et al. (2020); Zhou et al. (2016); Liu et al. (2015); Scardapane et al. (2017).

In Liu et al. (2017), L_1 regularization is imposed on the scaling factors of Batch Normalization (BN) layers, making it easy to implement without introducing any changes to the existing CNN architectures. By using the idea of the L_1 penalty on BN scaling parameters, MorphNet (Gordon et al., 2018) iteratively shrinks and expands a network, followed by retraining. It shrinks by a resource (FLOP or memory)-weighted sparsifying regularizer on activations and expands by a uniform multiplicative factor on all the layers. ThiNet is proposed by Luo et al. (2017) where the algorithm first trains a model, and then, by a greedy algorithm, it determines the filters that can be removed without affecting the performance. In Liu et al. (2019), the authors claim to perform better when the pruned networks are further retrained from scratch. Yang et al. (2020a) propose decomposed training that reduces the rank of the matrix/kernel via SVD training, achieving a higher reduction in computation load under the same accuracy. However, it requires separate regularizers for the orthogonality of the singular vectors and sparsity of the singular values.

Until now, researchers have used regularizers to impose sparsity, forcing the deeper/wider networks to use fewer filters without degrading the performance. However, **can this sparsity be achieved intrinsically without a regularizer?** Motivated by this question, in this work, we propose a novel activation function *Rotated ReLU (RReLU)*, where one of the two halves of a ReLU can rotate to have any slope, whereas the other half has a slope as zero. This slope of the rotating half is trained along with the other network parameters. The proposed method is different from dynamic ReLU (Chen et al., 2020) because, in dynamic ReLU, both halves have different slopes determined by a hyper-function dependent on all the input elements. In RReLU, as the slopes are trained along with the network, each of the filters in the convolution layer with a significant RReLU slope attains more representation power. During the training, some of the RReLU slopes corresponding to the excess filters go to very small values. Therefore, introducing rotation to ReLU has a two-fold advantage - (i) improves representation power corresponding to each significant filter and, therefore, (ii) encourages sparsity. This efficient sparsifying method allows pruning filters efficiently without using any regularizer. Note that researchers have come up with different variations of the activation ReLU (Nair & Hinton, 2010) such as leaky ReLU (Maas et al., 2013), PReLU (He et al., 2015), Exponential Linear Units (ELU) (Clevert et al., 2015), randomized ReLU (Xu et al., 2015) and randomized leaky ReLU (Srivastava et al., 2014) to improve the performance. Dynamic ReLU (Chen et al., 2020) is proposed to improve the representation power of deep networks. This activation function is characterized by piecewise linearity with varying slopes, and its parameters are determined by a hyper function over all input elements. Hendrycks & Gimpel (2016) propose Gaussian Error Linear Units (GELU), which is shown to improve the performance compared to ReLU and ELU. However, none of the above induces sparsity.

We discuss RReLU in detail in Sec. 2. To demonstrate the power of RReLU, we choose ResNet-based architectures, which are extensively used in diverse areas such as computer vision, natural language processing, security, healthcare, remote sensing, and wireless communication (Guo et al., 2020; Nguyen et al., 2021; Alrabeiah et al., 2020; Mañas et al., 2021; Shankar et al., 2021). However, irrespective of the architecture, any model that has ReLU can be retrained by replacing the ReLUs with RReLU. Further, we show that the use of rotation in activation is not only limited to ReLU but can be applied to other activations as well, like Gaussian Error Linear Unit (GELU) (Hendrycks & Gimpel, 2016) that are used in emerging transformer architectures. Researchers use GELU instead of ReLU for many applications to achieve state-of-the-art results using Transformers, including Natural Language Processing (Radford et al., 2018) and Vision Transformers (Dosovitskiy et al., 2020). By proposing rotated GELU (RGELU) in Vision Transformer, we not

only show that sparsity is induced, but the top-1 validation accuracy improves, too, thus making it suitable across different architectures. This makes the RReLU, in our opinion, a potent tool for compressing neural networks. Our key contributions are as follows.

- We propose a Rotated ReLU activation along with an initialization scheme for the rotation. We show that this combination is a powerful tool to improve the representation capability of the filters, resulting in intrinsic sparsification. For example, the WRN-40-4 architecture with RReLU saves a memory of 63.37% and FLOP-count of 69.7% without any loss in performance.
- RReLU can work with other compression techniques. An example considered in our work is imposing L_1 regularization of batchnorm parameters. Using RReLU with the L_1 regularization of batchnorm scaling parameters achieves better sparsity and accuracy.
- RReLU provides better adversarial robustness when compared with ReLU in networks such as ResNet-56.
- We validate the results with extensive simulation with various architectures such as fully connected neural network (FCNN), ResNet, WideResNet, and Transformer using a wide variety of datasets such as MNIST, CIFAR-10, CIFAR-100, SVHN, and large-scale image dataset like ILSVRC-2012 (ImageNet-1k).
- Finally, we show that the idea of rotation is not limited to ReLU and can be applied to activations like GELU used in most popular Transformer architectures.

2 Why and how to rotate the ReLU?

ReLU is a widely used activation function for introducing non-linearity in DNNs. The output of l^{th} layer of a DNN of depth L is given by $\mathbf{h}_{l+1} = \sigma(\mathcal{F}(\mathbf{h}_l; \mathbf{W}_l))$, where \mathcal{F} is either the weights multiplication operation for FCNN or the convolution operation for a CNN followed by batchnorm layer, \mathbf{W}_l are the trainable weights or filters respectively of layer l , and σ is the non-linearity or the activation function. The ReLU activation (Glorot et al., 2011) $\sigma(x) = \max(0, x)$ is a composite of piecewise linear approximation, hence can approximate a wide range of functions (Huang, 2020; Hanin, 2019; Cybenko, 1989; Barron, 1993). The non-zero-slope part of ReLU has a fixed slope of 1. In this paper, we increase the degrees of freedom of ReLU

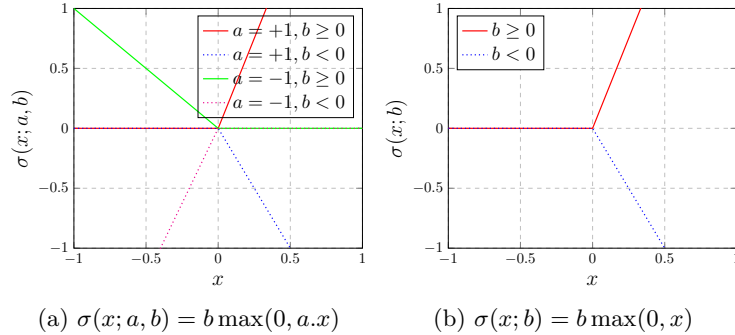


Figure 1: Rotated ReLU activation

by rotating the part of the activation where the slope is one, with a non-zero slope, thereby increasing the representative power of ReLU. The proposed RReLU activation $\sigma(x; a, b) = b \max(0, ax)$ has two trainable parameters $a \in \{+1, -1\}$ and $b \in \mathbb{R}$. RReLU outputs zero for either the positive part or the negative part of its domain, and for the remaining part of the domain, it produces a linear output. The slope of this linear output depends on the values of (a, b) . With these values of a and b , various possible RReLU activations can be realized. Fig. 1a shows all possible cases of RReLU activations with different (a, b) .

Employing an RReLU with shared (a, b) values for all features across all layers is quite similar to using regular ReLU in the architecture, as the roles of a and b are compensated by the network weights/filters.

Therefore, to fully exploit the power of rotation, instead of using a single (a, b) across all features in all layers, $(a_l^{\{i\}}, b_l^{\{i\}})$ is used for i^{th} feature $x_l^{\{i\}}$. So, the output of the l^{th} layer is given by

$$\mathbf{h}_{l+1} = \sigma(\mathbf{x}_l; \mathbf{a}_l, \mathbf{b}_l) = \mathbf{b}_l \max(0, \mathbf{a}_l \cdot \mathbf{x}_l) \quad (1)$$

where the feature input to the RReLU is $\mathbf{x}_l = \mathcal{F}(\mathbf{h}_l; \mathbf{W}_l)$. As \mathbf{x}_l is the output from the linear/convolution layer, it is clear from equation 1 that any numeric value \mathbf{a}_l can take can be adjusted using the weights/filters itself. Therefore, only two different types of RReLU corresponding to $b \geq 0$ and $b < 0$ are sufficient for the proposed technique and are shown in Fig.1b. With these RReLU activations, the output of the l^{th} layer is denoted as

$$\mathbf{h}_{l+1} = \sigma(\mathbf{x}_l; \mathbf{b}_l) = \mathbf{b}_l \max(0, \mathbf{x}_l). \quad (2)$$

When the input \mathbf{h}_l is fed to the l^{th} layer within a residual unit, the output of the unit with a ReLU activation can be represented by

$$\mathbf{h}_{l+2} = \max(0, \mathbf{h}_l + \gamma_{l+1} \text{Conv}(\max(0, \gamma_l \text{Conv}(\mathbf{h}_l; \mathbf{W}_l) + \beta_l); \mathbf{W}_{l+1}) + \beta_{l+1}), \quad (3)$$

where γ_l and β_l are the batchnorm scaling and shifting parameters, respectively. Incorporating \mathbf{b}_l in equation 3 increases the capacity of the piecewise linear approximation to represent the underlying function with more linear segments. The output of the residual unit with an RReLU activation is given by

$$\mathbf{h}_{l+2} = \mathbf{b}_{l+1} \max(0, \mathbf{h}_l + \gamma_{l+1} \text{Conv}(\mathbf{b}_l \max(0, \gamma_l \text{Conv}(\mathbf{h}_l; \mathbf{W}_l) + \beta_l); \mathbf{W}_{l+1}) + \beta_{l+1}). \quad (4)$$

Sparsity and RReLU: Due to the freedom in choosing the value of the slope, the architecture with RReLU needs lesser trainable weights to achieve a similar performance as ReLU. The degree of rotation of the non-zero-slope segment of RReLU determines the degree to which the feature \mathbf{x}_l is transmitted through the l^{th} layer. Once fully trained, if the value of $b_l^{\{i\}}$ for i^{th} feature is comparatively less, then it implies that the convoluted feature $x_l^{\{i\}}$ is not essential for the task and can be ignored keeping the performance intact. It has been observed that with the introduction of RReLU, for deeper/wider architectures, many of the \mathbf{b}_l go to zero, resulting in a significant amount of structural sparsity in the model. Note that the value of $b_{l+1}^{\{i\}}$ is insignificant when $b_l^{\{i\}}$ is approximately equal to zero, and this is logically consistent as \mathbf{x}_l is batch normalized before passing it via RReLU, and therefore \mathbf{x}_l can take only a bounded value. We do not use magnitude-based pruning on weights/kernels; instead, RReLU inherently learns sparsity, and we prune weights/filters based on the corresponding RReLU slope values. Now, we describe how rotation helps to achieve lower complexity with lesser computation. We discuss the results using FCNN and ResNet architectures, where the primary operations are matrix multiplication and convolution with skip connection, respectively.

RReLU in FCNN: Let the input and output for the l^{th} layer be \mathbf{h}_l and \mathbf{h}_{l+1} , respectively and let the number of elements in \mathbf{h}_{l+1} be \bar{h}_{l+1} . The RReLU activation with trainable slope $\mathbf{b}_l \in \mathbb{R}^{\bar{h}_{l+1}}$ is applied on $\mathcal{F}(\mathbf{h}_l, \mathbf{W}_l)$. After training, element $b_l^{\{i\}}$ is compared against a threshold ζ and made equal to zero if $b_l^{\{i\}}$ is less than ζ , indicating that the i^{th} column of the weight matrix \mathbf{W}_l can be ignored. The threshold ζ is set by cross-validation. This idea is pictorially illustrated with an example in Fig. 2. Here, $\mathbf{F}(\cdot)$ is matrix multiplication and denoted by \times . In the example in Fig. 2, after the training, the second element of \mathbf{b}_l converges to zero, i.e., $b_l^{\{2\}} \rightarrow 0$. So the 2^{nd} entry in \mathbf{h}_l is negligible as the RReLU does not allow the second element of \mathbf{x}_l to pass; clearly, the 2^{nd} column of \mathbf{W}_l can be ignored.

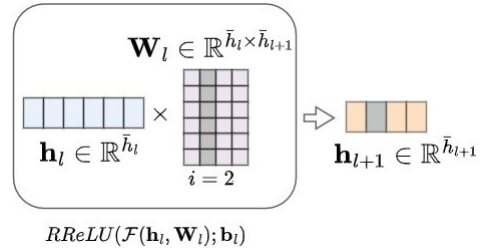


Figure 2: RReLU in FCNN. The figure is better visible in color. $\mathcal{F}(\cdot)$ represents linear operations with learnable parameters \mathbf{W}_l . The RReLU slopes \mathbf{b}_l , too, are the learnable parameters.

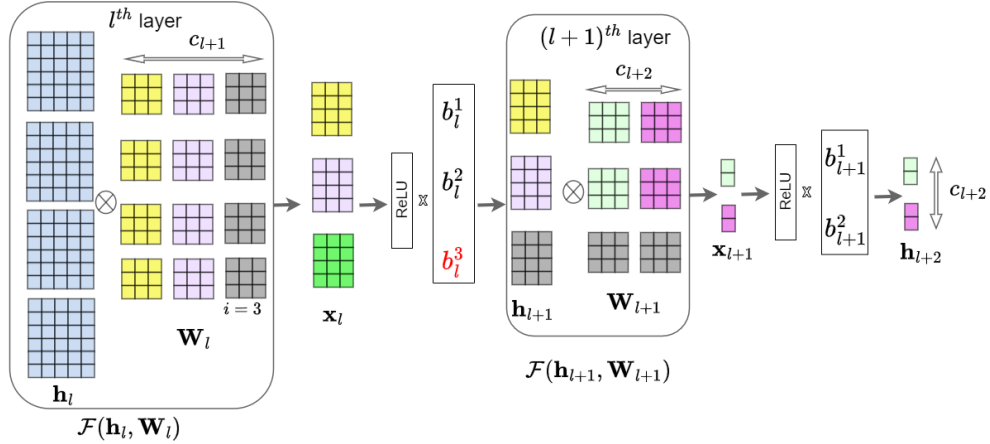


Figure 3: RReLU in CNN. The figure is better visible in color. $\mathcal{F}(\cdot)$ represents convolution operation with learnable parameters \mathbf{W}_l . The RReLU slopes \mathbf{b}_l , too, are learnable.

RReLU in CNN: Let the number of channels out from the convolution operation at the l^{th} layer be c_{l+1} . The RReLU activation with trainable slope $\mathbf{b}_l \in \mathbb{R}^{c_{l+1}}$ is applied on $\mathcal{F}(\mathbf{h}_l, \mathbf{W}_l)$. After training, $b_l^{\{i\}}$ is compared against a threshold ζ , and if $b_l^{\{i\}} < \zeta$ then the i^{th} feature at the l^{th} layer can be ignored. Therefore, at the l^{th} layer, i^{th} filter out of a set of c_{l+1} filters can be ignored and at $(l+1)^{th}$ layer, i^{th} sub-filter from each of c_{l+2} filters can be ignored. This is explained pictorially with an example in Fig. 3 where \otimes denotes the convolution operation. At the l^{th} layer, four 2D features \mathbf{h}_l are convolved with three set of filters denoted by \mathbf{W}_l with four sub-filters each, resulting in \mathbf{h}_{l+1} . The first 2D feature (yellow) of \mathbf{h}_{l+1} is calculated by convolving each of the four 2D features in \mathbf{h}_l with corresponding sub-filters of the first filter (yellow) and adding them. The same occurs at layer $l+1$. Let, after the training, the slope $b_l^{\{3\}} \rightarrow 0$, then 3^{rd} feature in \mathbf{h}_{l+1} is also close to zero. In this case, the 3^{rd} filter of \mathbf{W}_l and the 3^{rd} sub-filter of every filter in \mathbf{W}_{l+1} can be ignored (grey).

2.1 Enhanced Filter Representation with RReLU and Batch Normalization Scaling Parameters

Batchnorm scaling and shifting parameters γ_l and β_l , respectively, in equation 3 are used to scale and shift the batch normalized features to restore the representation power of the network after normalization (Ioffe & Szegedy, 2015). The parameters are learned along with the original model parameters. Liu et al. (2017) propose a technique, namely network-slimming for structural pruning, which involves the utilization of the L_1 norm on the batch normalization scaling parameters $\gamma_l, \forall l \in L$. This approach encourages the γ_l parameters to approach zero, allowing for the corresponding filters to be discarded. Our proposed method provides increased flexibility to the γ_l by introducing slopes \mathbf{b}_l as shown in equation 4, which enhances the representation power corresponding to every filter in all the convolution layers. In the context of this study, an increase in filter representation power signifies the achievement of comparable accuracy while utilizing a reduced number of filters. As shown in equation 4, when some of the slopes (\mathbf{b}_l) go to zero, then corresponding BN parameters (γ_l) go to zeros too. In case some elements of \mathbf{b}_l and the corresponding elements of γ_l do not go to zero, then the elements of \mathbf{b}_l give more flexibility to batchnorm parameters resulting in more representation power to the filters, and as a result, many filters become unnecessary. The degree of sparsity is further enhanced through the application of L_1 regularization to the RReLU slopes. To delve deeper into this, we need a more thorough analysis. Liu et al. (2017) minimizes the L_1 norm on the γ_l given by $\sum_{l=1}^L \sum_{i=1}^N \gamma_l^{\{i\}}$ that will force each element $\gamma_l^{\{i\}}$ to take lower values and therefore the network may lose its representation power. On the other hand, while minimizing L_1 norm on RReLU slopes, although every element of \mathbf{b}_l is compelled to adopt smaller values, the term $b_l^{\{i\}} \gamma_l^{\{i\}}$ remains unconstrained because the regularization is not directly applied to the scaling parameters, γ_l . Thus, RReLU possesses the potential to augment the representational capabilities of every filter within the convolutional layers to a

greater extent than ReLU in scenarios both with and without the application of regularization. Moreover, we have substantiated this assertion through empirical evidence, as detailed in Section 5.5.

2.2 Compatibility of RReLU with other algorithms Featuring ReLU

RReLU is applicable to other architectures as well, where ReLU is used as an activation function. The output of the residual unit of PreAct-ResNet (He et al., 2016b) is given by

$$\mathbf{z}_{l+2} = \mathbf{z}_l + \text{Conv}(\max(0, \gamma_{l+1} \text{Conv}(\max(0, \gamma_l \mathbf{z}_l + \beta_l); \mathbf{W}_l) + \beta_{l+1}); \mathbf{W}_{l+1}). \quad (5)$$

When ReLU is replaced by RReLU, the same is represented by

$$\mathbf{z}_{l+2} = \mathbf{z}_l + \text{Conv}(\mathbf{b}_{l+1} \max(0, \gamma_{l+1} \text{Conv}(\mathbf{b}_l \max(0, \gamma_l \mathbf{z}_l + \beta_l); \mathbf{W}_l) + \beta_{l+1}); \mathbf{W}_{l+1}). \quad (6)$$

Similarly, the proposed RReLU activation can be used along with other compression techniques as well, such as ThiNet (Luo et al., 2017) and MorphNet (Gordon et al., 2018). The main idea of ThiNet (Luo et al., 2017) is to approximate the output of a layer by using a subset of the filters in that layer to remove the rest of the filters safely. For filter selection, they use a data-driven greedy algorithm. One can use RReLU instead of ReLU in the ThiNet architecture to study if one can prune more filters with RReLU, which could be an interesting future study. For shrinking a network, MorphNet (Gordon et al., 2018) considers a sparsifying regularizer $\mathcal{G}(\cdot)$ based on discounting the use of batchnorm parameters,

$$\mathcal{G}(\cdot) = \sum_{l=1}^L \left(C \sum_{i=0}^{I_l-1} |\gamma_{l-1,i}| \sum_{j=0}^{O_l-1} B_{l,j} + C \sum_{i=0}^{I_l-1} A_{l,i} \sum_{j=0}^{O_l-1} |\gamma_{l,j}| \right). \quad (7)$$

Here I_l and O_l denotes the number of input and output channel, respectively, for the l^{th} layer; $A_{L,i}(B_{L,j})$ is an indicator function which equals one if the i^{th} input (j^{th} output) of layer L is not zeroed out. **The same can be done with RReLU in the architecture as well, where the same regularizer $\mathcal{G}(\cdot)$ can be applied. Note that, here RReLU slopes provides better representation power of every filter in the architecture.**

Yang et al. (2020a) propose singular value decomposition (SVD) training to explicitly achieve low-rank DNNs. The authors use sparsity-inducing regularizers on the singular value vector \mathbf{s} of each layer, such that the L_1 regularization on \mathbf{s} can be represented as $L^1(\mathbf{s}) = \sum_i s_i$. Therefore, all the singular values $s_i, \forall i$ shrink simultaneously to take lower values. To mitigate the proportional scaling associated with the L_1 regularization, the authors uses Hoyer regularizer (Hoyer, 2004) defined as $L^H(\mathbf{s}) = \|\mathbf{s}\|_1 / \|\mathbf{s}\|_2 = \sum_i |s_i| / \sqrt{s_i^2}$. However, one can replace the ReLU activations with the proposed RReLU activation while still conducting SVD training to get another degree of freedom as the elements of \mathbf{b}_l can take any values. This will provide higher representation power to every filter¹ which may increase the sparsity even more.

A channel exploration method has been recently proposed in Hou et al. (2022) which repeatedly prunes and regrows the channels throughout the training process. Channel pruning selects the most representative columns from \mathbf{W}_l that can reconstruct the original channel matrix with minimal error, therefore formulated as a column subset selection (CSS) problem. The regrowing stage helps to dynamically re-allocating the number of channels across all the layers under a global channel sparsity constraint. CHEX is shown to have excellent pruning capability, and RReLU combined with CHEX can further improve the sparsity. Therefore, the proposed RReLU need not replace the current sparsifying techniques but can also complement them further to enhance sparsity.

2.3 Applicability of the idea of rotation to GELU activations

Till now, we have discussed how RReLU can be applied to replace ReLU in sparsification techniques. Now, we elucidate how the concept of rotation extends to GELU (Hendrycks & Gimpel, 2016), which is defined by the equation:

$$\sigma_{GELU}(x) = xP(X \leq x) = x\phi(x) = x \cdot \frac{1}{2} \left[1 + \text{erf}\left(\frac{x}{\sqrt{2}}\right) \right]. \quad (8)$$

¹In this work, every filter is represented as a combination of orthogonal singular vectors and singular values.

It is well-established that Transformers exhibit improved performance when employing GELU activations (Radford et al., 2018). To introduce varying slopes in the GELU activation, we propose the rotation of the GELU activation, denoted as $RGELU$, as follows:

$$\mathbf{h}_{l+1} = \sigma_{RGELU}(\mathbf{x}_l; \mathbf{b}_l) = \mathbf{b}_l \mathbf{x}_l \cdot \frac{1}{2} \left[1 + \operatorname{erf}\left(\frac{\mathbf{x}_l}{\sqrt{2}}\right) \right] \quad (9)$$

Therefore, any architecture that uses activations similar to ReLU can use the rotated version of the activation of variable slope. For example, SiLU used in EfficientNets can be replaced by rotated SiLU (RSiLU) using the above idea of rotation. In Fig. 4, we show how RGELU can have any slope compared to GELU, which is fixed at $b_l = 1$. In Sec. 5, we provide results with Vision Transformers and EfficientNet on the ImageNet dataset that prove the intrinsic sparsification properties of RGELU and RSiLU, respectively.

3 Saving memory and FLOPs using RReLU

For an FCNN, considering $\mathbf{W}_l \in \mathbb{R}^{\bar{h}_{l+1} \times \bar{h}_l}$, the total number of parameters at the l^{th} layer is given by $\bar{h}_l \bar{h}_{l+1}$. During the forward pass, the number of multiplications and additions is given by $\bar{h}_{l-1} \bar{h}_l$ and $(\bar{h}_{l-1} - 1) \bar{h}_l$ respectively; therefore, a total of $\approx 2 \bar{h}_{l-1} \bar{h}_l$ FLOPs are needed. If n values of \mathbf{b}_l are zero, then n columns of \mathbf{W}_l can be ignored. So, the memory saving at the l^{th} and the $(l+1)^{th}$ layer are $\bar{h}_{l-1} n$ and $n \bar{h}_{l+1}$ respectively.

The savings in FLOPs for the l^{th} and the $(l+1)^{th}$ layers are approximately $2 \bar{h}_{l-1} n$ and $2 n \bar{h}_{l+1}$.

The savings are even more for the CNN-based ResNets. The memory and FLOPs for 1D-CNN and 2D-CNN were given in Vikas et al. (2021) and Shankar et al. (2021), respectively. Considering L layers in a ResNet architecture, the trainable parameters are given by $\phi = \{\mathbf{W}_1, \dots, \mathbf{W}_L\}$ where $\mathbf{W}_l \in \mathbb{R}^{c_{l+1} \times c_l \times k \times k}$ is the filter for the l^{th} layer of a 2D CNN. Here, c_l and c_{l+1} represent the number of input and output channels at the l^{th} layer, respectively, and k is the dimension of the filter. The input and output for the l^{th} layer are $\mathbf{h}_l \in \mathbb{R}^{c_l \times \bar{h}_l^w \times \bar{h}_l^h}$ and $\mathbf{h}_{l+1} \in \mathbb{R}^{c_{l+1} \times \bar{h}_{l+1}^w \times \bar{h}_{l+1}^h}$ respectively. Here, $(\bar{h}_l^w, \bar{h}_l^h)$ and $(\bar{h}_{l+1}^w, \bar{h}_{l+1}^h)$ are spatial dimensions (width, height) of the input and the output respectively. The total number of multiplication for the l^{th} layer is $c_l k^2 \bar{h}_{l+1}^w \bar{h}_{l+1}^h c_{l+1}$ and the total number of addition for the l^{th} layer is $(c_l - 1)(k^2 - 1) \times \bar{h}_{l+1}^w \bar{h}_{l+1}^h c_{l+1}$. The total count of FLOPs for the l^{th} layer of a real-valued 2D CNN is the summation of the number of multiplication and addition that is roughly twice the number of multiplication given by $2 c_l k^2 \bar{h}_{l+1}^w \bar{h}_{l+1}^h c_{l+1}$. Because of the addition of residue in the ResNet structure, if there is a residual connection at the l^{th} layer, an extra of $c_{l+1} \bar{h}_{l+1}^w \bar{h}_{l+1}^h$ additions are required. At l^{th} convolution layer, if the input to RReLU at the l^{th} layer has c_{out}^l channels and n entries of \mathbf{b}_l are insignificant, then only $(c_{l+1} - n)$ channels remain significant. This needs to save only $(c_{l+1} - n) c_l k^2$ parameters for the l^{th} layer. The computation for these reduced $(c_{l+1} - n)$ filters at the l^{th} layer is only $2 c_l k^2 \bar{h}_{l+1}^w \bar{h}_{l+1}^h (c_{l+1} - n)$ and the same at $(l+1)^{th}$ layer is given by $2(c_{l+1} - n) k^2 \bar{h}_{l+2}^w \bar{h}_{l+2}^h c_{l+2}$.

4 RReLU against Adversarial attacks

Deep neural networks are susceptible to adversarial attacks, wherein a seemingly minor malicious alteration in the input can lead to the network misclassifying the data point. Numerous techniques have been investigated with the aim of fortifying neural networks against such vulnerabilities, leading to the concept of adversarial robustness in the network (Cisse et al., 2017; Tramèr et al., 2017). We briefly investigate the adversarial robustness characteristics of networks with RReLU activation. Considering a function $f : \mathcal{X} \rightarrow \mathbb{R}^C$ as a neural network classifier with C classes, (Cohen et al., 2019; Hein & Andriushchenko, 2017; Salman et al.,

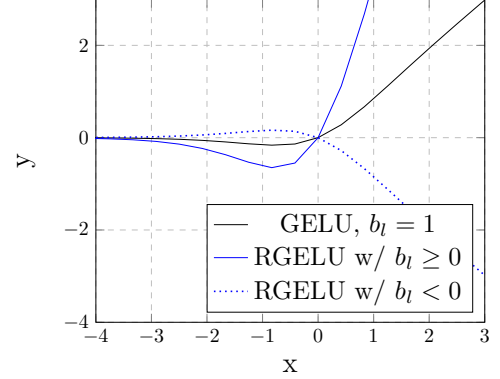


Figure 4: Rotated GELU activation $\sigma_{GELU}(\mathbf{x}_l; \mathbf{b}_l)$

2019) showed that Lipschitzness of f is closely related to its robustness. Yang et al. (2020b) demonstrated that a network could achieve better adversarial robustness by imposing an upper bound/constraint on the network’s local Lipschitz constant (LLC). A smaller LLC indicates better adversarial robustness (Yang et al., 2020b; Tholeti & Kalyani, 2022). Note that Lipschitzness is a function of the gradients of the function f , which in turn is a function of the slopes of the RReLU. A function $f : \mathbb{R}^m \rightarrow \mathbb{R}^n$ is said to be Lipschitz continuous if $\forall \mathbf{x}, \mathbf{y} \in \mathbb{R}^m$,

$$|f(\mathbf{x}) - f(\mathbf{y})| \leq L_p \|\mathbf{x} - \mathbf{y}\|_q \quad (10)$$

where

$$L_p = \sup\{\|\nabla f(x)\|_q : x \in \mathbb{R}^m\} \quad (11)$$

is the Lipschitz Constant (LC), $\nabla f(x)$ is gradient of function $f(x)$, $1/p + 1/q = 1$, $1 \leq p$ and $q \leq \infty$ (Latorre et al., 2020; Paulavičius & Žilinskas, 2006). Motivated by the fact that many of the RReLU slopes tend to take smaller values than one, we believed that the local Lipschitz constant for networks with RReLU should have lower values than the local Lipschitz constant for networks with ReLU. Therefore, the local smoothness should be more for architectures with RReLU. Yang et al. (2020b) also demonstrate that the usual robust training methods such as adversarial training (Madry et al., 2017), robust self-training (Raghunathan et al., 2020), and TRADES (Zhai et al., 2019) impose a high degree of local smoothness and therefore are most robust. However, these three methods have a large gap between training and test accuracies as well as adversarial training and test accuracies, leading to poor generalization of the robust methods. As we do not perform any adversarial training, the networks’ generalization capability with RReLU is unaffected. Here, we study the adversarial robustness of RReLU by computing its LLC as it involves the gradient of the function $f(x)$ given by $\nabla f(x)$, which in turn is a function of RReLU slopes \mathbf{b}_l . Based on the results in subSec. 5.10, it seems that the architectures with RReLU are inherently more robust than those with ReLU.

5 Results and discussion

In order to demonstrate the effectiveness of our proposed method, we have conducted extensive investigations using various architectures, including a fully connected dense network, ResNet architectures (He et al., 2016a;b) with depths of 20, 56 layers, and WideResNet (Zagoruyko & Komodakis, 2016) with depths of 40 and 16, and a widening factor of 4. Inspired by He et al. (2016b), we have used improved ResNet architectures to efficiently train deeper ResNets (i.e., with depth 110 and 164). This architecture has identity mapping between two ResNet units where the convolution layer follows the ReLU layer, and we consider this as the baseline. As the activation is before the convolution layer, we name them ResNet-110-pre and ResNet-164-pre for depth 110 and 164, respectively.

We tested our method on various standard datasets such as MNIST, SVHN, CIFAR-10, and CIFAR-100. To evaluate our method, we compared its performance to the baseline performances of ResNet and WideResNets². Towards the end, to show the efficacy of the proposed method and to strengthen our claims, we have demonstrated the results on the Imagenet dataset with both WideResNet and Transformer architectures (Vaswani et al., 2017). The experiments with Transformer architecture with the Imagenet dataset are conducted using an NVIDIA-A100 GPU, while the rest of them are conducted on a single NVIDIA-GeForce 2080 Ti GPU.

Even though the number of trainable parameters increases slightly in the architectures with RReLU, introducing RReLU can discard a significant amount of weights/filters. As the optimization process is sensitive towards \mathbf{b}_l , the convergence is comparatively slow and, therefore, trained for more time. [When some elements of the trainable \$\mathbf{b}_l\$ take very small values, the resulting network act as a sparse model. Research conducted by Kuznedelev et al. \(2023\) demonstrates that sparse networks exhibit a slower convergence rate and derive greater advantages from prolonged training sessions.](#) Hence, while conventional models described in the literature undergo training for 200 epochs, models utilizing RReLU are trained for an extended duration of 1200 epochs. For a fair comparison, ReLU models are also trained for 1200 epochs, and the corresponding accuracy values are listed in the 2nd row of Table 1. [Please note that the models do not show a notion of overfitting as the validation accuracy keeps increasing till 1200 epochs.](#) The last row of Table 1 represents

²as reported by Idelbayev; Kuen; Liu

Dataset	MNIST	CIFAR-10					CIFAR-100					SVHN
Architecture	FCNN	ResNet-20	ResNet-56	ResNet-110-pre	ResNet-164-pre	WRN-40-4	ResNet-20	ResNet-56	ResNet-110-pre	ResNet-164-pre	WRN-40-4	WRN-16-4
Acc ReLU (standard)	–	91.25	93.03	93.63	94.58	95.47	68.20	69.99	74.84	75.67	78.82	97.01
Acc ReLU (more training)	98.33	93.12	94.45	95.33	95.51	96.18	67.27	72.91	75.23	78.31	79.75	96.75
#Params ReLU	0.10	0.27	0.85	1.7	1.7	8.9	0.27	0.85	1.7	1.7	8.9	2.78
#FLOPs ReLU	0.40	81	251	505	489	2605	81	251	505	489	2605	944
Filters pruned (%)	4.8	3.86	8.78	6.05	45.34	43.36	0.0	10.32	1.88	22.63	17.99	20.88
Acc RReLU (post-pruning)	98.24	92.86	94.11	95.11	95.10	96.01	67.69	71.40	74.87	77.85	80.19	96.77
#Params RReLU	0.09	0.25	0.78	1.59	0.85	3.26	0.27	0.798	1.69	1.48	7.23	1.86
#FLOPs RReLU	0.38	78	188	454	309	1245	81	175	487	409	1841	675

Table 1: Performance of RReLU in terms of accuracy, number of trainable parameters, and computation power (in FLOPs). [Architectures with both ReLU and RReLU are trained from scratch without using any regularizer.](#) The number of parameters and FLOPs are in Millions (Mn).

the accuracy of networks when trained with RReLU. We prune the RReLU slopes using cross-validation such that the accuracy does not degrade after pruning. Comparing the accuracy of RReLU (in the last row) and ReLU (in the second row), one can observe that with RReLU, one can achieve an accuracy very close to ReLU even though we offer significant saving in memory and computation, which is evident by comparing #Params and #FLOPs for ReLU and RReLU.

Note that after 1200 epochs of training, the slight gap between the accuracies of ReLU and RReLU is because of slower convergence and not because of sparsification/compression. To empirically prove this, we trained ResNet20 and ResNet56 with RReLU for even higher (2000) training epochs; we achieved an accuracy of 93.25 and 94.14, which is comparable to the accuracy of 93.12 and 94.45 of respective architectures with ReLU. The WideResNet architecture WRN-40-4 for CIFAR10 and CIFAR100 datasets are trained for 400 epochs, and WRN-16-4 for the SVHN dataset is trained for 1000 epochs. All the architectures are trained using a Cosine Annealing (CA) learning rate (lr) scheduler.

5.1 More training improves the validation accuracy of the networks

Here, we make an interesting observation - when the networks are trained for a higher duration, the performance improves significantly for most of them, as highlighted in the second row in Table. 1. This observation is consistent with the findings of Nakkiran et al. (2021), which suggest that increasing the duration of training can be beneficial. The distribution of batchnorm parameters (γ_l) changes too from 200 epochs to 1200 epochs. Without employing any regularizer, an extended training duration compels a greater proportion of the elements in γ_l to approach zero. As illustrated in Figure 6a, following 200 training epochs, there are approximately 50 elements in γ_l in close proximity to zero. However, with prolonged training, this count rises to approximately 270, as depicted in Figure 6b. Hence, the augmentation of training duration facilitates a more pronounced adjustment of the γ_l values, leading to improved representation. When employing RReLU in the architecture, the count of elements of γ_l in proximity to zero further escalates, reaching an approximate value of 400, as depicted in Figure 6c. This observation suggests that a network equipped with RReLU attains greater flexibility, yielding a comparable representation capability with fewer filters compared to a basic ReLU-based ResNet architecture.

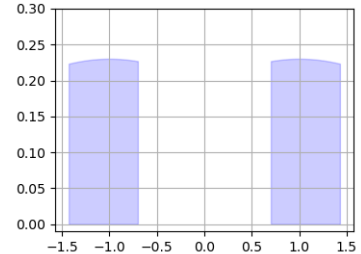


Figure 5: Initial Distribution of RReLU slopes (b_l)

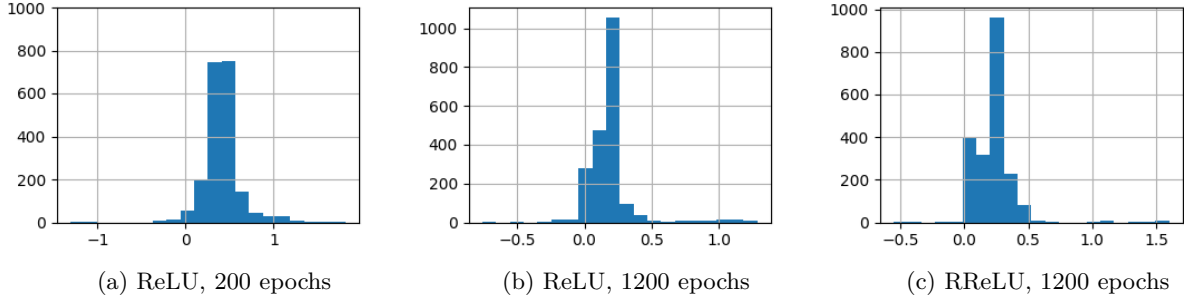


Figure 6: Subfig. (a)-(c) are the distribution of batchnorm parameters γ_l after the training when the architecture considered is ResNet56. Subfig. (a)-(b) shows the effect of more training on γ_l . Subfig. (c) shows the distribution of γ_l when ResNet56 is trained with RReLU for 1200 epochs.

5.2 Initialization of the network parameters

In this experimental setup, the weights/filters are initialized using the Kaiming He initialization method (He et al., 2015). We found that the right initialization of the RReLU slopes (\mathbf{b}_l) is crucial for effectively training the proposed method. When slopes are initialized randomly with a zero mean Gaussian distribution, many of the slopes \mathbf{b}_l are initialized with very small values and converge to values close to zero very soon, and therefore, the whole network converges to a sub-optimal solution. Therefore, it is imperative to implement an effective initialization scheme for the slopes to ensure that the network has an adequate convergence window before certain slopes approach zero. Therefore, the slopes (\mathbf{b}_l for all $l \in L$) are initialized with a truncated Gaussian Mixture Model (GMM) with a mean of $\{+1, -1\}$ and a variance of 3, which is depicted in Fig. 5. The utilization of the GMM-type initialization for \mathbf{b}_l provides the slopes with a more extended duration for convergence, given that they are initialized with substantial values. After training, the RReLU slopes converge to a distribution where many elements of \mathbf{b}_l tend towards zero, as can be observed in Fig. 7 across different architectures and datasets.

5.3 Distribution of RReLU slopes \mathbf{b}_l

Fig. 7 shows the converged RReLU slopes (\mathbf{b}_l) after the training for different architectures when trained with CIFAR10 and CIFAR100 datasets. A comparison of Fig. 7c and Fig. 7g reveals that for a relatively more challenging task, such as CIFAR100 classification using the ResNet-110-pre architecture, a smaller number of filters can be pruned using RReLU compared to a relatively easier task like CIFAR10 classification. Furthermore, the degree of pruning is more pronounced for a deeper architecture such as ResNet-164-pre in Fig. 7d than ResNet-110-pre in Fig. 7c. Readers are encouraged to check the distribution of slopes \mathbf{b}_l for WideResNets in Fig. 14 in the Appendix, which shows that many filters are made redundant by the use of RReLU. Fig. 15 in the Appendix shows the distribution of BN parameters γ_l when different architectures are trained with CIFAR10 and CIFAR100 datasets. In the latter part of the paper, we discuss the potential range of values, both γ_l and \mathbf{b}_l can take in Fig. 10.

5.4 Discussion on intrinsic sparsity property of RReLU

Table 1 presents the percentage of filters that are discarded when utilizing the RReLU activation function. Additionally, a comparison is made between the number of network parameters and FLOPs when using RReLU versus the conventional ReLU activation function. Finally, the paper reports the accuracy achieved after discarding unnecessary weights/filters.

The first experiment uses a fully connected neural network (FCNN) with a hidden layer of 500 neurons for MNIST classification. Both ReLU and RReLU architectures are trained for 300 epochs using the same Adam optimizer and achieve a similar range of accuracy. After training, RReLU slopes \mathbf{b}_l less than a predefined

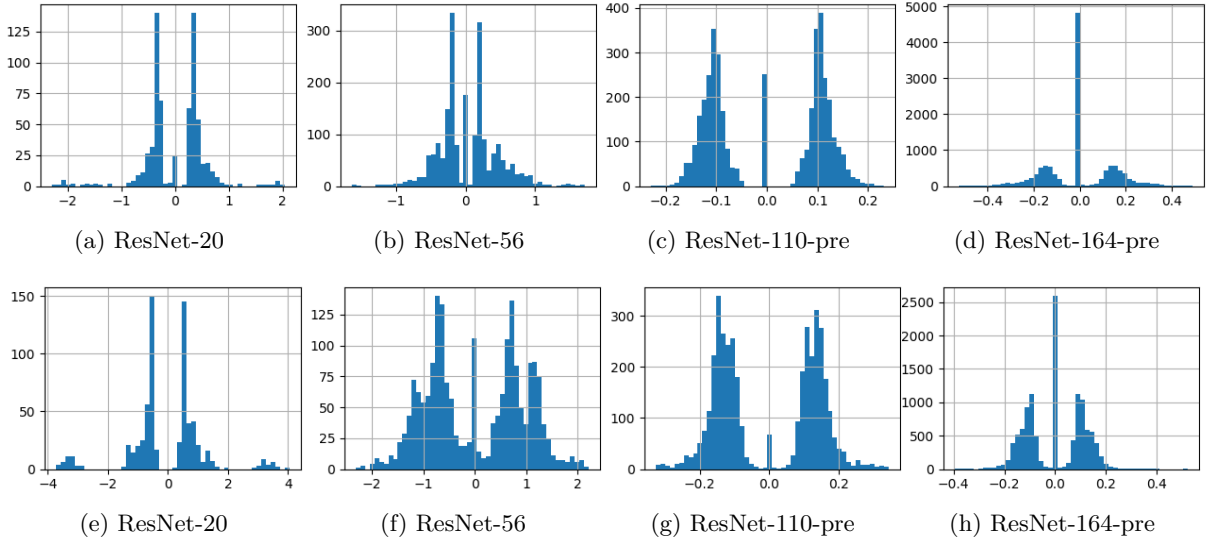


Figure 7: Distribution of RReLU slopes (\mathbf{b}_l) with CIFAR-10 (top) and CIFAR-100 (bottom).

threshold ζ can be made zero without degrading performance. By setting ζ by cross-validation³, 24 out of 500 \mathbf{b}_l with values less than $\zeta = 1.0$ are dropped, making 4.8% of the weight matrix at the hidden layer unnecessary. The savings are even greater when the architectures are deeper or have more parameters due to convolution operation.

With the CIFAR-10 dataset, the ResNet-164-pre architecture achieves an accuracy of 95.10% with RReLU, while ReLU achieves 95.51%. The proposed RReLU method leads one to discard 45.34% of the total filters, leading to significantly improved sparsity and computational efficiency. The number of parameters reduces from 1.7 Mn to 0.85 Mn, and the number of FLOPs reduces from 489 Mn to 309 Mn. Therefore, RReLU saves 49.1% in memory and **36.81%** in computation without a regularizer. Interestingly, for a not-so-deep but wider architecture like WRN-40-4 (depth 40, widening factor 4), which has 8.9 Mn trainable parameters, the proposed RReLU activation saves 63.37% in memory and **52.20%** in computation for CIFAR-10. While saving memory and computation, the WRN-40-4 architecture with RReLU does not compromise on accuracy; for example, it achieves an accuracy of 96.01% comparable to the 96.18% achieved with ReLU. The performance of the proposed RReLU activation function is evaluated on CIFAR-100 and SVHN datasets, and the outcomes are presented in Table 1, demonstrating consistently noteworthy results.

5.5 RReLU enhances the representation capability of the filters

To demonstrate that RReLU provides extra representation capability to batchnorm parameters, we first establish a baseline using the work by Liu et al. (2017), where the authors learn efficient convolutional networks through network slimming. We denote it by ResNet-164-L1BN, where the authors claim that L_1 regularization imposed on the batchnorm parameters, γ_l , leads to an increased number of γ_l values near zero. Note that Liu et al. (2017) trained the ResNet164-L1BN model for 160 epochs, after which only 31% of the filters could be removed without any degradation in accuracy (94.8%), which resulted in 19.3% saving in memory and 26.6% saving in FLOP. We have observed earlier that sufficient training gives rise to better convergence of network parameters, resulting in better sparsity and validation accuracy. Therefore, we train the same model for 400 epochs and call it ResNet-164-L1BN-MT (MT: more training), after which 44% of the filters could be removed without any degradation in accuracy (95.1%) as reported in Table 2 (third column). **In the fourth column of Table 2, without any use of a regularizer, the proposed RReLU (ResNet-164-RReLU) can prune 31.96% of the filters with even better accuracy (95.54%) than ResNet-164-L1BN-MT.**

³The value of ζ is picked such that the performance does not degrade after the pruning. The values we found for ζ via cross-validation are given in Table. 11 in the Appendix.

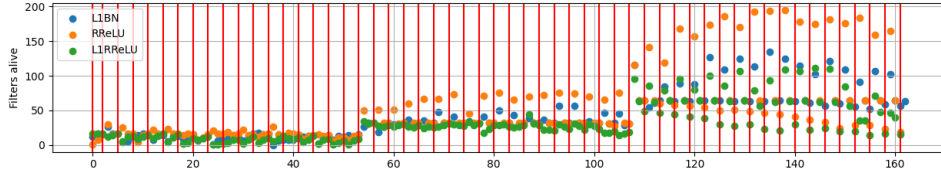


Figure 8: Filters alive at different depth for ResNet-164 and ResNet-164-RReLU

While ResNet-164-L1BN-MT achieves 32.33% saving in memory and 26.38% saving in computation, the proposed ResNet-164-RReLU achieves a saving of 35.92% in memory and 25.97% in FLOP. All the models in Table 2 are trained for 400 epochs for a fair comparison. From these results, it shows that With RReLU, the models can achieves similar sparsity as L1BN-MT without using any regularizer. One may inquire as to why L1BN-MT exhibits a higher number of pruned filters but a similar degree of savings compared to RReLU. The explanation lies in the fact that toward deeper layers, RReLU primarily targets larger filters of size 3×3 , whereas L1BN-MT prunes both 3×3 and 1×1 filters. In Fig. 8, the vertical red lines denote the depths where the convolution operation uses 3×3 filters while the rest of the convolution operations use filters with kernel size 1. It is evident that within the higher depths, RReLU achieves a higher degree of sparsity, resulting in greater savings in memory and FLOP compared to the number of pruned filters.

Whereas ResNet-164-RReLU has RReLU without any regularizer, ResNet-164-L1RReLU uses a L_1 regularizer with a sparsity regularizer of $s = 5e^{-5}$. The proposed ResNet-164-L1RReLU achieves even higher accuracy with a great saving of 64.67% in memory and 52.96% in FLOP. The proposed ResNet-164-L1RReLU achieves an accuracy of 95.25% which is very close to a ResNet-164 model trained with ReLU. As shown in Fig. 8, the ResNet-164-L1RReLU achieves higher degree of sparsity within the ranger of higher depth both in terms of bigger (3×3) and smaller (1×1) filters, resulting in higher savings.

Methods	Baseline	Pruning methods		
Architecture	ResNet-164	ResNet-164-L1BN-MT (Liu et al., 2017)	ResNet-164-RReLU (Proposed)	ResNet-164-L1RReLU (Proposed)
Acc (with CIFAR10)	95.77	95.10	95.54	95.25
Filters pruned (%)	—	44	31.96	57.44
Params in Mn(% saving)	1.67	1.13(32.33%)	1.07(35.92%)	0.59(64.67%)
FLOPs in Mn(% saving)	489	360(26.38%)	362(25.97%)	230(52.96%)

Table 2: Pruning capability of RReLU. All sparse models are trained for 400 epochs before sparsification. Percentage values inside parentheses indicate corresponding savings.

Comparing Fig. 9b with Fig. 9a shows that without regularization, the number of elements of γ_l close to zero is 1600, whereas with regularization, this number has increased to 4000. Without any use of regularizer, the proposed RReLU (ResNet-164-RReLU) has 2500 elements of γ_l close to zero lesser than the ResNet-164-L1BN-MT, as depicted in Fig. 9c. At the end of 400 epochs, ResNet-164-L1BN-MT has more γ_l parameters close to zero than ResNet-164-RReLU because of the L_1 regularization applied to the γ_l . The introduction of L_1 regularization to the RReLU slopes, denoted as ResNet-164-L1RReLU, leads to a pronounced enhancement in sparsity, as evidenced in Figure 9d. The implementation of regularization on \mathbf{b}_l yields a substantial increment in the number of elements within γ_l that approach zero, with this count reaching 6200.

In Fig. 10, we show the type of values \mathbf{b}_l and γ_l take after training ResNet-164-L1RReLU. Out of 54 residual blocks, we pick 4 blocks at random and plot \mathbf{b}_l (y-axis) against γ_l (x-axis)⁴. Given that the regularization is applied to \mathbf{b}_l , it compels these parameters to adopt smaller values. However, as the elements of γ_l are not regularized and can hence assume a wide range of values, the term $\gamma_l \mathbf{b}_l$ can take any value in the real line as shown in the figures. In every block, we see that when \mathbf{b}_l takes significant values, γ_l takes a range of values, giving a higher representation power to every filter. Therefore, in our approach, we prune the

⁴In Fig. 16 in the Appendix, we show such plots for more blocks.

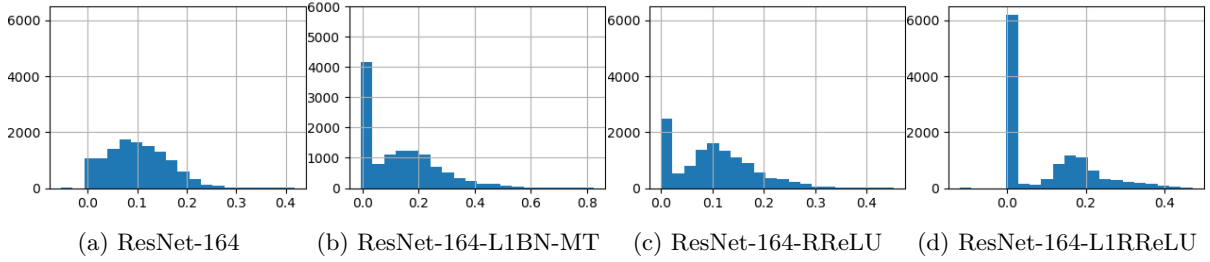


Figure 9: Effect of RReLU on BN scaling parameters γ_l . (a) ResNet164 (b) ResNet164-L1BN-MT (c) ResNet164 with RReLU as activation (d) ResNet164 with RReLU as activation and L_1 regularization imposed on \mathbf{b}_l .

filters only based on the values of \mathbf{b}_l . If we look at Fig. 9b for ResNet-164-L1BN-MT, we see that, when L_1 regularization is applied on γ_l , many of the batchnorm parameters γ_l are pushed to take values in the range $0 < \gamma_l^i \leq 0.1$. However, looking at the same range in Fig. 9c and 9d while using RReLU, we see that the number of elements of γ_l in that range is less. These values tend to either shift towards higher magnitudes or concentrate around values close to zero, indicating more flexibility with RReLU.

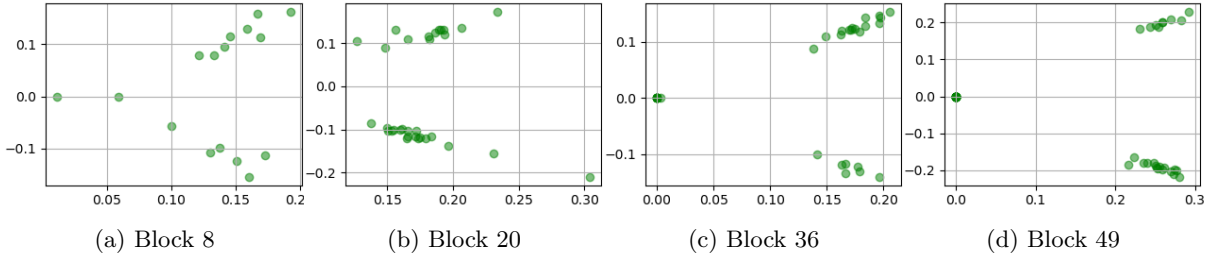


Figure 10: Plot of RReLU slopes (\mathbf{b}_l) along y-axis vs. BN parameters (γ_l) along x-axis in different residual blocks of ResNet-164-L1RReLU.

Also note that, with more depth, more number of filters could be pruned as more number of (\mathbf{b}_l, γ_l) is close to zero⁵. For example, in 8th residual block (Fig. 10a), which consists of shallow layers, there are relatively few slopes in proximity to zero, limiting the pruning capacity. In contrast, when examining deeper layers, such as the 49th block, numerous pairs of (\mathbf{b}_l, γ_l) gravitate towards zero, indicating a greater potential for filter pruning.

Following equation 3, one can observe that when the L_1 regularization is applied to the batchnorm parameters γ_l , it enforces all the elements of γ_l to take lower values. This constraint may limit the representation capacity of the ResNet-164-L1BN-MT model. But with RReLU, there is no such restriction on γ_l or \mathbf{b}_l , and RReLU provides another degree of freedom by the slopes \mathbf{b}_l . Therefore, When \mathbf{b}_l is significant, the elements of γ_l take an unconstrained range of values, e.g. in Fig. 10b. It improves the representation power of the corresponding filters. Therefore, it inherently enables a greater number of parameters of \mathbf{b}_l to approach zero, leading to disregarding corresponding filters, all achieved without the need for explicit regularization, thus resulting in implicit sparsification.

In Fig. 11, we present the top 1% accuracy vs. FLOP reduction trade-off for the ResNet-164 model. The FLOP reduction signifies the difference between the FLOP count of the ResNet-164 and the FLOP count of the models employing various sparsifying methods, as depicted in Figure 11. Enhanced performance is indicated by a positioning closer to the upper-right quadrant of the graph, as it indicates higher accuracy while using lower no of FLOPs. Without using a regularizer, the RReLU provides same FLOP reduction as L1BN-MT with a little higher accuracy, indicating that RReLU provides intrinsic sparsification. Further,

⁵This trend is visible in Fig. 16 of the Appendix.

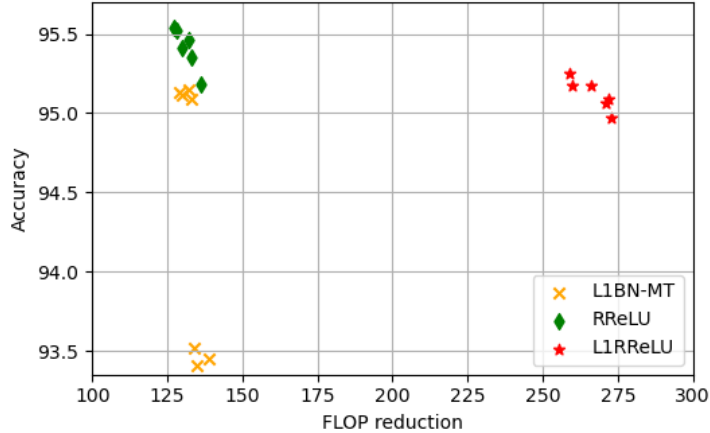


Figure 11: Acc vs FLOP reduction. The proposed methods (RReLU, L1RReLU) are compared with L1BN-MT (MT: more training)

when L_1 regularization is applied on RReLU slopes, L1RReLU provides the best FLOP reduction with a same level of accuracy.

With its excellent sparsification capability, decomposed training (Yang et al., 2020a) achieves exceptional speedup, keeping the accuracy the same. Whereas decomposed training maintains an accuracy of 93.28% for ResNet56, we achieve an accuracy of 94.11% with RReLU (without any regularization). As RReLU demonstrates inherent sparsification properties, it can be seamlessly integrated into the architectures employed in the study by Yang et al. (2020a) in conjunction with decomposed training techniques. This integration has the potential to yield significantly improved speedup and enhanced accuracy. In the below paragraph, we show it can be applied to another recent structural pruning work by Hou et al. (2022).

5.6 RReLU combined with other structural pruning methods improves sparsity

Here we show that when RReLU is combined with the structural pruning methods such as CHEX Hou et al. (2022), the sparsity further improves. The pruning and regrowing for the CHEX method are performed during the training after every $\Delta T = 2$ time step. CHEX considers ResNet50 for performing classification on the ImageNet Dataset. ResNet50 on the ImageNet classification task achieves an accuracy of 76.13% using a GFLOP count of 4.09. The ResNet50 architecture with RReLU reduces the GFLOP to 3.45 without using any regularizer. This shows that RReLU can provide sparsity intrinsically. Here, both the architectures with ReLU and RReLU, respectively, are trained for 250 epochs. We have observed that instead of the usual multi-step learning rate (LR) scheduler, if the cosine annealing LR scheduler is used, then the accuracy improves to 76.28% with 3.15 GFLOPs. The improved performance indicates that if trained well with appropriate hyperparameters and proper initialization, the architectures with RReLU can have better accuracy than ReLU with a lesser number of GLOPs within the same number of time steps.

We acknowledge that compared to recent sparsity-inducing methods such as CHEX, RReLU provides less sparsity. However, it’s crucial to recognize that the sparsity induced by RReLU is intrinsic. As highlighted in our paper, RReLU is an activation function that inherently promotes sparsity and is not a pruning technique. Consequently, RReLU can be effectively combined with various structured pruning methods to enhance sparsity, as each filter has better representation power with RReLU. To validate this, we have integrated RReLU with CHEX and compared the GFLOP counts for ResNet50 with ReLU and RReLU below.

With a target sparsity of $s = 70\%$, the baseline (CHEX w/ ReLU) with ResNet50 on ImageNet classification achieved an accuracy of 76.28% with a GFLOP count of 1.35 when trained from scratch using the codebase

Methods	Accuracy	GFLOPs
ReLU (multistep LR)	76.13%	4.09
RReLU (multistep LR)	75.22%	3.45
RReLU (cosine annealing)	76.28%	3.15
CHEX w/ ReLU ($s = 70\%$, cosine annealing)	76.28%	1.35
CHEX w/ RReLU ($s = 70\%$, cosine annealing)	75.48%	1.12
CHEX w/ ReLU ($s = 50\%$, cosine annealing)	77.98%	2.49
CHEX w/ RReLU ($s = 50\%$, cosine annealing)	77.58%	2.20

Table 3: Comparison between (i) ReLU (ii) RReLU (ii) CHEX, and (iv) RReLU combined with structured pruning method CHEX for ResNet50 on ImageNet dataset.

and the hyperparameters the authors have provided⁶. When CHEX is combined with RReLU (CHEX w/ RReLU), the architecture reduces the computation to 1.12 GFLOPs, as shown in Table. 3, corroborating our claim. Further, with a target sparsity of $s = 50\%$, CHEX reduces the computation from 4.09 GFLOPs to 2.20 GFLOPs, but when CHEX is combined with RReLU, it reduces the computation to 2.20 GFLOPs. This shows that RReLU improves the sparsity when combined with existing structured pruning techniques. The detailed results are provided in Table. 3.

5.7 RReLU as the coarse feature extractor

During training, the learned weights/filters are tuned to extract finer features of the input. The RReLU activation function is observed to extract the coarse features where the weights/filters are random. In order to substantiate this claim, we conducted an experiment whereby only the RReLU slopes (\mathbf{b}_l) are trained for 500 epochs. At the same time, the weights are fixed, following initialization with the Kaiming He method (He et al., 2015). The outcomes indicate that while a neural network architecture with untrained weights and a ReLU activation function fails to learn anything, an architecture with solely learned \mathbf{b}_l can attain some degree of learning. Specifically, ResNet-56 with only the learned \mathbf{b}_l (and untrained weights) yielded an accuracy of 51.42% with the CIFAR-10 dataset, and one can remove 7.09% of the filters using $\zeta = 0.1$, as shown in Table 4.

Dataset	CIFAR-10		CIFAR-100	
	ResNet20	ResNet56	ResNet20	ResNet56
Architecture				
Acc ReLU (standard)	93.03	93.63	68.20	69.99
Acc (1^{st} -step)	45.12	51.42	8.02	10.54
Filters ignored (%)	5.35	7.09	6.84	7.44
#Params RReLU	0.24	0.72	0.23	0.72
#FLOPs RReLU	72.5	220	70.29	216
Acc (2^{nd} step)	91.93	92.82	66.68	66.39

Table 4: RReLU extracts the coarse features with \mathbf{b}_l being only the trainable parameters.

These findings suggest that the RReLU activation function, particularly its learned slopes, extracts the coarse features of the inputs in terms of the untrained filters in the case of CNNs. Fig. 12 shows the histogram of the RReLU slopes of ResNet-56 after training. Once the RReLU is used as a coarse feature extractor, one can drop those RReLU that have nearly zero slopes and prune their corresponding filters. We can then train the remaining weights and retrain the slopes to attain the finer features. After the 2^{nd} step, the models tend to achieve similar accuracy as the baseline, as seen in Table 4.

⁶<https://github.com/zejiangh/Filter-GaP/tree/main>

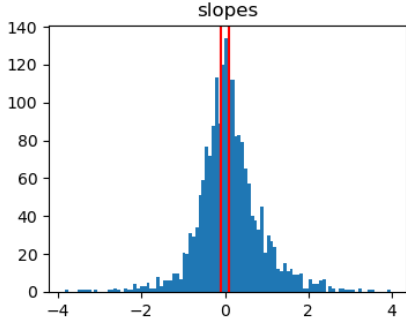
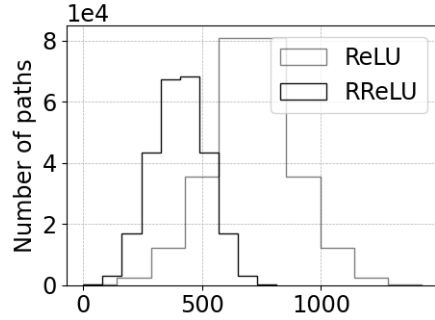
Figure 12: Distribution of \mathbf{b}_l for ResNet-56 with CIFAR-10.

Figure 13: Distribution of filter-path length for WRN-40-4 with CIFAR-100.

5.8 Features choose the shortest path length

Veit et al. (2016) demonstrate residual networks as an ensemble of independent paths, and the study show that only shorter paths carry gradients despite using deeper architecture. Our study supports these findings as we observe that features not only try to pass through shorter paths, but they try to pass through a lesser number of filters as well. While Veit et al. (2016) define path-length as the number of layers the input features pass through, we define *filter-path length* as the number of filters the features pass through. For a WRN-40-4 with ReLU activation, most paths have a filter-path length between 300 to 1100, but using RReLU, we observe a reduction in filter-path length, with most paths having lengths between 100 to 500, as shown in Fig. 13. This shows that RReLU activation allows features to pass through fewer filters, resulting in saved memory and computation.

5.9 Scalable across larger dataset and various architectures

In this part, we show results with the benchmark ILSVRC-2012 (ImageNet-1k) dataset in Table. 5. For testing with ImageNet-1k, we consider three architectures: (i) a WideResNet with depth 50 and widening factor 2 denoted by WRN-50-2, (ii) a Vision Transformer with 12 layers, a width of 384, the MLP width of 1536, and patch-size of 16 denoted by VIT-s16 (Steiner et al., 2021), and an (iii) EfficientNet. For training WRN-50-2, we closely follow the official implementation⁷ for image classification with ImageNet dataset with standard PyTorch models. We have selected WRN-50-2 due to its superior performance compared to considerably deeper ResNets such as ResNet-152. We do not use pre-trained parameters for initializing the network and train WRN-50-2 for both ReLU and RReLU from scratch. In both scenarios, whether utilizing ReLU or RReLU activation functions, the architectures of WRN-50-2 undergo training for a total of 120 epochs, the same as the one considered in the official PyTorch repository.

VIT-s16 was successfully trained on ImageNet by Dosovitskiy et al. (2020), attaining excellent results compared to familiar convolutional architectures. The VIT-s16 architecture uses only the Encoder block of a Transformer, which consists of 12 blocks, each having a Multi-head-dot-product-attention, a multi-layer perceptron (MLP) block and two Dropout layers and two Layer-normalization layers⁸ Even though Dosovitskiy et al. (2020) proposed Vision Transformer, they published codes only for fine-tuning and pre-trained models. In a subsequent study by Steiner et al. (2021), the researchers conducted a thorough investigation into the relationship between the amount of training data, model regularization/data augmentation, model size, and compute budget. They made their code base available with a configuration (Beyer et al., 2022) to train plain VIT baselines from scratch for ImageNet-1k. In our research, we utilized this framework to present results with the VIT-s16 model. This plain VIT baseline uses standard data augmentation and no sophisticated regularization techniques such as augmentation or regularization pipeline. It does not use any pre-training

⁷<https://github.com/pytorch/examples/tree/main/imagenet>

⁸For detailed architecture, please refer to https://github.com/google-research/big_vision.

procedure. The ViT-s16 model for ReLU is trained for 300 epochs, whereas for better convergence of RReLU slope, ViT-s16 with RReLU is trained for 400 epochs.

EfficientNet has shown superior performance post-ResNet and is famous for efficient computation. For example, for a similar accuracy, EfficientNet-b1 is 7.6x smaller and 5.7x faster than ResNet-152 Tan & Le (2019). EfficientNet uses (i) depthwise separable convolution and (ii) sequential squeeze and excitation in an inverted bottleneck residual block along with intermediate expansion operation and therefore is a better version than MobileNet which has only depthwise separable convolution. Therefore, we proceeded with comparisons only against EfficientNet, as it represents a superior architecture than MobileNet Howard et al. (2017) for studying the performance of RReLU. EfficientNet uses Sigmoid Linear Unit (SiLU) activation. We show the intrinsic sparsity achieved by using the idea of rotation in one of the EfficientNet architecture i.e. EfficientNet-b4. We replace SiLU with rotated SiLU (RSiLU) and train it. The EfficientNet architectures with ReLU are trained for 400 epochs, whereas we report the performance of EfficientNet with RSiLU after 500 epochs.

Arc	Activation	Filters ignored (%)	Accuracy	Params(Mn)	Pruned	FLOP(Mn)	Pruned
WRN-50-2	ReLU	-	76.682	67.4	-	21563	-
WRN-50-2	RReLU	25.34	76.58	55.2	18.1%	18648	13.5%
ViT-s16-MLP	GELU	-	77.51	14.2	-	28.3	-
ViT-s16-MLP	RGELU	6.32	80.1	13.2	6.32%	26.5	6.32%
EfficientNet-b4	SiLU	-	82.80	19.3	-	4200	-
EfficientNet-b4	RSiLU	16.83%	81.67	17.2	10.9%	3500	16.66%

Table 5: Applying Rotation on ReLU, GELU, and SiLU activation with Imagenet dataset.

While WRN-50-2 architecture uses ReLU, each MLP block of ViT-s16 contains two dense layers with a GELU non-linearity in between two layers. So, for WRN-50-2, we have used RReLU instead of ReLU; for ViT-s16, we have used RGELU instead of GELU. In Table 5, we demonstrate the sparsity property of RReLU or RGELU. Training WRN-50-2 with RReLU for ImageNet demonstrated the implicit regularization property of RReLU, allowing for the removal of 25.34% of the filters. This led to a 18.1% reduction in parameters and a 13.5% reduction in FLOPs, keeping the performance the same. The ViT-s16 architecture boasts a total parameter count of 22.14 million, with 14.2 million parameters dedicated to the MLP component, while the remaining parameters are attributed to the multihead-dot-product attention mechanism. So in Table 5, we report the saving in the number of parameters and FLOPs in ViT-s16-MLP. Whereas the ViT-s16 was reported to achieve an accuracy of 77.51% with GELU, the same with RGELU achieved an accuracy of 80.1% with sufficient training. Not only does the accuracy improve, but RGELU provides a saving of 6.32% in both memory and FLOPs. The baseline architecture, EfficientNet-b4 has 19.3 Mn parameters and 4.2 Bn FLOPs and is reported to have an accuracy of 82.80%. Using RSiLU provides an intrinsic sparsity to reduce the parameter count and FLOP count to 17.2 Mn and 3.5 Bn, respectively, with a comparable accuracy of 81.67%. We could run only one iteration because of limited computing power, but we believe that the accuracy can be improved with better hyperparameter tuning. These results imply that rotation operation is transferable to other activations if the activation mimics ReLU.

5.10 RReLU imposes better adversarial robustness

From the distribution of \mathbf{b}_l in Fig. 7, it is observed that most of the RReLU slopes have values less than one in most cases. As LC can be defined as the upper bound on the gradient of the function $f(x)$ (Latorre et al., 2020; Paulavičius & Žilinskas, 2006), it can be argued that the value of LC is typically lower for RReLU than ReLU, resulting in better adversarial robustness. However, in practice, calculating the Lipschitz Constant (LC) for the neural network is NP-hard, and an alternative empirical computation of the Local Lipschitz Constant (LLC) is preferred and defined as the following quantity (Yang et al., 2020b)

$$\frac{1}{n} \sum_{i=1}^n \max_{\mathbf{x}'_i \in \mathbb{B}_\infty(\mathbf{x}_i, \epsilon)} \frac{\|f(\mathbf{x}_i) - f(\mathbf{x}'_i)\|_{KL}}{\|\mathbf{x}_i - \mathbf{x}'_i\|_\infty}. \quad (12)$$

To perform the max operation in equation 12, we adopt a gradient-descent-like algorithm with a step-

Architecture	activation	LLC	Attack type	Adv test acc
ResNet-20	ReLU	1.33	FGSM	34.11
			PGD	38.20
	RReLU	1.2	FGSM	39.84
			PGD	42.46
ResNet-56	ReLU	1.41	FGSM	59.01
			PGD	16.45
	RReLU	1.30	FGSM	66.85
			PGD	17.05

Table 6: RReLU to boost local smoothness and hence adversarial accuracy.

size of 0.001 and 60 iterations. We have computed the LLC using equation 12 and provided in the third column of Table 6, which shows that the LLC for the architectures with RReLU is lower than the LLC for the architectures with ReLU, indicating better smoothness (Yang et al., 2020b). We consider a single-step attack, such as the Fast Gradient Sign Method (FGSM), and an iterative attack, Projected Gradient Descent (PGD), to test the adversarial robustness of architectures with RReLU. FGSM samples considered in our experiments have a perturbation of $\epsilon = 0.031$. The input variation parameters ϵ_v for the PGD attack are considered to be 0.031 and 0.1 for ResNet20 and ResNet56, respectively. The step size for each attack iteration is $\epsilon_v/20$, and the number of attack iterations is 10. Observing the adversarial test accuracy (for both FGSM and PGD) at the last column of Table 6, we see that for the type of attack we have considered, the architectures with RReLU have better robustness than one with ReLU.

5.11 A discussion on speedup with the sparse models

FLOP reduction serves as an indicative measure of speedup (Gao et al., 2021; Han et al., 2015; Li et al., 2017; Gordon et al., 2018). In our specific computational environment, operating within a 64-bit system, even though the elements of the RReLU slope (\mathbf{b}_l) converge to zero, they are still represented as 64-bit real numbers. Consequently, under the current system configuration, any significant speedup is not anticipated. Further, the same model may demonstrate different execution times based on various hardware configurations. For example, in Fig. 15.5.6 of Tu et al. (2022), the peak performance in terms of TFLOPs is different in different deep learning processors. In a single chip also, the performance varies based on the floating point format (BF16 or FP32). Moreover, the same architecture will have different speedups in different frameworks such as PyTorch, Caffe, Tensorflow, etc (Hadidi et al., 2019). As our focus here is primarily on the algorithmic aspect, hardware/framework considerations are currently not in the scope of this paper.

However, to get an idea about speedup concerning the saving in memory and FLOP reported in the paper, we have done the following. First, we have trained the model with RReLU which makes some of the filters insignificant after training. In this response, we have shown the study with a VGG and a ResNet164-pre network. As RReLU can ignore a set of filters and sub-filters in two consecutive layers, for inference we can create a smaller architecture, and overwrite its parameters by the values of the significant filters from the original trained model. The smaller model performs the same as the original model but has a lesser number of filters. Therefore, the inference time of this smaller model will be less. As the inference time is a metric for showing speedup Bianco et al. (2018), therefore we measured the total inference time of both the original model and the smaller model in a GPU device. The below results are averaged over multiple iterations.

Activation	ReLU (Baseline)	RReLU (Unpruned)	RReLU (Pruned)
FLOP	1270 Mn	1270 Mn	1010 Mn
Memory	20 Mn	20 Mn	6.4 Mn
Average inference time	1.06s	1.03s	0.62s
GPU memory utilization	81.7%	81.7%	77.90%

Table 7: VGG

Activation	ReLU (Baseline)	RReLU (Unpruned)	RReLU (Pruned)
FLOP	478 Mn	478 Mn	307 Mn
Memory	1.7 Mn	1.7 Mn	0.92 Mn
Average inference time	3.09s	3.59s	2.14s
GPU memory utilization	84.2%	86.7%	82.9%

Table 8: ResNet-164-pre

In Table 7 and Table 8, we reported the average inference time of VGG and ResNet-164-pre, respectively in a Quadro P2200 5GB RAM GPU while taking average over 200 forward pass. Please note that the average inference time of the pruned model using the RReLU slope is lower for both VGG and ResNet-164-pre networks. The GPU utilization is also reported in the last row. We do not have control over the GPU utilization as the GPU uses optimal cores based on batch size and specific GPU configuration. But we have taken a higher batch size to keep them in the same range across all three architectures (i) ReLU (Baseline), (ii) RReLU (Unpruned), and (iii) RReLU (Pruned). For example for VGG, a batch size of 2048 is used whereas for ResNet-164-pre, a batch size of 3000 is used. Keeping the utilization at the same level, we compare the inference time, which shows that RReLU (Pruned) has the minimum inference time therefore it gives the maximum speedup.

6 Conclusion

In this work, we proposed the RReLU activation and a novel initialization for the RReLU slopes. We then demonstrated through extensive experiments that the combination plays a vital role in the implicit sparsification of the architecture by enhancing the representation capability of the architecture. The proposed activation saves resources and improves performance in many architectures. For example, with the CIFAR-10 dataset, the WRN-40-4 achieves 63.37% saving in memory and 69.7% saving in computation without any loss in accuracy. The proposed RReLU can be used as an alternative to ReLU in all deep architectures where ReLU had been used earlier [including other structural pruning methods too](#). The RReLU-based architectures are also shown to have a lower LLC value and hence better adversarial robustness. Therefore, RReLU is a one-stop solution for improved performance, energy efficiency, and robustness. The idea of learning the rotation of the linear component of the activation function can also be applied to other activation functions which have a partly linear component, i.e. we have applied the proposed idea to GELU and observed that RGELU in ViT-s16 achieves an accuracy better than GELU with 6.32% saving in memory and computation of the MLP block.

References

- Muhammad Alrabeiah, Andrew Hredzak, and Ahmed Alkhateeb. Millimeter wave base stations with cameras: Vision-aided beam and blockage prediction. In *2020 IEEE 91st vehicular technology conference (VTC2020-Spring)*, pp. 1–5. IEEE, 2020.
- Andrew R Barron. Universal approximation bounds for superpositions of a sigmoidal function. *IEEE Transactions on Information theory*, 39(3):930–945, 1993.
- Lucas Beyer, Xiaohua Zhai, and Alexander Kolesnikov. Big vision. https://github.com/google-research/big_vision, 2022.
- Simone Bianco, Remi Cadene, Luigi Celona, and Paolo Napoletano. Benchmark analysis of representative deep neural network architectures. *IEEE access*, 6:64270–64277, 2018.
- Yinpeng Chen, Xiyang Dai, Mengchen Liu, Dongdong Chen, Lu Yuan, and Zicheng Liu. Dynamic relu. In *European Conference on Computer Vision*, pp. 351–367. Springer, 2020.
- Moustapha Cisse, Piotr Bojanowski, Edouard Grave, Yann Dauphin, and Nicolas Usunier. Parseval networks: Improving robustness to adversarial examples. In *International conference on machine learning*, pp. 854–863. PMLR, 2017.

- Djork-Arné Clevert, Thomas Unterthiner, and Sepp Hochreiter. Fast and accurate deep network learning by exponential linear units (elus). *arXiv preprint arXiv:1511.07289*, 2015.
- Jeremy Cohen, Elan Rosenfeld, and Zico Kolter. Certified adversarial robustness via randomized smoothing. In *international conference on machine learning*, pp. 1310–1320. PMLR, 2019.
- Matthieu Courbariaux, Yoshua Bengio, and Jean-Pierre David. Binaryconnect: Training deep neural networks with binary weights during propagations. *Advances in neural information processing systems*, 28, 2015.
- George Cybenko. Approximation by superpositions of a sigmoidal function. *Mathematics of control, signals and systems*, 2(4):303–314, 1989.
- Emily L Denton, Wojciech Zaremba, Joan Bruna, Yann LeCun, and Rob Fergus. Exploiting linear structure within convolutional networks for efficient evaluation. *Advances in neural information processing systems*, 27, 2014.
- Alexey Dosovitskiy, Lucas Beyer, Alexander Kolesnikov, Dirk Weissenborn, Xiaohua Zhai, Thomas Unterthiner, Mostafa Dehghani, Matthias Minderer, Georg Heigold, Sylvain Gelly, et al. An image is worth 16x16 words: Transformers for image recognition at scale. *arXiv preprint arXiv:2010.11929*, 2020.
- Shangqian Gao, Feihu Huang, Weidong Cai, and Heng Huang. Network pruning via performance maximization. In *Proceedings of the IEEE/CVF Conference on Computer Vision and Pattern Recognition*, pp. 9270–9280, 2021.
- Xavier Glorot, Antoine Bordes, and Yoshua Bengio. Deep sparse rectifier neural networks. In *Proceedings of the fourteenth international conference on artificial intelligence and statistics*, pp. 315–323. JMLR Workshop and Conference Proceedings, 2011.
- Ariel Gordon, Elad Eban, Ofir Nachum, Bo Chen, Hao Wu, Tien-Ju Yang, and Edward Choi. Morphnet: Fast & simple resource-constrained structure learning of deep networks. In *Proceedings of the IEEE conference on computer vision and pattern recognition*, pp. 1586–1595, 2018.
- Jian Guo, He He, Tong He, Leonard Lausen, Mu Li, Haibin Lin, Xingjian Shi, Chenguang Wang, Junyuan Xie, Sheng Zha, et al. Gluoncv and gluonnlp: deep learning in computer vision and natural language processing. *J. Mach. Learn. Res.*, 21(23):1–7, 2020.
- Ramyad Hadidi, Jiashen Cao, Yilun Xie, Bahar Asgari, Tushar Krishna, and Hyesoon Kim. Characterizing the deployment of deep neural networks on commercial edge devices. In *2019 IEEE International Symposium on Workload Characterization (IISWC)*, pp. 35–48. IEEE, 2019.
- Song Han, Jeff Pool, John Tran, and William Dally. Learning both weights and connections for efficient neural network. *Advances in neural information processing systems*, 28, 2015.
- Boris Hanin. Universal function approximation by deep neural nets with bounded width and relu activations. *Mathematics*, 7(10):992, 2019.
- Kaiming He, Xiangyu Zhang, Shaoqing Ren, and Jian Sun. Delving deep into rectifiers: Surpassing human-level performance on imagenet classification. In *Proceedings of the IEEE international conference on computer vision*, pp. 1026–1034, 2015.
- Kaiming He, Xiangyu Zhang, Shaoqing Ren, and Jian Sun. Deep residual learning for image recognition. In *Proceedings of the IEEE conference on computer vision and pattern recognition*, pp. 770–778, 2016a.
- Kaiming He, Xiangyu Zhang, Shaoqing Ren, and Jian Sun. Identity mappings in deep residual networks. In *Computer Vision—ECCV 2016: 14th European Conference, Amsterdam, The Netherlands, October 11–14, 2016, Proceedings, Part IV 14*, pp. 630–645. Springer, 2016b.
- Yihui He, Xiangyu Zhang, and Jian Sun. Channel pruning for accelerating very deep neural networks. In *Proceedings of the IEEE International Conference on Computer Vision (ICCV)*, Oct 2017.

- Matthias Hein and Maksym Andriushchenko. Formal guarantees on the robustness of a classifier against adversarial manipulation. *Advances in neural information processing systems*, 30, 2017.
- Dan Hendrycks and Kevin Gimpel. Gaussian error linear units (gelus). *arXiv preprint arXiv:1606.08415*, 2016.
- Zejiang Hou, Minghai Qin, Fei Sun, Xiaolong Ma, Kun Yuan, Yi Xu, Yen-Kuang Chen, Rong Jin, Yuan Xie, and Sun-Yuan Kung. Chex: Channel exploration for cnn model compression. In *Proceedings of the IEEE/CVF Conference on Computer Vision and Pattern Recognition*, pp. 12287–12298, 2022.
- Andrew G Howard, Menglong Zhu, Bo Chen, Dmitry Kalenichenko, Weijun Wang, Tobias Weyand, Marco Andreetto, and Hartwig Adam. Mobilenets: Efficient convolutional neural networks for mobile vision applications. *arXiv preprint arXiv:1704.04861*, 2017.
- Patrik O Hoyer. Non-negative matrix factorization with sparseness constraints. *Journal of machine learning research*, 5(9), 2004.
- Changcun Huang. Relu networks are universal approximators via piecewise linear or constant functions. *Neural Computation*, 32(11):2249–2278, 2020.
- Yerlan Idelbayev. Proper ResNet implementation for CIFAR10/CIFAR100 in PyTorch. https://github.com/akamaster/pytorch_resnet_cifar10. Accessed: 20xx-xx-xx.
- Sergey Ioffe and Christian Szegedy. Batch normalization: Accelerating deep network training by reducing internal covariate shift. In *International conference on machine learning*, pp. 448–456. pmlr, 2015.
- Seunghyeon Kim, Yung-Kyun Noh, and Frank C Park. Efficient neural network compression via transfer learning for machine vision inspection. *Neurocomputing*, 413:294–304, 2020.
- Alex Krizhevsky, Ilya Sutskever, and Geoffrey E Hinton. Imagenet classification with deep convolutional neural networks. *Advances in neural information processing systems*, 25, 2012.
- Jason Kuen. Wide residual networks (wideresnets) in pytorch. <https://github.com/xternalz/WideResNet-pytorch>. Accessed: 2023-02-17.
- Denis Kuznedelev, Eldar Kurtic, Eugenia Iofinova, Elias Frantar, Alexandra Peste, and Dan Alistarh. Accurate neural network pruning requires rethinking sparse optimization. *arXiv preprint arXiv:2308.02060*, 2023.
- Fabian Latorre, Paul Rolland, and Volkan Cevher. Lipschitz constant estimation of neural networks via sparse polynomial optimization. *arXiv preprint arXiv:2004.08688*, 2020.
- Hao Li, Asim Kadav, Igor Durdanovic, Hanan Samet, and Hans Peter Graf. Pruning filters for efficient convnets. In *International Conference on Learning Representations*, 2017. URL <https://openreview.net/forum?id=rJqFGTslg>.
- Baoyuan Liu, Min Wang, Hassan Foroosh, Marshall Tappen, and Marianna Pensky. Sparse convolutional neural networks. In *Proceedings of the IEEE conference on computer vision and pattern recognition*, pp. 806–814, 2015.
- Zhuang Liu. Network slimming. <https://github.com/liuzhuang13/slimming>. Accessed: 2023-02-17.
- Zhuang Liu, Jianguo Li, Zhiqiang Shen, Gao Huang, Shoumeng Yan, and Changshui Zhang. Learning efficient convolutional networks through network slimming. In *Proceedings of the IEEE international conference on computer vision*, pp. 2736–2744, 2017.
- Zhuang Liu, Mingjie Sun, Tinghui Zhou, Gao Huang, and Trevor Darrell. Rethinking the value of network pruning. In *International Conference on Learning Representations*, 2019. URL <https://openreview.net/forum?id=rJlnB3C5Ym>.

- Jian-Hao Luo, Jianxin Wu, and Weiyao Lin. Thinet: A filter level pruning method for deep neural network compression. In *Proceedings of the IEEE international conference on computer vision*, pp. 5058–5066, 2017.
- Andrew L Maas, Awni Y Hannun, Andrew Y Ng, et al. Rectifier nonlinearities improve neural network acoustic models. In *Proc. icml*, volume 30, pp. 3. Citeseer, 2013.
- Aleksander Madry, Aleksandar Makelov, Ludwig Schmidt, Dimitris Tsipras, and Adrian Vladu. Towards deep learning models resistant to adversarial attacks. *arXiv preprint arXiv:1706.06083*, 2017.
- Oscar Mañas, Alexandre Lacoste, Xavier Giro-i Nieto, David Vazquez, and Pau Rodriguez. Seasonal contrast: Unsupervised pre-training from uncurated remote sensing data. In *Proceedings of the IEEE/CVF International Conference on Computer Vision*, pp. 9414–9423, 2021.
- Lukas Meier, Sara Van De Geer, and Peter Bühlmann. The group lasso for logistic regression. *Journal of the Royal Statistical Society: Series B (Statistical Methodology)*, 70(1):53–71, 2008.
- Pavlo Molchanov, Stephen Tyree, Tero Karras, Timo Aila, and Jan Kautz. Pruning convolutional neural networks for resource efficient inference. *arXiv preprint arXiv:1611.06440*, 2016.
- Vinod Nair and Geoffrey E Hinton. Rectified linear units improve restricted boltzmann machines. In *Icml*, 2010.
- Preetum Nakkiran, Gal Kaplun, Yamini Bansal, Tristan Yang, Boaz Barak, and Ilya Sutskever. Deep double descent: Where bigger models and more data hurt. *Journal of Statistical Mechanics: Theory and Experiment*, 2021(12):124003, 2021.
- Nancy Nayak, Thulasi Tholeti, Muralikrishnan Srinivasan, and Sheetal Kalyani. Green detnet: Computation and memory efficient detnet using smart compression and training. *arXiv preprint arXiv:2003.09446*, 2020.
- Gia Nhu Nguyen, Nin Ho Le Viet, Mohamed Elhoseny, K Shankar, BB Gupta, and Ahmed A Abd El-Latif. Secure blockchain enabled cyber-physical systems in healthcare using deep belief network with resnet model. *Journal of Parallel and Distributed Computing*, 153:150–160, 2021.
- Remigijus Paulavičius and Julius Žilinskas. Analysis of different norms and corresponding lipschitz constants for global optimization. *Technological and Economic Development of Economy*, 12(4):301–306, 2006.
- Alec Radford, Karthik Narasimhan, Tim Salimans, Ilya Sutskever, et al. Improving language understanding by generative pre-training. 2018.
- Aditi Raghunathan, Sang Michael Xie, Fanny Yang, John Duchi, and Percy Liang. Understanding and mitigating the tradeoff between robustness and accuracy. *arXiv preprint arXiv:2002.10716*, 2020.
- Mohammad Rastegari, Vicente Ordonez, Joseph Redmon, and Ali Farhadi. Xnor-net: Imagenet classification using binary convolutional neural networks. In *Computer Vision–ECCV 2016: 14th European Conference, Amsterdam, The Netherlands, October 11–14, 2016, Proceedings, Part IV*, pp. 525–542. Springer, 2016.
- Hadi Salman, Jerry Li, Ilya Razenshteyn, Pengchuan Zhang, Huan Zhang, Sebastien Bubeck, and Greg Yang. Provably robust deep learning via adversarially trained smoothed classifiers. *Advances in Neural Information Processing Systems*, 32, 2019.
- Simone Scardapane, Danilo Comminiello, Amir Hussain, and Aurelio Uncini. Group sparse regularization for deep neural networks. *Neurocomputing*, 241:81–89, 2017.
- Nitin Priyadarshini Shankar, Deepsayan Sadhukhan, Nancy Nayak, and Sheetal Kalyani. Binarized resnet: Enabling automatic modulation classification at the resource-constrained edge. *arXiv preprint arXiv:2110.14357*, 2021.
- Karen Simonyan and Andrew Zisserman. Very deep convolutional networks for large-scale image recognition. *arXiv preprint arXiv:1409.1556*, 2014.

- Nitish Srivastava, Geoffrey Hinton, Alex Krizhevsky, Ilya Sutskever, and Ruslan Salakhutdinov. Dropout: a simple way to prevent neural networks from overfitting. *The journal of machine learning research*, 15(1): 1929–1958, 2014.
- Andreas Steiner, Alexander Kolesnikov, Xiaohua Zhai, Ross Wightman, Jakob Uszkoreit, and Lucas Beyer. How to train your vit? data, augmentation, and regularization in vision transformers. *arXiv preprint arXiv:2106.10270*, 2021.
- Mingxing Tan and Quoc Le. Efficientnet: Rethinking model scaling for convolutional neural networks. In *International conference on machine learning*, pp. 6105–6114. PMLR, 2019.
- Thulasi Tholeti and Sheetal Kalyani. The robust way to stack and bag: the local lipschitz way. *arXiv preprint arXiv:2206.00513*, 2022.
- Florian Tramèr, Alexey Kurakin, Nicolas Papernot, Ian Goodfellow, Dan Boneh, and Patrick McDaniel. Ensemble adversarial training: Attacks and defenses. *arXiv preprint arXiv:1705.07204*, 2017.
- Fengbin Tu, Yiqi Wang, Zihan Wu, Ling Liang, Yufei Ding, Bongjin Kim, Leibo Liu, Shaojun Wei, Yuan Xie, and Shouyi Yin. A 28nm 29.2 tflops/w bf16 and 36.5 tops/w int8 reconfigurable digital cim processor with unified fp/int pipeline and bitwise in-memory booth multiplication for cloud deep learning acceleration. In *2022 IEEE International Solid-State Circuits Conference (ISSCC)*, volume 65, pp. 1–3. IEEE, 2022.
- Ashish Vaswani, Noam Shazeer, Niki Parmar, Jakob Uszkoreit, Llion Jones, Aidan N Gomez, Łukasz Kaiser, and Illia Polosukhin. Attention is all you need. *Advances in neural information processing systems*, 30, 2017.
- Andreas Veit, Michael J Wilber, and Serge Belongie. Residual networks behave like ensembles of relatively shallow networks. *Advances in neural information processing systems*, 29, 2016.
- Devannagari Vikas, Nancy Nayak, and Sheetal Kalyani. Realizing neural decoder at the edge with ensembled bnn. *IEEE Communications Letters*, pp. 1–1, 2021. doi: 10.1109/LCOMM.2021.3102319.
- Jian Wang, Chen Xu, Xifeng Yang, and Jacek M Zurada. A novel pruning algorithm for smoothing feedforward neural networks based on group lasso method. *IEEE transactions on neural networks and learning systems*, 29(5):2012–2024, 2017.
- Wei Wen, Chunpeng Wu, Yandan Wang, Yiran Chen, and Hai Li. Learning structured sparsity in deep neural networks. *Advances in neural information processing systems*, 29, 2016.
- Bing Xu, Naiyan Wang, Tianqi Chen, and Mu Li. Empirical evaluation of rectified activations in convolutional network. *arXiv preprint arXiv:1505.00853*, 2015.
- Huanrui Yang, Minxue Tang, Wei Wen, Feng Yan, Daniel Hu, Ang Li, Hai Li, and Yiran Chen. Learning low-rank deep neural networks via singular vector orthogonality regularization and singular value sparsification. In *Proceedings of the IEEE/CVF conference on computer vision and pattern recognition workshops*, pp. 678–679, 2020a.
- Yao-Yuan Yang, Cyrus Rashtchian, Hongyang Zhang, Russ R Salakhutdinov, and Kamalika Chaudhuri. A closer look at accuracy vs. robustness. *Advances in neural information processing systems*, 33:8588–8601, 2020b.
- Sergey Zagoruyko and Nikos Komodakis. Wide residual networks. *arXiv preprint arXiv:1605.07146*, 2016.
- Runtian Zhai, Tianle Cai, Di He, Chen Dan, Kun He, John Hopcroft, and Liwei Wang. Adversarially robust generalization just requires more unlabeled data. *arXiv preprint arXiv:1906.00555*, 2019.
- Hao Zhou, Jose M. Alvarez, and Fatih Porikli. Less is more: Towards compact cnns. In Bastian Leibe, Jiri Matas, Nicu Sebe, and Max Welling (eds.), *Computer Vision – ECCV 2016*, pp. 662–677, Cham, 2016. Springer International Publishing. ISBN 978-3-319-46493-0.

A Appendix

In this section we provide experiment details so that it is easier for the readers to reproduce the results.

A.1 The sample ResNet and WideResNet architectures considered for our experiments

The architecture of vanilla ResNet-20 is given in Table. 9 where each of the three blocks has 6 layers. For vanilla ResNet-56, each block has 9 layers He et al. (2016a); Idelbayev. To obtain the architecture with RReLU, the ReLU activations at all the layers (except the first convolution layer) are converted to RReLU. We do not replace the ReLU after the first convolution layer with RReLU because we may not want to miss out on any information in the input by deactivating filters at the very first layer. For CIFAR-10 dataset, $K = 10$ and for CIFAR-100, $K = 100$.

Layer	Description	Output Dimen- sion
Input	-	$3 \times 32 \times 32$
Conv	$C_{in} = 3, C_{out} = 16$, Kernel: (3×3) , BN, ReLU	$16 \times 32 \times 32$
Block1-layer1	$C_{in} = 16, C_{out} = 16$, Kernel: (3×3) , BN, ReLU	$16 \times 32 \times 32$
Block1-layer2	$C_{in} = 16, C_{out} = 16$, Kernel: (3×3) , BN, ReLU, addition	$16 \times 32 \times 32$
Block1-layer3	$C_{in} = 16, C_{out} = 16$, Kernel: (3×3) , BN, ReLU	$16 \times 32 \times 32$
Block1-layer4	$C_{in} = 16, C_{out} = 16$, Kernel: (3×3) , BN, ReLU, addition	$16 \times 32 \times 32$
Block1-layer5	$C_{in} = 16, C_{out} = 16$, Kernel: (3×3) , BN, ReLU	$16 \times 32 \times 32$
Block1-layer6	$C_{in} = 16, C_{out} = 16$, Kernel: (3×3) , BN, ReLU, addition	$16 \times 32 \times 32$
Block2-layer1	$C_{in} = 16, C_{out} = 32$, Kernel: (3×3) , BN, ReLU	$32 \times 16 \times 16$
Block2-layer2	$C_{in} = 32, C_{out} = 32$, Kernel: (3×3) , BN, ReLU, addition	$32 \times 16 \times 16$
Block2-layer3	$C_{in} = 32, C_{out} = 32$, Kernel: (3×3) , BN, ReLU	$32 \times 16 \times 16$
Block2-layer4	$C_{in} = 32, C_{out} = 32$, Kernel: (3×3) , BN, ReLU, addition	$32 \times 16 \times 16$
Block2-layer5	$C_{in} = 32, C_{out} = 32$, Kernel: (3×3) , BN, ReLU	$32 \times 16 \times 16$
Block2-layer6	$C_{in} = 32, C_{out} = 32$, Kernel: (3×3) , BN, ReLU, addition	$32 \times 16 \times 16$
Block3-layer1	$C_{in} = 32, C_{out} = 64$, Kernel: (3×3) , BN, ReLU	$64 \times 8 \times 8$
Block3-layer2	$C_{in} = 64, C_{out} = 64$, Kernel: (3×3) , BN, ReLU, addition	$64 \times 8 \times 8$
Block3-layer3	$C_{in} = 64, C_{out} = 64$, Kernel: (3×3) , BN, ReLU	$64 \times 8 \times 8$
Block3-layer4	$C_{in} = 64, C_{out} = 64$, Kernel: (3×3) , BN, ReLU, addition	$64 \times 8 \times 8$
Block3-layer5	$C_{in} = 64, C_{out} = 64$, Kernel: (3×3) , BN, ReLU	$64 \times 8 \times 8$
Block3-layer6	$C_{in} = 64, C_{out} = 64$, Kernel: (3×3) , BN, ReLU, addition	$64 \times 8 \times 8$
Linear	classification into K classes with softmax	$K \times 1$

Table 9: Architecture of vanilla ResNet-20; For the RReLU version, the ReLU activations are replaced by ReLU. Here addition implies the addition of a skip connection with the residual path. For CIFAR-10, $K = 10$ and for CIFAR-100, $K = 100$.

The ResNet-110-pre architecture has an identity connection between two ResNet units; the batchnorm layers are followed by RReLU and the RReLU layers are followed by the convolution layers. The “pre” in its name indicates preactivation, i.e., ReLU/RReLU activation before the convolution layer. The ResNet-164-pre also has the above identity connection and preactivation; along with a special bottleneck architecture which has a different number of channels along the depth than the standard ResNets He et al. (2016b); Liu.

The WideResNetKuen architecture WRN-16-4 is given in Table. 10 that is used with the SVHN dataset. For SVHN $K = 10$. The other WideResNet architecture is WRN-40-4, which has 40 layers and a widening factor of 4. It has the same three blocks but each with 12 layers. WR N-40-4

A.2 How to set ζ during deployment of the models to discard the slopes that are below ζ and still not degrade the performance?

The value of ζ is set by cross-validation. The network is trained with the train set, and the test set is divided into two parts. The first part of the test set is used to find a ζ such that if the slopes that are below that ζ are made equal to zero, the performance does not degrade. The number of RReLU slopes that can be ignored for different experiments and the corresponding ζ is given in Table 11. With the latter part of the

Layer	Description	Output Dimension
Input	-	$3 \times 32 \times 32$
Conv	$C_{in} = 3, C_{out} = 16$, Kernel: (3×3) , BN, ReLU	$16 \times 32 \times 32$
Block1-layer1	$C_{in} = 16, C_{out} = 64$, Kernel: (3×3) , BN, ReLU	$64 \times 32 \times 32$
Block1-layer2	$C_{in} = 64, C_{out} = 64$, Kernel: (3×3) , BN, ReLU, addition	$64 \times 32 \times 32$
Block1-layer3	$C_{in} = 64, C_{out} = 64$, Kernel: (3×3) , BN, ReLU	$64 \times 32 \times 32$
Block1-layer4	$C_{in} = 64, C_{out} = 64$, Kernel: (3×3) , BN, ReLU, addition	$64 \times 32 \times 32$
Block2-layer1	$C_{in} = 64, C_{out} = 128$, Kernel: (3×3) , BN, ReLU	$128 \times 16 \times 16$
Block2-layer2	$C_{in} = 128, C_{out} = 128$, Kernel: (3×3) , BN, ReLU, addition	$128 \times 16 \times 16$
Block2-layer3	$C_{in} = 128, C_{out} = 128$, Kernel: (3×3) , BN, ReLU	$128 \times 16 \times 16$
Block2-layer4	$C_{in} = 128, C_{out} = 128$, Kernel: (3×3) , BN, ReLU, addition	$128 \times 16 \times 16$
Block3-layer1	$C_{in} = 128, C_{out} = 256$, Kernel: (3×3) , BN, ReLU	$256 \times 8 \times 8$
Block3-layer2	$C_{in} = 256, C_{out} = 256$, Kernel: (3×3) , BN, ReLU, addition	$256 \times 8 \times 8$
Block3-layer3	$C_{in} = 256, C_{out} = 256$, Kernel: (3×3) , BN, ReLU	$256 \times 8 \times 8$
Block3-layer4	$C_{in} = 256, C_{out} = 256$, Kernel: (3×3) , BN, ReLU, addition	$256 \times 8 \times 8$
Linear	classification into K classes with softmax	$K \times 1$

Table 10: Architecture of WRN-16-4. For CIFAR-10, $K = 10$ and for CIFAR-100, $K = 100$.

test set, the pruned network is tested, and accuracy is reported in Table 1 of the main manuscript. For Imagenet and WRN-50-2, the threshold ζ is set equal to 0.045 via cross validation.

Table 11: The value of ζ for different experiments and the corresponding number of filters ignored in the ‘x/y’ format. Here ‘x’ filters out of ‘y’ filters could be dropped because of RReLU.

Dataset	MNIST	CIFAR-10					CIFAR-100					SVHN
Architecture	FCNN	ResNet-20	ResNet-56	ResNet-110-pre	ResNet-164-pre	WRN-40-4	ResNet-20	ResNet-56	ResNet-110-pre	ResNet-164-pre	WRN-40-4	WRN-16-4
ζ	1.0	0.1	0.06	0.045	0.08	0.04	0	0.08	0.04	0.04	0.04	0.04
Filters ignored	$\frac{24}{500}$	$\frac{26}{672}$	$\frac{179}{2016}$	$\frac{241}{3984}$	$\frac{5376}{11856}$	$\frac{2227}{5136}$	$\frac{0}{672}$	$\frac{208}{2016}$	$\frac{75}{3984}$	$\frac{2684}{11856}$	$\frac{924}{5136}$	$\frac{336}{1552}$

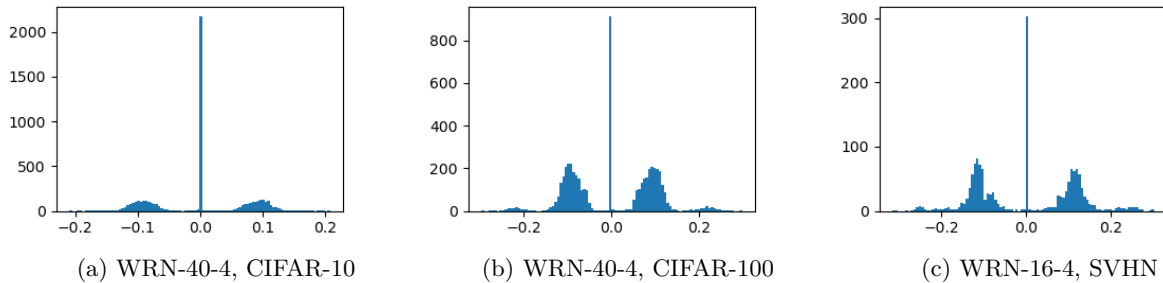


Figure 14: Distribution of slopes \mathbf{b}_l in WRN-40-4 with dataset CIFAR-10 and CIFAR-100 in (a) and (b) respectively; and distribution of slopes \mathbf{b}_l in WRN-16-4 with dataset SVHN in (c).

A.3 Comparison of the distribution of the slopes of RReLU for WideResNets

In the main manuscript, the distributions of the slope of RReLU are shown for ResNets for CIFAR-10 and CIFAR-100 datasets. The same with WRN-16-4 and WRN-40-4 architectures are shown in Fig. 14. It is clear in the figure that many slopes take values close to zero, indicating that the corresponding filters are not useful. For WideResNets, a great number of filters could be ignored without any degradation in performance. For accuracy and saving in memory and computation, see Table 1 in the main manuscript.

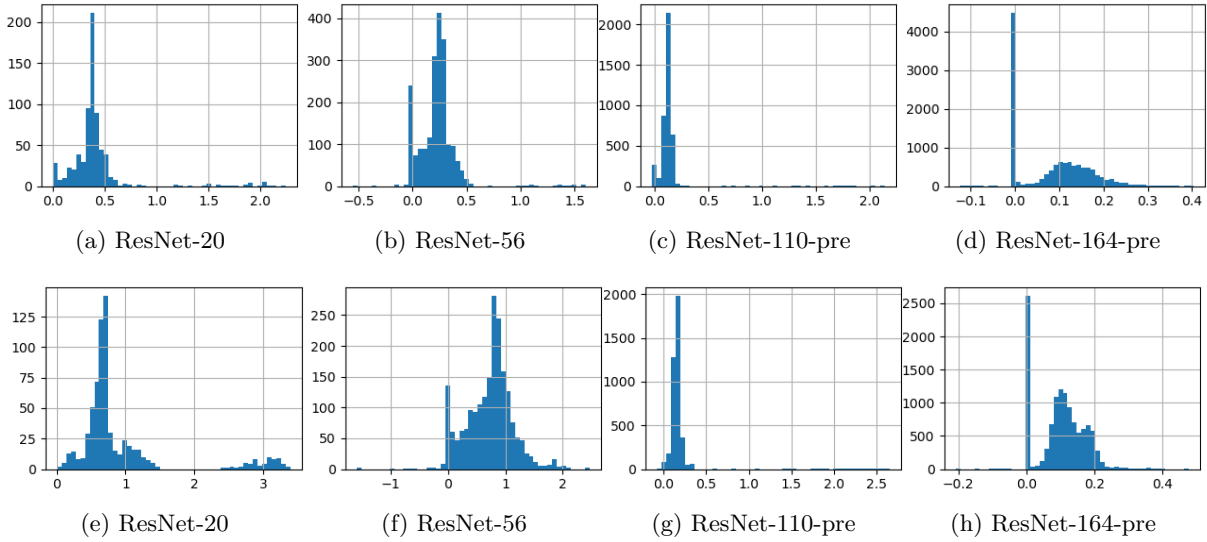


Figure 15: Distribution of BN parameters (γ_l) with CIFAR-10 (top row) and CIFAR-100 (bottom row).

A.4 Distribution of the batchnorm paramters

The distribution of batchnorm parameters are presented in Fig. 15 for architectures ResNet-20, ResNet-56, ResNet-110-pre and ResNet-164-pre corresponding to the distribution of the slopes \mathbf{b}_l in Fig. 7 of the main manuscript.

A.5 Typical values taken by γ_l and \mathbf{b}_l

In ResNet-164 architecture, there are total of 163 convolution layers and one linear layer at the end before softmax layer. There are a total of 54 Residual blocks out of which we show the scatter plot for a couple of Residual blocks in Fig. 16 which shows the typical values taken by γ_l and \mathbf{b}_l .

A.6 Finding the filter-path length

Fig. 13 in the main manuscript shows the filter-path length of WRN-40-4 architecture with RReLU. The metric filter-path length is defined by us, representing the number of filters the features pass through. We get paths of different lengths in ResNets depending on whether we choose the direct or residual connection because features may pass via the residual or direct connections in every ResNet unit Veit et al. (2016). If we consider the direct path, as the number of filters is zero, the value of the filter-path length metric is also zero. Similarly, if we consider the residual path, the features pass via the filters; therefore, the filter-path length is the total number of active filters in that residual unit. As the number of filters reduces at every ResNet unit because of using RReLU, the filter-path length also reduces, indicating that features choose the shortest paths to pass.

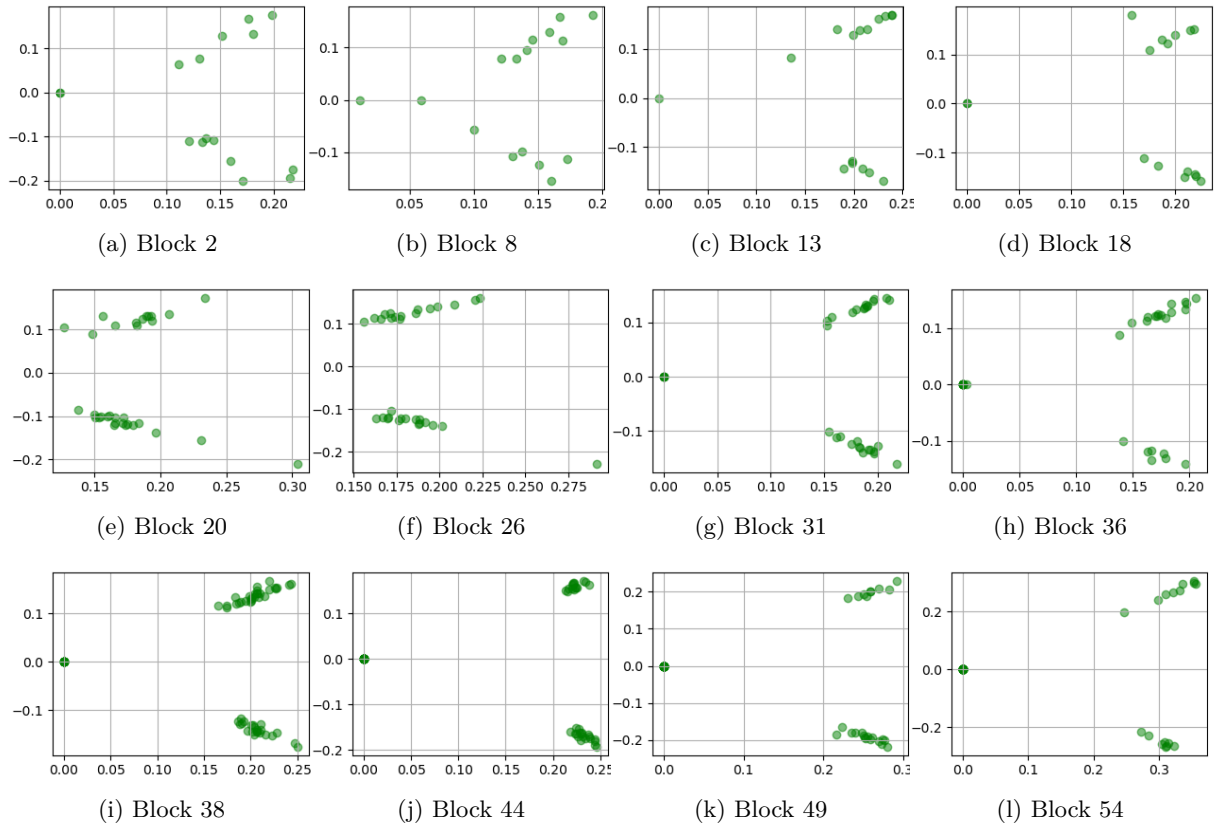


Figure 16: Plot of BN parameters (γ_l) vs. RReLU slopes (\mathbf{b}_l) in different residual blocks of ResNet-164-L1RReLU.