Open-World Attribute Mining for E-Commerce Products with Multimodal Self-Correction Instruction Tuning

Anonymous ACL submission

Abstract

In e-commerce, effective product Attribute Mining (AM) is essential for enhancing product features and aiding consumer decisions. However, current AM methods often focus on extracting attributes from unimodal text, underutilizing multimodal data. In this paper, we propose a novel framework called Multimodal Self-Correction Instruction Tuning (MSIT) to mine new potential attributes from images and texts with Multimodal Large Language Models (MLLMs). The tuning process involves two datasets: Attribute Generation Tuning Data (AGTD) and Chain-of-Thought Tuning Data (CTTD). AGTD is constructed utilizing incontext learning with a small set of seed attributes, aiding the MLLMs in accurately extracting attribute-value pairs from multimodal information. To introduce explicit reasoning and improve the extraction accuracy, we construct CTTD, which incorporates a structured 5-step reasoning process for self-correction. Finally, we employ a 3-stage inference process to filter out redundant attributes and sequentially validate each generated attribute. Comprehensive experimental results on two datasets show that MSIT outperforms state-of-the-art methods. We will release our code and data in the near future.

1 Introduction

004

005

011

012

017

035

040

043

In the realm of e-commerce, product attributes enrich product selling points, helping consumers make informed decisions (Xu et al., 2019; Yan et al., 2021; Shinzato et al., 2023). However, with the constant emergence of new products, ecommerce often struggles with incomplete attribute data. To this end, Open-World Product Attribute Mining (AM) (Zhang et al., 2022; Xu et al., 2023) technology addresses this need by extracting new potential attributes from product profiles. Although numerous works have demonstrated outstanding performance in AM, they still face the following limitations:

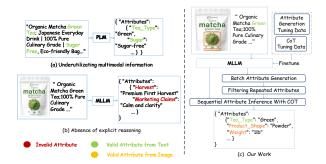


Figure 1: Comparison of current methods and our work. (a) Current methods rely on textual data, missing out attributes present in images. (b) Existing approaches lack explicit reasoning, leading to extracting invalid attributes. (c) Our work leverages multimodal data and a chain-of-thought process for accurate attribute extraction.

044

045

047

051

057

058

059

060

061

062

063

064

065

067

1) Underutilization of multimodal information. Recent AE methods (Zhang et al., 2022; Xu et al., 2023) rely solely on textual data, extracting potential attributes from given descriptions or titles in the product profiles. However, product images also offer valuable attributes that can enhance the shopping experience for consumers. As illustrated in Figure 1(a), current models often overlook key visual information in product images. In Figure 1(c), attributes like 'Product_shape' and 'Weight' are visible on the packaging, but are not extracted by models that only use textual data. By integrating both textual and visual data, a more comprehensive set of attributes can be extracted.

2) Absence of explicit reasoning. Earlier works (Ghani et al., 2006; Zheng et al., 2018a; Mehta et al., 2021; Fu et al., 2022) treat AM as a classification task, leveraging pre-trained models to implicitly derive classification results. More recent researchers (Zou et al., 2024; Shinzato et al., 2023; Zhang et al., 2023b; Li et al., 2023b; Khandelwal et al., 2023) utilize generative language models, which typically generate results directly without an explicit reasoning process. As shown in Figure 1(b), models without explicit reasoning capabilities may extract attributes like 'Marketing Claims' without justifying their relevance or correctness. The absence of an explicit reasoning process means these models cannot effectively validate and refine their outputs based on context and common sense, leading to suboptimal results.

068

069

070

077

091

094

100

102

104

105

107

108

109

110

To address these limitations, we propose a novel framework called Multimodal Self-Correction Instruction Tuning (MSIT) for the task of Open-World E-commerce Product Attribute Mining. Our approach leverages generative Multimodal Large Language Models (MLLMs) to mine new potential attributes from both images and texts. The tuning process involves two datasets: Attribute Generation Tuning Data (AGTD) and Chain-of-Thought Tuning Data (CTTD). AGTD is constructed utilizing in-context learning with a small set of seed attributes. AGTD aids MLLMs in accurately extracting attribute-value pairs from multimodal information. To address the limitation of lacking explicit reasoning, we construct CTTD to guide the MLLMs in self-correction. CTTD is created by leveraging the attributes generated in AGTD and incorporating a structured 5-step reasoning process. In the inference phase, our approach employs a 3-stage process to extract attributes accurately.

The primary contributions of our work are as follows:

- To the best of our knowledge, we are the pioneers in exploring extracting potential attributes with MLLMs, extending Attribute Mining to multimodal settings.
- We propose a comprehensive framework that can discover attributes from both textual or visual information, followed by a 5-step chainof-thought reasoning process to self-correct the generated attributes.
- We expand two unimodal datasets to multimodal datasets. The experimental results on two datasets demonstrate the superiority of our method compared to existing methods.

2 Related Work

111Multi-modal Large Language Models. Multi-112modal Large Language Models (MLLMs) extend113Large Language Models (LLMs) by integrating114non-textual modalities for various tasks. BLIP-1152 (Li et al., 2023a) achieves state-of-the-art per-116formance in vision-language tasks by leveraging

frozen pre-trained image encoders, language models, and lightweight query transformers. Instruct-BLIP (Dai et al., 2023) improves upon BLIP-2 by performing vision-language instruction tuning, outperforming the Flamingo model (Alayrac et al., 2022) in zero-shot tasks. LLAVA (Liu et al., 2023) uses GPT-4 (OpenAI, 2023) to generate multimodal instruction-following data and trains largescale models for general visual and language understanding. 117

118

119

120

121

122

123

124

125

126

127

128

130

131

132

133

134

135

136

137

138

139

140

141

142

143

144

145

146

147

148

149

150

151

152

153

154

155

156

158

159

160

161

162

163

164

165

166

Attribute Mining. Research in product attribute mining, particularly in e-commerce, has gained significant attention (Shinzato et al., 2022; Karamanolakis et al., 2020; Zheng et al., 2018b). Opentag (Zheng et al., 2018a) uses neural networks and active learning to identify missing attributes, but does not expand attribute frameworks. LATEX-Numeric (Mehta et al., 2021) extracts numerical attributes via distant supervision and multitask learning, eliminating manual labeling. CMA-CLIP (Fu et al., 2022) models attribute completion as a classification task but assume a closed-world scenario. Other approaches (Roy et al., 2021; Xu et al., 2023) treat attribute completion as a generative modeling problem, using large language models to generate attribute values, but are limited to specific product categories and do not consider personalized attribute generation.

3 Proposed Method

In Multimodal Open-World Attribute Mining task, the *i*-th product \mathcal{P}_i is composed of a text (title and bullet point) \mathcal{T}_i and an image \mathcal{I}_i . The text consists of w_i tokens $\mathcal{T}_i = \{s_1^i, s_2^i, \dots, s_{w_i}^i\}$. Our goal is to extract a set of relevant and applicable attributes $\mathcal{A}_i = \{a_1, a_2, ..., a_k\}$ from the given inputs, where k is the number of mined attributes. These attributes can range from basic features such as color and size to more complex attributes like material and style. Each attribute corresponds to a specific value, denoted as $\mathcal{V}_i = \{v_1, v_2, ..., v_k\}$. The Open-World setting requires all the attributes need to be extracted, not limited to a pre-defined schema. Our method leverages a generative Multimodal Large language model to output a sequence, where the mined attributes and corresponding values are presented in a unified format, such as $\{a_1: v_1, a_2: v_2, ..., a_k: v_k\}$. The overall architecture of the model is shown in Figure 2. Our method utilizes a structured process for constructing highquality tuning data and employs a 3-stage inference

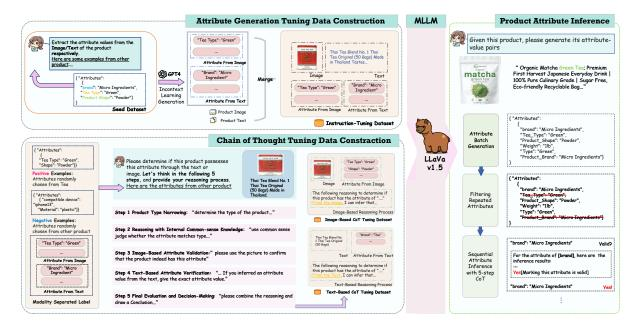


Figure 2: The overall framework of MSIT. MSIT is divided into three main components: Attribute Generation Tuning Data (AGTD) Construction, Chain-of-Thought Tuning Data (CTTD) Construction, and Product Attribute Inference. In the first component, we construct AGTD by separately extracting attributes from images and text using in-context learning and merging them. The second component involves creating CTTD to guide the model in a structured 5-step reasoning process. Finally, the Product Attribute Inference component utilizes a 3-stage process to generate, filter, and validate attributes from multimodal data.

procedure to accurately extract attributes from both images and texts. The data construction phase involves generating attributes using in-context learning, followed by creating Chain-of-Thought (CoT) tuning data with a 5-step reasoning process. During inference, the 3 stages generate attributes in batches, filter out redundant attributes, and sequentially validate each attribute.

167

169

170

171

173

174

175

176

177

178

179

181

3.1 Attribute Generation Tuning Data

Raw Dataset. We expand two raw unimodal datasets, WOAM (Xu et al., 2023) and OAMine (Zhang et al., 2022), to multimodal datasets. The two datasets encompass several prevalent e-commerce product categories such as Tea, Vitamin, Sofa, and Phone Case. We collect the product images from Amazon.com corresponding to the respective products.

Seed Dataset. For each type, the seed set includes
several applicable attribute types. We manually
construct and annotate the seed dataset to ensure
consistency with product characteristics. This allows us to refine unclear or coarse-grained attribute
types into newly defined fine-grained types.

In-Context Learning Generation. We employ
 In-Context Learning (Zhang et al., 2023a) to con struct Attribute Generation Tuning Data (AGTD).
 Specifically, a small set of seed attributes and corre-

sponding values is selected to guide the generation of new attributes and values by GPT-4 (OpenAI, 2023). The prompts for attribute generation are listed in Appendix A.1. In the initial experiments, we observe that GPT-4 would mostly generate the attributes from text information if the images and texts are input simultaneously. To mitigate the bias of modality attention, images and text descriptions are input separately to generate potential attributes. The generated attributes are manually reviewed to filter out incorrect attributes, ensuring high-quality data for further processing. Finally, we employ GPT-4 to merge filtered attributes of images and descriptions as shown in Appendix A.2.

194

195

196

197

198

199

200

201

202

203

204

205

206

207

208

209

210

211

212

213

214

215

216

217

218

219

220

3.2 Chain-of-Thought Tuning Data

To address the limitation of lacking an explicit reasoning process, we construct Chain-of-Thought (CoT) Tuning Data to be jointly trained with AGTD. Recent works (Zhang et al., 2023c) find that vanilla form of CoT which directly lets LLM to indiscriminately output the reasoning process would decrease the performance. The phenomenon mostly results from the generation of hallucinated rationales. To alleviate the problem, we divide the reasoning process into 5 steps and specify the output targets of each step. The prompts for generating CoT data are stated in Appendix A.3.

278

279

280

281

283

284

285

286

288

289

291

292

293

294

295

296

297

298

300

301

302

303

304

305

306

307

308

309

310

311

312

313

314

315

316

317

256

259

261

264

267

271

221

Product Type Range Narrowing: Firstly, MLLM should judge the type of current product given the corresponding image and text to narrowing down the range of product attributes. This step provides context for subsequent reasoning.

Reasoning with Internal Common-sense Knowledge: The second step utilizes internal common sense alongside preliminary screening to determine whether a to-be-judged attribute applies to a product type. For instance, when evaluating if a specialized term like 'screen_size' is appropriate for vitamins, consider the common sense context of the product. Moreover, if the attribute's relevance is unclear, it should initially be considered unsuitable. If the meaning is clear, then common sense should guide the preliminary judgment of whether the attribute generally fits the product type.

Image-Based Attribute Validation: This step assesses whether the attribute originates from the image. If the attribute is deemed valid after initial filtering, the model infers the attribute value from the image to confirm its presence.

Text-Based Attribute Verification: This step evaluates whether the attribute is derived from the text. If the model preliminarily determines that the product may have this attribute, then it will infer whether the attribute can be judged from the text.

Final Evaluation and Decision-Making: The final step summarizes the reasoning from the previous steps and decides whether the attribute is derived from the given data, concluding with a **yes** or **no** answer.

Contrastive Chain-of-Thought Tuning Data. As
the above steps employ the manually reviewed attributes to construct the CoT tuning data, the final decision for each attribute is 'yes'. To prevent overfitting during tuning, we introduce Contrastive CoT Tuning Data. Attributes from different product types are selected as negative samples. These samples undergo a rigorous manual selection process to ensure reliability and effectiveness in training. In addition, we ensure that the number of positive and negative samples is balanced.

3.3 Model Training

We fine-tune three strong and widely used MLLMs LLAVA-7B (Liu et al., 2023), Qwen-VL (Bai et al., 2023) and InternLM (Dong et al., 2024) with the Attribute Generation Tuning Data and Chain-of-Thought Tuning Data. We adopt the Low-Rank Adaptation (LoRA) fine-tuning method. The core idea of this method is to freeze the language model and tune only the rank-decomposition module of the Transformer layer.

Formally, given the parts of instruction tuning data \mathcal{D} , our training objective is to obtain a fine-tuned model $\mathcal{M}_{\hat{a}}$:

$$\arg\min_{\hat{\theta}} \mathbb{E}_{(\mathcal{I}_i, \mathcal{T}_i) \in \mathcal{D}} \left[\sum_{s=1}^{s_j} \log P_{\mathcal{M}_{\hat{\theta}}} \left(s_w^i \mid \mathcal{I}_i, s_1^i, \dots, s_{w-1}^i \right) \right],$$
(1)

where $\mathcal{T}_i = s_1^i, s_2^i, \dots, s_w^i$ and $\hat{\theta}$ denotes the parameters of LoRA in MLLM.

3.4 3-Stage Attribute Inference

Batch Attribute Generation. In this stage, the fine-tuned MLLM generates attributes for a given sample. The model leverages its understanding of both images and text to produce a batch of relevant attributes. We extract a set of formalized attributes and values from the output texts.

Filtering Repeated Attributes. To reduce computational costs, we filter out repeated attributes of the first stage. For instance, attributes like 'type' and 'product type' are identified as duplicates. A rule-based system is employed to eliminate these redundancies, streamlining the attribute list.

Sequential Attribute Inference with 5-step CoT. The final stage sequentially inputs each filtered attribute into the MLLM for inference using the 5-step CoT process. Whether an attribute is reserved is determined by the yes or no output in the last step of CoT.

We summarize the prompts for each inference stage in Appendix B.

4 **Experiments**

4.1 Experiment Setup

Datasets. We evaluate our approach on two AM datasets: the WOAM dataset (Xu et al., 2023) and OAMine dataset (Zhang et al., 2022). The WOAM dataset covers four product categories: Tea, Vitamin, Sofa, and Phone Case, with over 9,000 English descriptions per category. The seed attribute set contains 16.5 attribute types and 22 values per type on average. The OAMine dataset includes 100 product types, with 1,943 manually annotated test products across 10 types, averaging 11.5 attributes per type and 48.1 unique values per attribute. Both datasets are expanded to multimodal settings with images collected from Amazon.com. We use 1,000 AGTD and 300 CTTD samples for training and 1,000 samples for testing.

	WOAM				OAMine			
Model	Similar Match		Exact Match		Similar Match		Exact Match	
	Precision	Recall	Precision	Recall	Precision	Recall	Precision	Recall
VisualGLM-6B	$40.32_{\pm 1.24}$	$5.25_{\pm0.11}$	$17.80_{\pm 0.65}$	$2.83_{\pm 0.34}$	$44.12_{\pm0.28}$	$18.98_{\pm0.27}$	$17.46_{\pm0.89}$	$9.38_{\pm0.00}$
Instructblip-vicuna-7B	$39.79_{\pm0.58}$	$6.62_{\pm 0.00}$	$13.87_{\pm3.18}$	$2.75{\scriptstyle\pm0.23}$	$40.16_{\pm0.23}$	$19.78_{\pm0.30}$	$19.78_{\pm0.30}$	$5.76_{\pm 0.05}$
Qwen-VL-chat-7B	$36.86_{\pm0.29}$	$35.38_{\pm 1.82}$	$10.29_{\pm0.19}$	$17.61_{\pm 1.42}$	$43.06_{\pm0.11}$	$58.09_{\pm 0.08}$	$18.63_{\pm0.08}$	$36.15_{\pm0.36}$
DeepSeek-VL-7B	$42.93_{\pm0.25}$	$36.51_{\pm0.45}$	$12.15_{\pm1.33}$	$19.95_{\pm1.49}$	$53.00_{\pm0.02}$	$56.05_{\pm0.47}$	$25.03_{\pm0.47}$	$36.10_{\pm0.56}$
InternLM-XComposer2-7B	$52.19_{\pm0.28}$	$31.99_{\pm0.69}$	$23.16_{\pm0.82}$	$19.14_{\pm0.80}$	$69.31_{\pm0.00}$	$45.12_{\pm0.37}$	$36.23_{\pm0.37}$	$27.18_{\pm0.27}$
LLAVA-7B	$40.49_{\pm 1.50}$	$56.21_{\pm 1.60}$	$10.61_{\pm1.31}$	$26.22_{\pm4.46}$	$47.07_{\pm 0.08}$	$54.99_{\pm0.08}$	$16.71 _{\pm 0.02}$	$26.82{\scriptstyle\pm0.03}$
LLAVA-13B	$41.22_{\pm3.29}$	$64.62_{\pm 1.59}$	$10.52_{\pm 1.35}$	$37.72_{\pm 4.91}$	$51.87_{\pm0.21}$	$58.59_{\pm 3.27}$	$21.46_{\pm0.99}$	$37.75_{\pm 1.19}$
GPT-4	$52.03_{\pm 1.33}$	$65.35_{\pm4.23}$	$15.51_{\pm 2.01}$	$41.60_{\pm 5.14}$	$64.92_{\pm 0.14}$	$55.75_{\pm 2.36}$	$29.25_{\pm2.36}$	$33.72_{\pm0.03}$
OA-Mine	$42.27_{\pm 1.29}$	$53.62_{\pm1.59}$	$17.52_{\pm 1.35}$	$26.72_{\pm1.91}$	$53.85_{\pm0.15}$	$47.71_{\pm 0.01}$	$18.15{\scriptstyle\pm0.01}$	$35.69_{\pm 0.67}$
Amacer	$51.27_{\pm 0.82}$	$58.30_{\pm0.17}$	$21.91{\scriptstyle\pm 0.53}$	$29.23_{\pm0.90}$	$58.41_{\pm0.26}$	$51.65_{\pm0.12}$	$22.98_{\pm1.04}$	$38.84_{\pm0.05}$
MSIT(QWen)	$59.95_{\pm0.40}$	$41.60_{\pm0.57}$	$20.00_{\pm0.11}$	$23.75_{\pm0.34}$	$65.01_{\pm 0.19}$	$52.44_{\pm0.13}$	$24.61_{\pm0.01}$	$38.13_{\pm0.08}$
MSIT (InternLM)	$63.40_{\pm0.34}$	$46.80_{\pm0.34}$	$25.00{\scriptstyle\pm0.26}$	$25.53_{\pm0.23}$	$70.79_{\pm 0.28}$	$46.99_{\pm0.13}$	$37.52{\scriptstyle\pm0.09}$	$27.37_{\pm0.05}$
MSIT (LLAVA-7B)	$\textbf{66.90}_{\pm 0.53}$	$\textbf{66.99}_{\pm 2.13}$	$\textbf{35.34}_{\pm 2.71}$	$\textbf{52.50}_{\pm 3.93}$	$\textbf{74.50}_{\pm 0.17}$	$\textbf{63.06}_{\pm 0.45}$	$\textbf{54.33}_{\pm 0.45}$	$\textbf{51.54}_{\pm 0.05}$

Table 1: WOAM and OAMine performance of visual language models. Results are reported in precision and recall.

Evaluation Metrics. We evaluate performance using two metrics: 1) Precision, the ratio of true positives to total positive predictions, and 2) Recall, the proportion of true positives among all actual positives. We report Exact Match and Similar Match as in previous work (Roy et al., 2021; Zheng et al., 2018a). Exact Match requires strict consistency with the gold standard, while Similar Match allows for synonyms, treating attribute predictions as correct if they match any synonym of labels.

318

319

320

321

322

323

324

328

330

332

333

334

336

338

Implementation Details. We leverage Pytorch and one Tesla A100 GPU to implement our framework and conduct experiments. The optimizer is Adam and the learning rate is set to 3e-4. LoRA is employed to fine-tune the three MLLMs as stated in Section 3.3. We train our models for 10 epochs. During inference, we employ top_p sampling as our type of decoding. The temperature and top_p are set to 0.2 and 0.7 respectively. We report the means and standard deviations of 5 independent trials. For each trial, we utilize a random seed to ensure fairness.

340Baselines. We compare our model with several341strong MLLMs: VisualGLM-6B (Ding et al.,3422021), a multimodal conversational model support-343ing images and both Chinese and English; Instruct-344BLIP (Dai et al., 2023), which uses the BLIP-2345architecture for visual instruction tuning; Qwen-346VL-chat-7B (Bai et al., 2023), a model for image-347related reasoning in text-oriented tasks; DeepSeek-348VL (Lu et al., 2024), an open-source model for real-349world vision-language understanding; InternLM-

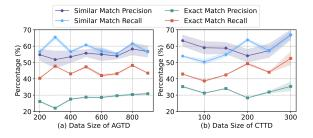


Figure 3: Performance comparison with different data size of AGTD and CTTD on WOAM dataset.

XComposer2 (Dong et al., 2024), which specializes in text-image comprehension; **LLAVA** (Liu et al., 2023), another open-source MLLM of two scopes; and **GPT-4** (OpenAI, 2023), a multimodal model by OpenAI. We also compare with existing AM baselines: **OA-Mine** (Zhang et al., 2022), which uses meta-classifiers and clustering for attribute values, and **Amacer** (Xu et al., 2023), which improves generalization with self-supervised regularization.

4.2 Main Results

Table 1 presents the results of our experiments on the WOAM and OAMine datasets. We finetuned several multi-modal language models, including LLAVA-7B, Qwen, and InternLM, and compared MSIT with these baseline models. It can be observed that MSIT significantly outperforms all baseline methods in both Similar Match and Exact Match metrics across both datasets. On the WOAM dataset, MSIT achieves the highest Similar Match precision of 66.90%, compared to the next best

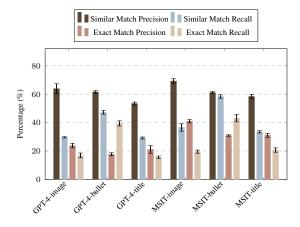


Figure 4: Performance comparison with GPT-4 over different input.

model, GPT-4, which achieves 52.03%. MSIT also excels in recall, with a score of 66.99%, far surpassing the second-best score of 65.35% by GPT-4. In terms of Exact Match, MSIT shows a substantial improvement with a precision of 35.34% and a recall of 52.50%, compared to GPT-4's precision of 15.51% and recall of 41.60%.

On the OAMine dataset, MSIT maintains its superior performance with a Similar Match precision of 74.50% and recall of 63.06%. The second-best model, InternLM-XComposer2-7B, achieves a precision of 69.31% and recall of 45.12%. For Exact Match, MSIT achieves a precision of 54.33% and a recall of 51.54%, significantly higher than Amacer, which records a precision of 22.98% and recall of 38.84%.

It could be found that MSIT improves the performance of LLAVA-7B by a large margin from 10.61% to 35.34% on the precision of Exact Match. This result demonstrates that the multimodal instruction tuning significantly elicits the attribute mining ability of MLLMs. OA-Mine and Amacer, which focus on self-supervised learning and metaclassifier techniques, show competitive performance but are still outperformed by MSIT, particularly in the Exact Match metrics.

4.3 Ablation Study

Ablation Study Results. Table 2 shows the results of our ablation study on the WOAM and OA-Mine datasets, evaluating the impact of different MSIT components: Attribute Generation Tuning Data (AGTD), Chain-of-Thought Tuning Data (CTTD), and the 3-stage inference process.

404 Training Components. Using AGTD alone leads405 to moderate improvements in Similar Match and

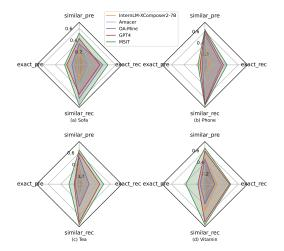


Figure 5: Domain Adaptation performance of different methods with cross-validation on WOAM dataset.

406

407

408

409

410

411

412

413

414

415

416

417

418

419

420

421

422

423

424

425

426

427

428

429

430

431

432

433

434

435

436

437

438

439

Exact Match metrics. For instance, on the WOAM dataset, it achieves a Similar Match precision of 62.15% and recall of 62.52%. CTTD also improves performance, but less significantly (e.g., Similar Match precision of 50.15% and recall of 45.88% on WOAM). When combined, AGTD and CTTD produce the best results, with Similar Match precision reaching 63.89% and recall at 67.42% on WOAM.

Inference Components. Stage 1 alone provides a baseline improvement, but its effectiveness increases when combined with AGTD and CTTD (e.g., 63.89% Similar Match precision on WOAM). Introducing Stage 2 further enhances performance, reducing computational costs while improving precision. For example, combining Stage 2 with Stage 1, AGTD, and CTTD results in 63.72% Similar Match precision and 67.91% recall. MSIT without Stage 2 shows slightly better recall but significantly lower precision. The addition of Stage 3, incorporating 5-step chain-of-thought reasoning, boosts both precision and recall. The full combination achieves the highest performance, with Similar Match precision of 66.90% and recall of 66.99%.

4.4 Discussion on Output Format of AGTD

We also conduct experiments on the impact of output format of AGTD as shown in Table 3. The results indicate that including both attributes and their corresponding values in the output format of AGTD significantly enhances model performance. Specifically, when the format is changed to outputting attributes only, the Exact Match Precision and Recall would decrease 28.68% and 38.37% respectively. This demonstrates that providing attribute-

403

Components					WOAM				OA-Mine			
Tra	Training Inference		Similar Match		Exact Match		Similar Match		Exact Match			
AGTD	OCTTD	S 1	S 2	S 3	Precision	Recall	Precision	Recall	Precision	Recall	Precision	Recall
					$40.49_{\pm 1.50}$	$56.21_{\pm 1.60}$	$10.61_{\pm 1.31}$	$26.22_{\pm 4.46}$	$47.07_{\pm 0.08}$	$54.99_{\pm0.08}$	$16.71_{\pm 0.02}$	$26.82_{\pm 0.03}$
~	~	V		•	$63.72_{\pm 0.83}$	$67.91_{\pm 1.79}$	$29.47_{\pm 2.14}$	$\textbf{53.69}_{\pm 4.27}$	$71.48_{\pm0.13}$	$\textbf{63.82}_{\pm 0.00}$	$46.93_{\pm0.14}$	$\textbf{52.82}_{\pm 0.00}$
~		V	~		$62.15_{\pm 1.46}$	$62.52_{\pm 3.19}$	$28.27_{\pm 3.86}$	$46.85_{\pm5.48}$	$72.07_{\pm0.15}$	$61.80_{\pm0.15}$	$51.35_{\pm0.01}$	$49.58_{\pm0.00}$
~	~	V			$60.37_{\pm 1.93}$	$64.46_{\pm 2.89}$	$23.30_{\pm 2.30}$	$49.03_{\pm 6.45}$	$68.14_{\pm0.10}$	$62.79_{\pm 0.00}$	$41.56_{\pm0.06}$	$51.32_{\pm0.00}$
	~	V	~	V	$50.15_{\pm 2.23}$	$45.88_{\pm0.50}$	$22.01_{\pm 3.30}$	$29.97_{\pm 4.58}$	$47.98_{\pm0.38}$	$36.48_{\pm0.02}$	$21.81{\scriptstyle\pm0.07}$	$19.52{\scriptstyle\pm0.05}$
~	~	V	~		$63.89_{\pm 1.50}$	$67.42_{\pm 2.06}$	$32.61_{\pm 1.06}$	$52.86_{\pm4.06}$	$70.79_{\pm0.17}$	$63.18_{\pm0.27}$	$49.87_{\pm0.00}$	$51.81_{\pm0.02}$
~	~	V	~	V	$\textbf{66.90}_{\pm 0.53}$	$66.99_{\pm 2.13}$	$\textbf{35.34}_{\pm 2.71}$	$52.50_{\pm3.93}$	$\textbf{74.50}_{\pm 0.17}$	$63.06_{\pm0.45}$	$\textbf{54.33}_{\pm 0.45}$	$51.54_{\pm0.00}$

Table 2: Ablation Study on different components of MSIT on WOAM and OAMine datasets.

Format	Similar	Match	Exact Match		
Format	Precision	Recall	Precision	Recall	
Attri-only	$58.19_{\pm 4.23}$	$50.81_{\pm 1.26}$	$28.68_{\pm 0.45}$	$38.37_{\pm 0.34}$	
Attri-Value	$\textbf{66.90}_{\pm 0.53}$	$66.99_{\pm 2.13}$	$35.34_{\pm 2.71}$	$52.50_{\pm 3.93}$	

Table 3: Performance comparison on output format in AGTD.

value pairs rather than attributes alone improves the model's ability to extract product attributes.

4.5 Analysis of Training Data Size

440

441

442

In this section, we analyze the impact of different 443 training data sizes on the performance of our MSIT. 444 Figure 3 (a) illustrates the performance metrics on 445 the WOAM dataset with varying sizes of AGTD. 446 As the data size increases from 200 to 900, Similar 447 Match precision improves from 54.76% to 56.70%. 448 This result indicates that increasing AGTD size 449 generally enhances the model's ability to identify 450 similar attributes. Both precision and recall met-451 rics in Exact Match show a consistent improvement 452 with increasing data size. Precision increases from 453 26.13% to 30.85%, while recall rises from 40.31% 454 to 43.46%. The narrow error margins suggest ro-455 bustness in these trends. Figure 3 (b) presents the 456 performance metrics on the WOAM dataset with 457 different sizes of CTTD. For Similar Match, pre-458 cision rises from 63.36% to 66.90%, and recall 459 increases from 53.88% to 66.99% as CTTD size 460 grows. These trends suggest that CTTD size has a 461 substantial impact on improving the model's abil-462 ity to accurately identify similar attributes. Exact 463 464 Match precision improves slightly from 35.21% to 35.34%, and recall rises from 42.89% to 52.50%. 465 The improvement indicates that explicit reasoning 466 through CoT data significantly aids in identifying 467 exact attribute matches. 468

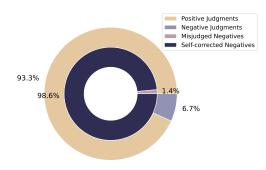


Figure 6: Visualization of Self-Correction after 3-stage inference.

469

470

471

472

473

474

475

476

477

478

479

480

481

482

483

484

485

486

487

488

489

4.6 Analysis of Attribute Mining from Different Input

The bar chart in Figure 4 illustrates the performance of MSIT compared to GPT-4 across different input types: images, bullet points, and titles. As illustrated in Figure 4, our MSIT method generally exhibits superior performance across most metrics. For instance, MSIT achieves a notable Similar Match Precision of 69.21% for images, compared to GPT-4's 63.81%, and an Exact Match Precision of 40.96% versus GPT-4's 23.81%. Furthermore, MSIT outperforms GPT-4 significantly in bullet points recall, achieving a Similar Match Recall of 58.37% compared to GPT-4's 47.19%. Additionally, from the recall distribution it could be observed that images consistently yield a high number of extracted attributes. This observation underscores the validity of our multimodal approach, affirming that leveraging multiple modalities can uncover an extensive range of product attributes.

4.7 Analysis of Domain Adaptation

Our domain adaptation experiment is designed to
evaluate the generalizability of our model in real-
world scenarios, where it may encounter previ-
ously unseen product categories. We conduct cross-490491
492491493491494
494492495493




Figure 7: Case study on Attribute Mining with MSIT.

validation on the WOAM dataset across four categories: Sofa, Phone, Tea, and Vitamin. For each experiment, we train the model using data from three categories and evaluated its performance on the fourth category. The results, depicted in Figure 5, reveal that MSIT consistently outperforms other models—InternLM, Amacer, OA-Mine, and GPT-4—across all categories. MSIT achieves the highest Similar Match Precision and Exact Match Precision in every category, with notable performances in the Sofa (69.21% and 40.96%, respectively) and Tea (69.21% and 40.96%, respectively) categories. The results confirm the robustness of MSIT in attribute extraction.

494

495

496

497

498

499

502

504

506

507

4.8 Effectiveness of Self-Correction

The results shown in Figure 6 demonstrate the ef-509 fectiveness of MSIT in the final inference stage by 510 evaluating the distribution of attribute judgments. 511 Out of a total of 1028 attributes, a significant pro-512 portion (93.3%) was judged as positive, with a small percentage (6.7%) labeled as negative judg-514 ments. Within these negative judgments, 98.6% 515 were accurately self-corrected, while only 1.4% were misjudged. This indicates that our method 518 effectively self-corrects nearly all incorrect negative judgments, thus enhancing overall accuracy. 519 Although there is a slight reduction in recall, MSIT 520 achieves the minimal trade-off in recall for substantial precision gains. 522



Figure 8: Case study on comparison with other methods.

523

524

525

526

527

528

529

530

531

532

533

534

535

536

537

538

539

540

541

542

543

544

545

546

547

548

549

550

551

552

553

554

555

556

557

558

559

560

561

562

564

4.9 Case Study

Figure 7 presents two examples of multimodal attribute mining with MSIT. In the 'Packaging Type' scenario, the system correctly identifies the attribute using visual cues, as the text lacks explicit information. Conversely, in the 'Return Policy' example, textual evidence, such as '90 DAY MONEY BACK GUARANTEE', is used to confirm the attribute when the image is insufficient. These examples highlight MSIT's capability to handle real-world e-commerce scenarios where product information may be incomplete or ambiguous. As shown in Figure 8, we compare MSIT to other models, such as Qwen and GPT-4. For the product 'Chiquita Banana Bread Mix', Qwen struggles to extract relevant attributes, often returning 'Unknown' for key information such as 'servings' and 'mfg_date.' GPT-4 performs better by identifying attributes like 'Package Type' and 'Colors', but it misses important details about the product's contents and characteristics. In contrast, MSIT accurately extracts a comprehensive set of attributes, including the brand, product name, etc., addressing the limitations observed in Qwen and GPT-4.

4.10 Conclusion

This paper presents Multimodal Self-Correct Instruction Tuning (MSIT), a novel framework for Open-World E-commerce Product Attribute Mining. By utilizing both textual and visual data, MSIT addresses the limitations of current methods, particularly the lack of multimodal information and explicit reasoning. MSIT self-corrects the false positive attributes through a 5-step chain-of-thought reasoning. Extensive experiments on the WOAM and OAMine datasets demonstrate that MSIT significantly enhances precision and recall compared to state-of-the-art methods. Our framework also shows robustness in domain adaptation scenarios, highlighting its potential for real-world applications. In future work, we aim to explore the integration of additional modalities of MSIT to other domains that require detailed attribute analysis.

573

574

579

580

581

582

584

585

587

590

591

593

594

596

597

598 599

600

607

610

611

612

613

614

615

616

617

Limitations

The main limitations of our work are related to the scope of MLLMs fine-tuning. Due to resource constraints, we conducted fine-tuning on three 7B-parameter MLLMs (LLAVA, Qwen and InternLM), without extending our efforts to largerscale MLLMs such as those with 13B parameters or beyond.

References

- Jean-Baptiste Alayrac, Jeff Donahue, Pauline Luc, Antoine Miech, Iain Barr, Yana Hasson, Karel Lenc, Arthur Mensch, Katherine Millican, Malcolm Reynolds, Roman Ring, Eliza Rutherford, Serkan Cabi, Tengda Han, Zhitao Gong, Sina Samangooei, Marianne Monteiro, Jacob L. Menick, Sebastian Borgeaud, Andy Brock, Aida Nematzadeh, Sahand Sharifzadeh, Mikolaj Binkowski, Ricardo Barreira, Oriol Vinyals, Andrew Zisserman, and Karén Simonyan. 2022. Flamingo: a visual language model for few-shot learning. In *NeurIPS*.
 - Jinze Bai, Shuai Bai, Shusheng Yang, Shijie Wang, Sinan Tan, Peng Wang, Junyang Lin, Chang Zhou, and Jingren Zhou. 2023. Qwen-vl: A frontier large vision-language model with versatile abilities. *CoRR*, abs/2308.12966.
 - Wenliang Dai, Junnan Li, Dongxu Li, Anthony Meng Huat Tiong, Junqi Zhao, Weisheng Wang, Boyang Li, Pascale Fung, and Steven C. H. Hoi. 2023. Instructblip: Towards general-purpose visionlanguage models with instruction tuning. In *NeurIPS*.
 - Ming Ding, Zhuoyi Yang, Wenyi Hong, Wendi Zheng, Chang Zhou, Da Yin, Junyang Lin, Xu Zou, Zhou Shao, Hongxia Yang, and Jie Tang. 2021. Cogview: Mastering text-to-image generation via transformers. *CoRR*, abs/2105.13290.
 - Xiaoyi Dong, Pan Zhang, Yuhang Zang, Yuhang Cao, Bin Wang, Linke Ouyang, Xilin Wei, Songyang Zhang, Haodong Duan, Maosong Cao, Wenwei Zhang, Yining Li, Hang Yan, Yang Gao, Xinyue Zhang, Wei Li, Jingwen Li, Kai Chen, Conghui He, Xingcheng Zhang, Yu Qiao, Dahua Lin, and Jiaqi Wang. 2024. Internlm-xcomposer2: Mastering free-form text-image composition and comprehension in vision-language large model. *CoRR*, abs/2401.16420.
- Jinmiao Fu, Shaoyuan Xu, Huidong Liu, Yang Liu, Ning Xie, Chien-Chih Wang, Jia Liu, Yi Sun, and Bryan Wang. 2022. CMA-CLIP: cross-modality attention clip for text-image classification. In *ICIP*, pages 2846–2850. IEEE.
- Rayid Ghani, Katharina Probst, Yan Liu, Marko Krema, and Andrew E. Fano. 2006. Text mining for product attribute extraction. *SIGKDD Explor.*, 8(1):41–48.

- Giannis Karamanolakis, Jun Ma, and Xin Luna Dong. 2020. Txtract: Taxonomy-aware knowledge extraction for thousands of product categories. In *ACL*, pages 8489–8502. Association for Computational Linguistics.
- Anant Khandelwal, Happy Mittal, Shreyas Sunil Kulkarni, and Deepak Gupta. 2023. Large scale generative multimodal attribute extraction for e-commerce attributes. In *ACL (industry)*, pages 305–312. Association for Computational Linguistics.
- Junnan Li, Dongxu Li, Silvio Savarese, and Steven C. H. Hoi. 2023a. BLIP-2: bootstrapping language-image pre-training with frozen image encoders and large language models. In *ICML*, volume 202 of *Proceedings* of Machine Learning Research, pages 19730–19742. PMLR.
- Yanzeng Li, Bingcong Xue, Ruoyu Zhang, and Lei Zou. 2023b. Attgen: Attribute tree generation for realworld attribute joint extraction. In *ACL* (1), pages 2139–2152. Association for Computational Linguistics.
- Haotian Liu, Chunyuan Li, Qingyang Wu, and Yong Jae Lee. 2023. Visual instruction tuning. In *NeurIPS*.
- Haoyu Lu, Wen Liu, Bo Zhang, Bingxuan Wang, Kai Dong, Bo Liu, Jingxiang Sun, Tongzheng Ren, Zhuoshu Li, Hao Yang, Yaofeng Sun, Chengqi Deng, Hanwei Xu, Zhenda Xie, and Chong Ruan. 2024. Deepseek-vl: Towards real-world vision-language understanding. *CoRR*, abs/2403.05525.
- Kartik Mehta, Ioana Oprea, and Nikhil Rasiwasia. 2021. Latex-numeric: Language-agnostic text attribute extraction for e-commerce numeric attributes. *CoRR*, abs/2104.09576.
- OpenAI. 2023. GPT-4 technical report. CoRR, abs/2303.08774.
- Kalyani Roy, Pawan Goyal, and Manish Pandey. 2021. Attribute value generation from product title using language models. In *Proceedings of The 4th Workshop on e-Commerce and NLP*, pages 13–17.
- Keiji Shinzato, Naoki Yoshinaga, Yandi Xia, and Wei-Te Chen. 2022. Simple and effective knowledgedriven query expansion for qa-based product attribute extraction. In *ACL* (2), pages 227–234. Association for Computational Linguistics.
- Keiji Shinzato, Naoki Yoshinaga, Yandi Xia, and Wei-Te Chen. 2023. A unified generative approach to product attribute-value identification. In *Findings of the Association for Computational Linguistics: ACL* 2023, Toronto, Canada, July 9-14, 2023, pages 6599– 6612. Association for Computational Linguistics.
- Huimin Xu, Wenting Wang, Xin Mao, Xinyu Jiang, and Man Lan. 2019. Scaling up open tagging from tens to thousands: Comprehension empowered attribute value extraction from product title. In *Proceedings*

629

630

631

632

633

634

635

636

637

638

639

640

641

642

643

644

645

646

647

648

649

650

651

652

653

654

655

656

657

658

659

660

661

662

663

664

665

666

667

668

669

670

671

618

of the 57th Conference of the Association for Computational Linguistics, ACL 2019, Florence, Italy, July 28- August 2, 2019, Volume 1: Long Papers, pages 5214–5223. Association for Computational Linguistics.

672

673

674

676

679

686

701

702

704

705

706

710

712

714

717

721

- Liyan Xu, Chenwei Zhang, Xian Li, Jingbo Shang, and Jinho D. Choi. 2023. Towards open-world product attribute mining: A lightly-supervised approach. In ACL (1), pages 12223–12239. Association for Computational Linguistics.
- Jun Yan, Nasser Zalmout, Yan Liang, Christan Grant, Xiang Ren, and Xin Luna Dong. 2021. Adatag: Multi-attribute value extraction from product profiles with adaptive decoding. In *Proceedings of the 59th Annual Meeting of the Association for Computational Linguistics and the 11th International Joint Conference on Natural Language Processing, ACL/IJCNLP* 2021, (Volume 1: Long Papers), Virtual Event, August 1-6, 2021, pages 4694–4705. Association for Computational Linguistics.
 - Xinyang Zhang, Chenwei Zhang, Xian Li, Xin Luna Dong, Jingbo Shang, Christos Faloutsos, and Jiawei Han. 2022. Oa-mine: Open-world attribute mining for e-commerce products with weak supervision. In *WWW*, pages 3153–3161. ACM.
 - Yuanhan Zhang, Kaiyang Zhou, and Ziwei Liu. 2023a. What makes good examples for visual in-context learning? In *NeurIPS*.
 - Yupeng Zhang, Shensi Wang, Peiguang Li, Guanting Dong, Sirui Wang, Yunsen Xian, Zhoujun Li, and Hongzhi Zhang. 2023b. Pay attention to implicit attribute values: A multi-modal generative framework for AVE task. In ACL (Findings), pages 13139– 13151. Association for Computational Linguistics.
 - Zhuosheng Zhang, Aston Zhang, Mu Li, Hai Zhao, George Karypis, and Alex Smola. 2023c. Multimodal chain-of-thought reasoning in language models. *CoRR*, abs/2302.00923.
 - Guineng Zheng, Subhabrata Mukherjee, Xin Luna Dong, and Feifei Li. 2018a. Opentag: Open attribute value extraction from product profiles. *CoRR*, abs/1806.01264.
 - Guineng Zheng, Subhabrata Mukherjee, Xin Luna Dong, and Feifei Li. 2018b. Opentag: Open attribute value extraction from product profiles. In *KDD*, pages 1049–1058. ACM.
- Henry Peng Zou, Gavin Heqing Yu, Ziwei Fan, Dan Bu, Han Liu, Peng Dai, Dongmei Jia, and Cornelia Caragea. 2024. Eiven: Efficient implicit attribute value extraction using multimodal llm. *arXiv preprint arXiv*:2404.08886.

725

727

731

732

735

736

740

741

743

746

747

750

754

755 756

757

761

763

764

765

766

767

770

772

773

774

775

776

777

778

A Prompts for data generation

A.1 Prompt for Generation of text attributes and image attributes

The prompt generated by the data in this stage is mainly divided into three parts. The first part is the **Task Description**, the second part is **In-context Learning**, and the third part is to provide **product text or image information**. Since we generate text and image attributes separately, the information in the third part is provided separately. The following shows the prompt that enables GPT4 to extract text attributes.To generate image attributes, we only need to extract image attributes in the task description and change the third part of the information to image information.

Task Description:

You are a world-class algorithm for extracting information in structured formats.

There are some product descriptions, and your task is to extract the attribute values from the text information of the product in a JSON format.

Please provide me with the corresponding attribute value of the attribute. If there is no corresponding attribute value in the information I provide you, please do not provide me with this attribute.

In-context learning:

```
{
   "type": "Sofa"
   "material_frame": "Gold legs"
   "style": "Modern, minimalist",
   "size": "Three-Seater Sofa",
    "color": "White",
   "Padding": "High-Density Foam"
   "Accessories": "Throw Pillows"
   "Special Features": "Electric Reclining"
   "Maintenance Requirements": "Dry Clean Only"
}
{
   "brand": "Traditional Medicinals",
   "type": "herbal tea",
   "flavor": "eucalyptus and mint",
   "caffeine_content": "caffeine-free",
   "quantity": "16 tea bags",
   "Packaging Type": "Tea bags"
   "Storage conditions": "Dry and Well-
        Ventilated Area"
   "Processing Level": "Fermented",
   "Aroma": "Rich"
   "Tea Benefits": ["Refreshment", "Digestive
        Aid"l
}
```

```
{
                                                              779
    "brand": "Rugby"
    "product_name": "Tab-A-Vite Multivitamin
                                                              781
        Tablets"
                                                              782
    "serving_size": "2 tablets",
                                                              783
    "number_of_servings": 30,
    "Dosage Form": "Tablet"
   "Target Audience": "Adults",
                                                              786
    "Indications": "Vitamin Supplementation",
                                                              787
    "key_nutrients": [
                                                              788
        "Thiamin (as Thiamine HCI)"
                                                              789
        "Vitamin B6 (Pyridoxine HCI)"
                                                              790
       "Calcium (as Dicalcium Phosphate)",
                                                              791
        "Magnesium (as Magnesium Oxide)'
                                                              792
   ]
                                                              793
}
                                                              794
                                                              795
{
    "Type": "Phone case"
                                                              797
    "Material": "Silicone"
                                                              798
    "Design": "Transparent"
                                                              799
    "Function": "Shockproof"
                                                              800
    "Compatibility": "Compatible Models",
                                                              801
    "Color": "Black"
                                                              802
   "Thickness": "Ultra-thin",
                                                              803
   "Weight": "Lightweight",
    "Texture": "Smooth'
                                                              805
}
                                                              809
```

Text information of the product:

Below is the text information of the product whose
attributes I want you to extract
Title:
Bullet point:

808

809

810

811

812

813

814

815

816

817

818

819

820

821

822

823

824

825

826

827

828

829

830

831

832

833

834

A.2 Prompt for merging the text attributes and image properties of the product

In this step, we merge the image and text attributes generated separately previously.

Task Description

The following is the information of the attribute value pairs extracted from the image and text of the same product respectively. Please help me merge them into one. The same attributes will be regarded as one after being merged.If I only provide text or image information, then there is no need to merge and directly output the text or image information I provide.If you encounter a attribute like Features, which is a bit general, try to give more detailed attribute.Please let the output follow the json format strictly and do not send me any other text.

Image and text attributes

Image attributes:{Attribute1:value1, Attribute2:value2, ... }

Text attributes:{Attribute1:value1, Attribute2:value2, ... }

A.3 Prompt for Generation of Chain-of-Thought Tuning Data

Task Description

I will provide you with product images as well as text information and attributes. Please judge whether the product has this attribute.Please follow the steps below to reason step by step and give your reasoning process.

Five-step Chain of thought

Step 1: In this step, you need to determine the type of product based on pictures and text information, such as whether the product is a mobile phone case, tea, or other types of products.

Step 2: This step requires analyzing the meaning of the attributes. If the attribute's meaning is unclear, we will make a preliminary determination that it cannot be considered a product attribute. If the intent of the attribute is clear, use common sense to initially judge whether the attribute matches the product type, and initially explain the meaning of the attribute and why it may match the product.

Step 3: If you preliminarily judge in the second step that this type of product may have this attribute, then please use the picture I provided to guess its attribute value to confirm that the product indeed has this attribute. Since images do not provide explicit attribute value information, there is no need to derive exact attribute values. You only need to determine a rough attribute value to confirm.

Step 4: If you preliminarily judge that this type of product may have this attribute in the second step, then in this step, please use the text I provided to guess its attribute value to confirm that the product indeed has this attribute. If you inferred an attribute value from the text, give the exact attribute value

Step 5, please combine the reasoning from the above steps to draw a conclusion whether the product has this attribute.

No other text is needed in this paragraph.				
	888			
The product's text and image information and	889			
the attributes that need to be judged				
Image:	891			
Title:	892			
Bullet Point:	893			
The attribute i want to judge is Attribute _i	894			
	895			
B Inference Instructions	896			
B.1 Instructions for Batch Attribute	897			
Generation	898			
The list of instructions used for Batch Attribute	899			
Generation is shown in Table 4. They present the	900			
same meaning with natural language variance.	901			
6				
B.2 Deletion rules for similar meaning	902			
attributes in rules	903			
For two phrases, if the subwords of any phrase	904			
correspond one-to-one with the subwords of the	905			
other phrase, we determine that the two phrases are	906			
synonyms.	907			
To determine whether two subwords are simi-	908			
lar, we use the word2vec-google-news-300 model,	909			
calculate the cosine similarity of the two subword	910			
vectors, and set the threshold. If one of the phrases	911			
has only one subword, we will set a higher thresh-	912			
old to determine similarity, because a subword is	913			
more likely to correspond to a subword in another	914			
phrase.	915			
For two phrases that are judged to have similar	916			
meanings, we must choose one to delete. Our judg-	917			
ment rules can be summarized into the following three rules.	918 919			
unce fules.	919			
1. Rule 1: If there is only one attribute with	920			
one subword number of two attributes (assum-	921			
ing that this attribute is attribute A and the	922			
other phrase is attribute B), the attribute to be	923			
deleted depends on the number of subwords	924			
of attribute B. If it is equal to three, attribute	925			
A is deleted, and if it is greater than three,	926			

Please mark the last paragraph with yes or no.

2. **Rule 2:** If two attributes have one attribute with two subwords (assuming it is attribute A), and the other attribute has three or more subwords (assuming it is attribute B), we choose to delete attribute B.

927

928

929

930

931

932

attribute B is deleted.

Instructions

- "Extract the information from the title, bullet points, and product picture into JSON format."
- "Convert the attribute values of the product from the provided information into JSON format."
- "Generate the product attribute values in JSON format based on the provided title, bullet points, and picture."
- "Compile the product's characteristic attributes into JSON format according to the provided information."
- "Extract the product attribute information into JSON format from the provided title, bullet points, and picture."
- "Parse the product's features and attributes into JSON format from the given information."
- "Extract the product's characteristics into JSON format using the provided title, bullet points, and picture."
- "Retrieve and organize the product's attribute values into JSON format from the provided information."
- "Compile the product's attribute information into JSON format based on the title, bullet points, and picture content."
- "Generate JSON-formatted product attribute data based on the provided information."

 Table 4: List of instructions for Batch Attribute Generation.

3. **Rule 3:** If two attributes have the same number of subwords, we randomly pick one and delete it.

B.3 Instructions for Filtering Wrong Attributes

933

934

935

936

937

938

939

940

The list of instructions used for Filtering Wrong Attributes is shown in Table 5. They present the same meaning with natural language variance.

Instructions

- "I provide you with text and image information of a product along with one attribute of this product. Please determine if this product possesses this attribute through the text and image. Let's think step by step, and please provide your reasoning process."
- "Here's textual and visual data about a product, along with a specific attribute. Your job is to discern if this attribute applies to the product, using both the text and the visuals. Let's methodically analyze the information, detailing your reasoning process step by step."
- "I present you with textual and visual data about a product, along with a single attribute associated with it. Your task is to determine whether this product exhibits this attribute, utilizing both the text and the image. Let's think step by step,and please provide your reasoning process."
- "I provide you with the text and picture information of a product and an attribute of this product, please help me judge whether this product has this attribute through the text and picture, we will think step by step, please give your reasoning process."
- "I will give you the text and image information of a product, as well as one of its attributes. Please use the text and image to help me determine whether the product has this attribute. Let's think step by step, and please explain your reasoning process."

Table 5: List of instructions for Filtering Wrong Attributes.