TPP-LLM: MODELING TEMPORAL POINT PROCESSES BY EFFICIENTLY FINE-TUNING LARGE LANGUAGE MODELS

Anonymous authors

Paper under double-blind review

ABSTRACT

Temporal point processes (TPPs) are widely used to model the timing and occurrence of events in domains such as social networks, transportation systems, and e-commerce. In this paper, we introduce TPP-LLM, a novel framework that integrates large language models (LLMs) with TPPs to capture both the semantic and temporal aspects of event sequences. Unlike traditional methods that rely on categorical event type representations, TPP-LLM directly utilizes the textual descriptions of event types, enabling the model to capture rich semantic information embedded in the text. While LLMs excel at understanding event semantics, they are less adept at capturing temporal patterns. To address this, TPP-LLM incorporates temporal embeddings and employs parameter-efficient fine-tuning (PEFT) methods to effectively learn temporal dynamics without extensive retraining. This approach improves both predictive accuracy and computational efficiency. Experimental results across diverse real-world datasets demonstrate that TPP-LLM outperforms state-of-the-art baselines in sequence modeling and event prediction, highlighting the benefits of combining LLMs with TPPs.

026 027 028 029

006

007

008 009 010

011

013

014

015

016

017

018

019

021

023

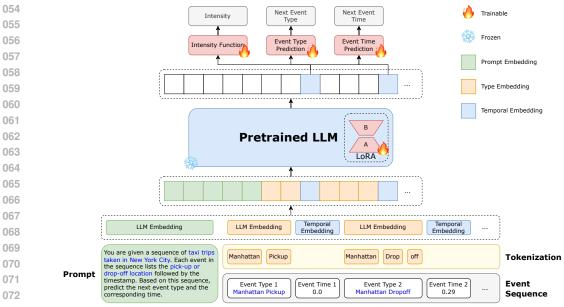
025

1 INTRODUCTION

Temporal point processes (TPPs) (Shchur et al., 2021) are powerful tools for modeling the occurrence of events over time, with widespread applications in domains such as social networks, urban dynamics, transportation, natural disasters, and e-commerce. The challenge of predicting both the type and timing of future events based on historical sequences has led to the development of increasingly sophisticated models. Traditional TPP models often rely on handcrafted features or specific assumptions about temporal dependencies, which limit their ability to capture complex event patterns in real-world datasets. Recent advances, such as neural TPPs, have leveraged the representational power of deep learning to overcome some of these limitations, but many still require extensive task-specific training from scratch.

With the rise of powerful large language models (LLMs), such as GPT-4 (Achiam et al., 2023) and 040 Llama-3 (Dubey et al., 2024), new opportunities have emerged for using LLMs to understand and 041 predict event sequences by capturing rich semantic and contextual information. Inspired by their 042 success in text-based tasks (Zhao et al., 2023) and time series prediction (Zhou et al., 2023; Jin 043 et al., 2023a; Zhang et al., 2024b), we propose TPP-LLM (Figure 1), a novel framework that inte-044 grates LLMs with TPPs to model both the temporal and semantic aspects of event sequences. By leveraging pretrained LLMs, TPP-LLM directly utilizes textual descriptions of event types, moving beyond traditional methods that rely on categorical representations. To ensure the model captures 046 temporal dynamics, we incorporate temporal embeddings alongside these event descriptions. To ef-047 ficiently adapt LLMs for TPP modeling, we employ low-rank adaptation (LoRA) (Hu et al., 2021), a 048 parameter-efficient fine-tuning (PEFT) (Liu et al., 2022) method, allowing us to adjust a small subset of LLM parameters, reducing computational cost while maintaining high performance. Through extensive experiments on real-world datasets, we demonstrate that TPP-LLM consistently outperforms 051 state-of-the-art baselines in sequence modeling and next event prediction. 052

The main contributions of this paper are as follows: (1) We introduce a novel approach that integrates LLMs with TPPs to improve event sequence modeling by leveraging textual event descriptions and



073

074 Figure 1: The TPP-LLM framework for event sequence prediction. Textual event descriptions are tokenized and processed through a pretrained LLM to capture semantic information, while temporal 075 embeddings represent event timings. These are combined and passed through the LLM to generate 076 history vectors. Low-rank adaptation (LoRA) optimizes the model for event sequences, with a 077 trainable intensity function and head layers for predicting next events.

079

081

083

084

085

temporal embeddings. (2) We demonstrate the effectiveness of PEFT for modeling TPPs, allowing TPP-LLM to adapt pretrained LLMs without the need for full model retraining from scratch. (3) We conduct extensive experiments on multiple real-world datasets, showing that TPP-LLM achieves superior performance compared to existing neural TPP models. In the following sections, we discuss the related work, describe our methodology in detail, present the experimental results, and conclude with future directions for research.

087

089

2 **RELATED WORK**

090 Neural Temporal Point Processes. Recent advances in neural temporal point processes (TPPs) 091 have introduced models that leverage deep learning techniques to capture complex temporal de-092 pendencies and event interactions. Many of these models use recurrent neural networks (RNNs) (Hochreiter, 1997) or self-attention mechanisms (Vaswani et al., 2017) to model event intensities 094 based on event history. For example, RMTPP (Du et al., 2016) and NHP (Mei & Eisner, 2017) 095 use RNNs to learn temporal influences, while more recent approaches like SAHP (Zhang et al., 096 2020) and THP (Zuo et al., 2020) utilize self-attention to capture long-term dependencies. Other models, such as those based on fully neural networks (Omi et al., 2019), normalizing flows (Shchur 098 et al., 2019), neural ordinary differential equations (ODEs) (Chen et al., 2020), attention mechanisms (Yang et al., 2022), diffusion processes (Yuan et al., 2023), meta learning (Bae et al., 2023), 099 and Mamba models (Gao et al., 2024), offer flexible and high-fidelity modeling of discrete events in 100 continuous time. These methods have significantly improved the performance of TPPs by modeling 101 complex interactions and dynamic event relationships. 102

103 Large Language Models for Event Sequences. Recent work has explored integrating large lan-104 guage models (LLMs) into event sequence prediction tasks (Jin et al., 2023b). Shi et al. (2024) pro-105 pose LAMP, a framework that leverages LLMs for abductive reasoning to improve event sequence prediction. Xue et al. (2023) introduce PromptTPP, which incorporates continual learning into neu-106 ral temporal point processes to enable adaptive and efficient learning of streaming event sequences. 107 Song et al. (2024) present LaTee, a model utilizing an amortized expectation-maximization framework with logic trees as latent variables and a learnable GFlowNet to generate logic tree samples for
 more effective event reasoning.

111 112

113

114

115 116

3 PRELIMINARIES

In this section, we introduce the necessary background on temporal point processes and their extensions using neural networks for modeling complex event sequences.

117 3.1 TEMPORAL POINT PROCESSES

Temporal point processes (TPPs) (Hawkes, 1971; Laub et al., 2015) are a class of stochastic processes used to model the occurrence of discrete events over continuous time. A marked TPP extends this framework by associating each event with both a time of occurrence and a type (mark), making it highly applicable in domains where understanding both event types and their timing is critical.

In a marked TPP, a sequence of events over an observation window [0,T] is represented as: $S = \{(t_1, k_1), (t_2, k_2), \dots, (t_n, k_n)\}$, where t_i represents the time of the *i*-th event and $k_i \in \mathcal{K}$ represents the corresponding event type from a discrete set $\mathcal{K} = \{1, 2, \dots, K\}$. The goal is to model the probability of the next event's time and type, given the history of previous events.

The key function in a TPP is the conditional intensity function $\lambda(t, k | \mathcal{H}_t)$, which defines the instantaneous rate at which an event of type k occurs at time t, conditioned on the history \mathcal{H}_t . Formally, it is defined as:

$$\lambda(t,k|\mathcal{H}_t) = \lim_{\Delta t \to 0} \frac{\mathbb{E}[N(t+\Delta t) - N(t)|\mathcal{H}_t]}{\Delta t},\tag{1}$$

131 where $\mathcal{H}_t = \{(t_i, k_i) : t_i < t\}$ represents the history of previous events up to time t, and N(t) is the 132 counting process representing the number of events that have occurred up to time t. This intensity 133 function provides the expected number of events occurring in a small time interval $[t, t + \Delta t)$, 134 conditioned on the past. The joint probability density $p(t, k|\mathcal{H}_t)$ represents the likelihood of the next 135 event occurring at time t with type k, conditioned on the history \mathcal{H}_t . It is expressed as: $p(t, k | \mathcal{H}_t) =$ 136 $\lambda(t, k|\mathcal{H}_t) \exp\left(-\int_{t_i}^t \sum_{k' \in \mathcal{K}} \lambda(s, k'|\mathcal{H}_s) ds\right)$, where the integral accounts for no events occurring between the last event at t_i and the current time t, capturing both event timing and type dependencies. 137 138 139 To evaluate the fit of a TPP model to observed data, the log-likelihood function is commonly used. The log-likelihood of observing a sequence of events S under a marked TPP is given by: 140

141 142 143

144

145

146

130

 $\mathcal{L}(\mathcal{S}) = \sum_{i=1}^{n} \log \lambda(t_i, k_i | \mathcal{H}_{t_i}) - \int_0^T \sum_{k \in \mathcal{K}} \lambda(t, k | \mathcal{H}_t) \,\mathrm{d}t,$ (2)

where the first term sums over the observed events, and the second term integrates over time and all possible event types k to account for the likelihood of no events occurring between observations.

147 3.2 Neural Temporal Point Processes

Recent advances in TPPs have introduced neural-based models that leverage the representational power of deep learning to capture complex event sequences. These models typically parameterize the conditional intensity function $\lambda(t, k|\mathcal{H}_t)$ using neural networks, enabling them to learn both temporal dependencies and event type distributions directly from data.

153 In neural TPPs, for each event (t_i, k_i) , an embedding $e_i \in \mathbb{R}^D$ is computed through embedding 154 layers based on the event time t_i and the event type k_i . The hidden state h_t , which represents the 155 history up to time t, is then updated based on the current event's embedding and the previous hidden 156 state h_{i-1} . This update can be formulated as: $h_i = f_{update}(h_{i-1}, e_i)$, where f_{update} is a neural 157 network, often implemented as a recurrent neural network (RNN) (Hochreiter, 1997) or a more 158 advanced attention-based mechanism (Vaswani et al., 2017). With the updated hidden state h_i , the next event time t_{i+1} and event type k_{i+1} are sampled from the probability distribution conditioned 159 on h_i : $t_{i+1}, k_{i+1} \sim P(t_{i+1}, k_{i+1} | h_i)$. Different neural TPP models employ various architectures 160 for the state update function f. Early approaches (Du et al., 2016; Mei & Eisner, 2017) use RNNs to 161 capture temporal dependencies between events, while more recent models (Zhang et al., 2020; Zuo et al., 2020; Yang et al., 2022) replace the recurrent structure with attention-based layers, allowing
 for better long-range interactions. These neural-based methods enhance the flexibility of TPPs,
 learning event dependencies from complex datasets in a data-driven manner.

4 Methodology

In this section, we introduce our proposed framework, TPP-LLM, which leverages large language models (LLMs) to model temporal point processes (TPPs). TPP-LLM, illustrated in Figure 1, integrates pretrained LLMs to capture the semantic richness of event types and employs temporal embeddings to handle the temporal dynamics of event sequences.

172 173

174

166

167

4.1 EVENT AND PROMPT EMBEDDINGS

TPP-LLM models the sequence of events $S = \{(t_1, k_1), (t_2, k_2), \dots, (t_n, k_n)\}$, where each event *e_i* consists of a time t_i and a corresponding event type k_i . Unlike conventional TPP models, which use discrete event types, TPP-LLM directly processes the textual descriptions of event types using a pretrained LLM. This enables the model to capture richer semantic information from the event text while learning temporal dependencies.

The event type k_i is represented as a sequence of tokens. Let $x_i = \{x_{i,1}, x_{i,2}, \ldots, x_{i,L_i}\}$ be the sequence of tokens for event type k_i , where L_i is the length of the tokenized event type. Each token $x_{i,j}$ is mapped to an embedding $x_{i,j} \in \mathbb{R}^D$ through the pretrained LLM's embedding layer $E \in \mathbb{R}^{V \times D}$, where V is the vocabulary size and D is the embedding dimension. In addition to the event type representation, TPP-LLM incorporates a temporal embedding to capture the time dynamics. Each event time t_i is mapped to a temporal embedding $t_i \in \mathbb{R}^D$ using an embedding layer: $t_i = f_{\text{temporal}}(t_i)$, where f_{temporal} can be a linear layer or a positional encoding. In this research, we utilize the temporal positional encoding (Zuo et al., 2020):

189

202

203

 $[\mathbf{t}_i]_j = \begin{cases} \cos\left(\frac{t_i}{10000^{(j-1)/D}}\right), & \text{when } j \text{ is odd,} \\ \sin\left(\frac{t_i}{10000^{j/D}}\right), & \text{when } j \text{ is even.} \end{cases}$ (3)

Other temporal encoding methods (Zhang et al., 2020; Gao & Dai, 2024) can also be applied.

To model the joint dynamics of event types and their timing, we combine the event type representation $X_i = [x_{i,1}, x_{i,2}, \dots, x_{i,L_i}] \in \mathbb{R}^{L_i \times D}$ with the temporal embedding $t_i \in \mathbb{R}^D$. The concatenated representation for each event (t_i, k_i) is given by: $E_i = [x_{i,1}, x_{i,2}, \dots, x_{i,L_i}, t_i]$ or $[t_i, x_{i,1}, x_{i,2}, \dots, x_{i,L_i}] \in \mathbb{R}^{(L_i+1) \times D}$, depending on the event type and time order.

In addition to the event-specific embeddings, we also prepend a prompt as a sequence of tokens, which is similarly transformed into embeddings via the LLM's embedding layer: $P = [p_1, p_2, \ldots, p_{L_p}] \in \mathbb{R}^{L_p \times D}$. The prompt embeddings, along with the concatenated event type and temporal embeddings, form a unified sequence of embeddings: $X = [P, E_1, E_2, \ldots, E_n] \in \mathbb{R}^{(L_p + \sum_i L_i + n) \times D}$, where P represents the prompt embeddings and E_i represents the event type and time embeddings of one event.

4.2 HISTORY VECTORS AND INTENSITY FUNCTION

The entire sequence X is then passed through the decoder-only transformer (LLM) to obtain contextualized hidden states for each token: H = LLM(X). After processing, we extract the hidden states corresponding to the last embedding vector of each event. For example, the hidden state of event i is $h_i = H_{L_P + \sum_{j \le i} L_j + i} \in \mathbb{R}^H$. The selected hidden state h_i represents the event history up to time t_i : $\mathcal{H}'_{t_i} = \{(t_j, k_j) : t_j \le t_i\}$. These history vectors are then used for modeling TPPs.

In our model, the intensity function is parameterized using the history vector h_i , which encodes the event history from the initial time to time t_i . To compute the intensity function between t_i and t_{i+1} , we apply the linear transformation to the hidden state h_i . For the event type k, the intensity function (Du et al., 2016; Zuo et al., 2020; Gao & Dai, 2024) is modeled as:

213
214
$$\lambda_k(t|\mathcal{H}_t) = \lambda(t,k|\mathcal{H}_t) = f_k(\alpha_k(t-t_i) + \boldsymbol{w}_k^{\mathsf{T}}\boldsymbol{h}_i + b_k), \tag{4}$$

where $f_k = \log(1 + \exp(x))$ is the softplus function, $\alpha_k \in \mathbb{R}$, $w_k \in \mathbb{R}^H$, and $b_k \in \mathbb{R}$ are the learnable parameters. The softplus activation ensures the intensity function is non-negative.

4.3 EVENT PREDICTION

218 For each event (t_i, k_i) , the history vector h_i from the LLM output encodes the event history \mathcal{H}_{t_i} , 219 which includes both the event type and temporal dynamics up to time t_i . Following previous research (Zuo et al., 2020; Gao & Dai, 2024), we utilize this hidden representation to predict both the next 220 event type k_{i+1} and time t_{i+1} through separate layers. To predict the event type, we apply a linear 221 layer followed by a softmax activation to the hidden state h_i , mapping it to a probability distribution 222 over the possible event types: $\hat{p}_{i+1} = \hat{p}(k_{i+1}|\mathcal{H}'_{t_i}) = \operatorname{softmax}(W_{type}h_i + b_{type})$, where $W_{type} \in \mathcal{H}_{type}$ 223 $\mathbb{R}^{K \times H}$ and $\boldsymbol{b}_{type} \in \mathbb{R}^{K}$ are the weights and bias of the linear layer, K is the number of event types, 224 and H is the hidden state dimension. The predicted event type \ddot{k}_{i+1} is predicted as the type with the 225 maximum probability: $k_{i+1} = \arg \max_k \hat{p}_{i+1}$. Similarly, to predict the next event time, we apply 226 another linear layer to the hidden state h_i , producing a scalar value that represents the next time: $\hat{t}_{i+1} = \boldsymbol{w}_{\text{time}}^{\mathsf{T}} \boldsymbol{h}_i + b_{\text{time}}$, where $\boldsymbol{w}_{\text{time}} \in \mathbb{R}^H$ and $b_{\text{time}} \in \mathbb{R}$ are the weights and bias for this layer. 227 228

4.4 FINE-TUNING

229

230

243 244

252 253 254

255 256

257 258

259

231 To efficiently adapt the pretrained LLM to the TPP task, we employ low-rank adaptation (LoRA) 232 (Hu et al., 2021), a parameter-efficient fine-tuning (PEFT) (Liu et al., 2022) method. Instead of fine-233 tuning all the parameters of the LLM, low-rank matrices are introduced to LLM weights. Specifi-234 cally, we modify the weight matrix of one target module: W' = W + BA, where W is the original 235 weight, and A, B are learnable low-rank matrices. By fine-tuning only these low-rank matrices, 236 we significantly reduce the number of trainable parameters, making the adaptation more efficient 237 without compromising performance. In addition to LoRA, other PEFT methods (Liu et al., 2022; Zhang et al., 2023) can also be applied to further optimize the fine-tuning process. 238

To fine-tune the LLM alongside the additional head layers, we define a combined loss function that includes the log-likelihood of observed events, event type prediction loss, and event time prediction loss. The likelihood function Equation 2 based on the conditional intensity function is adapted to:

$$\mathcal{L}(\mathcal{S}) = \sum_{i=1}^{n} \log \lambda(t_i, k_i | \mathcal{H}_{t_i}) - \int_{t_1}^{t_n} \sum_{k \in \mathcal{K}} \lambda(t, k | \mathcal{H}_t) \, \mathrm{d}t,$$
(5)

where the non-event integral can be computed by Monte Carlo or numerical integration methods (Zuo et al., 2020). The event type loss is defined as the cross-entropy between true and predicted event types: $\mathcal{L}_{type}(S) = \sum_{i=2}^{n} -\mathbf{k}_{i}^{\mathsf{T}} \log(\hat{p}_{i}) = \sum_{i=2}^{n} -\log([\hat{p}_{i}]_{k_{i}})$, where \mathbf{k}_{i} is the one-hot encoding for the ground-truth k_{i} . The event time loss is defined as the mean squared error between true and predicted event times: $\mathcal{L}_{time}(S) = \sum_{i=2}^{n} (t_{i} - \hat{t}_{i})^{2}$. The training objective is defined as the sum of the negative log-likelihood, along with the event type and time losses, over all sequences S_{i} :

$$\sum_{i=1}^{N} \ell(\mathcal{S}_i) = \sum_{i=1}^{N} \left(-\mathcal{L}(\mathcal{S}_i) + \beta_{\text{type}} \mathcal{L}_{\text{type}}(\mathcal{S}_i) + \beta_{\text{time}} \mathcal{L}_{\text{time}}(\mathcal{S}_i) \right), \tag{6}$$

where β_{type} and β_{time} are coefficients for the event type and time losses.

5 EXPERIMENTS

In this section, we present the experimental evaluation of our proposed TPP-LLM model. We detail the datasets, prompts used, baseline models, experimental settings, results, and ablation analysis.

260 261 262

5.1 DATASETS

We conduct experiments on five real-world datasets: Stack Overflow, Chicago Crime, NYC Taxi Trip, U.S. Earthquake, and Amazon Review. Their statistics are shown in Table 1. The datasets span various applications and are widely used in prior TPP research, making them well-suited for evaluating the performance of our model. However, since the currently available versions lack the corresponding event type texts required by TPP-LLM, we preprocess data to include these critical textual descriptions. These diverse datasets allow us to assess the model's generalization capabilities across different domains, handling sequences with varying lengths, event types, and temporal resolutions. More detailed information is available in Appendix A.

Dataset	# of Types	# of Events	# of Seq.	Avg. Seq. Length	Time Unit
Stack Overflow	25	187,836	3,336	56.31	Month
Chicago Crime	20	202,333	4,033	50.17	Month
NYC Taxi Trip	8	362,374	2,957	122.55	Hour
U.S. Earthquake	3	29,521	3,009	9.81	Day
Amazon Review	18	127,054	2,245	56.59	Week

Table 1: Dataset statistics overview for event sequences.

5.2 PROMPT DESIGN

282 We design the prompt to provide a structured guide for the model, helping it understand the task and the sequence of events effectively. The prompt includes essential details such as the sequence context and specifics about event types, allowing the model to focus on the key components it needs 284 to process for accurate predictions. The general structure of the prompt is as follows: "{Sequence 285 Description {Event Description} {Task Description}" with the task description tailored to the pre-286 diction task. When event type precedes time in the embedding sequences, the task is framed as: 287 "Based on this sequence, predict the next event type and the corresponding time." Alternatively, when event time comes first, the task becomes: "Based on this sequence, predict the next event time 289 and the corresponding type." The specific sequence and event descriptions for datasets used in our 290 experiments are listed in Appendix B.

291 292 293

270

271 272

277 278 279

281

BASELINES AND EVALUATION METRICS 5.3

We compare our model, TPP-LLM, with several state-of-the-art (SOTA) baselines to evaluate its 295 performance across different tasks. The baselines include the Neural Hawkes Process (NHP) (Mei 296 & Eisner, 2017), Self-Attentive Hawkes Process (SAHP) (Zhang et al., 2020), Transformer Hawkes 297 Process (THP) (Zuo et al., 2020), Attentive Neural Hawkes Process (AttNHP) (Yang et al., 2022), 298 Neural ODE-based Temporal Point Process (ODETPP) (Chen et al., 2020), and Meta Temporal 299 Point Process (MetaTPP) (Bae et al., 2023). These models represent leading approaches in neural 300 TPP modeling. Detailed descriptions of the baselines are provided in Appendix C. 301

To assess model performance, we use the following evaluation metrics: The **log-likelihood** measures 302 how well the model fits the observed event sequence S, which is computed as Equation 5 with the 303 intensity function. Accuracy is used to evaluate the event type prediction, measuring the proportion 304 of correctly predicted event types: Accuracy = $\frac{1}{n} \sum_{i=1}^{n} \mathbb{1}(k_i = \hat{k}_i)$, where k_i is the true event 305 type, \hat{k}_i is the predicted event type, and 1 is the indicator function. Root mean squared error 306 (\mathbf{RMSE}) is used to measure the error in predicting the event times. It is calculated as: $\mathbf{RMSE} =$ 307 $\sqrt{\frac{1}{n}\sum_{i=1}^{n}(t_i-\hat{t}_i)^2}$, where t_i is the true event time and \hat{t}_i is the predicted event time. 308

309 310

311 312

5.4 EXPERIMENTAL SETUP

We conduct experiments using two foundation models for TPP-LLM: TinyLlama-1.1B-Chat-v1.0 313 (Zhang et al., 2024a) and Gemma-2-2B-IT (Team et al., 2024), both of which are quantized to 4-bit 314 precision (Dettmers et al., 2024) for efficient GPU memory usage. To capture temporal dynamics, 315 we use temporal positional encoding (Zuo et al., 2020), and event type embeddings are processed 316 first, followed by the temporal embedding for each event. The non-event integral term in the log-317 likelihood is handled using Monte Carlo integration (Zuo et al., 2020) with 20 samples per time 318 interval, applied consistently across all models. For fine-tuning, we employ LoRA (Hu et al., 2021) 319 by adapting weight matrices in attention modules, with dropout applied but without bias. The Adam 320 optimizer (Kingma, 2014) is used for optimizing both the LoRA layers and prediction layers. Base-321 lines implemented in the EasyTPP framework (Xue et al., 2024) are utilized, with hyperparameters adapted from it for a fair comparison. Experiments results are averaged over five runs with early 322 stopping, and additional hyperparameters and setup are provided in Appendix D and E. We utilize a 323 single NVIDIA A10 and A100 GPU for baselines and a single H100 GPU for TPP-LLM.

324 5.5 EXPERIMENTAL RESULTS

We evaluate TPP-LLM against baselines across five real-world datasets. Two TPP-LLM models are included: TPP-Llama (TinyLlama-1.1B-Chat-v1.0) and TPP-Gemma (Gemma-2-2B-IT).

Log-Likelihood Performance. In terms of log-likelihood (Table 2), TPP-LLM models (TPP-Llama and TPP-Gemma) demonstrate competitive performance across most datasets. TPP-Llama achieves the best performance on Stack Overflow, while AttNHP outperforms all models on Chicago Crime, NYC Taxi Trip, and Amazon Review. However, TPP-LLM models still perform strongly, with ranking second on most datasets, except for U.S. Earthquake, where SAHP achieves the top score. These results highlight TPP-LLM's ability to model complex event sequences effectively, particularly benefiting from the LLM's ability to capture event semantics. Despite being outperformed on some datasets, TPP-LLM models remain highly competitive overall.

Table 2: Performance comparison of log-likelihood across different datasets.

Model	StackOverflow	Crime	Taxi	Earthquake	Amazon
NHP	-2.005	-2.604	0.366	-0.450	-1.196
SAHP	-6.320	-6.069	-0.228	0.193	-4.201
THP	-1.877	-2.493	0.217	-0.513	-1.083
AttNHP	-1.798	-2.432	0.446	-0.481	-0.959
ODETPP	-2.402	-4.152	-0.450	-0.511	-1.808
MetaTPP	-3.006	-2.996	-1.268	-0.649	-5.16
TPP-Llama	-1.777	-2.451	0.271	-0.475	-1.01
TPP-Gemma	<u>-1.785</u>	-2.480	0.332	-0.479	-1.07

Event Type Prediction Accuracy. For next event type prediction accuracy (Table 3 and Figure 2), TPP-LLM outperforms or matches the performance of baselines across all datasets. TPP-Llama achieves the highest accuracy on Stack Overflow and Amazon Review, while TPP-Gemma excels on NYC Taxi Trip and U.S. Earthquake. Both variants demonstrate substantial improvements over other baselines, particularly when dealing with datasets like Stack Overflow and Amazon Review, where rich event-type semantics can be leveraged by LLMs to improve prediction accuracy. This highlights TPP-LLM's capacity to integrate event text information into the prediction process, providing a clear advantage over traditional TPP models.

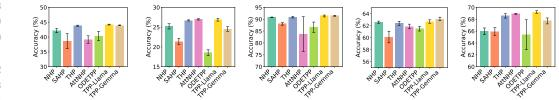
Table 3: Performance comparison of next event type prediction accuracy and event time prediction RMSE across different datasets.

Model	StackOverflow	Crime	Taxi	Earthquake	Amazon
NHP	42.18%/0.629	25.20%/0.736	90.78%/0.960	62.58%/0.389	65.97%/0.721
SAHP	38.63%/0.588	21.39%/0.691	88.02%/0.881	60.11%/ 0.271	65.93%/0.662
THP	43.81%/0.629	26.70%/0.745	90.85%/0.924	62.39%/0.377	68.56%/0.733
AttNHP	39.12%/0.581	26.97% /0.679	83.76%/0.904	61.87%/0.386	68.90%/0.658
ODETPP	40.33%/0.693	18.56%/0.848	86.63%/0.896	61.49%/0.490	65.39%/0.941
MetaTPP	41.06%/3.853	8.19%/2.037	45.26%/6.341	62.48%/0.515	65.30%/18.567
TPP-Llama TPP-Gemma	44.20% / <u>0.477</u> <u>43.94%</u> / 0.474	<u>26.86%</u> / 0.562 24.54%/ <u>0.565</u>	<u>91.37%</u> /0.884 91.46%/0.840	<u>62.70%</u> /0.288 63.12% / <u>0.286</u>	69.22% / <u>0.580</u> 67.71%/ 0.578

Event Time Prediction RMSE. When evaluating next event time prediction (Table 3 and Figure 3), TPP-LLM once again delivers strong results. TPP-Gemma achieves the lowest RMSE on Stack Overflow, NYC Taxi Trip, and Amazon Review, while TPP-Llama performs best on Chicago Crime. Both variants significantly outperform baselines, particularly in datasets like Stack Overflow, Chicago Crime, and Amazon Review, where temporal patterns are less regular. This suggests that the LLM-based temporal embeddings in TPP-LLM are effective at capturing temporal dynamics, leading to more accurate event time predictions.

Overall, TPP-LLM demonstrates strong and consistent performance across all datasets. The inclusion of LLMs for event text processing and understanding allows the model to utilize richer contextual information, leading to better event type prediction accuracy. Additionally, the integration of temporal embeddings helps capture complex temporal dependencies, reflected in the model's strong

(b) Chicago Crime

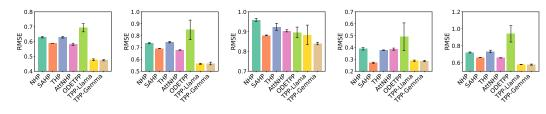


(a) Stack Overflow

(c) NYC Taxi Trip (d) U.S. Earthqu

(d) U.S. Earthquake (e) Amazon Review

Figure 2: Performance comparison of next event type prediction accuracy across five different datasets. Each subplot shows the accuracy of models with error bars.



(a) Stack Overflow (b) Chicago Crime (c) NYC Taxi Trip (d) U.S. Earthquake (e) Amazon Review

Figure 3: Performance comparison of next event time prediction RMSE across five different datasets. Each subplot shows the RMSE of models with error bars.

RMSE performance for event time predictions. The results confirm that TPP-LLM is an effective and adaptable model for various TPP tasks, achieving leading performance in real-world scenarios.

5.6 Few-Shot Learning

In the few-shot experiments using only 2% of the training data, TPP-LLM models (TPP-Llama and TPP-Gemma) perform strongly across datasets. For log-likelihood (Table 4), TPP-Llama excels on Stack Overflow and Amazon Review, while TPP-Gemma leads on NYC Taxi Trip. AttNHP performs best on Chicago Crime and U.S. Earthquake, with TPP-Llama remaining competitive. In terms of next event type accuracy (Table 5), TPP-Gemma dominates on Stack Overflow, NYC Taxi Trip, and Amazon Review, while TPP-Llama tops U.S. Earthquake. Both TPP-LLM models significantly outperform baselines like NHP and SAHP. For next event time RMSE (Table 5), TPP-Gemma leads on Stack Overflow and Chicago Crime, with SAHP and NHP showing competitive results on other datasets. These findings highlight TPP-LLM's strong adaptability in few-shot scenarios, effectively leveraging pretrained knowledge.

Table 4: Performance comparison of log-likelihood across different datasets on the 2% training set.

Model StackOverflow Crime Taxi Earthquake Amazon NHP -6.202 -6.515 -1.236 -0.697 -4.106SAHP -6.839-6.301 -1.173-0.615-4.567THP -2.683-2.926-0.878-0.625-1.768AttNHP -2.070-2.594-0.670 -0.521-1.474 **ODETPP** -3.517 -4.370-1.702 -0.677-4.539 TPP-Llama -2.026 -0.539 -1.469 -2.668 -0.098 TPP-Gemma -2.068-2.7160.051 -0.600-1.630

426 427 428

429

416

417 418

419 420

421

422

423

424

425

5.7 Ablation Studies

To understand the contribution of different components in TPP-LLM, we conduct a series of ablation
 studies. By systematically removing or altering key parts of the model, we analyze how each element
 affects overall performance and identify which configurations lead to the best results.

Model	StackOverflow	Crime	Taxi	Earthquake	Amazon
NHP	35.23%/0.587	8.27%/0.692	87.70%/0.898	60.36%/0.482	65.08%/ 0.659
SAHP	37.12%/0.589	6.72%/0.692	45.53%/ 0.895	59.84%/ 0.374	<u>65.33%/0.666</u>
THP	35.51%/0.783	19.87%/0.875	46.15%/0.909	54.09%/ <u>0.388</u>	65.33%/0.712
AttNHP	41.26% /0.635	25.23% /0.726	47.95%/0.911	61.70%/ 0.374	<u>65.33%</u> /0.718
ODETPP	32.37%/0.863	18.82%/0.793	48.25%/1.426	60.70%/0.828	58.80%/1.650
TPP-Llama	<u>41.07%/0.567</u>	<u>22.92%/0.647</u>	<u>90.13%</u> /1.118	61.93% /0.613	<u>65.33%</u> /0.833
TPP-Gemma	41.26%/0.514	20.84%/ 0.604	90.58% /1.103	<u>61.84%</u> /0.538	65.42% /0.683

Table 5: Performance comparison of next event type prediction accuracy and event time prediction RMSE across different datasets on the 2% training set.

5.7.1 FOUNDATION MODELS

The performance comparison in Table 6 shows the impact of different LLMs on TPP-LLM's performance. TinyLlama-1.1B-Chat-v1.0 and TinyLlama-1.1B-Intermediate show similar log-likelihood and accuracy scores, with Chat slightly outperforming on next event type prediction for Stack Over-flow and U.S. Earthquake. Gemma-2-2B-IT achieves the best RMSE for event time prediction on NYC Taxi Trip and U.S. Earthquake, highlighting its strength in modeling temporal dynamics. The Llama-3.2 models (Dubey et al., 2024) excel in log-likelihood for Stack Overflow and U.S. Earthquake, with Llama-3.2-1B-Instruct achieving the highest accuracy for NYC Taxi Trip and U.S. Earthquake, showcasing their strong performance across diverse metrics and datasets. Overall, the consistent performance across models underscores the robustness of TPP-LLM.

Table 6: Performance comparison of log-likelihood, next event type prediction accuracy, and next event time prediction RMSE across different datasets with various foundation models.

Foundation Model	StackOverflow	Taxi	Earthquake
TinyLlama-1.1B-Intermediate	-1.777/44.17%/0.477	0.313/91.56%/0.847	-0.476/62.65%/0.299
TinyLlama-1.1B-Chat-v1.0	-1.777/ 44.20% /0.477	0.271/91.37%/0.884	-0.475/62.70%/0.288
Gemma-2-2B	-1.787/44.09%/0.475	0.334/91.52%/0.841	-0.481/62.45%/0.299
Gemma-2-2B-IT	-1.785/43.94%/ 0.474	0.332/91.46%/0.840	-0.479/63.12%/0.286
Llama-3.2-1B	-1.770 /44.12%/0.486	0.318/91.75%/0.875	-0.472/62.86%/0.301
Llama-3.2-1B-Instruct	-1.775/44.15%/0.483	0.310/ 91.78% /0.886	-0.481/63.14%/0.303
Llama-3.2-3B	-1.777/44.16%/0.491	0.285/91.69%/0.921	-0.466/62.84%/0.312
Llama-3.2-3B-Instruct	-1.771/44.19%/0.494	0.300/91.57%/0.883	-0.469/63.02%/0.311

5.7.2 TEMPORAL EMBEDDINGS

As shown in Table 7, the type and order of temporal embeddings influence model performance. Temporal positional encoding generally outperforms both time-shifted positional encoding and lin-ear embeddings in most cases. Specifically, when event time embeddings are processed first, tempo-ral positional encoding yields the best next event type prediction accuracy and competitive RMSE values on Stack Overflow and U.S. Earthquake. Linear embeddings also show strong results, with the best log-likelihood on U.S. Earthquake when event time is placed first. Time-shifted positional encoding exhibits lower performance across all metrics. These findings suggest that processing the event time before the event type improves event type prediction, while adjusting the embedding strategy can optimize model performance for different metrics.

5.7.3 FINE-TUNING METHODS

Table 8 and Figure 4 illustrate the impact of different fine-tuning methods on performance. With-out fine-tuning (only training the head layers), the model suffers significant drops in log-likelihood and accuracy, highlighting the need for adapting the pretrained LLM. Fine-tuning with LoRA consistently enhances performance, with higher ranks benefiting more complex tasks and lower ranks offering competitive results with less computational cost. Additionally, alternative methods like LoHa (Hyeon-Woo et al., 2022), LoKr (Yeh et al., 2023), and IA3 (Liu et al., 2022) demonstrate unique strengths: LoKr achieves excellent efficiency with the lowest trainable parameters, LoHa

Table 7: Performance comparison of log-likelihood, next event type prediction accuracy, and next
 event time prediction RMSE across different datasets with various temporal embeddings.

Temporal Embedding	First Embedding	StackOverflow	Earthquake
Temporal Positional Encoding	Event Type	-1.777/44.20%/ 0.477	-0.475/62.70%/ 0.288
Temporal Positional Encoding	Event Time	-1.763/44.47%/0.477	-0.475/63.15%/0.307
Time-Shifted Positional Encoding	Event Type	-1.782/44.13%/0.550	-0.475/62.97%/0.360
Time-Shifted Positional Encoding	Event Time	-1.812/43.99%/0.556	-0.474/63.11%/0.385
Linear Layer	Event Type	-1.768/44.15%/0.478	-0.474/62.65%/0.297
Linear Layer	Event Time	-1.768/44.20%/ 0.477	-0.467/63.01%/0.343

shows strong log-likelihood on Stack Overflow, and IA3 performs well on RMSE for event type prediction. These results highlight trade-offs between computational efficiency and predictive performance among fine-tuning methods.

Table 8: Performance comparison of log-likelihood, next event type prediction accuracy, and next event time prediction RMSE across different datasets with various fine-tuning settings. (Trainable %: Percentages of trainable parameters in the foundation model, excluding prediction head layers.)

Fine-Tuning	Quantization	Trainable	StackOverflow	Earthquake
None	4-bit	-	-1.891/42.43%/0.484	-0.497/62.95%/0.306
LoRA (rank 4)	4-bit	0.109%	-1.774/44.18%/0.474	-0.486/62.78%/0.291
LoRA (rank 8)	4-bit	0.217%	-1.767/44.20%/0.484	-0.480/63.19%/0.296
LoRA (rank 16)	4-bit	0.434%	-1.777/44.20%/0.477	-0.475/62.70%/0.288
LoRA (rank 32)	4-bit	0.864%	-1.771/ 44.39% /0.482	-0.475/63.24%/0.292
LoRA (rank 16)	-	0.434%	-1.774/44.15%/0.480	-0.475/62.84%/0.304
LoHa (rank 8)	-	0.434%	-1.762/44.23%/0.484	-0.483/62.91%/0.301
LoKr (rank 64)	-	0.028%	-1.762/44.17%/0.499	-0.470/63.13%/0.288
IA3	-	0.031%	-1.770/43.99%/ 0.473	-0.487/63.24%/0.293
IA3	4-bit	0.031%	-1.769/44.00%/0.477	-0.484/63.35%/0.296
-1.80 -1.80 -1.90 -1.90 -1.90 -1.90 -1.90	16 32	44.5 10 10 10 10 10 10 10 10 10 10		0.32 0.31 g 0.30 b 0.29 c 0.28 0.28

Figure 4: Performance comparison of log-likelihood, accuracy, and RMSE for different LoRA ranks with corresponding error bars across the Stack Overflow and U.S. Earthquake datasets.

6 CONCLUSION

In this paper, we introduced TPP-LLM, a novel framework for modeling temporal point processes (TPP) by leveraging the pretrained knowledge of large language models (LLMs). By integrating LLMs with temporal embeddings, our approach effectively captures both the event semantics and the temporal dynamics of complex event sequences. Through extensive experiments on real-world datasets, we demonstrated that TPP-LLM outperforms state-of-the-art baselines in terms of sequence modeling and next event prediction. Additionally, our ablation studies revealed the contributions of foundation models, temporal embeddings, prompt design, and fine-tuning strategies to overall performance. The robustness of TPP-LLM across diverse datasets and tasks highlights its potential for broader applications in TPP modeling. Future work could explore alternative fine-tuning techniques and embedding strategies, as well as extend this approach to multi-task settings.

540 REPRODUCIBILITY STATEMENT

541 542

We have made several efforts to ensure the reproducibility of our findings by providing detailed 543 documentation of the experimental setup and methodologies. Detailed descriptions of the datasets 544 used in our experiments, including the preprocessing steps and sequence structure, can be found in Section 5.1 and Appendix A. The code used for implementing our TPP-LLM model, including the 546 fine-tuning mechanisms, is made available as supplementary material. Model architecture details, 547 training procedures, and hyperparameter settings, are provided in Section 5.4, Appendix D, and 548 Appendix E, enabling the replication of experiments. Additionally, the theoretical foundations of our model are fully explained in Section 3 and 4. This comprehensive approach is intended to 549 facilitate the reproduction of our results and to support further research building on our work. 550

551 552

553

554

555

556

559

564

565

566 567

568

569

570

571

References

- Josh Achiam, Steven Adler, Sandhini Agarwal, Lama Ahmad, Ilge Akkaya, Florencia Leoni Aleman, Diogo Almeida, Janko Altenschmidt, Sam Altman, Shyamal Anadkat, et al. Gpt-4 technical report. *arXiv preprint arXiv:2303.08774*, 2023.
- Wonho Bae, Mohamed Osama Ahmed, Frederick Tung, and Gabriel L Oliveira. Meta temporal
 point processes. *arXiv preprint arXiv:2301.12023*, 2023.
- Ricky TQ Chen, Brandon Amos, and Maximilian Nickel. Neural spatio-temporal point processes.
 arXiv preprint arXiv:2011.04583, 2020.
- Tim Dettmers and Luke Zettlemoyer. The case for 4-bit precision: k-bit inference scaling laws. In International Conference on Machine Learning, pp. 7750–7774. PMLR, 2023.
 - Tim Dettmers, Artidoro Pagnoni, Ari Holtzman, and Luke Zettlemoyer. Qlora: Efficient finetuning of quantized llms. *Advances in Neural Information Processing Systems*, 36, 2024.
 - Nan Du, Hanjun Dai, Rakshit Trivedi, Utkarsh Upadhyay, Manuel Gomez-Rodriguez, and Le Song. Recurrent marked temporal point processes: Embedding event history to vector. In *Proceedings* of the 22nd ACM SIGKDD international conference on knowledge discovery and data mining, pp. 1555–1564, 2016.
- Abhimanyu Dubey, Abhinav Jauhri, Abhinav Pandey, Abhishek Kadian, Ahmad Al-Dahle, Aiesha
 Letman, Akhil Mathur, Alan Schelten, Amy Yang, Angela Fan, et al. The Ilama 3 herd of models. *arXiv preprint arXiv:2407.21783*, 2024.
- Anningzhe Gao and Shan Dai. Rothp: Rotary position embedding-based transformer hawkes process. *arXiv preprint arXiv:2405.06985*, 2024.
- Anningzhe Gao, Shan Dai, and Yan Hu. Mamba hawkes process. *arXiv preprint arXiv:2407.05302*, 2024.
- Alan G Hawkes. Spectra of some self-exciting and mutually exciting point processes. *Biometrika*, 58(1):83–90, 1971.
- 583 S Hochreiter. Long short-term memory. *Neural Computation MIT-Press*, 1997.584
- Edward J Hu, Yelong Shen, Phillip Wallis, Zeyuan Allen-Zhu, Yuanzhi Li, Shean Wang, Lu Wang,
 and Weizhu Chen. Lora: Low-rank adaptation of large language models. *arXiv preprint arXiv:2106.09685*, 2021.
- Nam Hyeon-Woo, Moon Ye-Bin, and Tae-Hyun Oh. Fedpara: Low-rank hadamard product for communication-efficient federated learning. In *International Conference on Learning Representations*, 2022.
- Ming Jin, Shiyu Wang, Lintao Ma, Zhixuan Chu, James Y Zhang, Xiaoming Shi, Pin-Yu Chen, Yux uan Liang, Yuan-Fang Li, Shirui Pan, et al. Time-llm: Time series forecasting by reprogramming large language models. *arXiv preprint arXiv:2310.01728*, 2023a.

594 595 596 597	Ming Jin, Qingsong Wen, Yuxuan Liang, Chaoli Zhang, Siqiao Xue, Xue Wang, James Zhang, Yi Wang, Haifeng Chen, Xiaoli Li, et al. Large models for time series and spatio-temporal data: A survey and outlook. <i>arXiv preprint arXiv:2310.10196</i> , 2023b.
598 599	Diederik P Kingma. Adam: A method for stochastic optimization. <i>arXiv preprint arXiv:1412.6980</i> , 2014.
600 601 602	Patrick J Laub, Thomas Taimre, and Philip K Pollett. Hawkes processes. <i>arXiv preprint arXiv:1507.02822</i> , 2015.
603 604 605	Haokun Liu, Derek Tam, Mohammed Muqeeth, Jay Mohta, Tenghao Huang, Mohit Bansal, and Colin A Raffel. Few-shot parameter-efficient fine-tuning is better and cheaper than in-context learning. <i>Advances in Neural Information Processing Systems</i> , 35:1950–1965, 2022.
606 607 608	Sourab Mangrulkar, Sylvain Gugger, Lysandre Debut, Younes Belkada, Sayak Paul, and B Bossan. Peft: State-of-the-art parameter-efficient fine-tuning methods. https://github.com/ huggingface/peft, 2022.
609 610 611	Hongyuan Mei and Jason M Eisner. The neural hawkes process: A neurally self-modulating multi- variate point process. <i>Advances in neural information processing systems</i> , 30, 2017.
612 613 614 615	Jianmo Ni, Jiacheng Li, and Julian McAuley. Justifying recommendations using distantly-labeled reviews and fine-grained aspects. In <i>Proceedings of the 2019 conference on empirical methods in natural language processing and the 9th international joint conference on natural language processing (EMNLP-IJCNLP)</i> , pp. 188–197, 2019.
616 617 618	Takahiro Omi, Kazuyuki Aihara, et al. Fully neural network based model for general temporal point processes. <i>Advances in neural information processing systems</i> , 32, 2019.
619 620 621	Adam Paszke, Sam Gross, Francisco Massa, Adam Lerer, James Bradbury, Gregory Chanan, Trevor Killeen, Zeming Lin, Natalia Gimelshein, Luca Antiga, et al. Pytorch: An imperative style, high-performance deep learning library. <i>Advances in neural information processing systems</i> , 32, 2019.
622 623 624	Oleksandr Shchur, Marin Biloš, and Stephan Günnemann. Intensity-free learning of temporal point processes. <i>arXiv preprint arXiv:1909.12127</i> , 2019.
625 626	Oleksandr Shchur, Ali Caner Türkmen, Tim Januschowski, and Stephan Günnemann. Neural temporal point processes: A review. <i>arXiv preprint arXiv:2104.03528</i> , 2021.
627 628 629 630	Xiaoming Shi, Siqiao Xue, Kangrui Wang, Fan Zhou, James Zhang, Jun Zhou, Chenhao Tan, and Hongyuan Mei. Language models can improve event prediction by few-shot abductive reasoning. <i>Advances in Neural Information Processing Systems</i> , 36, 2024.
631 632 633	Zitao Song, Chao Yang, Chaojie Wang, Bo An, and Shuang Li. Latent logic tree extraction for event sequence explanation from llms. <i>arXiv preprint arXiv:2406.01124</i> , 2024.
634 635 636	 Gemma Team, Morgane Riviere, Shreya Pathak, Pier Giuseppe Sessa, Cassidy Hardin, Surya Bhupatiraju, Léonard Hussenot, Thomas Mesnard, Bobak Shahriari, Alexandre Ramé, et al. Gemma 2: Improving open language models at a practical size. <i>arXiv preprint arXiv:2408.00118</i>, 2024.
637 638 639	Ashish Vaswani, Noam Shazeer, Niki Parmar, Jakob Uszkoreit, Llion Jones, Aidan N Gomez, Łukasz Kaiser, and Illia Polosukhin. Attention is all you need. <i>Advances in neural information processing systems</i> , 30, 2017.
640 641 642 643 644	Thomas Wolf, Lysandre Debut, Victor Sanh, Julien Chaumond, Clement Delangue, Anthony Moi, Pierric Cistac, Tim Rault, Rémi Louf, Morgan Funtowicz, et al. Transformers: State-of-the-art natural language processing. In <i>Proceedings of the 2020 conference on empirical methods in natural language processing: system demonstrations</i> , pp. 38–45, 2020.
645 646 647	Siqiao Xue, Yan Wang, Zhixuan Chu, Xiaoming Shi, Caigao Jiang, Hongyan Hao, Gangwei Jiang, Xiaoyun Feng, James Zhang, and Jun Zhou. Prompt-augmented temporal point process for streaming event sequence. Advances in Neural Information Processing Systems, 36:18885–18905, 2023.

iqiao Xue, Xiaoming Shi, Zhixuan Chu, Yan Wang, Hongyan Hao, Fan Zhou, Caigao JIANG, Chen Pan, James Y Zhang, Qingsong Wen, et al. Easytpp: Towards open benchmarking temporal point processes. In <i>The Twelfth International Conference on Learning Representations</i> , 2024.
Chenghao Yang, Hongyuan Mei, and Jason Eisner. Transformer embeddings of irregularly spaced events and their participants. In <i>Proceedings of the Tenth International Conference on Learning Representations (ICLR)</i> , 2022.
hih-Ying Yeh, Yu-Guan Hsieh, Zhidong Gao, Bernard BW Yang, Giyeong Oh, and Yanmin Gong. Navigating text-to-image customization: From lycoris fine-tuning to model evaluation. In <i>The</i> <i>Twelfth International Conference on Learning Representations</i> , 2023.
Yuan Yuan, Jingtao Ding, Chenyang Shao, Depeng Jin, and Yong Li. Spatio-temporal diffusion point processes. In <i>Proceedings of the 29th ACM SIGKDD Conference on Knowledge Discovery and Data Mining</i> , pp. 3173–3184, 2023.
eiyuan Zhang, Guangtao Zeng, Tianduo Wang, and Wei Lu. Tinyllama: An open-source small language model. <i>arXiv preprint arXiv:2401.02385</i> , 2024a.
Diang Zhang, Aldo Lipani, Omer Kirnap, and Emine Yilmaz. Self-attentive hawkes process. In <i>International conference on machine learning</i> , pp. 11183–11193. PMLR, 2020.
tenrui Zhang, Jiaming Han, Chris Liu, Peng Gao, Aojun Zhou, Xiangfei Hu, Shilin Yan, Pan Lu, Hongsheng Li, and Yu Qiao. Llama-adapter: Efficient fine-tuning of language models with zero- init attention. <i>arXiv preprint arXiv:2303.16199</i> , 2023.
Xiyuan Zhang, Ranak Roy Chowdhury, Rajesh K Gupta, and Jingbo Shang. Large language models for time series: A survey. <i>arXiv preprint arXiv:2402.01801</i> , 2024b.
Vayne Xin Zhao, Kun Zhou, Junyi Li, Tianyi Tang, Xiaolei Wang, Yupeng Hou, Yingqian Min, Beichen Zhang, Junjie Zhang, Zican Dong, et al. A survey of large language models. <i>arXiv</i> preprint arXiv:2303.18223, 2023.
ian Zhou, Peisong Niu, Liang Sun, Rong Jin, et al. One fits all: Power general time series analysis by pretrained lm. <i>Advances in neural information processing systems</i> , 36:43322–43355, 2023.
imiao Zuo, Haoming Jiang, Zichong Li, Tuo Zhao, and Hongyuan Zha. Transformer hawkes process. In <i>International conference on machine learning</i> , pp. 11692–11702. PMLR, 2020.

702 A DATASET DETAILS

In this appendix, we provide additional information on the datasets used in our experiments, including detailed preprocessing steps and a breakdown of event types for each dataset.

Table 9: Numbers of sequences in train, validation, and test splits of datasets.

Dataset	# of Seq.	# of Train Seq.	# of Val Seq.	# of Test Seq.
Stack Overflow	3,336	2,668	334	334
Chicago Crime	4,033	3,226	403	404
NYC Taxi Trip	2,957	2,365	296	296
U.S. Earthquake	3,009	2,407	301	301
Amazon Review	2,245	1,796	224	225

714 715 716

717

754

704

705

706

A.1 DATASET SUMMARIES

Stack Overflow. We use the badge subset from the Stack Overflow dataset, focusing on non-tag affiliated badges that can be awarded multiple times between January 1, 2022, and December 31, 2023.
The dataset includes users with 40-100 badges and badges awarded at least 200 times, resulting in
3,336 sequences with 187,836 events and 25 event types.

Chicago Crime. The Chicago crime dataset covers incidents from January 1, 2022, to December
31, 2023. We focus on the top 20 primary crime types and blocks with 30-120 crime counts. This
yields 4,033 sequences with 202,333 events and 20 event types.

NYC Taxi Trip. The NYC taxi dataset spans May 1-7, 2013, excluding trips from or to Staten Island. We keep sequences with 100-160 events, ensuring consecutive events occur within 12 hours.
The final dataset contains 2,957 sequences with 362,374 events and 8 location types.

U.S. Earthquake. The United States Earthquake dataset includes earthquakes from January 1, 2020, to December 31, 2023, with events classified as "Large", "Medium", or "Small". We keep sequences with 5-30 events and maximum 24-hour time intervals. The dataset comprises 3,009 sequences with 29,521 events across 3 magnitude types.

Amazon Review. The Amazon review dataset includes reviews from January 1, 2018, to June 30, 2018. After combining same-day reviews in the same category, we focus on users with 40-200 category reviews across 17 categories (plus an "Other" category). This results in 2,245 sequences with 127,054 events across 18 category types.

737 738 A.2 DATASET PREPOSSESSING

739 Stack Overflow. Stack Overflow is a popular question-answering website and online platform where 740 developers and programmers ask and answer technical questions, share knowledge, and solve coding 741 problems collaboratively. We select the badge subset of the Stack Overflow dataset¹, which includes user IDs, badge names, and others. For data preprocessing methods, we refer to the paper by Du 742 et al. (2016). There are 94 types of non-tag affiliated badges as of March 31, 2024. These badges 743 are designed to recognize a user's contributions and achievements within the community without 744 being tied to specific tags or categories. We employ badges database schema to parse the data. We 745 select data spanning from January 1, 2022, to December 31, 2023 and keep only the first record if 746 there are duplicates for the same user at the same time due to technical issues. There are 39 badges 747 that can be awarded multiple times by one user. We then select users who have earned between 40 748 badges and 100 badges and those badges that have been awarded at least 200 times to the selected 749 users. We group the sequences by user. Finally, there are 3,336 sequences with 187,836 events and 750 25 event types.

751
 752
 753
 Chicago Crime. Chicago crime dataset² includes reported crime incidents, excluding murders, that occurred in the City of Chicago. We remove records with missing values in the date, block, or

¹https://archive.org/details/stackexchange

^{755 &}lt;sup>2</sup>https://data.cityofchicago.org/Public-Safety/Crimes-2001-to-Present/ ijzp-q8t2

primary crime type fields. Then, we keep only the first record for duplicates with the same block, date, and primary crime type between January 1, 2022 and December 31, 2023. Next, we select the top 20 most frequently occurring primary crime types and choose blocks with crime counts between 30 and 120. We group the sequences by block. Finally, we obtain 4,033 sequences with 202,333 events and 20 event types.

761 **NYC Taxi Trip.** NYC taxi trip dataset³ contains detailed records of taxi trips in New York City, 762 including information such as pick-up and drop-off locations, times, and other relevant details. We 763 first drop any records with missing values and remove duplicate entries, retaining only the first 764 occurrence of each. Additionally, we exclude trips with zero longitude or latitude coordinates. We 765 select data with pickup times spanning from May 1, 2013, to May 7, 2013, and exclude any trips 766 originating from or ending in Staten Island. We divide the sequence based on hack license, ensuring that any two consecutive events are within 12 hours. We select sequences with event counts between 767 100 and 160. Finally, we obtain 2,957 sequences with 362,374 events and 8 location types. 768

769 **U.S. Earthquake.** The United States earthquake dataset⁴ includes information on the time, latitude, 770 longitude, and magnitude of earthquakes spanning from January 1, 2020 to December 31, 2023. We 771 remove records with missing values in the time, coordinate (latitude and longitude), or magnitude 772 fields, and then keep only the first record for duplicates with the same time, coordinate, and magnitude. We divide the sequence based on coordinates with nearest integers, ensuring that any two 773 consecutive events are within 24 hours. If not, a new sequence is started. Then, we only keep the 774 data with Richter magnitude scale (Local magnitude scale, ML) and select sequences with event 775 counts between 5 and 30. We classify the magnitude into three categories, inspired by Zuo et al. 776 (2020). When the magnitude is between 1 (inclusive) and 2 (exclusive), the event is classified as 777 "Medium"; if the magnitude is greater than or equal to 2, it is classified as "Large." Magnitudes 778 smaller than 1 are classified as "Small." In total, we identified 3,009 sequences consisting of 29,521 779 events across three magnitude types.

Amazon Review. Amazon review dataset⁵ (Ni et al., 2019) includes reviews, product metadata, and
 links. We first combine events if a user submits multiple reviews in the same category on the same
 day. Then, we select data spanning from January 1, 2018 to June 30, 2018. From this dataset, we
 focus on users who wrote between 40 and 200 category reviews and select the top 17 categories
 reviewed by these users. We combine all other categories into a single "Other" category. Finally, we
 obtain 2,245 sequences with 127,054 events across 18 category types.

787

A.3 EVENT TYPES

In this subsection, we provide a detailed mapping of event types to their corresponding textual descriptions for each dataset in Table 10-14. These event types represent the various categories of events modeled in our experiments, allowing the model to capture diverse patterns across different domains.

793 794

795 796

797

798

799 800

801 802

803

804

805

806

807

808

809

788

B PROMPT DETAILS

In this section, we provide the detailed prompts designed for each dataset, illustrating how the event sequences are structured based on whether the event type or event time appears first. Table 15 outlines the sequence descriptions and event formatting for each dataset.

C BASELINE DETAILS

Neural Hawkes Process (NHP) (Mei & Eisner, 2017) is a generative model that uses a continuoustime LSTM to dynamically adjust the intensity of multiple event types based on the sequence of past events, enabling accurate predictions of future event types and timings. Self-Attentive Hawkes Process (SAHP) (Zhang et al., 2020) enhances Hawkes processes by using self-attention to model event dynamics, incorporating time intervals into positional encoding, and improving predictive accuracy

⁴https://earthquake.usgs.gov/earthquakes/search/

³https://www.andresmh.com/nyctaxitrips/

⁵https://nijianmo.github.io/amazon/

810

811

812			ID	Event Ty	ре		ID	Event Type
813			0	Yearling			13	Favorite Question
814			1	Necroman	ncer		14	Populist
815			2	Enlighten	ed		15	Announcer
816			3	Guru			16	Booster
817			4	Nice Ques			17	Publicist
818			5	Good Que			18	Revival
819			6 7	Great Que Nice Ansy			19 20	Caucus Constituent
820			8	Good Ans			20	Custodian
821			9	Great Ans			22	Steward
822			10	Popular Q			23	Socratic
823			11	Notable Q			24	Lifejacket
824			12	Famous Q	Juesti	on		
825								
826	Table 11:	Eve	ent IDs	s and corres	spone	ling	event	types for Chicago Crime dataset.
827	_							
828]	ID	Event	t Type		ID	Ever	nt Type
829		0	Theft			10	Burg	
830		1		ons Violation		11	Robl	5
831		2		ffense		12	Arso	
832		3 4		tive Practice		13 14		nse Involving Children ninal Sexual Assault
833		+ 5		nal Trespass		14 15		ference With Public Officer
834		5		nal Damage		16		otics
835		7	Batter	-		17	Stalk	
836	:	8	Other	Offense		18		ic Peace Violation
837		9	Assau	lt		19	Hom	iicide
838								
839	Table 12:	Eve	ent ID	s and corres	spone	ling	event	types for NYC Taxi Trip dataset.
840								
841			ID	Event Typ	e		ID	Event Type
842			0	Manhattan	Pick	In	4	Bronx Dropoff
			1	Manhattan			5	Brooklyn Pickup
843			2	Queens Dr			6	Brooklyn Dropoff
844			3	Queens Pic	ckup		7	Bronx Pickup
845								
846	Table 13:	Eve	nt IDs	and correst	oondi	ing e	vent	types for U.S. Earthquake Dataset.
847						0		51
848				-	ID	Eve	ent Ty	pe
849				_				
850					0 1	Lar	ge dium	
851					2	Sma		
852				_	-	om		
853								
854	and interpretability	007	norad	to DNN be	head	mod	ale T	Fransformar Hawkas Process (TH
855								Fransformer Hawkes Process (TH fficiently capture long-term depend
856								d likelihood over recurrent neural
857								Yang et al., 2022) replaces LSTM-I
858								the sequences and participation of the sequences are seque
859								racy compared to previous neuro-s
860								al Point Process (ODETPP) (Cho
0.04	2020) 1	1	ODE	4 1 . 1 .			- E. J.	

Table 10: Event IDs and corresponding event types for Stack Overflow dataset.

HP) (Zuo dencies in network--based aroarticipant -symbolic hen et al., 2020) leverages Neural ODEs to model temporal point processes, enabling flexible and high-fidelity 861 representations of event sequences in continuous time by using continuous-time neural networks to 862 condition on event history. Meta Temporal Point Process (MetaTPP) (Bae et al., 2023) introduces 863 a meta-learning framework for TPPs, treating each event sequence as a separate task and using neu-

ID	Event Type	ID	Event Type
0	Other	9	Office Products
1	Tools and Home Improvement	10	Books
2	Pet Supplies	11	Home and Kitchen
3	Arts Crafts and Sewing	12	Sports and Outdoors
4	Electronics	13	Patio Lawn and Garden
5	Automotive	14	Movies and TV
6	Industrial and Scientific	15	Clothing Shoes and Jewelry
7	Grocery and Gourmet Food	16	Kindle Store
8	Toys and Games	17	Cell Phones and Accessories

Table 14: Event IDs and corresponding event types for Amazon Review dataset.

Table 15: Prompts designed for each dataset, showing how event sequences are structured with either event type first or event time first.

Dataset	Sequence Description	Event De Event Type First	scription Event Time First	
Stack Over- flow	You are given a sequence of badge awards earned by a user on the Stack Overflow platform.	Each event in the sequence lists the badge name fol- lowed by the timestamp.	Each event in the sequence lists the timestamp fol- lowed by the badge name.	
Chicago Crime	You are given a sequence of reported crime incidents that occurred in the City of Chicago.	Each event in the sequence lists the crime type fol- lowed by the timestamp.	Each event in the sequence lists the timestamp fol- lowed by the crime type.	
NYC Taxi Trip	You are given a sequence of taxi trips taken in New York City.	Each event in the sequence lists the pick-up or drop- off location followed by the timestamp.	Each event in the sequence lists the timestamp fol- lowed by the pick-up or drop-off location.	
U.S. Earth- quake	You are given a sequence of earthquake events recorded in the United States.	Each event in the sequence lists the magnitude classifi- cation (large or small) fol- lowed by the timestamp.	Each event in the sequence lists the timestamp fol- lowed by the magnitude classification (large or small).	
Amazon Re- view	You are given a sequence of product category reviews written by a user on the Amazon platform.	Each event in the sequence lists the product category followed by the timestamp.	Each event in the sequence lists the timestamp fol- lowed by the product cate- gory.	

ral processes with context sets and local history matching to learn more informative features for sequence prediction.

D MODEL HYPERPARAMETERS

This section details the hyperparameters used for the various models in our experiments. Table 16 summarizes the key hyperparameter configurations for each baseline (NHP, SAHP, THP, AttNHP) and our proposed model, TPP-LLM. For TPP-LLM, we include specific settings for LoRA fine-tuning, such as the rank, alpha, and dropout parameters, as well as the target attention modules.

E EXPERIMENTAL SETUP DETAILS

For the implementation of temporal point processes (TPPs), we used the EasyTPP framework (Xue et al., 2024) with the PyTorch back-end (Paszke et al., 2019). The large language models (LLMs) were implemented using Hugging Face's Transformers library (Wolf et al., 2020), and we applied parameter-efficient fine-tuning through the PEFT library (Mangrulkar et al., 2022).

Hyperparameter	NHP	SAHP	THP	AttNHP	ODETPP	MetaTPP	TPP-LLM
hidden_size	64	64	64	64	64	64	2048
time_emb_size	16	16	16	16	16	64	2048
num_layers	2	2	2	2	2	2	22
num_heads	-	2	2	2	-	1	32
batch_size	128	128	128	8	128	128	8
max_epoch	10	20	20	8	100	200	20
learning_rate	1e-3	1e-3	1e-3	1e-3	2e-4	1e-4	5e-4
num_integrals	20	20	20	20	20	100	20
lora_rank	-	-	-	-	-	-	16
lora_alpha	-	-	-	-	-	-	16
lora_dropout	-	-	-	-	-	-	0.05
target_modules	-	-	-	-	-	-	QKVO
beta_type	-	-	-	-	-	-	1
beta_time	-	-	-	-	-	-	1

Table 16: Hyperparameter configurations used for various models in the experiments. The model structure parameters of TPP-LLM depend on the foundation model (TinyLlama-1.1B in this table).

To enhance computational efficiency, we employed 4-bit quantization from the bitsandbytes library (Dettmers & Zettlemoyer, 2023).

F MORE ABLATION STUDIES

This section presents additional ablation studies, covering data variations, perturbations, intensity functions, event type formats, and prompt configurations.

F.1 DATA VARIATIONS

We construct two additional variants of the Stack Overflow dataset to evaluate the model's performance under different data configurations, as shown in Table 17. The longer variant includes 4 years of data (2020-2023) and focuses on users with higher activity levels, specifically those earning 100–200 badges. This results in significantly longer average sequence lengths, increasing from 56 to 132. The larger variant, in contrast, spans 3 years (2021–2023) and selects users with 40–100 badges, increasing the number of sequences from 3,336 to 8,065 and introducing two additional badge types.

Table 17: Statistics overview for different variants of the Stack Overflow dataset.

Dataset	# of Types	# of Events	# of Seq.	Avg. Seq. Length	Time Unit
Stack Overflow (Original)	25	187,836	3,336	56.31	Month
Stack Overflow (Longer)	25	282,008	2,131	132.34	Month
Stack Overflow (Larger)	27	458,917	8,065	56.90	Month

As shown in Table 18, we evaluate the performance of various models, including two bassline (THP and AttNHP) and our model TPP-Llama, across different variants of the Stack Overflow dataset, which vary in size and sequence length. Despite longer average sequence lengths and larger numbers of sequences in the longer and larger variants, TPP-Llama consistently outperforms the other baseline models in terms of log-likelihood, accuracy, and RMSE. These results demonstrate that TPP-Llama maintains superior performance even as the dataset becomes larger and the average sequence length increases, highlighting the model's robustness and its ability to effectively handle both larger volumes of data and longer event sequences.

F.2 DATA PERTURBATIONS

971 We compare the performance of the model across different perturbation ratios for the StackOverflow and Earthquake datasets. The purpose of this comparison is to evaluate the robustness of the Table 18: Performance comparison of log-likelihood, accuracy, and RMSE across different variants
 of the Stack Overflow dataset.

Model	StackOverflow-Original	StackOverflow-Longer	StackOverflow-Larger
THP	-1.877/43.81%/0.629	-1.861/41.18%/0.561	-2.354/40.74%/0.926
AttNHP	-1.798/39.12%/0.581	-1.820/38.45%/0.524	-2.386/38.00%/0.803
TPP-Llama	-1.777/44.20%/0.477	-1.699/42.23%/0.432	-2.223/42.00%/0.694

model under specific levels of dataset perturbation (1%, 5%, and 10%) and to simulate real-world scenarios where data may be noisy or imperfect. The perturbation dataset is generated by applying a random perturbation to the original event times, where a perturbation value is drawn uniformly from the range [-1, 1] and scaled by the specified perturbation ratio and each time interval. The perturbed time is then calculated by adding the perturbation to the original event time, ensuring that the perturbed time is not earlier than the previous perturbed time.

As shown in Table 19, some metrics of TPP-Llama improve with small levels of perturbation, likely
 due to data augmentation, which helps reduce overfitting and improves generalization. As the per turbation ratio increases further, however, performance begins to degrade, with slight increases in
 RMSE and minor changes in log-likelihood and accuracy, reflecting the model capability of han dling noise in the data. Despite these fluctuations, TPP-Llama consistently demonstrates stable per formance and overforms other baselines. These results highlight the model's resilience and ability
 to maintain high performance even in the presence of data perturbations.

Table 19: Performance comparison of log-likelihood, accuracy, and RMSE across different dataset perturbations.

Model	Perturbation Ratio	StackOverflow	Earthquake
TPP-Llama	None	-1.777/44.20%/ 0.477	-0.475/62.70%/0.288
TPP-Llama	1%	-1.775/44.21%/0.498	-0.471/63.04%/0.289
TPP-Llama	5%	-1.776/44.17%/0.494	-0.473/63.12%/0.294
TPP-Llama	10%	-1.776/44.18%/0.495	-0.470/63.09%/0.293
THP	None	-1.877/43.81%/0.629	-0.513/62.39%/0.377
AttNHP	None	-1.798/39.12%/0.581	-0.481/61.87%/0.386

6 F.3 INTENSITY FUNCTIONS

We conduct an ablation study to compare three intensity functions adapted for TPP-Llama, all 1008 leveraging hi as the history vector. The modified THP intensity function (Zuo et al., 2020), 1009 softplus $(\alpha_k(t-t_i) + \boldsymbol{w}k^{\mathsf{T}}\boldsymbol{h}i + b_k)$, achieves the best overall performance, balancing flexibility 1010 and stability in capturing temporal dynamics. The RMTPP intensity function (Du et al., 2016), 1011 $\exp(\alpha_k(t-t_i) + wk^{\mathsf{T}}hi + b_k)$, performs well in event type prediction but slightly underperforms 1012 in event time prediction due to its exponential nature. The SAHP intensity function (Zhang et al., 1013 2020), softplus $(\mu_i + (\eta_i - \mu_i) \exp(-\gamma_i(t - t_i)))$, where $\mu_i = \text{gelu}(W\mu h_i), \eta_i = \text{gelu}(W\eta h_i)$, 1014 and $\gamma_i = \text{gelu}(W\gamma hi)$, shows lower performance across most metrics. These results highlight 1015 TPP-Llama's robustness with different intensity functions while indicating that the modified THP 1016 intensity function provides the most consistent and reliable results for capturing temporal patterns 1017 effectively. 1018

Table 20: Performance comparison of log-likelihood, accuracy, and RMSE using different intensity functions on various datasets.

021				
1022	Model	Intensity Function	StackOverflow	Earthquake
1023	TPP-Llama	THP	-1.777/44.20%/0.477	-0.475/62.70%/0.288
1024	TPP-Llama	RMTPP	-1.786/ 44.32% /0.484	-0.488/ 63.10% /0.361
1025	TPP-Llama	SAHP	-4.689/42.21%/0.486	-0.548/62.88%/0.308

994

995

1007

1026F.4EVENT TYPE FORMATS1027

In this ablation study, we investigate the impact of using textual descriptions versus ordinal numbers for event types. The textual input uses the event type itself as the event text, while the ordinal input replaces these descriptions with numerical identifiers. As shown in Table 21, the event time pre-diction remains relatively consistent between the two settings. However, the event type prediction accuracy significantly drops when ordinal numbers are used, particularly for the Stack Overflow dataset, which features more complex and diverse event types compared to the Earthquake dataset. These results underscore the importance of semantic information in textual descriptions for improv-ing event type prediction accuracy, especially in datasets with high variability in event types.

Table 21: Performance comparison of log-likelihood, accuracy, and RMSE with different event type formats.

Event Type Format	StackOverflow	Earthquake
Textual	-1.777/ 44.20%/0.477	-0.475/62.70%/0.288
Ordinal	-1.772 /43.42%/0.480	-0.473/62.54%/0.284

1044 F.5 PROMPT SETTINGS

1046Table 22 shows that using a structured prompt (denoted as "Y") generally improves log-likelihood1047scores for both TinyLlama models on Stack Overflow, though omitting the prompt ("N") yields1048slightly better event type prediction accuracy, especially on U.S. Earthquake. RMSE results are1049mixed, with prompts providing a small advantage on Stack Overflow but not on U.S. Earthquake.1050While prompts offer modest log-likelihood gains, their impact on accuracy and RMSE is inconsistent. However, adding prompts enhances the model's flexibility, particularly for multi-task scenarios.

Table 22: Performance comparison of log-likelihood, next event type prediction accuracy, and next event time prediction RMSE across different datasets with various prompt settings.

Foundation Model	Prompt	StackOverflow	Earthquake
TinyLlama-1.1B-Intermediate	Y	-1.777/44.17%/0.477	-0.476/62.65%/0.299
TinyLlama-1.1B-Intermediate	Ν	-1.780/ 44.24% /0.478	-0.471/62.84%/0.291
TinyLlama-1.1B-Chat-v1.0	Y	-1.777/44.20%/0.477	-0.475/62.70%/ 0.288
TinyLlama-1.1B-Chat-v1.0	Ν	-1.781/44.11%/ 0.476	-0.478/62.64%/0.304