# AlchemistCoder: Harmonizing and Eliciting Code Capability by Hindsight Tuning on Multi-source Data

Zifan Song<sup>1,2\*</sup> Yudong Wang<sup>2\*</sup> Wenwei Zhang<sup>2\*</sup> Kuikun Liu<sup>2</sup> Chengqi Lyu<sup>2</sup> Demin Song<sup>2</sup> Qipeng Guo<sup>2</sup> Hang Yan<sup>2</sup> Dahua Lin<sup>2,3,4</sup> Kai Chen<sup>2†</sup> Cairong Zhao<sup>1†</sup>

<sup>1</sup>Tongji University <sup>2</sup>Shanghai AI Laboratory

<sup>3</sup>MMLab, The Chinese University of Hong Kong

<sup>4</sup>HKGAI under InnoHK

https://internlm.github.io/AlchemistCoder

#### **Abstract**

Open-source Large Language Models (LLMs) and their specialized variants, particularly Code LLMs, have recently delivered impressive performance. However, previous Code LLMs are typically fine-tuned on single-source data with limited quality and diversity, which may insufficiently elicit the potential of pre-trained LLMs. In this paper, we present *AlchemistCoder*, a series of Code LLMs with enhanced code generation and generalization capabilities fine-tuned on multi-source data. To achieve this, we pioneer to unveil inherent conflicts among the various styles and qualities in multi-source code corpora and introduce data-specific prompts with hindsight relabeling, termed *AlchemistPrompts*, to harmonize different data sources and instruction-response pairs. Additionally, we propose incorporating the data construction process into the fine-tuning data as code comprehension tasks, including instruction evolution, data filtering, and code review. Extensive experiments demonstrate that *AlchemistCoder* holds a clear lead among all models of the same size (6.7B/7B) and rivals or even surpasses larger models (15B/33B/70B), showcasing the efficacy of our method in refining instruction-following capabilities and advancing the boundaries of code intelligence. Source code and models are available at https://github.com/InternLM/AlchemistCoder.

### 1 Introduction

Closed-source Large Language Models (LLMs) like ChatGPT and GPT-4 [33, 34] exhibit impressive code intelligence by learning on large-scale and diverse code corpus, which also benefits many other applications, such as math reasoning [6], embodied control [25], and agent [46]. Since open-source LLMs [40] still lag behind closed-source LLMs [34] in this field, there has been growing interest in investigating the acquisition of code capabilities by developing specialized Code LLMs [35, 14].

The training of Code LLMs mainly goes through pre-training and fine-tuning stages [35]. Pioneer

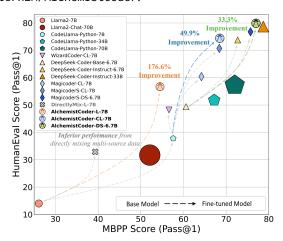


Figure 1: Performance scatter plot (*top right* is better) of open-source models on mainstream code benchmarks, HumanEval and MBPP. Our *AlchemistCoder* series demonstrates astonishing performance across all open-source Code LLMs.

Equal contributions

<sup>†</sup> Corresponding author

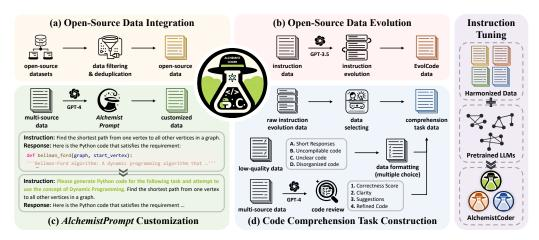


Figure 2: Overview for developing *AlchemistCoder* series. We first integrate high-quality open-source data (a) and conduct data evolution based on them (b). Then, we adopt *AlchemistPrompt* to harmonize their inherent conflicts (c) and construct code comprehension data (d). We use a mix of these data to fine-tune various pre-trained LLMs to obtain our *AlchemistCoder* models.

works [5, 32, 22, 36, 3] have amassed extensive code data for pre-training, while recent open-source models [30, 44] highight the effectiveness of high-quality or targeted code fine-tuning datasets. Despite these advancements, current fine-tuning methods mainly rely on a specific type of code-related question-answering dataset, unlike the pre-training stage that integrates code-related corpus from various sources [35]. Such a discrepancy indicates that the fine-tuning data may lack the necessary diversity to fully stimulate the capabilities of base models, resulting in limited performance, generalization, and robustness.

To overcome the limitations in quality and diversity within single-source data, we pioneer to explore integrating multi-source data for Code LLM fine-tuning. However, this is a non-trivial paradigm and blindly integrating multi-source data can potentially lead to inferior performance (*e.g.*, the DirectlyMix-L-7B model in Fig. 1). To track this, we unveil inherent conflicts in multi-source code corpora, including conflicting code language requirements and response styles. Inspired by hindsight relabeling [1, 48], we propose to design data-specific prompts to harmonize the inherent conflicts for multi-source data integration, better eliciting the performance of base models. We term this form of prompts as *AlchemistPrompts*, inspired by the power and definition of *Alchemists*:

"Alchemist: Someone Who Transforms Things for the Better." — Merriam Webster

Specifically, we first integrate several open-source code datasets and conduct instruction evolution [30] based on some of them (Fig. 2(a, b)). As shown in Fig. 2(c), for instruction-response pairs of different sources, we adopt one LLM to generate *AlchemistPrompts* that accurately and explicitly describe the characteristics as requirements of the response to enrich the instructions. In-depth, the efficacy of *AlchemistPrompts* is twofold: 1) Harmonization between different data sources: *AlchemistPrompts* generated from the same LLM have similar styles and can bridge the style differences between sources, while the introduction of *AlchemistPrompt*-customized data, accounting for only 5%, achieves a balance between data diversity and domain gaps; 2) Harmonization within instruction-response pairs: As fine-grained and data-specific prompts, *AlchemistPrompts* are designed to augment instructions with specific programming languages, algorithm concepts, and other coderelated information involved in responses, which can refine the alignment within instruction-response pairs and enhance the instruction-following abilities of fine-tuned models.

Apart from the conventional problem-solution data, we argue that the progression of code data (*e.g.*, data evolution, cleaning, and quality evaluation) reflects higher-level capabilities and offers valuable insights for the enhancement of Code LLMs. Consequently, we delineate the construction of data into three integral tasks for training: instruction evolution, data filtering, and code review (see Fig. 2 (d)), facilitating enhanced code comprehension capabilities.

We conduct extensive experiments with various base models [40, 35, 14] and develop the instructiontuned *AlchemistCoder* series. As shown in Fig. 1, on two mainstream code benchmarks, HumanEval




Figure 3: Examples of inherent conflicts (*e.g.*, various styles and quality) within multi-source code corpora. By applying *AlchemistPrompt*-customized instructions that are more consistent with the responses, the diversity from multiple sources can be effectively managed and utilized, thereby improving the quality of our fine-tuning data and the instruction-following capabilities of the fine-tuned models.

and MBPP, *AlchemistCoder* holds a clear lead among all models of equivalent size (6.7B/7B), and rivals or even surpasses larger models (15B/33B/70B), demonstrating harmonized and formidable code capabilities. Furthermore, we delve into the effectiveness of *AlchemistPrompts* and discern that they alleviate the misalignment between instructions and responses within the data. Remarkably, *AlchemistPrompts* allow the code corpus to also significantly improve the general capability of Code LLMs, as demonstrated by the improvements on MMLU, BBH, and GSM8K. Our main contributions are summarized as follows:

- Our work pioneers to integrate multi-source data for Code LLM fine-tuning to overcome the limitations of quality and diversity inherent in single-source data.
- We unveil inherent conflicts within multi-source code corpora and introduce *Alchemist-Prompts*, revealing the power of hindsight tuning for code generation, aiming to harmonize the conflicts among sources and bridge the alignment within instruction-response pairs.
- We propose to incorporate data construction process into the fine-tuning data and design code comprehension tasks, including instruction evolution, data filtering, and code review, endowing comprehensive code capabilities.
- Extensive ablation and analytical studies confirm the efficacy of our key concepts for enhancing the diversity, quality, and cost-effectiveness of Code LLM fine-tuning data. Through instruction tuning on various base models, we develop the *AlchemistCoder* series, surpassing all Code LLMs of the same size on a wide spectrum of code benchmarks.

#### 2 Method

To more comprehensively elicit the capability of the base LLMs, we first construct multi-source data for fine-tuning (§ 2.1), which is harmonized by *AlchemistPrompts* to take effect(§ 2.2). Code comprehension tasks are also constructed to further improve the performance(§ 2.3). We also discuss the details and statistics of the filtered and harmonized multi-source data in § 2.4.

#### 2.1 Multi-source data construction

To fully elicit the capability of code LLMs, we first collect the fine-tuning data from multiple sources (Fig. 2(a)) and adopt the instruction evolution [30] to improve the complexity of the instructions (Fig. 2(b)). However, integrating multi-source data for instruction tuning poses challenges. Naturally,

one code-related question can be solved by different coding languages with various algorithms or response styles (*e.g.*, with or without reasoning). When naively combing data curated by different developers with different LLMs, the model tends to learn to answer similar questions with different coding languages and response styles, as depicted in Fig. 3. On the one hand, learning diverse responses may elicit different capability aspects of the base models. On the other hand, since the learned responses to similar instructions often diverge due to implicit human intentions, the LLMs tend to be unaligned (to our expectation) after the fine-tuning on the directly mixed data (*e.g.*, we cannot expect which coding language the LLMs will use in real-world applications), resulting in inferior performance. Therefore, directly mixing multi-source data is not a promising solution and can be detrimental.

### 2.2 AlchemistPrompt

To harmonize the inherent conflicts within multi-source data, we propose to customize data-specific prompts called *AlchemistPrompts*, (Fig. 2(c)), inspired by the concept of hindsight [1, 48]. Specifically, we employ GPT-4 [34] to play the role of an *Alchemist* and design the prompt as illustrated in Fig. 4 to obtain AlchemistPrompts. For instance, for an instruction of 'Write code to find the shortest path from one vertex to all other vertices in a graph', if the response involves Python code of a Bellman-Ford algorithm with dynamic programming, we would expect to customize the instruction with an AlchemistPrompt of 'Please generate Python code for the following task and attempt to use the concept of Dynamic Programming'.

For the selection of data customized by *AlchemistPrompts*, we calculate the differences in perplexities of generating responses with/without given instructions, called Conditional Perplexity Discrepancy (CPD). Then, we selectively chose data with higher CPD values for *AlchemistPrompt* harmonizations.




Figure 4: Detailed prompt designed for generating data-specific *AlchemistPrompts*.

We treat CPD as an indicator of how data affects the complexity of model-generated responses under given conditions (*i.e.*, instructions), and its calculation formula is CPD = Perplexity(conditional\_instruction + response) - Perplexity(response). The level of CPD reflects the impact of the conditional instruction on the complexity of the generated response. Specifically, a high CPD indicates that the perplexity of the generated response significantly increases under the presence of a conditional instruction, which usually reflects a poor alignment between the instruction and the response, the instruction may be unclear or not specific enough, or insufficient contextual information, thereby increasing the difficulty of model response generation. By analyzing high CPD values, we can identify cases where instructions and responses are poorly aligned and more effectively optimize data quality.

The adjustments to data made by *AlchemistPrompts* are relatively minor and well-calibrated. Our ablation study indicates that the optimal performance can be achieved by incorporating *AlchemistPrompts* into only 5% samples, striking a balance between the diversity and domain gap resulting from the fusion of multi-source data. Crucially, by retrospectively analyzing responses and reinterpreting them as alternate goals, the *AlchemistPrompts* serve to elevate the condition/goal of data. This hindsight integration [1, 48, 26] allows for a more nuanced and adaptive learning process, enhancing not only the models' comprehension of data but also refining instruction-following capabilities.

#### 2.3 Code comprehension task

The existing training datasets for Code LLMs [24, 4, 39, 30, 44] primarily focus on the code generation task consisting of programming problems and their corresponding code solutions. However, we

contend that beyond this, the process of constructing code data demonstrates higher-level abilities. Consequently, we devise three code comprehension tasks relevant to data construction, including instruction evolution, data filtering, and code review (Fig. 2(d)).

**Instruction evolution.** Inspired by the concept of instruction evolution [45, 30], we employ GPT-3.5 [33] to construct instruction evolution task data, which entails augmenting the requirements for instructions and providing detailed explanations for programming tasks. Integrating the instruction evolution task aids the model in discerning the disparities before and after evolutions, thereby deepening the comprehension of programming requirements, code complexity, task decomposition, and other code-related concepts.

**Data filtering.** We identify four categories of low-quality data from multiple sources: (a) responses that are excessively short and lack code, (b) code that fails to compile, (c) code with poor clarity, and (d) code that does not adhere to the requirement in the instruction regarding its organization in function form. Each instruction in the data filtering task presents the model with a low-quality sample and prompts the model to classify it into one of the four categories. The data filtering task entails recycling the filtered-out data by offering counterexamples, thereby assisting the model in generating fewer low-quality responses.

**Code review.** In this task, we require the model to review a piece of code and assign scores between 0 and 10 for correctness and clarity separately. Additionally, the model is expected to provide suggestions for code improvement and present the refined code. To obtain higher-quality data, we utilize GPT-4 [34] to generate code reviews and select cases that are more representative, particularly those with average correctness and clarity scores exceeding 8 or falling below 6. Simultaneously, we focus on instances where one aspect exhibits severe deficiencies, *i.e.*, the score of correctness or clarity is equal to or below 4.

#### 2.4 Data cleaning and decontamination

In practice, we have established a set of filtering rules to enhance our data cleaning and purification procedures. These rules involve excluding samples based on various criteria, such as response length (either too short or too long), absence of code or insufficient code content, non-compilable code, code failing test cases (pertinent to certain samples), responses structured in notebook form, and instances with excessive textual descriptions preceding the code. After conducting an extensive series of validation experiments, we conclusively decide to eliminate low-quality data meeting either of the following conditions: (a) responses that are excessively brief and lack code. Such responses typically offer direct answers to the instructions, neglecting both the code solution and explanatory annotations. Additionally, these samples frequently present overly simplistic questions in the instructions; (b) code solutions that are non-compilable or fail test cases (relevant to specific samples).

Concurrently, following [13], we employ N-gram similarity, cosine distance of code embeddings, and edit distance of code syntax trees to calculate the similarity between training data and samples in HumanEval and MBPP. We subsequently discard samples through this process of data filtering and deduplication, resulting in the removal of approximately 6% of the dataset.

### 2.5 Harmonized AlchemistCoder dataset

Our *AlchemistCoder* dataset (~200M tokens) comprises four types of multi-source data, encompassing open-source datasets and three types of data constructed by us. Specifically, (a) open-source datasets including Evol-Instruct-Code-80k-v1 [10], CodeExercise-Python-27k [9], and evol-codealpaca-v1 [39], (b) EvolCode data generated from gpt-3.5-turbo following [30], (c) data customized by *AlchemistPrompts*, and (d) data of the code comprehension tasks (*i.e.*, instruction evolution, data filtering, and code review).

We visualize the distributions of data sources and programming languages using two circular graphs in Fig. 5. Concurrently, Fig. 6 reports a distribution of text description lengths and code lines. Compared to CodeAlpaca [4] and OOS-INSTRUCT [44], our *AlchemistCoder* dataset presents a notably diverse distribution and maintains moderate overall text description and code lengths, benefiting significantly from the integration of multi-source data along with *AlchemistPrompts* and code comprehension tasks. This is instrumental in contributing to a comprehensive evolution of code capability.

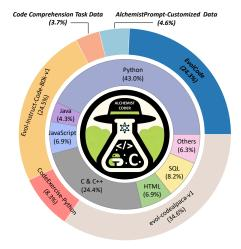


Figure 5: Data distribution analysis of our *AlchemistCoder* dataset. The outer and inner circular diagrams respectively display the distributions of data composition and programming languages. Data from *AlchemistPrompts* and code comprehension tasks, constituting only 8% of the total data, plays a crucial role in harmonizing and polishing the fine-tuning data.

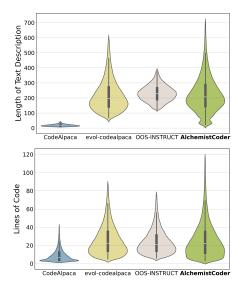


Figure 6: Comparative distribution of text description lengths (top) and code lines (bottom). Our dataset contains high-quality samples with more diverse distributions.

### 3 Experiments

In this section, we report results on various benchmarks of code generation and conduct ablation experiments. Furthermore, we present analytical studies to provide a more in-depth demonstration of the efficacy of our *AlchemistCoder*.

### 3.1 Benchmarks and implementation details

**Benchmarks.** We adopt six code benchmarks: HumanEval [5], HumanEval+ [27], HumanEval-X [49], MBPP [2], MBPP+ [27], and DS-1000 [21]. In addition, we access three mainstream benchmarks (MMLU [15], BBH [37], and GSM8K [8]) to evaluate generalization abilities. All evaluation and benchmark details can be found in Appendix §D.

**Baselines.** We compare with the following competitive baselines. Closed-Source Models: GPT-3.5-Turbo [33] and GPT-4-Turbo [34]. Open-Source Models: Llama 2 [40], CodeLlama [35], StarCoder [22], WizardCoder [30], DeepSeek-Coder [14], and Magicoder [44].

**Supervised fine-tuning.** We adopt Llama-2-7B, CodeLlama-Python-7B, and DeepSeek-Coder-Base-6.7B as the base models and fine-tune all the base models for 2 epochs using 32 NVIDIA A100-80GB GPUs. We set the initial learning rate, minimum learning rate, and optimizer warmup steps and at 1e-4, 6e-6, and 15, respectively. We use Adam optimizer [28] and choose a batch size of 2 with a sequence length of 8192.

### 3.2 Evaluation on code generation task

**Results on python code generation.** We first access HumanEval and MBPP to evaluate the capability of the *AlchemistCoder* series for Python code generation. These benchmarks necessitate models to generate code based on the function definitions and subsequently pass the test cases. Models are evaluated in zero-shot on HumanEval and 3-shot on MBPP. The comprehensive comparisons in Tab. 1 and Fig. 1 demonstrate the impressive capabilities of *AlchemistCoder* models. From the results, *AlchemistCoder-L* attains a remarkable performance boost of 42.7% and 28.4% pass@1 scores on HumanEval and MBPP respectively, compared to Llama 2-7B. Notably, *AlchemistCoder-DS* elevates the pass@1 scores to 79.9% and 77.0% on these benchmarks, holding an overall improvement of 33.3%. Moreover, our *AlchemistCoder* series with 7B parameters outperforms larger models (*e.g.*,

Table 1: Results of pass@1 on HumanEval (HumanEval+) and MBPP (MBPP+) benchmarks. We report the results of HumanEval and MBPP consistently from the EvalPlus [27] and the bold scores denote the best performance among models of the same size.

Model	Params	Base Model	HumanEval (+)	MBPP(+)	Average (+)
Closed-source Models					
GPT-3.5-Turbo [33] GPT-4-Turbo [34]	-	- -	72.6 (65.9) <b>85.4 (81.7</b> )	81.7 (69.4) <b>83.0 (70.7)</b>	77.2 (67.7) <b>84.2 (76.2)</b>
Open-source Models					
Llama 2-Chat [40] CodeLlama-Python [35] CodeLlama-Instruct [35]	70B   70B   70B	Llama 2 Llama 2 CodeLlama	31.7 (26.2) 57.9 (50.0) <b>65.2 (58.5)</b>	52.1 (38.6) 72.4 (52.4) <b>73.5 (55.1</b> )	41.9 (32.4) 65.2 (51.2) <b>69.4 (56.8</b> )
CodeLlama-Python [35] WizardCoder-CL [30] DeepSeek-Coder-Instruct [14]	34B 34B 33B	Llama 2 CodeLlama-Python DeepSeek-Coder-Base	51.8 (43.9) 73.2 (56.7) <b>78.7 (67.7</b> )	67.2 (50.4) 73.2 (51.9) <b>78.7</b> ( <b>59.7</b> )	59.5 (47.2) 73.2 (54.3) <b>78.7</b> ( <b>63.7</b> )
StarCoder [22] CodeLlama-Python [35] WizardCoder-SC [30]	15B 13B 15B	Llama 2 StarCoder	34.1 (33.5) 42.7 (36.6) <b>51.9</b> ( <b>45.7</b> )	55.1 (43.4) 61.2 ( <b>45.6</b> ) <b>61.9</b> (44.9)	44.6 (38.5) 52.0 (41.1) <b>56.9 (45.3</b> )
Llama 2 [40] StarCoder [22] CodeLlama-Python [35] WizardCoder-CL [30] DeepSeek-Coder-Base [14] Magicoder-CL [44] MagicoderS-CL [44] Magicoder-DS [44] DeepSeek-Coder-Instruct [14] MagicoderS-DS [44] AlchemistCoder-L (ours) AlchemistCoder-CL (ours)	7B 7B 7B 7B 6.7B 7B 6.7B 6.7B 6.7B 6.7B	Llama 2 CodeLlama-Python CodeLlama-Python CodeLlama-Python CodeLlama-Python DeepSeek-Coder-Base DeepSeek-Coder-Base Llama 2 CodeLlama-Python	14.0 (10.4) 24.4 (21.3) 37.8 (33.5) 48.2 (42.1) 47.6 (41.5) 60.4 (49.4) 70.7 (60.4) 66.5 (55.5) 73.8 (69.5) 76.8 (65.2) 56.7 (52.4) 74.4 (68.3)	26.1 (17.5) 33.1 (29.2) 57.6 (42.4) 56.6 (42.4) 70.2 (53.6) 64.2 (46.1) 68.4 (49.1) 75.4 (55.6) 72.7 (55.6) 75.7 (56.1) 54.5 (49.6) 68.5 (55.1)	20.1 (14.0) 28.8 (25.3) 47.7 (38.0) 52.4 (42.3) 58.9 (47.6) 62.3 (47.8) 69.6 (54.8) 71.0 (55.6) 73.3 (62.6) 76.3 (60.7) 55.6 (51.0) 71.5 (61.7)

Table 2: Results of pass@1 on HumanEval-X. Table 3: Pass@1 results of models with 6.7B/7B models and competitors (6.7B/7B).

Model	Python	C++	Go	Java	JS	Avg
Llama 2	14.0	11.0	6.1	11.0	14.0	11.2
CodeLlama	31.7	27.4	12.8	25.6	32.9	26.1
AlchemistCoder-L	56.7	31.1	25.6	45.1	41.5	37.1
CodeLlama-Python	37.8	33.5	30.5	39.6	35.4	35.4
MagicoderS-CL	68.3	47.6	39.6	34.8	57.9	49.6
AlchemistCoder-CL	74.4	53.1	42.7	64.0	52.4	57.3
DeepSeek-Coder-Base	47.6	45.1	38.4	56.1	43.9	46.2
MagicoderS-DS	72.6	63.4	51.8	70.7	66.5	65.0
AlchemistCoder-DS	79.9	62.2	59.8	72.0	68.9	68.6

We present the multilingual code capabilities parameters on DS-1000. pd, np, tf, sp, skl, torch, of our AlchemistCoder with the respective base and plt represent Pandas, Numpy, Tensorflow, Scipy, Sklearn, Pytorch, and Matplotlib, respectively.

			_				-	
Model	pd	np	tf	sp	skl	torch	plt	All
Llama 2	2.4	7.3	6.7	6.6	2.6	1.5	7.7	5.0
CodeLlama	12.0	27.7	17.8	13.2	12.2	20.6	15.5	17.0
AlchemistCoder-L	13.4	22.7	31.1	11.3	25.2	8.8	29.0	20.2
CodeLlama-Python	16.2	16.4	15.6	17.9	20.0	22.1	38.7	21.0
MagicoderS-CL	25.1	40.9	35.6	29.3	36.5	38.2	51.0	36.7
AlchemistCoder-CL	30.9	43.6	46.7	30.2	37.4	41.2	52.3	40.3
DeepSeek-Coder-Base	21.3	35.0	26.7	23.6	34.8	25.0	34.8	28.7
MagicoderS-DS	30.6	46.8	44.2	30.2	33.0	29.7	45.2	37.1
AlchemistCoder-DS	32.0	51.7	44.5	33.1	38.4	33.8	49.8	40.5

WizardCoder-CL-34B and CodeLlama-Instruct-70B) and rivals with GPT-3.5-Turbo, significantly bridging the performance gap between closed-source and open-source models.

Results on multilingual code generation. We compare the pass@1 accuracy of the base models and the corresponding fine-tuned Alchemist Coder models on Humaneval-X [49]. The results presented in Tab. 2 demonstrate that the AlchemistCoder series exhibits great improvements (exceeding 50%) for multilingual code generation, delivering comprehensive code capabilities.

Results on code generation for data science. We further conduct the evaluation of data science code completion on DS-1000 [21]. According to Tab. 3, AlchemistCoder models exhibit a notable improvement of up to 19.2% in overall performance compared to the base models. Particularly,

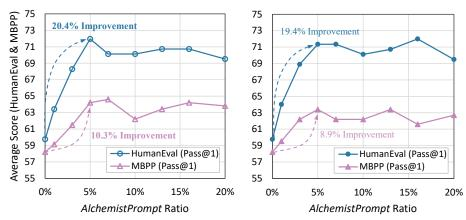


Figure 7: Ablation study on the proportion of *AlchemistPrompt*-customized data conducted on *AlchemistCoder-CL-7B*. Left: Augment the original data. Right: Replace the original data.

Table 4: Ablation study on the effectiveness of multi-source harmonization (*i.e.*, Multi-source Integration, Data Decontamination, and *AlchemistPrompt* Harmonization) and code understanding tasks (*i.e.*, Instruction Evolution Task, Data Filtering Task, and Code Review Task) for the *AlchemistCoder-CL-7B* model, evaluated on the HumanEval and MBPP benchmarks.

Multi-source Integration	Data Decontamination	AlchemistPrompt Harmonization	Instruction Evolution Task	Data Filtering Task	Code Review Task	HumanEval (Pass@1)	MBPP (Pass@1)
-	-	-	-	-	_	37.8	57.6
✓	-	-	-	-	-	54.6 (16.81)	57.9 (0.3\(\dagger))
✓	✓	-	-	-	-	59.8 (5.2↑)	58.2 (0.31)
✓	✓	✓	-	-	-	72.0 (12.21)	63.4 (5.21)
✓	✓	✓	✓	-	-	71.3 (0.71)	65.8 (2.41)
✓	✓	✓	✓	✓	-	73.8 (2.5†)	67.7 (1.91)
1	✓	✓	✓	1	1	<b>74.4</b> (0.6†)	<b>68.5</b> (0.8↑)

*AlchemistCoder-CL* achieves an astonishing overall accuracy of 40.3% with relatively better performance in all libraries, demonstrating powerful capabilities in data science workflows.

#### 3.3 Ablation study

The Recipe of AlchemistPrompts. As illustrated in Sec. 2.2, AlchemistPrompts can further align the instructions and responses of data samples and harmonize the domain gap between multiple sources. Code data from different sources may vary significantly in language style and content, including question types, code style, presence of comments, test cases, etc. Therefore, multi-source data mixing is a double-edged sword: it provides necessary diversity but can also bring large domain gaps. Adding concise corpus generated from the same Alchemist model (i.e., AlchemistPrompts with similar language styles) to a small amout of data can effectively bridge this gap while maintaining diversity. To find the appropriate recipe of AlchemistPrompts that maintains a balance between data diversity and domain gap, we conduct ablation experiments on the proportion (0% to 20%) of data customized by AlchemistPrompts. We adopt two settings: (a) augment the original data with its customized variant and report the results of fine-tuning for 2 epochs on CodeLlama-Python-7B; (b) replace the original data and report the results of fine-tuning for the same steps (i.e., keeping the number of tokens used consistent). As shown in Fig. 7, AlchemistCoder is particularly enhanced when the proportion of customized data increases from 1% to 5%, and nearly peaks in performance at 5%. Thus, we introduce AlchemistPrompts into 5% of the training set to balance the performance gain and the generation cost. Additionally, both two strategies effectively enhance the performance and validate the efficacy of our approach. To push the limit of AlchemistCoder, we employ the augmentation strategy in our performance experiments. In addition, we present detailed experimental results from the multi-source integration and harmonization process in our Appendix §C to offer a more in-depth demonstration of the *AlchemistPrompts* efficacy as data complexity scales.

Efficacy of the code comprehension tasks. We conduct an ablation study on the key components of the code comprehension tasks to ascertain their individual contributions to the overall performance. As reported in Tab. 4, compared to the baselines (the first and second rows), the model demonstrates

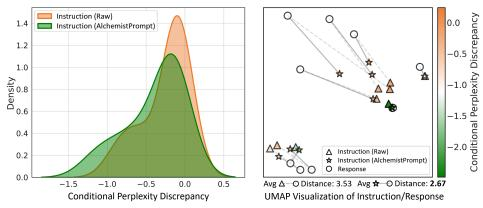


Figure 8: In-depth analysis of the efficacy from *AlchemistPrompts*. Left: Kernel Density Estimation of Conditional Perplexity Discrepancy. Right: UMAP visualization of 10 instruction/response groups.

enhanced performance on both benchmarks following the incremental incorporation of code comprehension task data. Notably, the improvement (5.1% regard to the pass@1 metric) is particularly remarkable on MBPP. This indicates the significant contribution of all code comprehension tasks to furthering programming capabilities.

### 3.4 Analytical study

AlchemistPrompts harmonize the discrepancy between instructions and responses. To in-depth verify the efficacy of AlchemistPrompts, we calculate the Conditional Perplexity Discrepancy (CPD, refer to Sec. 2.2) values of our fine-tuning data harmonized by AlchemistPrompts, i.e., the difference between Perplexity(conditional\_instruction + response) and Perplexity(response). The CPD value quantifies the difficulty change in generating responses before and after adding specific inputs (e.g., instructions) to the model (the smaller the value, the easier it becomes). Specifically, we adopt the instructions before and after customization by AlchemistPrompts for comparison, and provide the Kernel Density Estimation of CPD in Fig. 8. Clearly, the latter (green) gains smaller overall CPD values, indicating that AlchemistPrompts are beneficial for prediction and can provide effective contextual information. Furthermore, we randomly select 10 groups of these samples and use UMAP [31] to map their feature representations into a 2-D space in the right of Fig. 8. From the fact that the solid lines are generally shorter than the dashed lines, our AlchemistPrompts can harmonize the discrepancy between instructions and responses, leading to higher-quality data for attaining improved instruction-following ability.

AlchemistCoder models are better generalists. To further analyze the comprehensive capabilities of our AlchemistCoder, we conduct evaluations on more diversified benchmarks, including MMLU [15] for multitask language understanding, BBH [37] for comprehensive reasoning, and GSM8K [8] for mathematical ability. The results are presented in Tab. 5 and illustrate that the AlchemistCoder models exhibit an overall performance increase of 6.4%, 13.6%, and 14.5% over the base models Llama 2, CodeLlama-Python, and DeepSeek-Coder-Base, respectively. Notably, CodeLlama-Python presents inferior performance on these benchmarks relative to Llama 2, indicating the discrepancy between natural language processing and code capabilities of open-source models. Such divergence can be attributed to "catastrophic forgetting" [11, 29, 20], often occurring when fine-tuning is exclusively concentrated on domain-specific data. By leveraging harmonized multi-source data, our AlchemistCoder series models achieve enhanced reasoning abilities, better instruction-following abilities, and improved context understanding, which contribute to develop better generalists.

Error case analysis. To meticulously dissect the improvements brought by our method, we provide an analysis of error cases on HumanEval and MBPP. We compare models before and after the introduction of *AlchemistPrompts* and code understanding task data. The bar chart shown in Fig. 9 (top) indicates that these two types of key data help to better handle compilation errors (*i.e.*, SyntaxError, NameError, and ValueError), and eliminate the occurrence of no code written in the responses. On the other hand, the results of Fig. 9 (bottom) on MBPP suggest that the *AlchemistCoder* series incorporated with these two types of data attains stronger programming logic, as evidenced by the clear reduction in the 'Wrong Answer' error cases.

Table 5: Results of models (6.7B/7B) on various benchmarks, including MMLU for multitask language understanding, BBH for comprehensive reasoning, and GSM8K for mathematical ability.

Model	MMLU	ввн	GSM8K	Avg
Llama 2	41.1	34.6	16.8	30.8
CodeLlama	31.5	42.7	14.4	29.5
AlchemistCoder-L	43.9	42.7	25.0	37.2
CodeLlama-Python	26.1	26.7	6.6	19.8
MagicoderS-CL	33.0	41.5	18.8	31.1
AlchemistCoder-CL	42.1	39.3	20.2	33.9
DeepSeek-Coder-Base	34.0	12.8	22.0	22.9
MagicoderS-DS	34.4	43.8	14.3	30.8
AlchemistCoder-DS	38.5	45.6	28.0	37.4

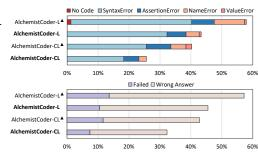


Figure 9: Analysis of error case proportions on HumanEval (top) and MBPP (bottom). A represents the models fine-tuned without *Alchemist-Prompts* and the code comprehension task data.

#### 4 Related Work

**Code large language models.** Early researches [5, 32, 22] focus on collecting massive amounts of code data to develop pretrained Code LLMs. Recent efforts [30, 47, 44] are dedicated to fine-tuning these pretrained models with specific instructional data to further the coding abilities. For instance, WizardCoder [30] and Magicoder [44] construct their instruction tuning datasets based on CodeAlpaca [4] and the stack [18] dataset, respectively. In this work, we develop the *AlchemistCoder* series by instruction tuning on optimized multi-source data instead of single-category data as in previous methods, endowing astonishing and harmonized code capability.

**Instruction tuning.** Instruction tuning aims to enhance LLMs via fine-tuning pre-trained LLMs using samples of instruction/response pairs. Obtaining high-quality data for instruction tuning is typically challenging and extensive works have been dedicated to this endeavor. For instance, Alpaca [38] employs self-instruct [42] to generate instruction-following demonstrations. WizardLM [45] introduces Evol-Instruct and transforms the instruction data into more complex variants. In addition to Evol-Instruct, we also incorporate the data construction process itself as a form of data into the training. Moreover, although previous works [16, 43, 41, 23] utilize multiple fine-tuning datasets, we harmonize multi-source data at a fine-grained level.

**Learning from hindsight.** The concept of learning from hindsight [26] has been explored in goal-conditioned learning [17, 12]. Hindsight Experience Replay (HER) [1] is designed to re-label rewards and facilitate learning from sparse feedback. Korbak *et al.* [19] study the influence of human preferences during pre-training, showing improved performance when models are aligned with human preferences. Previous work primarily serves as an alternative to RLFT, utilizing HER to leverage (suboptimal) historical data for model learning. We focus on harmonizing the inherent conflicts within multi-source data through hindsight, to fully tap into the potential of base models.

#### 5 Conclusion

In this paper, we propose an effective framework for integrating multi-source data to fine-tune Code LLMs, addressing the limitations in quality and diversity inherent within a single-source dataset. This is a non-trivial paradigm and we pioneer to unveil inherent conflicts in multi-source code corpora. To resolve this challenge, we innovatively design data-specific *AlchemistPrompts*, inspired by hindsight relabeling. Additionally, we make the first effort of integrating the data construction process as code comprehension tasks into the training process. These key concepts enhance the diversity, quality, and cost-effectiveness of code fine-tuning data, facilitating the development of the *AlchemistCoder* series models with significantly improved and comprehensive coding capabilities.

### 6 Acknowledgments

This work is supported by National Natural Science Fund of China (62076184, 62473286) in part by Shanghai Natural Science Foundation (22ZR1466700). Besides, this project is funded in part by the Hong Kong Generative AI Research and Development Center (HKGAI) under the Innovation and Technology Commission (ITC)'s InnoHK. Dahua Lin is a PI of HKGAI under the InnoHK.

#### References

- [1] Marcin Andrychowicz, Filip Wolski, Alex Ray, Jonas Schneider, Rachel Fong, Peter Welinder, Bob McGrew, Josh Tobin, OpenAI Pieter Abbeel, and Wojciech Zaremba. Hindsight experience replay. *Advances in neural information processing systems*, 30, 2017.
- [2] Jacob Austin, Augustus Odena, Maxwell Nye, Maarten Bosma, Henryk Michalewski, David Dohan, Ellen Jiang, Carrie Cai, Michael Terry, Quoc Le, et al. Program synthesis with large language models. *arXiv* preprint arXiv:2108.07732, 2021.
- [3] Zheng Cai, Maosong Cao, Haojiong Chen, Kai Chen, Keyu Chen, Xin Chen, Xun Chen, Zehui Chen, Zhi Chen, Pei Chu, et al. Internlm2 technical report. *arXiv preprint arXiv:2403.17297*, 2024.
- [4] Sahil Chaudhary. Code alpaca: An instruction-following llama model for code generation, 2023.
- [5] Mark Chen, Jerry Tworek, Heewoo Jun, Qiming Yuan, Henrique Ponde de Oliveira Pinto, Jared Kaplan, Harri Edwards, Yuri Burda, Nicholas Joseph, Greg Brockman, et al. Evaluating large language models trained on code. *arXiv preprint arXiv:2107.03374*, 2021.
- [6] Wenhu Chen, Xueguang Ma, Xinyi Wang, and William W. Cohen. Program of thoughts prompting: Disentangling computation from reasoning for numerical reasoning tasks. *CoRR*, abs/2211.12588, 2022.
- [7] Xinyun Chen, Maxwell Lin, Nathanael Schärli, and Denny Zhou. Teaching large language models to self-debug. *arXiv preprint arXiv:2304.05128*, 2023.
- [8] Karl Cobbe, Vineet Kosaraju, Mohammad Bavarian, Mark Chen, Heewoo Jun, Lukasz Kaiser, Matthias Plappert, Jerry Tworek, Jacob Hilton, Reiichiro Nakano, et al. Training verifiers to solve math word problems. *arXiv preprint arXiv:2110.14168*, 2021.
- [9] codefuse ai. The codeexercise-python-27k dataset. https://huggingface.co/datasets/codefuse-ai/CodeExercise-Python-27k, 2023.
- [10] codefuse ai. The evolinstruccode dataset. https://huggingface.co/datasets/codefuse-ai/ Evol-instruction-66k, 2023.
- [11] Guanting Dong, Hongyi Yuan, Keming Lu, Chengpeng Li, Mingfeng Xue, Dayiheng Liu, Wei Wang, Zheng Yuan, Chang Zhou, and Jingren Zhou. How abilities in large language models are affected by supervised fine-tuning data composition. *arXiv* preprint arXiv:2310.05492, 2023.
- [12] Deep Ganguli, Liane Lovitt, Jackson Kernion, Amanda Askell, Yuntao Bai, Saurav Kadavath, Ben Mann, Ethan Perez, Nicholas Schiefer, Kamal Ndousse, et al. Red teaming language models to reduce harms: Methods, scaling behaviors, and lessons learned. *arXiv preprint arXiv:2209.07858*, 2022.
- [13] Suriya Gunasekar, Yi Zhang, Jyoti Aneja, Caio César Teodoro Mendes, Allie Del Giorno, Sivakanth Gopi, Mojan Javaheripi, Piero Kauffmann, Gustavo de Rosa, Olli Saarikivi, et al. Textbooks are all you need. arXiv preprint arXiv:2306.11644, 2023.
- [14] Daya Guo, Qihao Zhu, Dejian Yang, Zhenda Xie, Kai Dong, Wentao Zhang, Guanting Chen, Xiao Bi, Y Wu, YK Li, et al. Deepseek-coder: When the large language model meets programming—the rise of code intelligence. *arXiv preprint arXiv:2401.14196*, 2024.
- [15] Dan Hendrycks, Collin Burns, Steven Basart, Andy Zou, Mantas Mazeika, Dawn Song, and Jacob Steinhardt. Measuring massive multitask language understanding. arXiv preprint arXiv:2009.03300, 2020.
- [16] Hamish Ivison, Yizhong Wang, Valentina Pyatkin, Nathan Lambert, Matthew Peters, Pradeep Dasigi, Joel Jang, David Wadden, Noah A Smith, Iz Beltagy, et al. Camels in a changing climate: Enhancing Im adaptation with tulu 2. arXiv preprint arXiv:2311.10702, 2023.
- [17] Leslie Pack Kaelbling. Learning to achieve goals. In IJCAI, volume 2, pages 1094–8. Citeseer, 1993.
- [18] Denis Kocetkov, Raymond Li, Loubna Ben Allal, Jia Li, Chenghao Mou, Carlos Muñoz Ferrandis, Yacine Jernite, Margaret Mitchell, Sean Hughes, Thomas Wolf, et al. The stack: 3 tb of permissively licensed source code. *arXiv preprint arXiv:2211.15533*, 2022.
- [19] Tomasz Korbak, Kejian Shi, Angelica Chen, Rasika Vinayak Bhalerao, Christopher Buckley, Jason Phang, Samuel R Bowman, and Ethan Perez. Pretraining language models with human preferences. In International Conference on Machine Learning, pages 17506–17533. PMLR, 2023.
- [20] Suhas Kotha, Jacob Mitchell Springer, and Aditi Raghunathan. Understanding catastrophic forgetting in language models via implicit inference. *arXiv preprint arXiv:2309.10105*, 2023.
- [21] Yuhang Lai, Chengxi Li, Yiming Wang, Tianyi Zhang, Ruiqi Zhong, Luke Zettlemoyer, Wen-tau Yih, Daniel Fried, Sida Wang, and Tao Yu. Ds-1000: A natural and reliable benchmark for data science code generation. In *International Conference on Machine Learning*, pages 18319–18345. PMLR, 2023.
- [22] Raymond Li, Loubna Ben Allal, Yangtian Zi, Niklas Muennighoff, Denis Kocetkov, Chenghao Mou, Marc Marone, Christopher Akiki, Jia Li, Jenny Chim, et al. Starcoder: may the source be with you! arXiv preprint arXiv:2305.06161, 2023.

- [23] Siyuan Li, Weiyang Jin, Zedong Wang, Fang Wu, Zicheng Liu, Cheng Tan, and Stan Z Li. Semireward: A general reward model for semi-supervised learning. arXiv preprint arXiv:2310.03013, 2023.
- [24] Yujia Li, David Choi, Junyoung Chung, Nate Kushman, Julian Schrittwieser, Rémi Leblond, Tom Eccles, James Keeling, Felix Gimeno, Agustin Dal Lago, et al. Competition-level code generation with alphacode. Science, 378(6624):1092–1097, 2022.
- [25] Jacky Liang, Wenlong Huang, Fei Xia, Peng Xu, Karol Hausman, Brian Ichter, Pete Florence, and Andy Zeng. Code as policies: Language model programs for embodied control. In *ICRA*, pages 9493–9500. IEEE, 2023.
- [26] Hao Liu, Carmelo Sferrazza, and Pieter Abbeel. Chain of hindsight aligns language models with feedback. *arXiv preprint arXiv:2302.02676*, 3, 2023.
- [27] Jiawei Liu, Chunqiu Steven Xia, Yuyao Wang, and Lingming Zhang. Is your code generated by chatgpt really correct? rigorous evaluation of large language models for code generation. *arXiv* preprint *arXiv*:2305.01210, 2023.
- [28] Ilya Loshchilov and Frank Hutter. Decoupled weight decay regularization. arXiv preprint arXiv:1711.05101, 2017.
- [29] Yun Luo, Zhen Yang, Fandong Meng, Yafu Li, Jie Zhou, and Yue Zhang. An empirical study of catastrophic forgetting in large language models during continual fine-tuning. *arXiv* preprint arXiv:2308.08747, 2023.
- [30] Ziyang Luo, Can Xu, Pu Zhao, Qingfeng Sun, Xiubo Geng, Wenxiang Hu, Chongyang Tao, Jing Ma, Qingwei Lin, and Daxin Jiang. Wizardcoder: Empowering code large language models with evol-instruct. arXiv preprint arXiv:2306.08568, 2023.
- [31] Leland McInnes, John Healy, and James Melville. Umap: Uniform manifold approximation and projection for dimension reduction. *arXiv* preprint arXiv:1802.03426, 2018.
- [32] Erik Nijkamp, Bo Pang, Hiroaki Hayashi, Lifu Tu, Huan Wang, Yingbo Zhou, Silvio Savarese, and Caiming Xiong. Codegen: An open large language model for code with multi-turn program synthesis. arXiv preprint arXiv:2203.13474, 2022.
- [33] OpenAI. Chatgpt: Optimizing language models for dialogue. https://openai.com/blog/chatgpt/, 2022.
- [34] OpenAI. Gpt-4 technical report. Technical report, 2023.
- [35] Baptiste Roziere, Jonas Gehring, Fabian Gloeckle, Sten Sootla, Itai Gat, Xiaoqing Ellen Tan, Yossi Adi, Jingyu Liu, Tal Remez, Jérémy Rapin, et al. Code llama: Open foundation models for code. arXiv preprint arXiv:2308.12950, 2023.
- [36] Demin Song, Honglin Guo, Yunhua Zhou, Shuhao Xing, Yudong Wang, Zifan Song, Wenwei Zhang, Qipeng Guo, Hang Yan, Xipeng Qiu, et al. Code needs comments: Enhancing code llms with comment augmentation. arXiv preprint arXiv:2402.13013, 2024.
- [37] Mirac Suzgun, Nathan Scales, Nathanael Schärli, Sebastian Gehrmann, Yi Tay, Hyung Won Chung, Aakanksha Chowdhery, Quoc V Le, Ed H Chi, Denny Zhou, et al. Challenging big-bench tasks and whether chain-of-thought can solve them. *arXiv* preprint arXiv:2210.09261, 2022.
- [38] Rohan Taori, Ishaan Gulrajani, Tianyi Zhang, Yann Dubois, Xuechen Li, Carlos Guestrin, Percy Liang, and Tatsunori B Hashimoto. Stanford alpaca: An instruction-following llama model, 2023.
- [39] theblackcat102. The evolved code alpaca dataset. https://huggingface.co/datasets/theblackcat102/evol-codealpaca-v1, 2023.
- [40] Hugo Touvron, Louis Martin, Kevin Stone, Peter Albert, Amjad Almahairi, Yasmine Babaei, Nikolay Bashlykov, Soumya Batra, Prajjwal Bhargava, Shruti Bhosale, et al. Llama 2: Open foundation and fine-tuned chat models. *arXiv* preprint arXiv:2307.09288, 2023.
- [41] Guan Wang, Sijie Cheng, Xianyuan Zhan, Xiangang Li, Sen Song, and Yang Liu. Openchat: Advancing open-source language models with mixed-quality data. *arXiv* preprint arXiv:2309.11235, 2023.
- [42] Yizhong Wang, Yeganeh Kordi, Swaroop Mishra, Alisa Liu, Noah A Smith, Daniel Khashabi, and Hannaneh Hajishirzi. Self-instruct: Aligning language model with self generated instructions. *arXiv* preprint arXiv:2212.10560, 2022.
- [43] Yizhong Wang, Hamish Ivison, Pradeep Dasigi, Jack Hessel, Tushar Khot, Khyathi Raghavi Chandu, David Wadden, Kelsey MacMillan, Noah A Smith, Iz Beltagy, et al. How far can camels go? exploring the state of instruction tuning on open resources. *arXiv* preprint arXiv:2306.04751, 2023.
- [44] Yuxiang Wei, Zhe Wang, Jiawei Liu, Yifeng Ding, and Lingming Zhang. Magicoder: Source code is all you need. *arXiv preprint arXiv:2312.02120*, 2023.
- [45] Can Xu, Qingfeng Sun, Kai Zheng, Xiubo Geng, Pu Zhao, Jiazhan Feng, Chongyang Tao, and Daxin Jiang. Wizardlm: Empowering large language models to follow complex instructions. arXiv preprint arXiv:2304.12244, 2023.

- [46] Ke Yang, Jiateng Liu, John Wu, Chaoqi Yang, Yi R. Fung, Sha Li, Zixuan Huang, Xu Cao, Xingyao Wang, Yiquan Wang, Heng Ji, and Chengxiang Zhai. If LLM is the wizard, then code is the wand: A survey on how code empowers large language models to serve as intelligent agents. *CoRR*, abs/2401.00812, 2024.
- [47] Zhaojian Yu, Xin Zhang, Ning Shang, Yangyu Huang, Can Xu, Yishujie Zhao, Wenxiang Hu, and Qiufeng Yin. Wavecoder: Widespread and versatile enhanced instruction tuning with refined data generation. *arXiv* preprint arXiv:2312.14187, 2023.
- [48] Tianjun Zhang, Fangchen Liu, Justin Wong, Pieter Abbeel, and Joseph E Gonzalez. The wisdom of hindsight makes language models better instruction followers. *arXiv preprint arXiv:2302.05206*, 2023.
- [49] Qinkai Zheng, Xiao Xia, Xu Zou, Yuxiao Dong, Shan Wang, Yufei Xue, Zihan Wang, Lei Shen, Andi Wang, Yang Li, et al. Codegeex: A pre-trained model for code generation with multilingual evaluations on humaneval-x. *arXiv preprint arXiv:2303.17568*, 2023.

### **Appendix**

In the Appendix sections, we discuss limitations (§A), ethical considerations and broader impacts (§B), additional experimental results (§C), benchmark and evaluation details (§D), and more details of our *AlchemistCoder* fine-tuning data (§E).

### **A** Limitations

Currently, GPT-4 holds an advantage in generating high-quality responses, and thus has been chosen as our *Alchemist* model. Compared to methods that heavily rely on GPT-4 to generate entire new datasets, we have been striving to minimize our dependence on GPT-4. Instead of using GPT-4 to generate data from scratch, we optimize a small amount of data. In the ablation experiments shown in Figure 7, we have verified that achieving optimal performance only requires using GPT-4 to generate *AlchemistPrompts* for 5% of the data. Furthermore, the generation tasks we designed only require very short responses (less than 50 words), significantly reducing the token usage of GPT-4. Despite these efforts, the generation of *AlchemistPrompts* is still a significant cost. We will explore fine-tuning open-source models to achieve the free generation of *AlchemistPrompts* in the future. For data bias, Our *AlchemistPrompts* enhance the instruction-following abilities of models, which can potentially mitigate biases. For example, if the model has a bias towards responding with Python code when the programming language is not specified, the inclusion of programming language declarations in *AlchemistPrompts* helps to alleviate this bias. We have not delved into the aspect of data bias yet and will explore it in the future.

### **B** Ethical Considerations and Broader Impacts

We use publicly available datasets, benchmarks, and models for training and evaluation, free from any possible harm toward individuals or groups. The generated data are relevant to code-related tasks and no personal identification information is involved. Furthermore, we adopt ChatGPT to polish the writing and assist with language. For broader impacts, *AlchemistCoder* enhances code generation and generalization through multi-source fine-tuning, promising improved software development efficiency, democratization of programming, and educational benefits. However, it also raises concerns about malicious use, intellectual property issues, and skill degradation. To ensure the responsible release of *AlchemistCoder* models, we will implement controlled access, provided usage guidelines, and engaged with the research community, thereby mitigating the risks of misuse or dual-use.

### C Additional Experimental Resluts

#### C.1 Details of fine-tuning tokens

In Tab. A1, we provide details of the training corpus used for fine-tuned Code LLMs.

#### C.2 Data complexity and multi-source integration

Our research demonstrates that integrating data from multiple sources significantly increases data complexity and diversity, as evidenced by the broader distributions of code and description lengths shown in Figure 6 of the manuscript. While this integration facilitates the model's ability to learn richer feature representations, it also heightens the demands on the model to manage inputs of varying styles, formats, and quality. *AlchemistCoder* addresses this challenge by introducing *AlchemistPrompts*, which help conduct harmonizations across various data sources and within instruction-response pairs. To offer a more in-depth demonstration of the *AlchemistPrompts* efficacy as data complexity scales, we present detailed experimental results from the multi-source integration and harmonization process in Tab. A2

### D Benchmark and Evaluation Details

#### D.1 HumanEval/HumanEval+

Table A1: Pass@1 results on HumanEval (HumanEval+) and MBPP (MBPP+) benchmarks. *The column of FT Tokens (Source) specifies the tokens and origin of fine-tuning (FT) data used to train each model.* 

Model	Params	Base Model	FT Tokens (Source)	HumanEval (+)	MBPP(+)	Average (+)
Closed-source Models						
GPT-3.5-Turbo	-	-	-	72.6 (65.9)	81.7 (69.4)	77.2 (67.7)
GPT-4-Turbo	-	-	-	85.4 (81.7)	83.0 (70.7)	84.2 (76.2)
Open-source Models						
Llama 2-Chat	70B	Llama 2	-	31.7 (26.2)	52.1 (38.6)	41.9 (32.4)
CodeLlama-Python	70B	Llama 2	-	57.9 (50.0)	72.4 (52.4)	65.2 (51.2)
CodeLlama-Instruct	70B	CodeLlama	5B (Llama Generation)	65.2 (58.5)	73.5 (55.1)	69.4 (56.8)
CodeLlama-Python	34B	Llama 2	-	51.8 (43.9)	67.2 (50.4)	59.5 (47.2)
WizardCoder-CL	34B	CodeLlama-Python	80M (GPT Generation)	73.2 (56.7)	73.2 (51.9)	73.2 (54.3)
DeepSeek-Coder-Instruct	33B	DeepSeek-Coder-Base	2B (GitHub Crawling)	<b>78.7</b> ( <b>67.7</b> )	<b>78.7</b> ( <b>59.7</b> )	<b>78.7</b> ( <b>63.7</b> )
StarCoder	15B	-	-	34.1 (33.5)	55.1 (43.4)	44.6 (38.5)
CodeLlama-Python	13B	Llama 2	-	42.7 (36.6)	61.2 ( <b>45.6</b> )	52.0 (41.1)
WizardCoder-SC	15B	StarCoder	80M (GPT Generation)	51.9 (45.7)	<b>61.9</b> (44.9)	56.9 (45.3)
Llama 2	7B	-	-	14.0 (10.4)	26.1 (17.5)	20.1 (14.0)
StarCoder	7B	-	-	24.4 (21.3)	33.1 (29.2)	28.8 (25.3)
CodeLlama-Python	7B	Llama 2	-	37.8 (33.5)	57.6 (42.4)	47.7 (38.0)
WizardCoder-CL	7B	CodeLlama-Python	80M (GPT Generation)	48.2 (42.1)	56.6 (42.4)	52.4 (42.3)
DeepSeek-Coder-Base	6.7B	-	-	47.6 (41.5)	70.2 (53.6)	58.9 (47.6)
Magicoder-CL	7B	CodeLlama-Python	90M (GPT Generation)	60.4 (49.4)	64.2 (46.1)	62.3 (47.8)
MagicoderS-CL	7B	CodeLlama-Python	240M (GPT Generation)	70.7 (60.4)	68.4 (49.1)	69.6 (54.8)
Magicoder-DS	6.7B	DeepSeek-Coder-Base	90M (GPT Generation)	66.5 (55.5)	75.4 (55.6)	71.0 (55.6)
DeepSeek-Coder-Instruct	6.7B	DeepSeek-Coder-Base	2B (GitHub Crawling)	73.8 (69.5)	72.7 (55.6)	73.3 (62.6)
MagicoderS-DS	6.7B	DeepSeek-Coder-Base	240M (GPT Generation)	76.8 (65.2)	75.7 (56.1)	76.3 (60.7)
AlchemistCoder-L (ours)	7B	Llama 2	200M (GPT Harmonization)	56.7 (52.4)	54.5 (49.6)	55.6 (51.0)
AlchemistCoder-CL (ours)	7B	CodeLlama-Python	200M (GPT Harmonization)	74.4 (68.3)	68.5 (55.1)	71.5 (61.7)
AlchemistCoder-DS (ours)	6.7B	DeepSeek-Coder-Base	200M (GPT Harmonization)	<b>79.9</b> ( <b>75.6</b> )	77.0 (60.2)	<b>78.5</b> ( <b>67.9</b> )

Table A2: Ablation study on the efficacy of multi-source integration and *AlchemistPrompt* harmonizations, evaluated on the HumanEval (Pass@1) and MBPP (Pass@1) benchmarks.

Method	HumanEval	MBPP
Baseline (Llama2-7B)	14.0	26.1
1-source data fine-tuning + AlchemistPrompt harmonizations	18.3 22.6 (4.3†)	29.0 30.2 (1.2 <sup>†</sup> )
2-source data fine-tuning + AlchemistPrompt harmonizations	35.4 39.0 (3.6†)	30.6 32.8 (2.2↑)
3-source data fine-tuning + AlchemistPrompt harmonizations	37.8 43.9 (6.1†)	35.4 40.8 (5.4↑)
4-source data fine-tuning + AlchemistPrompt harmonizations	40.2 <b>55.1</b> ( <b>14.9</b> ↑)	42.2 <b>49.4</b> ( <b>7.2</b> ↑)

HumanEval [5] and HumanEval+ [27] are benchmarks for assessing LLMs' code generation, focusing on functional correctness. HumanEval+ expands on HumanEval by significantly increasing test cases through EvalPlus, using LLM and mutation strategies for more rigorous evaluation. This approach reveals performance drops in models like GPT-4 and ChatGPT against challenging tests, emphasizing the need for diverse test scenarios to accurately evaluate LLMs' coding abilities. For evaluation on HumanEval and HumanEval+, we adopt the prompt designed for HumanEval/HumanEval+ tasks shown in Fig. A1. Fol-




Figure A1: Prompt used to evaluate on HumanEval and HumanEval+.

lowing prior works [49, 7, 44], we use the greedy decoding strategy and focus on comparing the pass@1 metric.

#### D.2 MBPP/MBPP+

The MBPP (Mostly Basic Python Programming) benchmark [2] consists of around 1,000 Python challenges, crowd-sourced to test basic programming skills, including fundamentals and standard library use. Aimed at beginners, each challenge offers a description, solution, and three tests for verifying solution accuracy. MBPP+ [27] is an extension of the MBPP benchmark, utilizing a subset of hand-verified problems from MBPP-sanitized to ensure tasks are well-defined and unambiguous. For the evaluation on MBPP and MBPP+, we adopt the three-shot prompt shown in Fig. A2.

#### D.3 HumanEval-X

HumanEval-X [49] is a comprehensive benchmark that assesses the capabilities of code generation models across multiple programming languages, including Python, C++, Java, JavaScript, and Go. It consists of 820 meticulously created data samples, each accompanied by test cases, making it an invaluable resource for evaluating and improving multilingual code generation models. The benchmark aims to provide insights into the models' proficiency in solving diverse coding challenges and their accuracy in generating functionally correct code in different languages. For evaluation on HumanEval-X, we do not use specific prompts and follow the original test prompts.

#### D.4 DS-1000

The DS-1000 benchmark [21] adapts 1000 different data science coding problems each with unit tests from StackOverflow and checks both execution semantics and surface-form constraints. These realistic problems are drawn from seven popular data science libraries in Python, including Matplotlib (plt), NumPy (np), Pandas (pd), SciPy (scp), Scikit-Learn (sk), PyTorch (py), and TensorFlow (tf). DS-1000 has two modes: completion and insertion, and here we only evaluate completion, as the basic CodeLlama-Python does not support insertion. For evaluation on DS-1000, we do not use specific prompts and follow the original test prompts.

#### D.5 MMLU

The Massive Multitask Language Understanding (MMLU) benchmark [15] is an evaluation framework designed to measure the depth and breadth of knowledge that LLMs possess. It accomplishes this by testing these models across 57 varied tasks in both zero-shot and few-shot scenarios. The tasks encompass a wide array of topics, including basic math, American history, computer science, law, and more, challenging the models to leverage their acquired knowledge to solve complex problems. MMLU seeks to emulate the multifaceted way in which human knowledge and problem-solving skills are assessed, offering a comprehensive gauge of a model's ability to understand and apply information across multiple domains. For evaluation on MMLU, we do not use specific prompts and follow the original test prompts.

#### D.6 BBH

The BIG-Bench Hard (BBH) Benchmark [37] is a specialized evaluation framework tailored to rigorously test the capabilities of LLMs. This benchmark targets a selection of tasks that have historically proven challenging for LLMs, focusing on areas where models typically do not exceed average human performance. The BBH Benchmark aims to push the boundaries of what LLMs can achieve by emphasizing complex reasoning, deep understanding, and nuanced interpretation, setting a high bar for model development and performance evaluation. For evaluation on BBH, we do not use specific prompts and follow the original test prompts.

#### D.7 GSM8K

The GSM8K (Grade School Math 8,000) benchmark [8] serves as a rigorous evaluation framework for testing the mathematical problem-solving prowess of LLMs. This benchmark comprises a dataset of 8,500 diverse and high-quality math word problems at the grade school level, designed to challenge

#### **Prompt** Question: You are an expert Python programmer, and here is your task: { few shot instruction } **Code Review Data Generation** Your code should pass these tests: { few shot test case } You are asked to act as a professional code reviewer and your task is to Your code should start with a [BEGIN] tag and end professionally and accurately review the given content and assign a with a [DONE] tag. score. The involved programming languages include but are not limited to Python, C, C++, Java, JavaScript, HTML, Haskell, SQL, C#, and PHP. { few\_shot\_response } Question Please adhere to the following review requirements: You are an expert Python programmer, and here is Correct: No syntax and logic errors. The implementations should vour task: follow the given function names. { few\_shot\_instruction } - Clarity: Variables should have meaningful names. The arguments and Your code should pass these tests: return values of functions should have type annotations. { few shot test case } Your code should start with a [BEGIN] tag and end with a [DONE] tag. 1. Please evaluate and score the code from the aspects of 'correct' and Answer: 'clarity', and adhere to the following output format: { few\_shot\_response } [Correct] <your score (ranges from 0 to 10)>. <your review> Question: You are an expert Python programmer, and here is [Clarity] vour task: <your score (ranges from 0 to 10)>. <your review> { few shot instruction } [Suggestions] <your additional suggestions for further improvement> Your code should pass these tests: [Refined Code] { few shot test case } <The refined code according to your suggestions (DO NOT modify the</p> Your code should start with a [BEGIN] tag and end function declarations appearing in the code)> with a [DONE] tag. 2. If there is no code in the given content, please answer with [N/A]. Answer: 3. DO NOT respond with content that is outside of the specified output { few\_shot\_response } format. Question: You are an expert Python programmer, and here is Given Content: your task: {{ code from multi-source data}} { few\_shot\_instruction } Your code should pass these tests: { few shot test case } Your code should start with a [BEGIN] tag and end code review data. with a [DONE] tag.

Figure A3: Detailed prompt designed for generating

Figure A2: Three-shot prompt used to evaluate on MBPP and MBPP+.

LLMs with tasks necessitating advanced, multi-step reasoning abilities. GSM8K's primary aim is to gauge how well these models can parse, understand, and solve math problems, thereby offering a comprehensive measure of their capacity for logical reasoning and mathematical computation. By incorporating such a specialized benchmark, researchers can better understand the extent to which LLMs can mimic human-like reasoning in solving complex mathematical scenarios. For evaluation on GSM8K, we do not use specific prompts and follow the original test prompts.

#### $\mathbf{E}$ AlchemistCoder Dataset Details

#### E.1 AlchemistPrompt

We provide two samples of *AlchemistPrompts* in Fig. A4 and Fig. A5.

#### E.2 Code comprehension task data

For instruction evolution task data, we provide two samples in Fig. A6 and Fig. A7. For data filtering task data, we provide two samples in Fig. A8 and Fig. A9. For code review task data, we design prompt as illustrated in Fig. A3 to obtain high-quality code review task data and we provide two samples in Fig. A10 and Fig. A11.

Design a function that finds the greatest common divisor (GCD) of two given numbers: 10, 20.

#### Response

Sure, here is a Python function that uses the Euclidean algorithm to find the GCD of two numbers:

```
def gcd(a, b):
    while b != 0:
        a, b = b, a % b
    return abs(a)
print(gcd(10, 20)) # Output: 10
```

This function keeps replacing `a` with `b` and `b` with `a % b` (the remainder of `a / b`) until `b` is `0`, at which point `a` is the greatest common divisor. So, the GCD of 10 and 20 would be 10.

You can call the above function with any two numbers you want to find the GCD of.

#### AlchemistPrompt-customized Instruction

Please provide a Python code example for the following task including the expected output after the code execution.

Design a function that finds the greatest common divisor (GCD) of two given numbers: 10, 20.

Figure A4: Example #1 of AlchemistPrompts.

### Instruction

Compare two strings and output true if they are an anagram. The input strings can contain both lowercase and uppercase letters.

```
Response

def is_anagram(string1, string2):
    string1 = string1.lower()
    string2 = string2.lower()
    string1 = string1.replace(" ", "")
    string2 = string2.replace(" ", "")

list1 = list(string1)
    list2 = list(string2)
    list1.sort()

sorted_string1 = ''.join(list1)
    sorted_string2 = ''.join(list2)

# Compare the sorted strings
    if sorted_string1 == sorted_string2:
        return True
    else:
        return False
```

### **AlchemistPrompt-customized Instruction**

Write a Python function to check if two input strings are anagrams of each other, considering both lower and uppercase letters. An anagram is a word or phrase formed by rearranging the letters of a different word or phrase.

Compare two strings and output true if they are an anagram. The input strings can contain both lowercase and uppercase letters.

Figure A5: Example #2 of *AlchemistPrompts*.

Please increase the difficulty of the given programming test question a bit. You can increase the difficulty using, but not limited to, the following methods: If the original problem can be solved with only a few logical steps, please add more reasoning steps.

#### **Given Prompt:**

Construct an SQL query to add a new column called "Gender" to the table "Employees" with values "Male" and "Female", but also make sure that the values for the "Gender" column are randomly assigned for each employee.

### Response

Construct an SQL query to add a new column called "Gender" to the table "Employees" with values "Male" and "Female", but also make sure that the values for the "Gender" column are randomly assigned for each employee. Additionally, ensure that the ratio of male to female employees is approximately 1:1.

Figure A6: Example #1 of instruction evolution task data.

### Instruction

Please increase the difficulty of the given programming test question a bit. You can increase the difficulty using, but not limited to, the following methods: If the original problem can be solved with only a few logical steps, please add more reasoning steps.

#### **Given Prompt:**

Iterate over a list and count the number of occurrences of each item. The list may contain duplicates and non-integer elements. Return a dictionary with the count of each item. The input list can have a maximum length of 1000.

### Response

Iterate over a list and count the number of occurrences of each item. The list may contain duplicates and non-integer elements. However, now you need to also handle nested lists and dictionaries within the main list. You should recursively iterate through the nested data structures and count the occurrences of each item. Return a dictionary with the count of each item. Additionally, consider optimizing the code for performance, as the input list can have a maximum length of 10,000.

Figure A7: Example #2 of instruction evolution task data.

Below is a code task and its corresponding solution. Please utilize your understanding of code to carefully review this solution.

#### Task:

Before we proceed, let's briefly talk about Python list indexing. Python uses zero-based indexing, which means the first element of a list is at index 0. The list 'a' here is a mutable sequence of integers, and we are going to modify it using a for loop.

Consider a list `a = [1,3,2,2,3,4]`. What would be the output of the following code?

```
a = [1,3,2,2,3,4]
for i in range(len(a)):
    a[i] = a[i -1]
```

#### Solution:

The correct output of the given code would be: [3, 1, 3, 2, 2, 3]

The above solution is considered to be of \*low quality\*. Choose from the following four options what category this solution belongs to:

- a. The solution is too short (less than 20 words) and does not contain code.
- b. There are code compilation errors in the solution.
- c. The clarity of the code in the solution is too poor.
- d. The solution contains multiple sections of code and is not organized into modularized functions.

Your choice (answer only the choice without the reason):

## Response

a. The solution is too short (less than 20 words) and does not contain code.

Figure A8: Example #1 of data filtering task data.

Below is a code task and its corresponding solution. Please utilize your understanding of code to carefully review this solution.

#### Task:

Write a function that takes as input a tuple of numbers  $(t_1,...,t_{N+1})$  and returns a tuple of length N where the i-th element of the tuple is equal to  $t_i * t_{i+1}$ . The function should also handle negative numbers and zeros, and return an error message if the input is not a tuple.

#### Solution:

Here is a function implementation in Python:

```
def tuple_product(input_tuple):
    if not isinstance(input_tuple, tuple):
        return "Error: Input is not a tuple"
    return tuple(input_tuple[i] * input_tuple[i + 1] for i in
    range(len(input_tuple) - 1))

print(tuple_product((1, 2, 3, 4, 5))
# Outputs: (2, 6, 12, 20)

print(tuple_product((-1, 2, -3, 4, -5)))
# Outputs: (-2, -6, -12, -20)
```

The above solution is considered to be of \*low quality\*. Choose from the following four options what category this solution belongs to:

- a. The solution is too short (less than 20 words) and does not contain code.
- b. There are code compilation errors in the solution.
- c. The clarity of the code in the solution is too poor.
- d. The solution contains multiple sections of code and is not organized into modularized functions.

Your choice (answer only the choice without the reason):

## Response

b. There are code compilation errors in the solution.

Figure A9: Example #2 of data filtering task data.

The prompt for generating data is omitted.

#### **Given Content:**

You can use the 'generate\_json' function to get JSON string:

```
import json
def process_value(value):
    if isinstance(value, str):
       return value.upper()
    elif isinstance(value, int):
       return value * 2
    elif isinstance(value, list):
        return [process_value(element) for element in value]
    elif isinstance(value, dict):
       return {key.upper(): process_value(val) for key, val in
value.items()}
    else:
        return value
def generate_json(dictionary):
    modified_dictionary = process_value(dictionary)
    json_string = json.dumps(modified_dictionary)
    return json_string
```

## Response

#### [Correct]

9. The code is correct. It correctly processes the values according to the specified rules and returns the expected JSON string.

#### [Clarity]

8. The code is clear and easy to understand. The function names are descriptive and the code follows a logical flow.

#### [Suggestions]

- It would be helpful to include type annotations for the function arguments and return values. This would make the code more clear and easier to understand.

### [Refined Code]

```
import ison
from typing import Any, Dict, List, Union
def process_value(value: Union[str, int, List[Any], Dict[str, Any]]) ->
Union[str, int, List[Any], Dict[str, Any]]:
    if isinstance(value, str):
       return value.upper()
   elif isinstance(value, int):
       return value * 2
    elif isinstance(value, list):
        return [process_value(element) for element in value]
    elif isinstance(value, dict):
       return {key.upper(): process_value(val) for key, val in
value.items()}
   else:
        return value
def generate_json(dictionary: Dict[str, Any]) -> str:
    modified_dictionary = process_value(dictionary)
    json_string = json.dumps(modified_dictionary)
    return json_string
```

Figure A10: Example #1 of code review task data. For clarity, the prompt for generating data is omitted.

The prompt for generating data is omitted.

#### **Given Content:**

The error in the code is an incorrect indentation when printing the indentation spaces. The number of spaces printed should be based on the line number, but the code mistakenly indents by a fixed number of spaces. This leads to misalignment and missing characters in some lines. Additionally, there are missing asterisks and periods in the inner loop, which causes the alternating pattern to be incorrect. By fixing the indentation and adding the missing characters, the tower of stars will be displayed correctly.

### Response

#### [Correct]

3. The code has syntax and there are logic errors that cause the tower of stars to be displayed incorrectly.

#### [Clarity]

8. The code uses meaningful variable names and is easy to understand.

### [Suggestions]

- The code could benefit from adding type annotations to the function and its arguments.
- The logic errors could be fixed by adjusting the indentation and adding the missing characters in the inner loop.

### [Refined Code]

```
def print_star_tower() -> None:
    for i in range(1, 11):
        print(' ' * i, end='')
        for j in range(1, i*3):
            if j % 2 == 0:
                 print('.', end='')
        else:
            print('*', end='')
        print()
```

In the refined code, the indentation has been fixed and the missing characters have been added. Additionally, type annotations have been added to the function and its arguments to improve clarity.

Figure A11: Example #2 of code review task data. For clarity, the prompt for generating data is omitted.

### **NeurIPS Paper Checklist**

#### 1. Claims

Question: Do the main claims made in the abstract and introduction accurately reflect the paper's contributions and scope?

Answer: [Yes]

Justification: The abstract and introduction clearly outline the primary contributions and scope of the paper.

#### Guidelines:

- The answer NA means that the abstract and introduction do not include the claims made in the paper.
- The abstract and/or introduction should clearly state the claims made, including the contributions made in the paper and important assumptions and limitations. A No or NA answer to this question will not be perceived well by the reviewers.
- The claims made should match theoretical and experimental results, and reflect how much the results can be expected to generalize to other settings.
- It is fine to include aspirational goals as motivation as long as it is clear that these goals are not attained by the paper.

#### 2. Limitations

Question: Does the paper discuss the limitations of the work performed by the authors?

Answer: [Yes]

Justification: We have discussed the limitations of our work in Appendix §A.

#### Guidelines:

- The answer NA means that the paper has no limitation while the answer No means that the paper has limitations, but those are not discussed in the paper.
- The authors are encouraged to create a separate "Limitations" section in their paper.
- The paper should point out any strong assumptions and how robust the results are to violations of these assumptions (e.g., independence assumptions, noiseless settings, model well-specification, asymptotic approximations only holding locally). The authors should reflect on how these assumptions might be violated in practice and what the implications would be.
- The authors should reflect on the scope of the claims made, e.g., if the approach was only tested on a few datasets or with a few runs. In general, empirical results often depend on implicit assumptions, which should be articulated.
- The authors should reflect on the factors that influence the performance of the approach. For example, a facial recognition algorithm may perform poorly when image resolution is low or images are taken in low lighting. Or a speech-to-text system might not be used reliably to provide closed captions for online lectures because it fails to handle technical jargon.
- The authors should discuss the computational efficiency of the proposed algorithms and how they scale with dataset size.
- If applicable, the authors should discuss possible limitations of their approach to address problems of privacy and fairness.
- While the authors might fear that complete honesty about limitations might be used by reviewers as grounds for rejection, a worse outcome might be that reviewers discover limitations that aren't acknowledged in the paper. The authors should use their best judgment and recognize that individual actions in favor of transparency play an important role in developing norms that preserve the integrity of the community. Reviewers will be specifically instructed to not penalize honesty concerning limitations.

### 3. Theory Assumptions and Proofs

Question: For each theoretical result, does the paper provide the full set of assumptions and a complete (and correct) proof?

Answer: [NA]

Justification: Our work focuses on experimental research to advance the boundaries of code intelligence and does not include theoretical results.

#### Guidelines:

- The answer NA means that the paper does not include theoretical results.
- All the theorems, formulas, and proofs in the paper should be numbered and crossreferenced.
- All assumptions should be clearly stated or referenced in the statement of any theorems.
- The proofs can either appear in the main paper or the supplemental material, but if they appear in the supplemental material, the authors are encouraged to provide a short proof sketch to provide intuition.
- Inversely, any informal proof provided in the core of the paper should be complemented by formal proofs provided in appendix or supplemental material.
- Theorems and Lemmas that the proof relies upon should be properly referenced.

### 4. Experimental Result Reproducibility

Question: Does the paper fully disclose all the information needed to reproduce the main experimental results of the paper to the extent that it affects the main claims and/or conclusions of the paper (regardless of whether the code and data are provided or not)?

Answer: [Yes]

Justification: We have fully disclosed the datasets, models, and experimental procedures used in detail. Benchmarks and implementation details can be found in Sec. 3.1 and Appendix §D. More details of our *AlchemistCoder* fine-tuning data are provided in Appendix §E.

#### Guidelines:

- The answer NA means that the paper does not include experiments.
- If the paper includes experiments, a No answer to this question will not be perceived well by the reviewers: Making the paper reproducible is important, regardless of whether the code and data are provided or not.
- If the contribution is a dataset and/or model, the authors should describe the steps taken to make their results reproducible or verifiable.
- Depending on the contribution, reproducibility can be accomplished in various ways. For example, if the contribution is a novel architecture, describing the architecture fully might suffice, or if the contribution is a specific model and empirical evaluation, it may be necessary to either make it possible for others to replicate the model with the same dataset, or provide access to the model. In general, releasing code and data is often one good way to accomplish this, but reproducibility can also be provided via detailed instructions for how to replicate the results, access to a hosted model (e.g., in the case of a large language model), releasing of a model checkpoint, or other means that are appropriate to the research performed.
- While NeurIPS does not require releasing code, the conference does require all submissions to provide some reasonable avenue for reproducibility, which may depend on the nature of the contribution. For example
  - (a) If the contribution is primarily a new algorithm, the paper should make it clear how to reproduce that algorithm.
  - (b) If the contribution is primarily a new model architecture, the paper should describe the architecture clearly and fully.
  - (c) If the contribution is a new model (e.g., a large language model), then there should either be a way to access this model for reproducing the results or a way to reproduce the model (e.g., with an open-source dataset or instructions for how to construct the dataset).
  - (d) We recognize that reproducibility may be tricky in some cases, in which case authors are welcome to describe the particular way they provide for reproducibility. In the case of closed-source models, it may be that access to the model is limited in some way (e.g., to registered users), but it should be possible for other researchers to have some path to reproducing or verifying the results.

### 5. Open access to data and code

Question: Does the paper provide open access to the data and code, with sufficient instructions to faithfully reproduce the main experimental results, as described in supplemental material?

Answer: [Yes]

Justification: We have provided code with sufficient instructions in our supplemental material. We have released our code, data, and *AlchemistCoder* series models at https://internlm.github.io/AlchemistCoder.

#### Guidelines:

- The answer NA means that paper does not include experiments requiring code.
- Please see the NeurIPS code and data submission guidelines (https://nips.cc/public/guides/CodeSubmissionPolicy) for more details.
- While we encourage the release of code and data, we understand that this might not be possible, so "No" is an acceptable answer. Papers cannot be rejected simply for not including code, unless this is central to the contribution (e.g., for a new open-source benchmark).
- The instructions should contain the exact command and environment needed to run to reproduce the results. See the NeurIPS code and data submission guidelines (https://nips.cc/public/guides/CodeSubmissionPolicy) for more details.
- The authors should provide instructions on data access and preparation, including how
  to access the raw data, preprocessed data, intermediate data, and generated data, etc.
- The authors should provide scripts to reproduce all experimental results for the new proposed method and baselines. If only a subset of experiments are reproducible, they should state which ones are omitted from the script and why.
- At submission time, to preserve anonymity, the authors should release anonymized versions (if applicable).
- Providing as much information as possible in supplemental material (appended to the paper) is recommended, but including URLs to data and code is permitted.

### 6. Experimental Setting/Details

Question: Does the paper specify all the training and test details (e.g., data splits, hyper-parameters, how they were chosen, type of optimizer, etc.) necessary to understand the results?

Answer: [Yes]

Justification: We have specified all the training and test details. Benchmarks and implementation details can be found in Sec. 3.1 and Appendix §D. More details of our *AlchemistCoder* fine-tuning data are provided in Appendix §E.

#### Guidelines:

- The answer NA means that the paper does not include experiments.
- The experimental setting should be presented in the core of the paper to a level of detail that is necessary to appreciate the results and make sense of them.
- The full details can be provided either with the code, in appendix, or as supplemental
  material.

#### 7. Experiment Statistical Significance

Question: Does the paper report error bars suitably and correctly defined or other appropriate information about the statistical significance of the experiments?

Answer: [Yes]

Justification: The paper provides extensive information about the statistical significance of our experiments. The factors of variability are discussed, including the impact of different data sources and the harmonization process using *AlchemistPrompts*.

#### Guidelines:

- The answer NA means that the paper does not include experiments.
- The authors should answer "Yes" if the results are accompanied by error bars, confidence intervals, or statistical significance tests, at least for the experiments that support the main claims of the paper.

- The factors of variability that the error bars are capturing should be clearly stated (for example, train/test split, initialization, random drawing of some parameter, or overall run with given experimental conditions).
- The method for calculating the error bars should be explained (closed form formula, call to a library function, bootstrap, etc.)
- The assumptions made should be given (e.g., Normally distributed errors).
- It should be clear whether the error bar is the standard deviation or the standard error
  of the mean.
- It is OK to report 1-sigma error bars, but one should state it. The authors should preferably report a 2-sigma error bar than state that they have a 96% CI, if the hypothesis of Normality of errors is not verified.
- For asymmetric distributions, the authors should be careful not to show in tables or figures symmetric error bars that would yield results that are out of range (e.g. negative error rates).
- If error bars are reported in tables or plots, The authors should explain in the text how they were calculated and reference the corresponding figures or tables in the text.

#### 8. Experiments Compute Resources

Question: For each experiment, does the paper provide sufficient information on the computer resources (type of compute workers, memory, time of execution) needed to reproduce the experiments?

Answer: [Yes]

Justification: The experiments compute resources have been discussed in Sec. 3.1.

#### Guidelines:

- The answer NA means that the paper does not include experiments.
- The paper should indicate the type of compute workers CPU or GPU, internal cluster, or cloud provider, including relevant memory and storage.
- The paper should provide the amount of compute required for each of the individual experimental runs as well as estimate the total compute.
- The paper should disclose whether the full research project required more compute than the experiments reported in the paper (e.g., preliminary or failed experiments that didn't make it into the paper).

#### 9. Code Of Ethics

Question: Does the research conducted in the paper conform, in every respect, with the NeurIPS Code of Ethics https://neurips.cc/public/EthicsGuidelines?

Answer: [Yes]

Justification: We fully follow the ethics guidelines of NeurIPS and the ethical considerations have been discussed in Appendix §B.

### Guidelines:

- The answer NA means that the authors have not reviewed the NeurIPS Code of Ethics.
- If the authors answer No, they should explain the special circumstances that require a deviation from the Code of Ethics.
- The authors should make sure to preserve anonymity (e.g., if there is a special consideration due to laws or regulations in their jurisdiction).

### 10. Broader Impacts

Question: Does the paper discuss both potential positive societal impacts and negative societal impacts of the work performed?

Answer: [Yes]

Justification: The paper discuss both potential positive societal impacts and negative societal impacts of the work performed in Appendix §B.

### Guidelines:

• The answer NA means that there is no societal impact of the work performed.

- If the authors answer NA or No, they should explain why their work has no societal impact or why the paper does not address societal impact.
- Examples of negative societal impacts include potential malicious or unintended uses (e.g., disinformation, generating fake profiles, surveillance), fairness considerations (e.g., deployment of technologies that could make decisions that unfairly impact specific groups), privacy considerations, and security considerations.
- The conference expects that many papers will be foundational research and not tied to particular applications, let alone deployments. However, if there is a direct path to any negative applications, the authors should point it out. For example, it is legitimate to point out that an improvement in the quality of generative models could be used to generate deepfakes for disinformation. On the other hand, it is not needed to point out that a generic algorithm for optimizing neural networks could enable people to train models that generate Deepfakes faster.
- The authors should consider possible harms that could arise when the technology is being used as intended and functioning correctly, harms that could arise when the technology is being used as intended but gives incorrect results, and harms following from (intentional or unintentional) misuse of the technology.
- If there are negative societal impacts, the authors could also discuss possible mitigation strategies (e.g., gated release of models, providing defenses in addition to attacks, mechanisms for monitoring misuse, mechanisms to monitor how a system learns from feedback over time, improving the efficiency and accessibility of ML).

#### 11. Safeguards

Question: Does the paper describe safeguards that have been put in place for responsible release of data or models that have a high risk for misuse (e.g., pretrained language models, image generators, or scraped datasets)?

Answer: [Yes]

Justification: The safeguards have been discussed in Appendix §B.

#### Guidelines:

- The answer NA means that the paper poses no such risks.
- Released models that have a high risk for misuse or dual-use should be released with necessary safeguards to allow for controlled use of the model, for example by requiring that users adhere to usage guidelines or restrictions to access the model or implementing safety filters.
- Datasets that have been scraped from the Internet could pose safety risks. The authors should describe how they avoided releasing unsafe images.
- We recognize that providing effective safeguards is challenging, and many papers do not require this, but we encourage authors to take this into account and make a best faith effort.

#### 12. Licenses for existing assets

Question: Are the creators or original owners of assets (e.g., code, data, models), used in the paper, properly credited and are the license and terms of use explicitly mentioned and properly respected?

Answer: [Yes]

Justification: We use publicly available datasets, benchmarks, and models for training and evaluation, free from any possible harm toward individuals or groups.

#### Guidelines:

- The answer NA means that the paper does not use existing assets.
- The authors should cite the original paper that produced the code package or dataset.
- The authors should state which version of the asset is used and, if possible, include a URL.
- The name of the license (e.g., CC-BY 4.0) should be included for each asset.
- For scraped data from a particular source (e.g., website), the copyright and terms of service of that source should be provided.

- If assets are released, the license, copyright information, and terms of use in the
  package should be provided. For popular datasets, paperswithcode.com/datasets
  has curated licenses for some datasets. Their licensing guide can help determine the
  license of a dataset.
- For existing datasets that are re-packaged, both the original license and the license of the derived asset (if it has changed) should be provided.
- If this information is not available online, the authors are encouraged to reach out to the asset's creators.

#### 13. New Assets

Question: Are new assets introduced in the paper well documented and is the documentation provided alongside the assets?

Answer: [Yes]

Justification: The paper introduces new models that are well-documented. Documentation includes details about the dataset, code, and model, such as training procedures, licenses, limitations, and consent from data sources. We have released our code, data, and *Alchemist-Coder* series models at https://internlm.github.io/AlchemistCoder.

#### Guidelines:

- The answer NA means that the paper does not release new assets.
- Researchers should communicate the details of the dataset/code/model as part of their submissions via structured templates. This includes details about training, license, limitations, etc.
- The paper should discuss whether and how consent was obtained from people whose asset is used.
- At submission time, remember to anonymize your assets (if applicable). You can either create an anonymized URL or include an anonymized zip file.

### 14. Crowdsourcing and Research with Human Subjects

Question: For crowdsourcing experiments and research with human subjects, does the paper include the full text of instructions given to participants and screenshots, if applicable, as well as details about compensation (if any)?

Answer: [NA]

Justification: The paper does not involve crowdsourcing nor research with human subjects. Guidelines:

- The answer NA means that the paper does not involve crowdsourcing nor research with human subjects.
- Including this information in the supplemental material is fine, but if the main contribution of the paper involves human subjects, then as much detail as possible should be included in the main paper.
- According to the NeurIPS Code of Ethics, workers involved in data collection, curation, or other labor should be paid at least the minimum wage in the country of the data collector.

# 15. Institutional Review Board (IRB) Approvals or Equivalent for Research with Human Subjects

Question: Does the paper describe potential risks incurred by study participants, whether such risks were disclosed to the subjects, and whether Institutional Review Board (IRB) approvals (or an equivalent approval/review based on the requirements of your country or institution) were obtained?

Answer: [NA]

Justification: The paper does not involve crowdsourcing nor research with human subjects. Guidelines:

 The answer NA means that the paper does not involve crowdsourcing nor research with human subjects.

- Depending on the country in which research is conducted, IRB approval (or equivalent) may be required for any human subjects research. If you obtained IRB approval, you should clearly state this in the paper.
- We recognize that the procedures for this may vary significantly between institutions and locations, and we expect authors to adhere to the NeurIPS Code of Ethics and the guidelines for their institution.
- For initial submissions, do not include any information that would break anonymity (if applicable), such as the institution conducting the review.