

LocalFormer: Mitigating Over-Globalising in Transformers on Graphs with Localised Training

Anonymous authors

Paper under double-blind review

Abstract

As Transformers become more popular for graph machine learning, a significant issue has recently been observed. Their global attention mechanisms tend to overemphasize distant vertices, leading to the phenomenon of “over-globalising.” This phenomenon often results in the dilution of essential local information, particularly in graphs where local neighbourhoods carry significant predictive power. Existing methods often struggle with rigidity in their local processing, where tightly coupled operations limit flexibility and adaptability in diverse graph structures. Additionally, these methods can overlook critical structural nuances, resulting in an incomplete integration of local and global contexts. This paper addresses these issues by proposing LocalFormer, a novel framework, to effectively localise a transformer model by integrating a distinct local module and a complementary module that integrates global information. The local module focuses on capturing and preserving fine-grained, neighbourhood-specific patterns, ensuring that the model maintains sensitivity to critical local structures. In contrast, the complementary module dynamically integrates broader context without overshadowing the localised information, offering a balanced approach to feature aggregation across different scales of the graph. Through collaborative and warm-up training strategies, these modules work synergistically to mitigate the adverse effects of over-globalising, leading to improved empirical performance. Our experimental results demonstrate the effectiveness of LocalFormer compared to state-of-the-art baselines on vertex-classification tasks.

1 Introduction

Graph representation learning Hamilton (2020) enables the extraction of meaningful patterns and relationships from graph-structured data, which is prevalent in many real-world applications such as social networks, biological networks, and transportation systems. Graph Neural Networks (GNNs) Kipf and Welling (2017); Veličković et al. (2018); Hamilton et al. (2017); Xu et al. (2019) effectively extract information from graph data Wu et al. (2022a); Ma and Tang (2020) but struggle with over-smoothing Li et al. (2018) and over-squashing Alon and Yahav (2021), limiting their receptive fields. In contrast, Transformers Vaswani et al. (2017), with their global attention mechanism, offer a promising solution by naturally considering all vertex pairs and adaptively learning interaction relationships from graph data Müller et al. (2024).

The remarkable success of transformers on graphs in graph-level tasks (e.g., molecular property prediction) Kreuzer et al. (2021); Ying et al. (2021); Rampasek et al. (2022a); Wu et al. (2023a) is mainly attributed to their global attention mechanism, which offers enhanced global perception. However, efforts to apply this mechanism to vertex-level tasks have recently revealed the issue of over-globalising Xing et al. (2024), where the attention mechanism disproportionately focuses on higher-order nodes, neglecting more informative lower-order nodes (i.e., local neighbourhoods). Empirical and theoretical analyses indicate that an excessively expanded receptive field can diminish the effectiveness of the global attention mechanism, suggesting the need for a more balanced approach to optimise transformer performance on graphs.

Identifying the weakness of the global attention mechanism of transformers on graphs naturally raises the question of how to improve it to prevent over-globalising while still extracting valuable information from

high-order nodes. Integrating a local module, such as GNNs, can alleviate this issue ZHANG et al. (2022); Kong et al. (2023); Liu et al. (2023); Chen et al. (2022); Wu et al. (2021), but the differing properties of local smoothing in GNNs and over-globalising in Graph Transformers complicate the influence on vertex representations. Additionally, the common practice of fusing local and global information through linear combination is inadequate and leads to incorrect predictions Xing et al. (2024), even when either local or global information alone could have been accurate.

To effectively mitigate the over-globalising problem in graph transformers, a balanced approach is crucial: one that integrates a focused local module with a complementary module that focuses on global information *trained and optimised collaboratively*. This collaborative training allows for the preservation of fine-grained, neighborhood-specific details while simultaneously capturing broader patterns. CoBFormer Xing et al. (2024) adopts this strategy by employing a graph convolutional network (GCN) alongside intra- and inter-cluster transformers to manage local and global information.

Despite these innovations, existing methods face notable limitations. Specifically, the coupled nature of the GCN-based local module restricts flexibility, preventing adaptation to diverse graph structures and limiting the ability to skip irrelevant local information (e.g., less informative one-hop neighbours on heterophilic tasks). To overcome these limitations and address the over-globalising problem, we present the following contributions:

- We introduce LocalFormer, a novel training framework designed to localise a transformer on graphs, and demonstrate that the only existing method is a specific instance of LocalFormer.
- To address the over-globalising issue in transformers on graphs, we explore novel training strategies of LocalFormer, featuring ideas such as collaborative and warm-up training strategies.
- We conduct extensive experimentation on vertex classification datasets to demonstrate the effectiveness of LocalFormer in mitigating over-globalising compared to state-of-the-art baselines.

2 Related Work

Graph Neural Networks (GNNs) Wu et al. (2022a) are designed to compute vertex representations by recursively aggregating and combining information from neighbouring vertices through a message-passing framework Gilmer et al. (2017). Prominent examples of GNNs include Graph Convolutional Network (GCN) Kipf and Welling (2017), Graph Attention Networks (GAT) Veličković et al. (2018), Graph Sample and Aggregate (GraphSAGE) Hamilton et al. (2017), and Graph Isomorphism Network (GIN) Xu et al. (2019). The issues of over-smoothing Li et al. (2018) and over-squashing Alon and Yahav (2021) hinder GNNs from effectively stacking multiple layers, thereby limiting their ability to capture information from distant vertices. Furthermore, the initial designs of GNNs were based on the homophily assumption Zhu et al. (2020), which posits that connected vertices belong to the same type. Although many GNNs have been designed to handle heterophilic graphs including the most recent methods Wang et al. (2024a); Liang et al. (2024); Wang et al. (2024b); Yu et al. (2024), they continue to encounter challenges such as over-smoothing Park et al. (2024), restricting their potential.

Transformers Vaswani et al. (2017) utilise global attention mechanisms, effectively constructing fully connected computation graphs with adjustable and learnable edge weights. Extensive research Kreuzer et al. (2021); Ying et al. (2021); Rampasek et al. (2022a) has achieved remarkable success in graph-level tasks, primarily due to their global awareness capability, which is crucial for these tasks. Building on the achievements in graph-level tasks, researchers are exploring how to integrate global attention mechanisms into vertex-level tasks especially on large-scale datasets Wu et al. (2023a; 2022b); Kong et al. (2023); Liu et al. (2023); Chen et al. (2022); Wu et al. (2021). Despite the potential benefits, over-globalising in transformers on graphs can lead to the loss of important local details. Effective strategies are needed to maintain a balance between global and local information Xing et al. (2024). This research precisely focuses on exploring effective approaches, striving to achieve an optimal balance between global and local information.

3 Problem: Over-Globalising of Transformers in Graphs

3.1 Notations

We are given an input graph denoted as $\mathcal{G} = (\mathcal{V}, \mathcal{E})$, where the set of vertices \mathcal{V} contains n nodes and the set of edges \mathcal{E} contains m edges. The edges of the graph are encoded by an adjacency matrix $\mathbf{A} = [A_{uv}] \in \{0, 1\}^{n \times n}$, where $A_{uv} = 1$ if there exists an edge from vertex u to v , and 0 otherwise. We use d_v to denote the degree of each vertex $v \in \mathcal{V}$, so $d_v = \sum_{u \in \mathcal{V}} A_{vu}$. Often independent of the structural information in the edges of \mathcal{E} , we are also given input vertex features encoded in the matrix $\mathbf{X} = [\mathbf{x}_v] \in \mathbb{R}^{n \times d}$, where \mathbf{x}_v is a d dimensional feature vector of vertex u .

Let the number of output features for a general task be c . In the vertex classification task, vertices are labelled from a label set denoted as \mathcal{Y} . Vertex labels are represented with a label matrix $\mathbf{Y} = [\mathbf{y}_u] \in \mathbb{R}^{n \times c}$, where \mathbf{y}_v is the one-hot label of vertex v . Let the c classes or labels be $1, \dots, c$. We denote matrices with bold uppercase letters and vectors with bold lowercase letters.

Transformers on graphs allow each vertex in a graph to attend to all other vertices through their global self-attention mechanism as follows:

$$\begin{aligned} \text{Attn}(\mathbf{H}) &= \text{Softmax} \left(\frac{\mathbf{Q}\mathbf{K}^T}{\sqrt{h}} \right) \mathbf{V}, \\ \mathbf{Q} &= \mathbf{H}\mathbf{W}_Q, \mathbf{K} = \mathbf{H}\mathbf{W}_K, \mathbf{V} = \mathbf{H}\mathbf{W}_V, \end{aligned} \quad (1)$$

where $\mathbf{H} \in \mathbb{R}^{n \times h}$ denotes the hidden representation matrix and h is the hidden representation dimension. $\mathbf{W}_Q, \mathbf{W}_K, \mathbf{W}_V \in \mathbb{R}^{h \times h}$ are trainable query, key, and value weight matrices of linear projection layers. The attention score matrix is $\hat{\mathbf{A}} = \text{Softmax} \left(\frac{\mathbf{Q}\mathbf{K}^T}{\sqrt{h}} \right) \in [0, 1]^{n \times n}$, containing the attention scores of all vertex pairs. Let α_{uv} be the element of $\hat{\mathbf{A}}$ representing the attention score between vertex u and v . Transformers on graphs update vertex representations globally by multiplying the attention score matrix $\hat{\mathbf{A}}$ with the vertex representation matrix \mathbf{V} .

3.2 Graph Property: k-hop Homophily

To demonstrate the over-globalising issue of transformers on graph datasets, we consider two types of graph datasets: heterophilic and homophilic datasets. To measure the homophily level of any type of graph dataset, we adopt the ‘‘adjusted homophily’’ metric of prior work Platonov et al. (2023a;b). It is defined as $\eta = \frac{\eta_{edge} - \sum_{j=1}^c \sum_{v: y_v=j} d_v^2 / (2|\mathcal{E}|)^2}{1 - \sum_{j=1}^c \sum_{v: y_v=j} d_v^2 / (2|\mathcal{E}|)^2}$ where η_{edge} is the edge homophily defined as $\eta_{edge} = \frac{|\{\{u, v\} \in \mathcal{E} : y_u = y_v\}|}{|\mathcal{E}|}$. ‘‘Adjusted’’ homophily is a refined measure that captures the tendency of vertices in a graph to connect with vertices that have the same label, while adjusting for biases such as class imbalances and differences in the number of vertices per class Platonov et al. (2023a;b).

We extend the definition to incorporate vertices in the k -hop neighbourhood. We define $d_{v,k}$ as the number of unique vertices exactly k -hops away from the vertex v in the graph \mathcal{G} and \mathcal{E}_k as the set of all paths connecting two vertices of length k . We propose the k -hop homophily as follows:

$$\eta_k = \frac{\eta_{edge,k} - \sum_{j=1}^c \sum_{v: y_v=j} d_{v,k}^2 / (2|\mathcal{E}_k|)^2}{1 - \sum_{j=1}^c \sum_{v: y_v=j} d_{v,k}^2 / (2|\mathcal{E}_k|)^2}, \quad \eta_{edge,k} = \frac{|\{\{u, v\} \in \mathcal{E}_k : y_u = y_v\}|}{|\mathcal{E}_k|}. \quad (2)$$

Notice that when $k = 1$, we get adjusted homophily, i.e., $\eta_1 = \eta$ and $\eta_{edge,1} = \eta_{edge}$. The proposed metric has the following unique advantages in terms of the interpretation of its value:

- When $\eta_k > 0$, it means that vertices that are k hops away are more likely to share the same label than would be expected by chance.
- $\eta_k = 0$ indicates that there is no specific tendency for vertices at a distance of k to either be similar or dissimilar in terms of their labels.

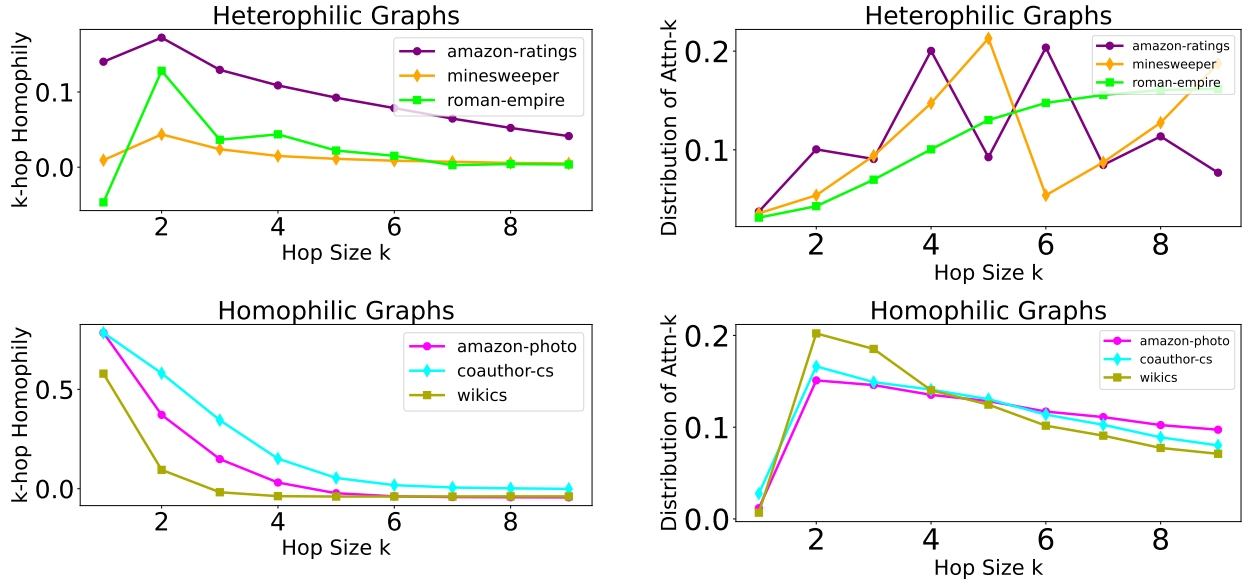
A. k-hop homophily across hop sizes k .B. Attn- k Distribution in NodeFormer vs. k .

Figure 1: (Best seen in colour) Empirical observations to demonstrate the over-globalising issue in heterophilic and homophilic graphs. The figures show k -hop homophily scores (A) and Attn- k (B) of NodeFormer Wu et al. (2022b) for heterophilic (top) and homophilic (bottom) datasets across varying hop sizes k . The plots highlight how homophily decreases with hop sizes, while attention is overly allocated to distant vertices, demonstrating the over-globalising issue. Please see Section 3.2 for details.

- When $\eta_k < 0$, it means that vertices that are k hops away exhibit heterophilous tendencies, meaning that vertices at a distance of k are more likely to have different labels than would be expected in a random graph.

Data-driven Analysis To clarify the nuanced interpretation of the proposed metric, we analyse six graph datasets. These include three heterophilic datasets: amazon-ratings, minesweeper, and roman-empire Platonov et al. (2023a;b). The remaining three are homophilic datasets: amazon-photo, coauthor-cs Shchur et al. (2018), and wikics Mernyei and Cangea (2020). It is important to note that previous research Xing et al. (2024) has examined over-globalising with respect to homophily using values between 0 and 1 with no specific interpretation for the value of 0.5. In contrast, our proposed k -hop homophily metric takes on values between -1 and $+1$ with clear interpretations for positive, zero, and negative values.

Figure 1 shows the proposed k -hop homophily values on the datasets for varying k from 1 to 9. Firstly, across all six datasets, the k -hop homophily score shows a downward trend from $k = 2$ onwards, suggesting that vertices farther away are less likely to share the same label. More importantly, the downward trend levels off at zero, with $\eta_k < 0$ observed only once (in the roman-empire dataset at $k = 1$). This indicates no specific tendency for vertices at a distance of large k to be either similar or dissimilar in terms of their labels.

Interestingly, the k -hop homophily values show a peak at $k = 2$ in heterophilic datasets and at $k = 1$ in homophilic datasets. This suggests that in heterophilic datasets, direct neighbours are more likely to have different labels (heterophily), but second neighbours are more likely to have similar labels (homophily). In homophilic graphs, label similarity is strongest locally. Direct neighbours are highly likely to share the same label, but as we move farther, label similarity drops off.

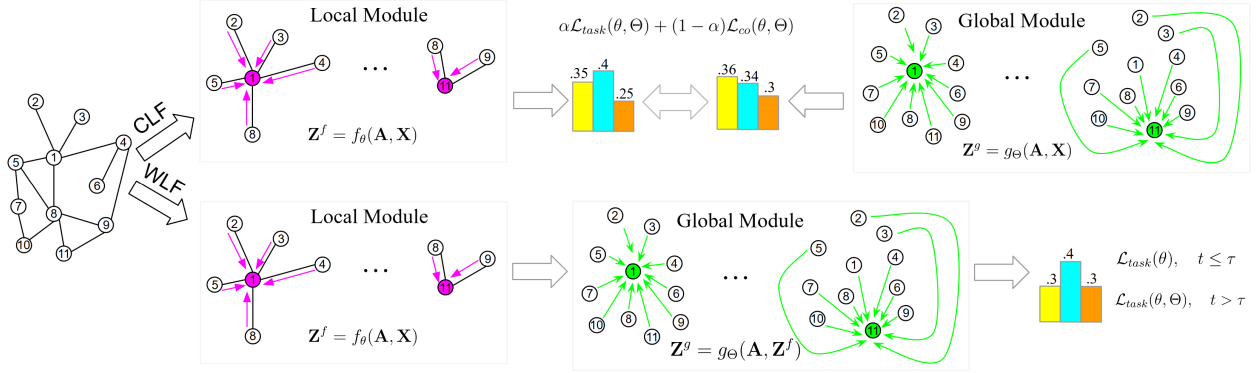


Figure 2: (Best seen in colour) Overview of Collaborative and Warm-up Training Strategies in LocalFormer. In the CollaborativeLocalFormer (CLF) approach, the local and global modules are trained simultaneously, mutually benefiting from each other’s learning through collaborative loss \mathcal{L}_{co} . In the WarmupLocalFormer (WLF) approach, the local module is trained independently for the initial τ epochs, followed by the integration of global information from the global module to refine vertex representations, progressively balancing local and global insights. Please see Section 4 for details.

3.3 Over-Globalising of Transformers on Graphs

In this section, we describe the issue of over-globalising by examining the distribution of attention scores α_{uv} in the matrix $\hat{\mathbf{A}}$ of a well-trained state-of-the-art Transformer on graphs Wu et al. (2022b). We observed that vanilla transformers and most other well-trained transformers on graphs with a global self-attention mechanism followed the same trends observed for NodeFormer Wu et al. (2022b). We adopt the average attention score $\text{Attn-}k$ of prior work Xing et al. (2024), defined as $\text{Attn-}k = \mathbb{E}_{v \in \mathcal{V}} \sum_{u \in \mathcal{N}_{v,k}} \alpha_{vu}$.

Figure 1 shows the visualisation of $\text{Attn-}k$ distributions of the well-trained NodeFormer Wu et al. (2022b) on the heterophilic (top right) and homophilic (bottom right) datasets. A higher $\text{Attn-}k$ value indicates that the model focuses more on the information from the k -th hop. We expect the trends of $\text{Attn-}k$ to be roughly similar to those of k -hop homophily values (shown correspondingly on the left). However, the situation is different than expected, as the observed results do not align with our expectations.

To begin with, the $\text{Attn-}k$ value is lowest at $k = 1$ across all datasets, indicating that there is minimal attention given to the one-hop neighbouring vertices. The observation that $\text{Attn-}k$ is nearly zero in homophilic datasets, rises sharply to a peak at $k = 2$, and then shows a slight decline suggests a tendency towards over-globalising when compared to the related k -hop homophily values. More importantly, on heterophilic datasets, the variation is much more erratic with values of $k = 5$ (minesweeper), and $k = 6$ (amazon ratings and roman-empire) getting very high $\text{Attn-}k$ values, suggesting a much more severe form of over-globalising.

4 LocalFormer: Enabling Localised Training in Global Transformers

Considering the findings from the previous section, tackling the over-globalising issue necessitates a balanced strategy that thoughtfully combines both local and global information, ensuring that distant relationships are not given undue priority.

Two Schemes for Localised Training

The proposed LocalFormer integrates a local module $f_\theta(\mathbf{A}, \mathbf{X})$ (e.g., sparse attention) to address over-globalising in transformers on graphs. Let g_Θ represent the global transformer function parameterised by Θ . Unlike the vanilla transformer, which uses only \mathbf{X} as input, graph transformers with a global self-attention

Table 1: Averaged vertex classification results over 10 runs on heterophilic datasets — Accuracy is reported for roman-empire and amazon-ratings, and ROC AUC is reported for minesweeper, tolokers, and questions. We highlight the **first** and the **second** best results on each dataset.

	roman-empire	amazon-ratings	minesweeper	tolokers	questions
GraphGPS	82.00 \pm 0.61	53.10 \pm 0.42	90.63 \pm 0.67	83.71 \pm 0.48	71.73 \pm 1.47
NAGphormer	74.34 \pm 0.77	51.26 \pm 0.72	84.19 \pm 0.66	78.32 \pm 0.95	68.17 \pm 1.53
Expformer	89.03 \pm 0.37	53.51 \pm 0.46	90.74 \pm 0.53	83.77 \pm 0.78	73.94 \pm 1.06
NodeFormer	64.49 \pm 0.73	43.86 \pm 0.35	86.71 \pm 0.88	78.10 \pm 1.03	74.27 \pm 1.46
DIFformer	79.10 \pm 0.32	47.84 \pm 0.65	90.89 \pm 0.58	83.57 \pm 0.68	72.15 \pm 1.31
GOAT	71.59 \pm 1.25	44.61 \pm 0.50	81.09 \pm 1.02	83.11 \pm 1.04	75.76 \pm 1.66
SGFormer	88.62 \pm 0.50	53.06 \pm 0.29	90.30 \pm 0.28	83.33 \pm 0.68	73.54 \pm 0.65
CobFormer-G	88.27 \pm 0.37	52.79 \pm 0.30	89.97 \pm 0.49	83.00 \pm 0.56	73.23 \pm 0.59
CobFormer-T	88.56 \pm 0.45	53.04 \pm 0.50	90.30 \pm 0.57	83.36 \pm 0.52	73.48 \pm 0.44
CLF (Ours)	91.36 \pm 0.39	53.54 \pm 0.24	96.20 \pm 0.68	84.09 \pm 0.40	77.23 \pm 0.66
WLF (Ours)	91.71 \pm 0.68	54.02 \pm 0.40	96.53 \pm 0.64	84.34 \pm 0.67	77.52 \pm 0.55

mechanism such as NodeFormer Wu et al. (2022b) utilise both the adjacency matrix \mathbf{A} and vertex features \mathbf{X} . We denote this global module as $g_{\Theta}(\mathbf{A}, \mathbf{X})$.

Let the output features of f and g be $\mathbf{Z}^f = [\mathbf{z}_v^f]$ and $\mathbf{Z}^g = [\mathbf{z}_v^g]$. We investigate two training schemes to mitigate the over-globalising of g_{Θ} by incorporating f_{θ} . Since f is a local module, we refer to this process as “localised training”.

Scheme 1: Collaborative Training In this setup, two models are simultaneously trained on the same training data to improve generalisation capabilities Song and Chai (2018). Within the context of graph machine learning, we train the local f and the global g in a way that they can benefit from each other’s learning process. More formally, the collaborative training setup considers two loss functions: a task-specific loss $\mathcal{L}_{task}(\theta, \Theta)$ and a collaborative loss $\mathcal{L}_{co}(\theta, \Theta)$ that is designed to encourage mutual supervision between f and g . Mathematically,

$$\begin{aligned} \mathbf{Z}^f &= f_{\theta}(\mathbf{A}, \mathbf{X}) \in \mathbb{R}^{n \times c}, \quad \mathbf{Z}^g = g_{\Theta}(\mathbf{A}, \mathbf{X}) \in \mathbb{R}^{n \times c}, \\ \theta^*, \Theta^* &= \arg \min_{\theta, \Theta} \alpha \mathcal{L}_{task} + (1 - \alpha) \mathcal{L}_{co}. \end{aligned} \quad (3)$$

where α is a hyperparameter used to balance the contributions of \mathcal{L}_{task} and \mathcal{L}_{co} . We call this training strategy with the local f and the global g , “CollaborativeLocalFormer” (CLF).

Theorem 4.1. *CoBFormer Xing et al. (2024) to mitigate over-globalising is an instance of the proposed CLF.*

Proof. The specific instantiation is obtained by setting f_{θ} to the GCN module Kipf and Welling (2017) and g_{Θ} to the Bi-level Global Attention (BGA) module Xing et al. (2024). In the task of vertex classification, the set of vertices \mathcal{V} is partitioned into labelled vertices and unlabelled vertices, so, $\mathcal{V} = \mathcal{V}_L \cup \mathcal{V}_U$. The task-specific loss, \mathcal{L}_{task} is typically cross-entropy, $\mathcal{L}_{task}(\theta, \Theta) = (\mathbb{E}_{\mathbf{y}_v, v \in \mathcal{V}_L} \log(\mathbf{z}_v^f) + \mathbb{E}_{\mathbf{y}_v, v \in \mathcal{V}_L} \log(\mathbf{z}_v^g))$. The collaborative loss function is designed to encourage mutual supervision between f and g on the unlabelled set \mathcal{V}_U , given by $\mathcal{L}_{co}(\theta, \Theta) = -(\mathbb{E}_{\mathbf{z}_v^f, v \in \mathcal{V}_U} \log(\mathbf{z}_v^f) + \mathbb{E}_{\mathbf{z}_v^g, v \in \mathcal{V}_U} \log(\mathbf{z}_v^g))$. \square

Scheme 2: Warm-up Training This scheme is inspired from techniques that gradually increase the learning rate, starting from a very small value Vaswani et al. (2017); Kalra and Barkeshli (2024). The learning rate slowly reaches a desired level over several iterations or epochs during a “warm-up” phase.

Based on the strong local tendencies of k-hop homophily observed in Figure 1, we propose using only the local module f_{θ} for the initial warm-up period of τ epochs. Afterwards, we refine the vertex representations

Table 2: Averaged vertex classification accuracy (%) \pm std over 10 runs on homophilic datasets. We highlight the **first** and the **second** best results on each dataset.

	Computer	Photo	CS	Physics	WikiCS
GraphGPS	91.19 \pm 0.54	95.06 \pm 0.13	93.93 \pm 0.12	97.12 \pm 0.19	78.66 \pm 0.49
NAGphormer	91.22 \pm 0.14	95.49 \pm 0.11	95.75 \pm 0.09	97.34 \pm 0.03	77.16 \pm 0.72
Expformer	91.47 \pm 0.17	95.35 \pm 0.22	94.93 \pm 0.01	96.89 \pm 0.09	78.54 \pm 0.49
NodeFormer	86.98 \pm 0.62	93.46 \pm 0.35	95.64 \pm 0.22	96.45 \pm 0.28	74.73 \pm 0.94
DIFFormer	91.99 \pm 0.76	95.10 \pm 0.47	94.78 \pm 0.20	96.60 \pm 0.18	73.46 \pm 0.56
GOAT	90.96 \pm 0.90	92.96 \pm 1.48	94.21 \pm 0.38	96.24 \pm 0.24	77.00 \pm 0.77
SGFormer	91.70 \pm 0.20	94.85 \pm 0.45	94.57 \pm 0.40	96.40 \pm 0.52	73.23 \pm 0.58
CoBFormer-G	91.53 \pm 0.24	94.65 \pm 0.22	94.35 \pm 0.40	96.16 \pm 0.54	73.02 \pm 0.64
CoBFormer-T	91.81 \pm 0.33	94.61 \pm 0.22	94.39 \pm 0.27	96.57 \pm 0.68	73.97 \pm 0.76
CLF (Ours)	92.18 \pm 0.29	95.46 \pm 0.20	95.53 \pm 0.16	97.02 \pm 0.18	78.74 \pm 0.47
WLF (Ours)	92.69 \pm 0.41	95.63 \pm 0.14	95.98 \pm 0.35	97.25 \pm 0.15	79.04 \pm 0.44

from the local module f_θ using g_Θ in a sequential manner. Mathematically, letting t to be the training epoch of the optimisation algorithm and the vertex classification task to be VCT,

$$\mathbf{Z}^f = f_\theta(\mathbf{A}, \mathbf{X}) \in \mathbb{R}^{n \times c}, \quad \mathbf{Z}^g = g_\Theta(\mathbf{A}, \mathbf{Z}^f) \in \mathbb{R}^{n \times c}, \quad \theta^*, \Theta^* = \arg \min_{\theta, \Theta} \mathcal{L}_{task},$$

$$\mathcal{L}_{task} = \begin{cases} \mathcal{L}_{task}(\theta) & \text{if } t \leq \tau \\ \mathcal{L}_{task}(\theta, \Theta) & \text{if } t > \tau \end{cases}, \quad \text{VCT} : \begin{cases} \mathcal{L}_{task}(\theta) = \mathbb{E}_{\mathbf{y}_v, v \in \mathcal{V}_L} \log(\mathbf{z}_v^f) & \text{if } t \leq \tau \\ \mathcal{L}_{task}(\theta, \Theta) = \mathbb{E}_{\mathbf{y}_v, v \in \mathcal{V}_L} \log(\mathbf{z}_v^g) & \text{if } t > \tau \end{cases}. \quad (4)$$

We refer to this training strategy as WLF, which stands for WarmLocalFormer with a warm-up period of τ epochs. Naturally, WLF with $\tau = 0$ corresponds to the typical sequential model where the vertex representations from the local module f_θ are sequentially refined by g_Θ to produce the output \mathbf{Z}^g .

Please see Appendix Section A.3 for an analysis of computational complexity.

5 Experiments

We thoroughly assess LocalFormer to mitigate over-globalising by comparing it with the latest graph transformer models on both homophilic and heterophilic graphs. It is important to note that our primary emphasis in the paper is to mitigate over-globalising and *not to achieve state-of-the-art* on the datasets we evaluated. In fact, because over-globalising is a phenomenon specific to transformers and not to neighbourhood message-passing models, we chose not to include GNN baselines in some of our analysis (e.g., comparison of test accuracy on datasets). Additionally, we conduct ablation studies to evaluate the effectiveness of all the components of LocalFormer. We also analyse the attention score distribution of LocalFormer to demonstrate its capability in mitigating over-globalising.

5.1 Performance Comparison with Existing Transformers

We choose a total of ten datasets for our evaluation. Five of them are the homophilic graphs Computer, Photo, CS, Physics Shchur et al. (2018), and WikiCS Mernyei and Cangea (2020). The remaining five are the heterophilic graphs roman-empire, amazon-rarings, minesweeper, tolokers, and questions Platonov et al. (2023a;b). We utilise the public splits from prior work for these datasets. These splits are divided into training, validation, and test sets, maintaining a 50%:25%:25% ratio. Please Appendix Section A.1 for more details on the datasets.

Baselines. We compare our proposed methods with eight transformer baselines: GraphGPS Rampasek et al. (2022b), NAGphormer Chen et al. (2023), Expformer Shirzad et al. (2023), NodeFormer Wu et al. (2022b), DIFFormer Wu et al. (2023b), GOAT Kong et al. (2023), CoBFormer Xing et al. (2024), and SGFormer Wu et al. (2023a). Please see Section A.2 for details on the hyperparameters.

We report the best models across hyperparameters as in Section A.2. CLF generates two predictions: one from the local module f and another from the global module g . We present the superior result of the two. Please see Appendix 7 and 8 for an analysis of CLF’s two modules with different α .

Performance on Heterophilic Graphs. The empirical results on heterophilic datasets, shown in Table 1, compare the performance of various graph transformer models on vertex classification tasks. The models include the proposed Collaborative LocalFormer (CLF) and Warm-up LocalFormer (WLF). The evaluation metrics are accuracy for roman-empire and amazon-ratings, and ROC AUC scores for minesweeper, tolokens, and questions.

Both CLF and WLF consistently outperform state-of-the-art graph transformer baselines across all heterophilic datasets, with WLF showing the best performance overall, slightly ahead of CLF. This highlights LocalFormer’s effectiveness in addressing the over-globalising issue in heterophilic graphs.

The superior performance of CLF and WLF is due to their ability to balance local and global information, avoiding the problem of high attention scores being assigned to distant, often irrelevant nodes in heterophilic graphs.

Performance on Homophilic Graphs. Table 2 shows empirical performance on homophilic datasets. The experimental results demonstrate that LocalFormer effectively addresses the issue of over-globalising in transformers on graphs. The empirical results on homophilic datasets validate the observations made earlier regarding the strong local tendencies in homophilic graphs.

5.2 Performance-Efficiency Tradeoff Analysis

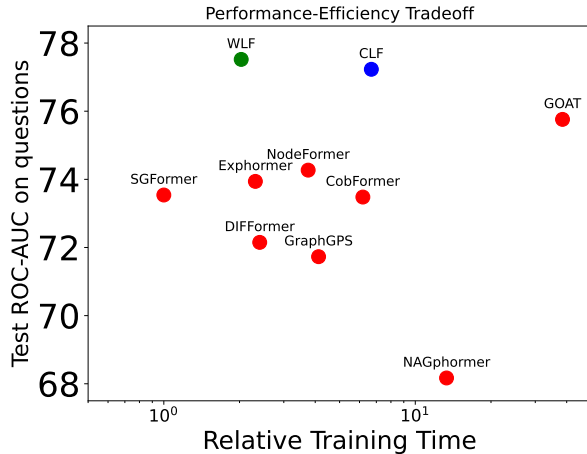


Figure 3: (Best seen in colour) Comparison of ROC-AUC versus relative training time on the questions dataset. Please see Section 5.2 for details.

Figure 3 evaluates the performance of several graph transformer models by plotting test performance (in terms of ROC-AUC) against relative training time on the questions dataset. The aim is to visualise which models strike the best balance between training efficiency and predictive performance. CLF and WLF both achieve a strong balance, with high ROC-AUC scores and moderate relative training times compared to other models. This positions both models as strong candidates for tasks requiring fast yet reliable performance, making them ideal for practical applications where both speed and accuracy are crucial. The visualisation clearly highlights their efficiency and effectiveness in comparison to other existing transformer models.

5.3 Ablation Analyses

Ablation of Local and Global Modules Figure 4 evaluates the impact of the Local Module, Global Module, and their combination in the WarmLocalFormer (WLF) training strategy on heterophilic (roman-empire, minesweeper) and homophilic (amazon-photo, WikiCS) graphs. This ablation study supports the key claim that over-globalizing in transformers can dilute critical local information. By showing the individual contributions of both modules, it highlights the necessity of a balanced approach. The superior performance of WLF, especially on heterophilic datasets, demonstrates how combining these modules effectively integrates fine-grained, neighborhood-specific patterns with broader graph-wide context, reinforcing the efficacy of LocalFormer. Please see Appendix Figure 7 and Figure 8 for a detailed analysis of the components of CLF.

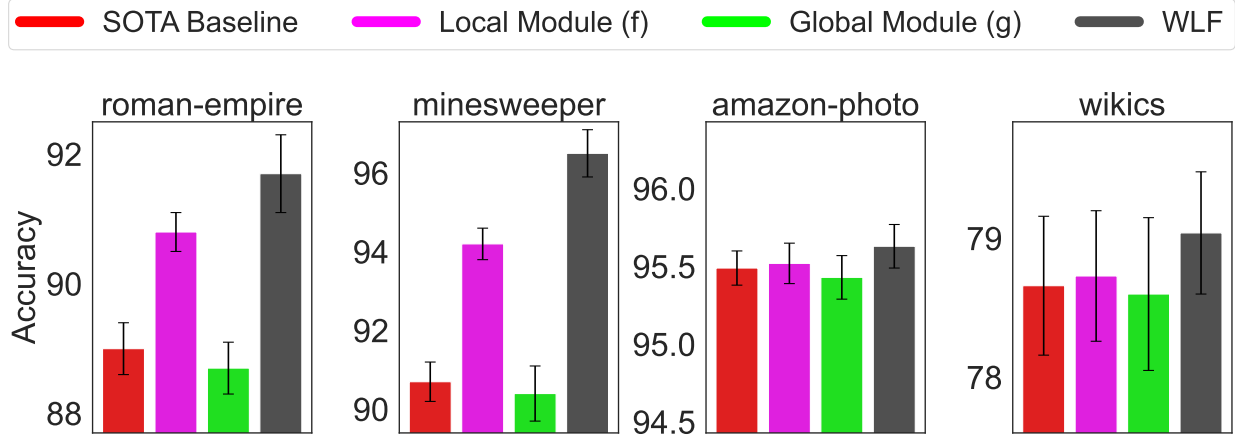


Figure 4: (Best seen in colour) Ablation study on the roman-empire, minesweeper (heterophilic), amazon-photo, and wikics (homophilic) datasets. The results compare the performance of the state-of-the-art (SOTA) baseline, Local Module alone, Global Module alone, and the WarmLocalFormer (WLF) method, showing how integrating both local and global information achieves superior results across different graph types. Please see Section 5.3 for details.

Ablation of the Number of Warm-Up Epochs τ Figure 5 shows the performance of the WarmLocalFormer (WLF) method across different datasets with varying warm-up epochs ($\tau = 0, 10, 50, 100, 200$) over a fixed 1000 epochs. The warm-up period allows the local module to learn independently before introducing the global module. The study demonstrates that a balanced warm-up period optimises performance by stabilising local features before integrating global information. Shorter warm-ups miss local details, while longer ones can hinder efficient global feature integration.

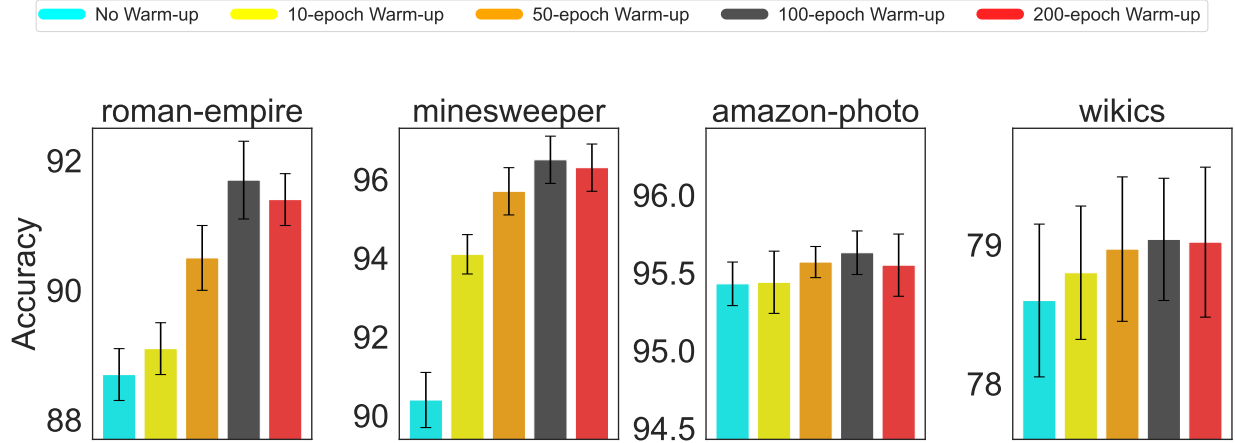
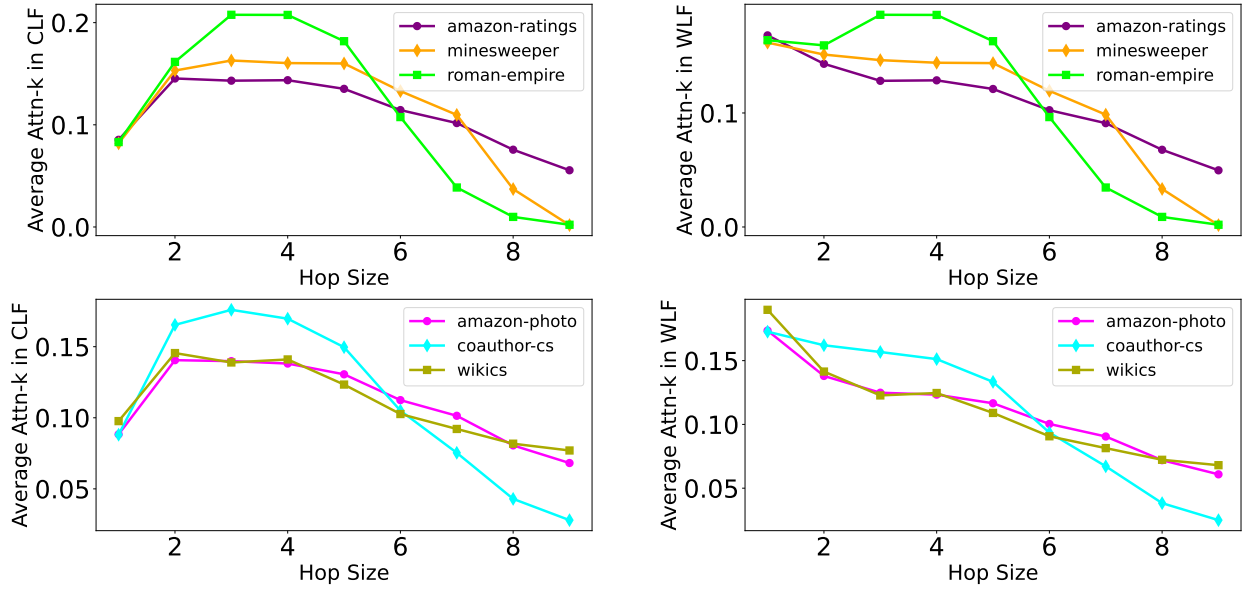


Figure 5: (Best seen in colour) Impact of varying the number of warm-up epochs on the accuracy of the roman-empire, minesweeper, amazon-photo, and WikiCS datasets. Results compare models with no warm-up, $\tau = 10$, $\tau = 50$, $\tau = 100$, and $\tau = 200$ warm-up epochs, illustrating the optimal balance between local and global information at different stages of training. Please see Section 5.3.

5.4 Attention Score Distribution of LocalFormer Training Strategies

Figure 6 shows the Attn- k distribution plots for both CLF and WLF, validating the strategies employed by these methods in addressing the over-globalising problem. The collaborative learning in CLF between



A. Attn-k Distribution in CLF.

B. Attn-k Distribution in WLF.

Figure 6: (Best seen in colour) Average attention distribution of CLF and WLF across different hop sizes (1 – 9) for heterophilic datasets (amazon-ratings, minesweeper, roman-empire) and homophilic datasets (amazon-photo, coauthor-cs, wikis). Please see Section 5.4 for details.

the local and global modules is evident in the attention distribution, particularly on heterophilic datasets. CLF effectively balances between local and global attention, but it focuses more on semi-distant nodes (3-5 hops), which helps capture cross-cluster relationships crucial for heterophilic graphs. The warm-up strategy of WLF allows the model to first prioritize local information and then gradually integrate global context. The smoother attention distribution across all hop sizes demonstrates the strength of this approach. The attention distributions also show how WLF mitigates the attention spikes observed in existing transformers, offering a more consistent and balanced approach to local-global integration.

6 Limitations and Future Work

In conclusion, our proposed LocalFormer effectively addresses the issue of over-globalising in graph transformers by introducing two training strategies: collaborative training and warm-up training. This method enhances the selectivity of attention distributions, allowing vertices to prioritise local, relevant information over distant, less pertinent data on both homophilic and heterophilic data. Our paper can be further developed in several directions, particularly by addressing its current limitations.

- **Mitigating Over-globalising Specifically On Heterophilic Graph Datasets:** Future work will explore transformer architectures specifically tailored to heterophilic graphs, particularly focusing on the most informative 2-hop homophily, observed in Figure 1. This direction leverages the insight that k -hop homophily provides varying degrees of relevant information.
- **Scalability:** As transformer models expand to handle larger homophilic Hu et al. (2020) and heterophilic Lim et al. (2021) graphs, scalability becomes crucial. Future work will focus on developing scalable algorithms to mitigate over-globalising, such as sampling-based methods, to capture global information efficiently. This will ensure transformers remain computationally feasible.
- **Metrics for Over-Globalising:** Another key area for future work is the development of quantitative metrics to assess the over-globalising issue in transformers with global self-attention modules.

References

- William L. Hamilton. Graph representation learning. *Synthesis Lectures on Artificial Intelligence and Machine Learning*, 14(3):1–159, 2020.
- Thomas N Kipf and Max Welling. Semi-supervised classification with graph convolutional networks. In *International Conference on Learning Representations (ICLR)*, 2017.
- Petar Veličković, Guillem Cucurull, Arantxa Casanova, Adriana Romero, Pietro Liò, and Yoshua Bengio. Graph attention networks. In *International Conference on Learning Representations (ICLR)*, 2018.
- Will Hamilton, Zhitao Ying, and Jure Leskovec. Inductive representation learning on large graphs. In *Advances in Neural Information Processing Systems (NeurIPS) 30*, pages 1024–1034. Curran Associates, Inc., 2017.
- Keyulu Xu, Weihua Hu, Jure Leskovec, and Stefanie Jegelka. How powerful are graph neural networks? In *International Conference on Learning Representations (ICLR)*, 2019.
- Lingfei Wu, Peng Cui, Jian Pei, and Liang Zhao. *Graph Neural Networks: Foundations, Frontiers, and Applications*. Springer Singapore, 2022a.
- Yao Ma and Jiliang Tang. *Deep Learning on Graphs*. Cambridge University Press, 2020.
- Qimai Li, Zhichao Han, and Xiao-Ming Wu. Deeper insights into graph convolutional networks for semi-supervised learning. In *Proceedings of the Thirty-Second Conference on Association for the Advancement of Artificial Intelligence (AAAI)*, pages 3538–3545, 2018.
- Uri Alon and Eran Yahav. On the bottleneck of graph neural networks and its practical implications. In *International Conference on Learning Representations (ICLR)*, 2021.
- Ashish Vaswani, Noam Shazeer, Niki Parmar, Jakob Uszkoreit, Llion Jones, Aidan N Gomez, Łukasz Kaiser, and Illia Polosukhin. Attention is all you need. In *Advances in Neural Information Processing Systems (NeurIPS)*, pages 5998–6008. Curran Associates, Inc., 2017.
- Luis Müller, Mikhail Galkin, Christopher Morris, and Ladislav Rampásek. Attending to graph transformers. *Transactions on Machine Learning Research (TMLR)*, 2024. ISSN 2835-8856.
- Devin Kreuzer, Dominique Beaini, Will Hamilton, Vincent Létourneau, and Prudencio Tossou. Rethinking graph transformers with spectral attention. In *Advances in Neural Information Processing Systems (NeurIPS) 34*, pages 21618–21629. Curran Associates, Inc., 2021.
- Chengxuan Ying, Tianle Cai, Shengjie Luo, Shuxin Zheng, Guolin Ke, Di He, Yanming Shen, and Tie-Yan Liu. Do transformers really perform badly for graph representation? In *Advances in Neural Information Processing Systems (NeurIPS) 34*, pages 28877–28888. Curran Associates, Inc., 2021.
- Ladislav Rampasek, Mikhail Galkin, Vijay Prakash Dwivedi, Anh Tuan Luu, Guy Wolf, and Dominique Beaini. Recipe for a general, powerful, scalable graph transformer. In *Advances in Neural Information Processing Systems (NeurIPS) 35*, pages 14501–14515. Curran Associates, Inc., 2022a.
- Qitian Wu, Wentao Zhao, Chenxiao Yang, Hengrui Zhang, Fan Nie, Haitian Jiang, Yatao Bian, and Junchi Yan. Sgformer: Simplifying and empowering transformers for large-graph representations. In *Advances in Neural Information Processing Systems (NeurIPS)*, pages 64753–64773, 2023a.
- Yujie Xing, Xiao Wang, Yibo Li, Hai Huang, and Chuan Shi. Less is more: on the over-globalizing problem in graph transformers. In *Proceedings of the 41st International Conference on Machine Learning (ICML)*, pages 54656–54672, 2024.
- Zaixi ZHANG, Qi Liu, Qingyong Hu, and Chee-Kong Lee. Hierarchical graph transformer with adaptive node sampling. In *Advances in Neural Information Processing Systems (NeurIPS) 35*, pages 21171–21183. Curran Associates, Inc., 2022.

- Kezhi Kong, Jiuhai Chen, John Kirchenbauer, Renkun Ni, C. Bayan Bruss, and Tom Goldstein. GOAT: A global transformer on large-scale graphs. In *Proceedings of the 40th International Conference on Machine Learning (ICML)*, pages 17375–17390, 2023.
- Chuang Liu, Yibing Zhan, Xueqi Ma, Liang Ding, Dapeng Tao, Jia Wu, and Wenbin Hu. Gapformer: Graph transformer with graph pooling for node classification. In *Proceedings of the Thirty-Second International Joint Conference on Artificial Intelligence (IJCAI)*, pages 2196–2205, 2023.
- Dexiong Chen, Leslie O’Bray, and Karsten Borgwardt. Structure-aware transformer for graph representation learning. In *Proceedings of the 39th International Conference on Machine Learning (ICML)*, pages 3469–3489, 2022.
- Zhanghao Wu, Paras Jain, Matthew Wright, Azalia Mirhoseini, Joseph E Gonzalez, and Ion Stoica. Representing long-range context for graph neural networks with global attention. In *Advances in Neural Information Processing Systems (NeurIPS) 34*, pages 13266–13279. Curran Associates, Inc., 2021.
- Justin Gilmer, Samuel S. Schoenholz, Patrick F. Riley, Oriol Vinyals, and George E. Dahl. Neural message passing for quantum chemistry. In *Proceedings of the 34th International Conference on Machine Learning (ICML)*, pages 1263–1272, 2017.
- Jiong Zhu, Yujun Yan, Lingxiao Zhao, Mark Heimann, Leman Akoglu, and Danai Koutra. Beyond homophily in graph neural networks: Current limitations and effective designs. In *Advances in Neural Information Processing Systems (NeurIPS) 33*, pages 7793–7804. Curran Associates, Inc., 2020.
- Kun Wang, Guibin Zhang, Xinnan Zhang, Junfeng Fang, Xun Wu, Guohao Li, Shirui Pan, Wei Huang, and Yuxuan Liang. The heterophilic snowflake hypothesis: Training and empowering gnns for heterophilic graphs. In *Proceedings of the 30th ACM SIGKDD Conference on Knowledge Discovery and Data Mining (KDD)*, pages 3164–3175, 2024a.
- Langzhang Liang, Sunwoo Kim, Kijung Shin, Zenglin Xu, Shirui Pan, and Yuan Qi. Sign is not a remedy: Multiset-to-multiset message passing for learning on heterophilic graphs. In *Proceedings of the 41st International Conference on Machine Learning (ICML)*, pages 29621–29643, 2024.
- Junfu Wang, Yuanfang Guo, Liang Yang, and Yunhong Wang. Understanding heterophily for graph neural networks. In *Proceedings of the 41st International Conference on Machine Learning (ICML)*, pages 50489–50529, 2024b.
- Zhizhi Yu, Bin Feng, Dongxiao He, Zizhen Wang, Yuxiao Huang, and Zhiyong Feng. Lg-gnn: Local-global adaptive graph neural network for modeling both homophily and heterophily. In *Proceedings of the Thirty-Third International Joint Conference on Artificial Intelligence (IJCAI)*, pages 2515–2523, 2024.
- Moonjeong Park, Jaeseung Heo, and Dongwoo Kim. Mitigating oversmoothing through reverse process of GNNs for heterophilic graphs. In *Proceedings of the 41st International Conference on Machine Learning (ICML)*, pages 39667–39681, 2024.
- Qitian Wu, Wentao Zhao, Zenan Li, David P Wipf, and Junchi Yan. Nodeformer: A scalable graph structure learning transformer for node classification. In *Advances in Neural Information Processing Systems (NeurIPS) 35*, pages 27387–27401. Curran Associates, Inc., 2022b.
- Oleg Platonov, Denis Kuznedelev, Michael Diskin, Artem Babenko, and Liudmila Prokhorenkova. A critical look at evaluation of GNNs under heterophily: Are we really making progress? In *International Conference on Learning Representations (ICLR)*, 2023a.
- Oleg Platonov, Denis Kuznedelev, Artem Babenko, and Liudmila Prokhorenkova. Characterizing graph datasets for node classification: Homophily-heterophily dichotomy and beyond. In *Advances in Neural Information Processing Systems (NeurIPS)*, pages 523–548, 2023b.
- Oleksandr Shchur, Maximilian Mumme, Aleksandar Bojchevski, and Stephan Günnemann. Pitfalls of graph neural network evaluation. In *Relational Representation Learning Workshop, R2L*, 2018.

- Péter Mernyei and Cătălina Cangea. Wiki-cs: A wikipedia-based benchmark for graph neural networks. In *Graph Representation Learning and Beyond workshop*, 2020.
- Guocong Song and Wei Chai. Collaborative learning for deep neural networks. In *Advances in Neural Information Processing Systems (NeurIPS)*, pages 1837–1846. Curran Associates, Inc., 2018.
- Dayal Singh Kalra and Maissam Barkeshli. Why warmup the learning rate? underlying mechanisms and improvements. *arXiv preprint arXiv:2406.09405*, 2024.
- Ladislav Rampasek, Mikhail Galkin, Vijay Prakash Dwivedi, Anh Tuan Luu, Guy Wolf, and Dominique Beaini. Recipe for a general, powerful, scalable graph transformer. In *Advances in Neural Information Processing Systems (NeurIPS) 35*, pages 14501–14515. Curran Associates, Inc., 2022b.
- Jinsong Chen, Kaiyuan Gao, Gaichao Li, and Kun He. NAGphormer: A tokenized graph transformer for node classification in large graphs. In *International Conference on Learning Representations (ICLR)*, 2023.
- Hamed Shirzad, Ameya Velingker, Balaji Venkatachalam, Danica J. Sutherland, and Ali Kemal Sinop. Expformer: Sparse transformers for graphs. In *Proceedings of the 40th International Conference on Machine Learning (ICML)*, pages 31613–31632, 2023.
- Qitian Wu, Chenxiao Yang, Wentao Zhao, Yixuan He, David Wipf, and Junchi Yan. Diffformer: Scalable (graph) transformers induced by energy constrained diffusion. In *International Conference on Learning Representations (ICLR)*, 2023b.
- Weihua Hu, Matthias Fey, Marinka Zitnik, Yuxiao Dong, Hongyu Ren, Bowen Liu, Michele Catasta, and Jure Leskovec. Open graph benchmark: Datasets for machine learning on graphs. In *Advances in Neural Information Processing Systems (NeurIPS) 33*, pages 22118–22133. Curran Associates, Inc., 2020.
- Derek Lim, Felix Hohne, Xiuyu Li, Sijia Linda Huang, Vaishnavi Gupta, Omkar Bhalerao, and Ser Nam Lim. Large scale learning on non-homophilous graphs: New benchmarks and strong simple methods. In *Advances in Neural Information Processing Systems (NeurIPS) 34*, pages 20887–20902. Curran Associates, Inc., 2021.

A Appendix

A.1 Dataset Details

Table 3 presents the statistics for all 10 datasets utilised in our experiments. The homophily score is calculated using an existing metric Lim et al. (2021), where a higher score indicates greater homophily.

Train/Valid/Test splits. For the *Computer*, *Photo*, *CS*, and *Physics* datasets, we follow the standard practice of randomly splitting the vertices into training (60%), validation (20%), and test (20%) sets Chen et al. (2023); Shirzad et al. (2023). For the other datasets, we use the official splits provided in previous studies Platonov et al. (2023a;b).

A.2 Hyperparameter Details

For all models, including our proposed model and the baseline models, we tune the hyperparameters using a grid search approach. The hyperparameter values that yield the best performance on the validation set are selected.

GraphGPS Rampasek et al. (2022b). We choose GAT as the MPNN layer type and Performer as the global attention layer type. We set the number of layers to 2, the number of heads to 8, the hidden dimension to 64, and the number of epochs to 2000. We perform hyperparameter tuning on the learning rate from $\{10^{-4}, 5 \times 10^{-4}, 10^{-3}\}$, and the dropout rate from $\{0.0, 0.1, 0.2, 0.3, 0.4, 0.5\}$.

NAGphormer Chen et al. (2023). We set the hidden dimension to 512, the learning rate to 0.001, the batch size to 2000, and the number of epochs to 500. We perform hyperparameter tuning on the number of

Table 3: Statistics of datasets used in our experiments.

Dataset	Type	Homophily Score	Nodes	Edges	Classes	Features
Computer	Homophily	0.700	13,752	245,861	10	767
Photo	Homophily	0.772	7,650	119,081	8	745
CS	Homophily	0.755	18,333	81,894	15	6,805
Physics	Homophily	0.847	34,493	247,962	5	8,415
WikiCS	Homophily	0.568	11,701	216,123	10	300
roman-empire	Heterophily	0.023	22,662	32,927	18	300
amazon-ratings	Heterophily	0.127	24,492	93,050	5	300
minesweeper	Heterophily	0.009	10,000	39,402	2	7
tolokers	Heterophily	0.187	11,758	519,000	2	10
questions	Heterophily	0.072	48,921	153,540	2	301

layers from $\{1, 2, 3\}$, the number of heads from $\{1, 8\}$, the number of hops from $\{3, 7, 10\}$, and the dropout rate from $\{0.0, 0.1, 0.2, 0.3, 0.4, 0.5\}$.

Expformer Shirzad et al. (2023). We choose GAT as the local model and Expformer as the global model. We set the number of epochs to 2000 and the number of heads to 8. We perform hyperparameter tuning on the learning rate from $\{10^{-4}, 10^{-3}\}$, the number of layers from $\{2, 4\}$, the hidden dimension from $\{64, 80, 96\}$, and the dropout rate from $\{0.0, 0.1, 0.2, 0.3, 0.4, 0.5\}$.

NodeFormer Wu et al. (2022b). We set the number of epochs to 2000. Additionally, we perform hyperparameter tuning on the learning rate from $\{10^{-4}, 10^{-3}, 10^{-2}\}$, the number of layers from $\{1, 2, 3\}$, the hidden dimension from $\{32, 64, 128\}$, the number of heads from $\{1, 4\}$, M from $\{30, 50\}$, K from $\{5, 10\}$, rb_order from $\{1, 2\}$, the dropout rate from $\{0.0, 0.3\}$, and the temperature τ from $\{0.10, 0.15, 0.20, 0.25, 0.30, 0.40, 0.50\}$.

DIFFormer Wu et al. (2023b). We use the “simple” kernel type. We perform hyperparameter tuning on the learning rate from $\{10^{-4}, 10^{-3}, 10^{-2}\}$, the number of epochs from $\{500, 2000\}$, the number of layers from $\{2, 3\}$, the hidden dimension from $\{64, 128\}$, the number of heads from $\{1, 8\}$, α from $\{0.1, 0.2, 0.3\}$, and the dropout rate from $\{0.0, 0.1, 0.2, 0.3, 0.4, 0.5\}$.

GOAT Kong et al. (2023). We set the “conv_type” to “full”, the number of layers to 1 (fixed by GOAT), the number of epochs to 200, the number of centroids to 4096, the hidden dimension to 256, the dropout of feed forward layers to 0.5, and the batch size to 1024. We perform hyperparameter tuning on the learning rate from $\{10^{-4}, 10^{-3}, 10^{-2}\}$, the global dimension from $\{128, 256\}$, and the attention dropout rate from $\{0.0, 0.1, 0.2, 0.3, 0.4, 0.5\}$.

SGFormer Wu et al. (2023a). We perform tuning on the learning rate in $\{0.001, 0.005, 0.01, 0.05, 0.1\}$, weight decay from $\{10^{-5}, 10^{-4}, 5 \times 10^{-4}, 10^{-3}, 10^{-2}\}$, hidden size within $\{32, 64, 128, 256\}$, dropout within $\{0, 0.2, 0.3, 0.5\}$, and the number of layers from $\{1, 2, 3\}$.

CoBFormer Xing et al. (2024). We perform hyperparameter tuning on the learning rate from the set $\{5 \times 10^{-4}, 10^{-3}, 5 \times 10^{-3}, 10^{-2}, 5 \times 10^{-2}\}$, weight decay of the GCN module from $\{10^{-4}, 5 \times 10^{-4}, 10^{-3}, 5 \times 10^{-3}, 10^{-2}\}$, weight decay of the BGA module from $\{10^{-5}, 5 \times 10^{-5}, 10^{-4}, 5 \times 10^{-4}, 10^{-3}\}$, number of clusters within $\{80, 96, 112, 128, 144, 160, 192, 224, 256\}$, the loss balancing parameter α in $\{0.9, 0.8, 0.7\}$ and the temperature τ from $\{0.9, 0.7, 0.5, 0.3\}$.

CLF. The hyperparameters are the same as the CoBFormer model. The main difference is that the local module f_θ is a 10-layer GAT model with 8 attention heads.

WLF. The local module f_θ contains GAT layers Veličković et al. (2018) with 8 attention heads. The other hyperparameters are shown in Table 4 .

Table 4: Hyperparameters of LocalFormer per dataset.

	Warm-up Epochs	Local-to-Global Epochs	Local Layers	Global Layers	Dropout
Computer	200	1000	5	1	0.7
Photo	100	1000	7	2	0.7
CS	100	1500	5	2	0.3
Physics	100	1500	5	4	0.5
WikiCS	100	1000	7	2	0.5
roman-empire	100	2500	10	2	0.3
amazon-ratings	200	2500	10	1	0.3
minesweeper	100	2000	10	3	0.3
tolokers	100	800	7	2	0.5
questions	200	1500	5	3	0.2

A.3 Computational Complexity Analysis.

Given a graph with n vertices and m edges, suppose the hidden dimension is $d \ll n$.

Complexity of the Local Module The local attention module f_θ , which is responsible for local information aggregation, has a complexity of $O(md + nd^2)$. This breakdown can be understood as:

- $O(md)$: This term arises from the need to process each edge in the graph, considering the hidden dimensions. Every edge contributes d -dimensional information during aggregation. We assume that the number of hidden layers is a constant (i.e. independent of other variables such as d, n).
- $O(nd^2)$: This term is introduced by the feed-forward transformations applied to each vertex in the graph. We assume that the number of input dimensions and the number of output dimensions of the feed-forward layer is at most d .

Complexity of the Global Module Without any modifications, a standard transformer’s global attention mechanism has a complexity of $O(n^2d)$, which is quadratic in the number of vertices. This scaling can become prohibitive for large graphs, especially when n is very large. To address the scalability issues, LocalFormer leverages the kernel trick (as used in NodeFormer Wu et al. (2022b)) to linearise the global attention computation. This reduces the global attention complexity to $O(nd^2)$, avoiding the quadratic term with respect to n .

- **Kernel Trick:** This trick approximates the softmax attention, which usually requires computing pairwise attention scores between all nodes, resulting in $O(n^2)$ operations. By applying kernel methods, LocalFormer can bypass the need for pairwise comparisons, achieving a linear approximation of the attention mechanism.

Complexity of Baselines All baseline transformers considered in this work use linear attention mechanisms. Consequently, the complexity is $O(nd^2)$ and hence is not quadratic in n .

A.4 Ablation on CollaborativeLocalFormer (CLF)

Figure 7 illustrates the ablation study on the local and global modules in CLF. The Local Module achieves high accuracy on homophilic datasets like amazon-photo and wikics, where local information is critical. However, on heterophilic datasets like roman-empire and minesweeper, the Global Module is more competitive, emphasizing the importance of global context. The CLF model outperforms both individual modules across all datasets, highlighting the advantage of combining local and global insights for better overall accuracy. This demonstrates the model’s flexibility and robustness in handling diverse data characteristics. Moreover, the integration of both modules allows the CLF model to adapt dynamically to varying dataset properties, which can be advantageous in real-world applications where dataset homophily and heterophily can fluctuate.

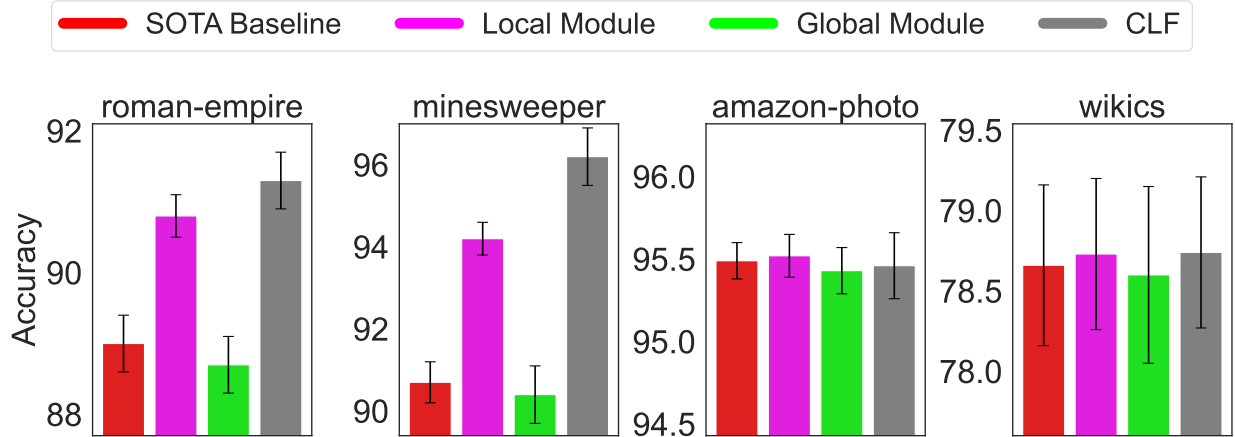


Figure 7: (Best seen in colour) Ablation study comparing the performance of state-of-the-art (SOTA) baseline, Local Module (f_θ), Global Module (g_Θ), and CLF. The local and global modules are trained independently. CLF is trained collaboratively, and we report the better-performing result.

Figure 8 shows the effect of α for the performance of CLF. For heterophilic datasets like roman-empire and minesweeper, using $\alpha = 0.8$ leads to slightly better performance, suggesting that emphasising the global module is beneficial for these datasets. For homophilic datasets like amazon-photo and wikics, both α values yield similar results. These findings indicate that the parameter α is crucial in tuning the balance between local and global information, helping to optimize the model for specific dataset characteristics. This adaptability underscores the utility of CLF in various contexts, as it can be finely adjusted to leverage the most relevant information type for improved accuracy and performance on a case-by-case basis.

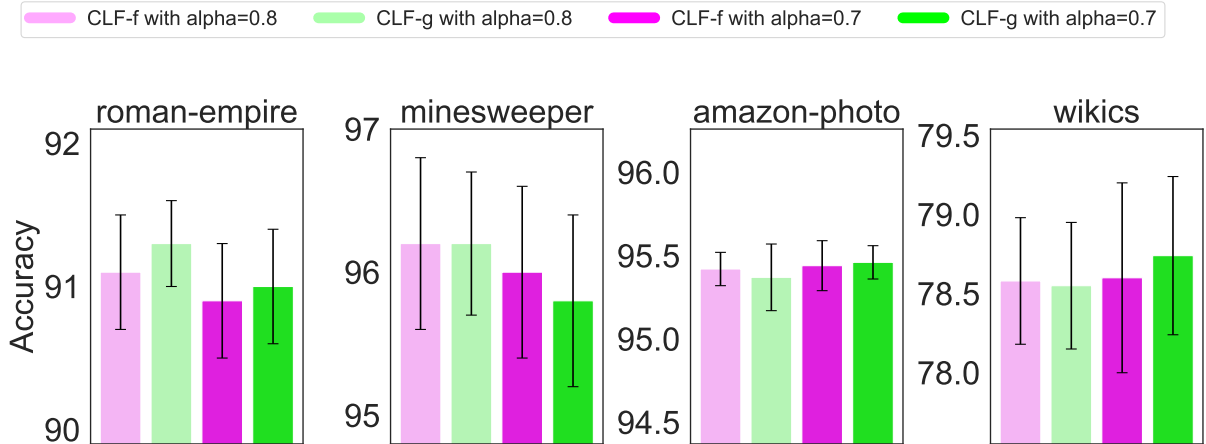


Figure 8: (Best seen in colour) Impact, on test accuracy, of varying the balancing parameter α in $\{0.7, 0.8\}$ on CLF-f (i.e., local information from f_θ) and CLF-g (global information from g_Θ). Note that when two models share the same α , they were trained collaboratively.