

When SNN meets ANN: Error-Free ANN-to-SNN Conversion for Extreme Edge Efficiency

Anonymous authors

Paper under double-blind review

Abstract

Spiking Neural Networks (SNN) are now demonstrating comparable accuracy to convolutional neural networks (CNN), thanks to advanced ANN-to-SNN conversion techniques, all while delivering remarkable energy and latency efficiency when deployed on neuromorphic hardware. However, these conversion techniques incur a large number of time steps, and high spiking activity. In this paper, we propose a novel ANN-to-SNN conversion framework, that incurs an exponentially lower number of time steps compared to that required in the existing conversion approaches. Our framework modifies the standard integrate-and-fire (IF) neuron model used in SNNs with no change in computational complexity and shifts the bias term of each batch normalization (BN) layer in the trained ANN. To reduce spiking activity, we propose training the source ANN with a fine-grained ℓ_1 regularizer with surrogate gradients that encourages high spike sparsity in the converted SNN. Our proposed framework thus yields lossless SNNs with *low latency*, *low compute energy*, thanks to the low timesteps and high spike sparsity, and *high test accuracy*, for example, 75.12% with only 4 time steps on the ImageNet dataset. Codes will be made available.

1 Introduction

Spiking Neural Networks (SNNs) (Maass, 1997) have emerged as an attractive spatio-temporal computing paradigm for a wide range of complex computer vision (CV) tasks (Pfeiffer et al., 2018). SNNs compute and communicate via binary spikes that are typically sparse and require only accumulate operations in their convolutional and linear layers, resulting in significant compute efficiency. However, training deep SNNs has been historically challenging, because the spike activation function in standard neuron models in SNNs yields gradients that are zero almost everywhere. While there has been extensive research on backpropagation through time (BPTT) to mitigate this issue (Bellec et al., 2018; Neftci et al., 2019; O’Connor et al., 2018; Wu et al., 2018; Zenke & Ganguli, 2018; Meng et al., 2022a; Xiao et al., 2022), training deep SNNs from scratch is often unable to yield the same accuracies as traditional iso-architecture Artificial Neural Networks (ANN).

ANN-to-SNN conversion, which leverages the advances in state-of-the-art (SOTA) ANN training strategies, has the potential to mitigate this accuracy concern (Sengupta et al., 2019; Rueckauer et al., 2017; Fang et al., 2021). However, since the binary spikes in the SNN layers need to be approximated with full-precision ANN activations for accurate conversion, the number of SNN inference time steps required is high. To improve the trade-off between accuracy and time steps, previous research proposed shifting the SNN bias (Deng & Gu, 2021) and initial membrane potential (Bu et al., 2022a; Hao et al., 2023b;a), while leveraging quantization-aware training in the ANN domain (Bu et al., 2022b; Hu et al., 2023b; Schaefer & Joshi, 2020; Sorbaro et al., 2020), inspired by the straight-through estimator method (Bengio et al., 2013). Although this can eliminate the component of the ANN-to-SNN conversion error incurred by the spike-driven binarization, the uneven distribution of the time of arrival of the spikes causes errors, thereby degrading the SNN accuracy. We first uncover that this unevenness error is responsible for the accuracy drop in the converted SNNs in low timesteps. To completely eliminate this unevenness as well as other errors with respect to the quantized ANN, we propose a novel conversion framework that enables exactly identical ANN and SNN activation outputs, while honoring the accumulate-only operation paradigm of SNNs. Our framework: (i) encodes both the timing information and binary value of the spikes in the membrane potential with negligible compute

overhead, (ii) shifts the bias term of the BN layers in the source ANN, and (iii) modifies the IF neuron model *with no change in computational complexity* by postponing the neuronal firings and resets after accumulation of the total input current. Our framework yields SNNs with SOTA accuracies among both ANN-to-SNN conversion and BPTT approaches with only 2–4 time steps.

In summary, we make the following contributions.

- We analyze the key sources of error that (i) persist in SOTA ANN-to-SNN conversion approaches, and (ii) degrade the SNN accuracy when using low number of time steps.
- We propose a novel ANN-to-SNN conversion framework that exponentially reduces the number of time steps required for SOTA accuracy and eliminates each ANN-to-SNN conversion error. Our resulting SNN can be supported in neuromorphic chips, (for example, Loihi (Davies et al., 2018)).
- We significantly increase the compute efficiency of SNNs by incorporating an additional loss term in our training framework, that penalizes the non-zero bits of the intermediate ANN activations, along with the task-specific loss (e.g., cross-entropy for image recognition). Further, we propose a novel surrogate gradient method to optimize this loss.

Our contributions simultaneously provide low latency, high energy efficiency, and SOTA accuracy while surpassing all existing SNN training approaches in terms of performance-efficiency trade-off, as shown in Fig. 1.

2 Related Works

ANN-to-SNN conversion involves estimating the threshold value in each layer by approximating the activation value of ReLU neurons with the firing rate of spiking neurons (Cao et al., 2015; Rueckauer et al., 2017; Diehl et al., 2015; Sengupta et al., 2019; Hu et al., 2018). Some conversion works estimated this threshold using heuristic approaches, such as using the maximum (or close to) ANN preactivation value (Rathi et al., 2020b). Others (Kim et al., 2019; Sengupta et al., 2019) proposed weight normalization techniques while setting the threshold to unity. While these approaches helped SNNs achieve competitive classification accuracy on the Imagenet dataset, they required hundreds of time steps for SOTA accuracy. Consequently, there has been a plethora of research (Deng & Gu, 2021; Bu et al., 2022b; Hao et al., 2023b;a) that helped reduce the conversion error while also reducing the number of time steps by an order of magnitude. All these works used trainable thresholds in the ReLU activation function in the ANN and reused the same for the SNN threshold. In particular, (Deng & Gu, 2021; Li et al., 2021a) proposed a shift in the bias term of the convolutional layers to minimize the conversion error, with the assumption that the ANN and SNN input activations are uniformly and identically distributed. Other works include burst spikes (Park et al., 2019; Li & Zeng, 2022), and signed neuron with memory (Wang et al., 2022a). However, they might not adhere to the bio-plausibility of spiking neurons. Some works also proposed modified ReLU activation functions in the source ANN, including StepReLU (Wang et al., 2023a) and SlipReLU (Jiang et al., 2023) to reduce the conversion error. Moreover, there have been works that aim to minimize the deviation error, including (Bu et al., 2022b) which proposed to initialize the membrane potential with half of the threshold value; (Hao et al., 2023b;a) which adjusts the membrane potential after observing its trend for a few time steps, and (Meng et al., 2022b) which proposed threshold tuning and residual block restructuring. Some other works explored error correction methods between ANN and SNNs, often by adapting SNNs through conversion approaches to resemble ANNs more closely (Schaefer & Joshi, 2020; Sorbaro et al., 2020; Hu et al., 2023b). Lastly, some works minimized the conversion error using novel neuron models, such as inverted LIF neuron

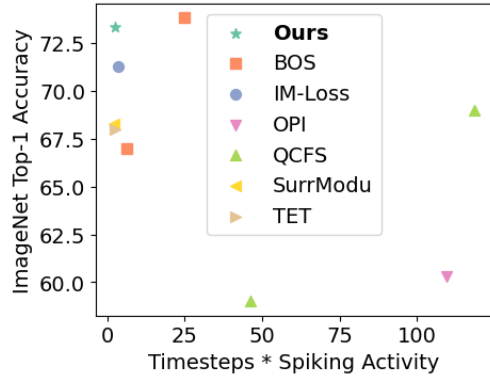


Figure 1: Comparison of the performance-efficiency trade-off between our conversion & SOTA SNN training methods on ImageNet.

(Liu et al., 2022) and signed IF neuron (Hu et al., 2023a). Our method builds upon these foundations by focusing specifically on addressing accuracy gaps at very low time steps (e.g., $T \sim 2-4$), while providing substantial computational efficiency.

In contrast to ANN-to-SNN conversion, direct SNN training methods, based on BPTT, aim to resolve the discontinuous and non-differentiable nature of the thresholding-based activation function in the IF model. Most of these methods (Lee et al., 2016; Panda & Roy, 2016; Bellec et al., 2018; Neftci et al., 2019; O’Connor et al., 2018; Wu et al., 2018; 2021; Zenke & Ganguli, 2018; Zenke & Vogels, 2021; Meng et al., 2022a; Xiao et al., 2022; Meng et al., 2023; Guo et al., 2022c) replace the spiking neuron functionality with a differentiable model, that can approximate the real gradients (that are zero almost everywhere) with the surrogate gradients. In particular, (Guo et al., 2023a) and (Guo et al., 2022a) proposed a regularizing loss and an information maximization loss respectively to adjust the membrane potential distribution in order to reduce the quantization error due to spikes. Some works optimized the BN layer in the SNN to achieve high performance. For example, (Duan et al., 2022) proposed temporal effective BN, that rescales the presynaptic inputs with different weights at each time-step; (Zheng et al., 2021) proposed threshold-dependent BN; (Kim et al., 2020) proposed batch normalization through time that decouples the BN parameters along the temporal dimension; (Guo et al., 2023b) used an additional BN layer to normalize the membrane potential. There have also been works (Rathi et al., 2020a; Datta & Beerel, 2022) where the conversion is performed as an initialization step and is followed by fine-tuning the SNN using BPTT. These hybrid training techniques can help SNNs converge within a few epochs of BPTT while requiring only a few time steps. Lastly, some works have explored the use of ℓ_1 regularizers in SNN training to improve sparsity (Narduzzi et al., 2022; Ho & Chang, 2021), but to the best of our knowledge, no research has specifically applied this regularization method for ANN-to-SNN conversion.

3 Preliminaries

3.1 ANN & SNN Neuron Models

For ANNs used in this work, a block l that takes a_{l-1} as input, consists of a convolution (denoted by f^{conv}), batchnorm (denoted by f^{BN}), and nonlinear activation (denoted by f^{act}), as shown below.

$$a^l = f^{act}(f^{BN}(f^{conv}(a^{l-1}))) = f^{act}(z^l) = f^{act}\left(\gamma^l \left(\frac{W^l a^{l-1} - \mu^l}{\sigma^l}\right) + \beta^l\right), \quad (1)$$

where W^l denotes the convolutional layer weights, μ^l and σ^l denote the BN running mean and variance, and γ^l and β^l denote the learnable scale and bias BN parameters. Inspired by (Bu et al., 2022b), we use quantization-clip-floor-shift (QCFS) as the activation function $f^{act}(\cdot)$ defined as

$$a^l = f^{act}(z^l) = \frac{\lambda^l}{Q} \text{clip}\left(\left\lfloor \frac{z^l Q}{\lambda^l} + \frac{1}{2} \right\rfloor, 0, Q\right), \quad (2)$$

where Q denotes the number of quantization steps, λ^l denotes the trainable QCFS activation output threshold, and z^l denotes the activation input. Note that $\text{clip}(x, 0, \mu) = 0$, if $x < 0$; x , if $0 \leq x \leq \mu$; μ , if $x \geq \mu$. QCFS can enable ANN-to-SNN conversion with minimal error for arbitrary T and Q , where T denotes the total number of SNN time steps.

The spike-driven dynamics of an SNN is typically represented by the IF model where, at each time step denoted as t , each neuron integrates the input current $z^l(t)$ from the convolution, followed by BN layer, into its respective state, referred to as membrane potential denoted as $u^l(t)$. The neuron emits a spike if the membrane potential crosses a threshold value, denoted as θ^l . Assuming $s^{l-1}(t)$ and $s^l(t)$ are the spike inputs and outputs respectively, μ^l and σ^l are the BN running mean and variance respectively, and γ^l and β^l are the learnable scale and bias BN parameters, respectively, the IF model dynamics can be represented as

$$z^l(t) = \left(\gamma^l \left(\frac{W^l s^{l-1}(t)\theta^{l-1} - \mu^l}{\sigma^l}\right) + \beta^l\right), \quad s^l(t) = H(u^l(t-1) + z^l(t) - \theta^l), \quad (3)$$

$$u^l(t) = u^l(t-1) + z^l(t) - s^l(t)\theta^l. \quad (4)$$

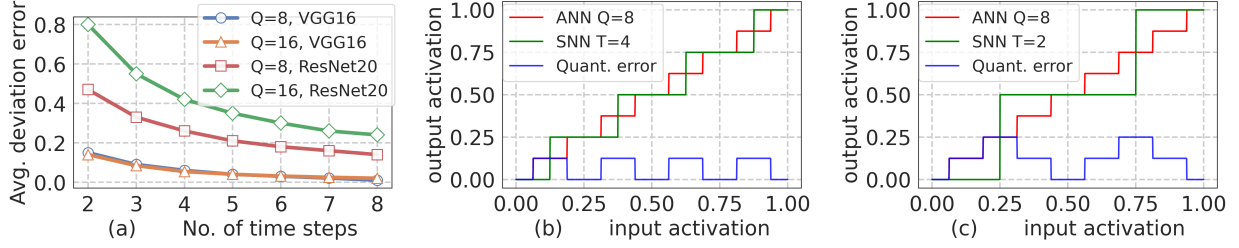


Figure 2: (a) Comparison between the average magnitude of unevenness error for different number of time steps with $Q=8$ and $Q=16$. Comparisons of the SNN and ANN output activations, $\phi^l(T)$ and a^l respectively for (b) $Q=8$ and $T=4$, (c) $Q=8$ and $T=2$. Reducing the number of time steps from 4 to 2 increases the expected quantization error from $0.0625\lambda^l$ to $0.125\lambda^l$.

where $H(\cdot)$ denotes the heaviside function. Note that instead of resetting the membrane potential to zero after the spike firing, we use the reset-by-subtraction scheme where the surplus membrane potential over the firing threshold is preserved and propagated to the subsequent time step.

3.2 ANN-to-SNN Conversion

The primary goal of ANN-to-SNN conversion is to approximate the SNN spike firing rate with the multi-bit nonlinear activation output of the ANN with the other trainable parameters being copied from the ANN to the SNN. In particular, rearranging Eq. 4 to isolate the expression for $s^l(t)\theta^l$, summing for $t=1$ to $t=T$, and dividing both sides by T , we obtain

$$\frac{\sum_{t=1}^T s^l(t)\theta^l}{T} = \frac{\sum_{t=1}^T z^l(t)}{T} + \left(\frac{u^l(0) - u^l(T)}{T} \right). \quad (5)$$

Then, substituting

$$\phi^l(T) = \frac{\sum_{t=1}^T s^l(t)\theta^l}{T}, \text{ and } Z^l(T) = \frac{\sum_{t=1}^T z^l(t)}{T}$$

to denote the average spiking rate and presynaptic potential for the layer l respectively, we obtain

$$\phi^l(T) = Z^l(T) - \left(\frac{u^l(T) - u^l(0)}{T} \right) \quad (6)$$

Note that for a very large T , $\phi^l(T)$ can be approximated with $Z^l(T)$. Importantly, the resulting function $\phi^l(T)$ is equivalent to the ANN ReLU activation function, because it outputs zero for negative values of the input (since the accumulated input current is zero when negative) and directly reflects the positive values of the input current. This analogy is essential in understanding the transition from SNNs to ANNs using spike-based models. However, for the low T in our use-case, the residual term $\left(\frac{u^l(T) - u^l(0)}{T} \right)$ introduces error in the ANN-to-SNN conversion error, which previous works (Hao et al., 2023a;b; Bu et al., 2022b) refer to as *unevenness* error. These works also took into account two other types of conversion errors, namely *quantization* and *clipping* errors. Quantization error occurs due to the discrete nature of $\phi^l(T)$ which has a quantization resolution (QR) of $\frac{\theta^l}{T}$. Clipping error occurs due to the upper bound of $\phi^l(T) = \theta^l$. However, both these errors can be eliminated with the QCFS activation function in the source ANN (see Eq. 2) and setting $\theta^l = \lambda^l$ and $T=Q$. This yields the same QR of $\frac{\theta^l}{T}$ and upper bound of θ^l as the ANN activation.

4 Analysis of Conversion Errors

Although we can eliminate the quantization error by setting $T=Q$, the error increases as T is decreased significantly from Q for low-latency SNNs¹. This is because the absolute difference between the ANN

¹Note that T cannot always be equal to Q for practical purposes, since we may want multiple SNNs with different number of time steps from a single pre-trained ANN

activations and SNN average post-synaptic potentials increases as $(Q-T)$ increases as shown in Fig 2(b)-(c). Note that Q cannot be too small, otherwise, the source ANN cannot be trained with high accuracy. To mitigate this concern, we propose to improve the SNN capacity at low T by embedding the information of both the timing and the binary value of spikes in each membrane potential. As shown later in Section 5, this eliminates the *quantization error* at $T=\log_2 Q$. This results in an exponential drop in the number of time steps compared to prior works that require $T=Q$ (Bu et al., 2022b). As our work already enables a small value of T , the drop in SNN performance with further lower $T<\log_2 Q$ becomes negligible compared to prior works. Moreover, at low timesteps, the *unevenness error* increases as shown in Fig. 2(a), and even dominates the total error as shown in Fig. 3(Right), which highlights its importance for our use case. Previous works (Hao et al., 2023b;a) attempted to reduce this error by observing and shifting the membrane potential after some number of time steps, which dictates the upper bound of the total latency. Moreover, (Hao et al., 2023b) requires iterative potential correction by injecting or eliminating one spike per neuron at a time, which also increases the inference latency. That said, the unevenness error is difficult to overcome with the current IF models. To eliminate the unevenness error, $u^l(T)$ must fall in the range $[0, \theta^l]$ (Bu et al., 2022b). However, this cannot be guaranteed without the prior information of the post-synaptic potentials (up to T time steps). The key reason this cannot be guaranteed is the neuron reset mechanism, which dynamically lowers the post-synaptic potential value based on the input spikes. By shifting all neuron resets to the last time step T , and matching the ANN activation and SNN post-synaptic values at each time step, *we can completely eliminate this unevenness error*, as shown in Section 5.

5 Proposed Method

In this section, we propose our ANN-to-SNN conversion framework, which involves training the source ANN using the QCFS activation function (Bu et al., 2022b) and a 1) *bit-wise fine-grained ℓ_1 regularizer*, followed by 2) *shifting the bias term of the BN layers*, and 3) *modifying the IF model* where the neuron spiking mechanism and reset are pushed after the current accumulation over all the time steps.

5.1 ANN-to-SNN Conversion

To enable lossless ANN-to-SNN conversion, the IF layer output should be equal to the bit-wise representation of the output of the corresponding QCFS layer in the l^{th} block, which can be represented as $s^l(t)=a_t^l \forall t \in [1, T]$, where a_t^l denotes the t^{th} bit of a^l starting from the most significant bit. This ensures that the cumulative spike train over $T=\log_2 Q$ time steps reconstructs the full quantized activation value of the ANN.

We first show how this is guaranteed for the input block and then for any hidden block l by induction.

Input Block: Similar to prior works targeting low-latency SNNs (Bu et al., 2022b;a; Rathi et al., 2020a), we directly use multi-bit inputs that incur multiplications in the first layer, whose overhead is negligible in a deep SNN. Hence, the input to the first IF layer in the SNN (output of the first convolution, followed by BN layer) is identical to the first QCFS layer in the ANN. The first QCFS layer yields the output a^1 with $T=\log_2 Q$ bits. The first IF layer also yields identical outputs $s^1(t) = a_t^1$ at the t^{th} time step, with the proposed neuron model as shown later in Eqs. 8 and 9.

Hidden Block: To incorporate the information of both the firing time and binary value of the spikes, we multiply the input $s^{l-1}(t)$ of the IF layer (i.e., output of the convolution followed by a BN layer) in the l^{th} block by $2^{(t-1)}$ at the t^{th} time step, which can be easily implemented by a left shifter. Note that the additional compute overhead due to the shifting is negligible as shown later in Section 6.3. The resulting SNN input current in the l^{th} block is computed as $\hat{z}^l(t) = f^{BN}(f^{conv}(2^{t-1}s^{l-1}(t)))$. The input of the corresponding ANN QCFS layer is $f^{BN}(f^{conv}(a^{l-1}))$ where a^{l-1} can be denoted as $\sum_{t=1}^T 2^{t-1}s^{l-1}(t)$ by induction.

Condition 1: For lossless conversion, let us first satisfy that the accumulated input current over T time steps is equal to the input of the corresponding QCFS layer in the l^{th} block.

Mathematically, representing the composite function $f^{BN}(f^{conv}(\cdot))$ as g^{ANN} and g^{SNN} for the source ANN and its converted SNN respectively, Condition I can be re-written as

$$\sum_{t=1}^T g^{SNN}(k \cdot s^{l-1}(t)) = g^{ANN} \left(\sum_{t=1}^T k \cdot s^{l-1}(t) \right) \quad (7)$$

where $k=2^{t-1}$. However, this additive property does not hold for any arbitrary source ANN and its converted SNN, due to the BN layer. We satisfy this property by modifying the bias of each BN layer during ANN-to-SNN conversion, as shown in Theorem I below, whose proof is in Appendix A.2.

Theorem I: For the l^{th} block in the source ANN, let us denote W^l as the weights of the convolutional layer, and μ^l , σ^l , γ^l , and β^l as the trainable parameters of the BN layer. Let us denote the same parameters of the converted SNN for as W_c^l , μ_c^l , σ_c^l , γ_c^l , and β_c^l . Then, Eq. 7 holds true if $W_c^l = W^l$, $\mu_c^l = \mu^l$, $\sigma_c^l = \sigma^l$, $\gamma_c^l = \gamma^l$, and $\beta_c^l = \frac{\beta^l}{T} + (1 - \frac{1}{T}) \frac{\gamma^l \mu^l}{\beta^l}$.

Theorem II: If Condition I (Eq. 7) is satisfied and the post-synaptic potential accumulation, neuron firing, and reset model adhere to Eqs. 8 and 9 below, the lossless conversion objective i.e., $s^l(t) = a_t^l \forall t \in [1, T]$ is satisfied for any hidden block l .

$$\hat{z}^l(t) = \left(\gamma_c^l \left(\frac{2^{t-1} W_c^l s^{l-1}(t) \theta^{l-1} - \mu_c^l}{\sigma_c^l} \right) + \beta_c^l \right), \quad (8)$$

$$u^l(1) = \sum_{t=1}^T \hat{z}^l(t), \quad s^l(t) = H \left(u^l(t) - \frac{\theta^l}{2^t} \right), \quad u^l(t+1) = u^l(t) - s^l(t) \frac{\theta^l}{2^t}. \quad (9)$$

The proof of Theorem II is shown in Appendix A.2. Our conversion framework is illustrated in Fig. 3(Left). Note that our neuron model postpones the firing and reset mechanism until after the input current is accumulated from the incoming spikes emitted over all the T time steps in the previous layer. Hence, our model does not change the computational complexity of the traditional IF model. Moreover, our neuron model can be supported in programmable neuromorphic chips, that implements current accumulation, threshold comparison, and potential reset independently in a modular fashion. Since our model needs to acquire $\hat{z}^l(T)$, before transmitting the spikes at any time step to the subsequent layer, it requires layer-by-layer propagation, as used in advanced conversion works (Hao et al., 2023b;a). However, *this does not prohibit the asynchronous computations that can be accelerated by an asynchronous accelerator such as Loihi. In particular, spikes are transmitted to the next layer as soon as they are computed. Moreover, our implemented framework adheres to this scheme and thus our reported accuracies are consistent with the asynchronous implementation.* The only constraint the layer-by-layer propagation incurs is that all time steps of the previous layer must be computed before the spikes of the first time step of the next layer can be computed. However, this constraint does not impose any penalty, as layer-by-layer propagation is superior compared to its alternative step-by-step propagation in terms of system efficiency as shown in Appendix A.3.

While our approach of separating the aggregation and emission phases is similar to (Liu et al., 2022), there are notable differences that result in improved SNN accuracy, particularly at low time steps. Firstly, our method embeds both the timing and binary value of spikes within the accumulated input current (as indicated by the term 2^{t-1} in Eq. 9). Secondly, we provide a mathematical proof demonstrating that our proposed neuron model completely eliminates the conversion error. In contrast, (Liu et al., 2022) empirically shows that their inverted LIF model only reduces (not eliminate) the conversion error.

5.2 Activation Sparsity

Although our proposed framework can significantly reduce T while eliminating the conversion error, the spiking activity does not reduce proportionally. In fact, we can see from Fig. 7(a) that the spiking activity of a VGG-16 based SNN evaluated on CIFAR10 drops only $\sim 3\%$ (36.2% to 33.0%) when T decreases from 8 to 4. We hypothesize this is because the SNN tries to pack a similar number of spikes within the few time steps available. To mitigate this concern, we propose a fine-grained regularization method that encourages more zeros in the bit-wise representation of the source ANN. As our approach enforces similarity between

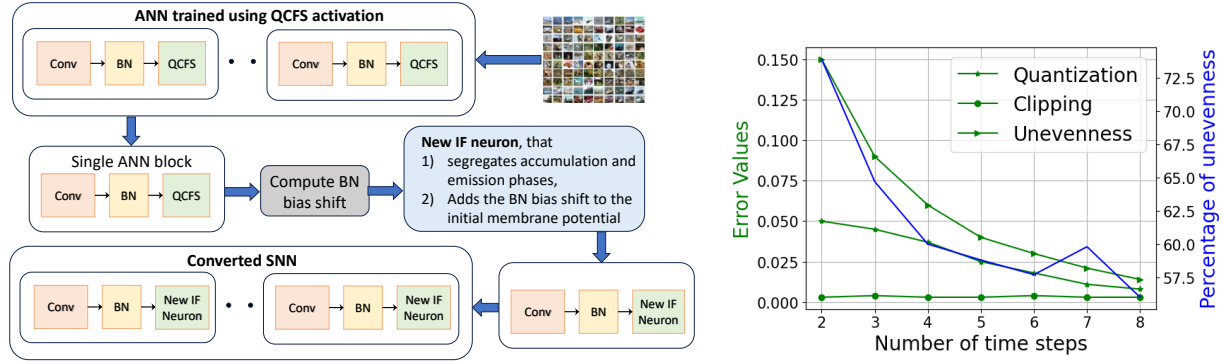


Figure 3: (Left) Proposed ANN-to-SNN conversion framework, encompassing i) training of the source ANN using the QCFS activation function, ii) computing the shift of the bias term of the BN layers, and copying the other trainable parameters and iii) modification of the IF neuron. (Right) Comparison of the average magnitude of quantization, clipping, and unevenness errors between the ANN and SNN.

the SNN spiking and ANN bit-wise output, this encourages more spike sparsity under low T , which in turn, decreases the compute complexity of the SNN when deployed on neuromorphic hardware. The training loss function (L_{total}) of our proposed approach is shown below in Eq. 10, where $a_t^{i,l}$ denotes the t^{th} bit of the i^{th} activation value in layer l , L_{CE} denotes the cross-entropy loss calculated on the softmax output of the last layer L , L_{SP} denotes the proposed ℓ_1 regularizer loss, and λ is the regularization coefficient.

$$L_{total} = L_{CE} + \lambda L_{SP} = L_{CE} + \lambda \sum_{l=1}^{L-1} \sum_{t=1}^T \sum_{i=1}^N a_t^{i,l}. \quad (10)$$

Note that we only accumulate (and do not spike) the post-synaptic potential in the last layer L , and hence, we do not incorporate the loss due to $a_t^{i,l}$ for $l=L$. Since $a_t^{i,l} \in \{0, 1\}$, its gradients are either zero or undefined, and so, we cannot directly optimize L_{SP} using backpropagation. To mitigate this issue, inspired by the straight-through estimator (Bengio et al., 2013), we propose a form of surrogate gradient descent as shown below, where $a^{i,l}$ denotes the t -bit activation of neuron i in layer l :

$$\frac{\partial L_{SP}}{\partial a^{i,l}} = \lambda \sum_{l=1}^L \sum_{i=1}^N \sum_{t=1}^T \frac{\partial a_t^{i,l}}{\partial a^{i,l}}, \quad \frac{\partial a_t^{i,l}}{\partial a^{i,l}} = \begin{cases} 1, & \text{if } 0 < a^{i,l} < \lambda^l \\ 0, & \text{otherwise} \end{cases} \quad (11)$$

6 Experimental Results

In this section, we demonstrate the efficacy of our framework on image recognition tasks with CIFAR-10 (Lecun et al., 1998), CIFAR100 (Krizhevsky, 2009), and ImageNet datasets (Deng et al., 2009). Similar to prior works, we evaluate our framework on VGG-16 (Simonyan & Zisserman, 2014), ResNet18 (He et al., 2016), ResNet20, and ResNet34 architectures for the source ANNs. To the best of our knowledge, we are the first to yield low latency SNNs based on the MobileNetV2 (Sandler et al., 2018) architecture. We compare our method with the SOTA ANN-to-SNN conversion methods including Rate Norm Layer (RNL) (Ding et al., 2021), Signed Neuron with Memory (SNM) (Wang et al., 2022a), radix encoded SNN (radix-SNN) (Wang et al., 2022b), SNN Conversion with Advanced Pipeline (SNNC-AP) (Li et al., 2021a), Optimized Potential Initialization (OPI) (Bu et al., 2022a), QCFS (Bu et al., 2022b), Bridging Offset Spikes (BOS) (Hao et al., 2023b), Residual Membrane Potential (SRP) (Hao et al., 2023a) and direct training methods including Dual Phase (Wang et al., 2023b), Diet-SNN (Rathi et al., 2020a), Information loss minimization (IM-Loss) (Guo et al., 2022a), Differentiable Spike Representation (DSR) (Li et al., 2021b), Temporal Efficient Training (Deng et al., 2022), parametric leaky-integrate-and-fire (PLIF) (Fang et al., 2021), RecDis-SNN (Guo et al., 2022c), Membrane Potential Reset (MPR) (Guo et al., 2022b), Temporal Effective Batch Normalization (TEBN) (Duan et al., 2022), and Surrogate Module Learning (SML) (Deng et al., 2023). More details about the proposed conversion algorithm and training configurations are in Appendix A.1.

Architecture	Method	ANN	$T=2$	$T=4$	$T=6$	$T=8$	$T=16$	$T=32$
VGG16	RNL	92.82%	-	-	-	-	57.90%	85.40%
	SNNC-AP	95.72%	-	-	-	-	-	93.71%
	OPI	94.57%	-	-	-	90.96%	93.38%	94.20%
	BOS*	95.51%	-	-	95.36%	95.46%	95.54%	95.61%
	Radix-SNN	-	-	93.84%	94.82%	-	-	-
	QCFS	95.52%	91.18%	93.96%	94.70%	94.95%	95.40%	95.54%
	Ours	95.82%	94.21%	95.82%	95.79%	95.82%	95.84%	95.81%
ResNet18	OPI	96.04%	-	-	-	66.24%	87.22%	91.88%
	BOS*	95.64%	-	-	95.25%	95.45%	95.68%	95.68%
	Radix-SNN	-	-	94.43%	95.26%	-	-	-
	QCFS	95.64%	91.75%	93.83%	94.79%	95.04%	95.56%	95.67%
	Ours	96.68%	96.12%	96.68%	96.65%	96.67%	96.73%	96.70%
ResNet20	OPI	92.74%	-	-	-	66.24%	87.22%	91.88%
	BOS*	91.77%	-	-	89.88%	91.26%	92.15%	92.18%
	QCFS	91.77%	73.20%	83.75%	83.79%	89.55%	91.62%	92.24%
	Ours	93.60%	86.9%	93.60%	93.57%	93.66%	93.75%	93.82%

Table 1: Comparison of our proposed method to existing ANN-to-SNN conversion approaches on CIFAR10. $Q = 16$ for all architectures, $\lambda=1e-8$. *BOS incurs at least 4 additional time steps to initialize the membrane potential, so their results are reported from $T>4$.

6.1 Efficacy of Proposed Method

To verify the efficacy of our proposed method, we compare the accuracies obtained by our source ANN and the converted SNN on CIFAR datasets. As shown in Fig. 4, for both VGG and ResNet architectures, the accuracies obtained by our source ANN and converted SNN are identical for $T=\log_2 Q$. This is expected since we ensure that both the ANN and SNN produce the same activation outputs with the shift of the bias term of each BN layer. Hence, unlike previous works, there is no layer-wise error that gets accumulated and transmitted to the output layer. However, the SNN test accuracy starts reducing for lower T , which is due to the difference between the ANN and SNN activation outputs, but is still higher compared with existing works at the same T as shown below.

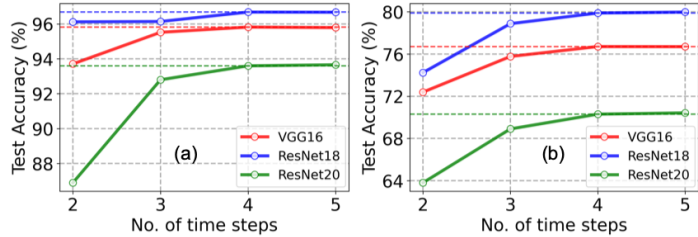


Figure 4: Comparison of the test accuracy of our conversion method for different time steps with $Q = 16$ on (a) CIFAR10 and (b) CIFAR100 datasets. For $T=\log_2 Q=4$, the ANN & SNN test accuracies are identical. The source ANN accuracies are shown in dotted lines.

6.2 Comparison with SOTA

We compare our proposed framework with the SOTA ANN-to-SNN conversion approaches on CIFAR10 and ImageNet in Table 1 and 2 respectively. For a low number of time steps, especially $T \leq 4$, the test accuracy of the SNNs trained with our method surpasses all the existing methods. Our SNNs can also outperform some of the recently proposed SNNs that incur even higher number of time steps. For example, QCFS reported a test accuracy of 94.95% at $T=8$; our method can surpass that accuracy (yield 95.82%) at $T=4$. Note that (Hao et al., 2023a;b) requires additional time steps to capture the temporal trend of the membrane potential. The authors reported 4 extra time steps for the accuracy numbers that are shown in Table 1. As a result, they require at least 5 time steps during inference, and their reported accuracies are lower compared to our SNNs

Architecture	Method	ANN	$T=2$	$T=4$	$T=6$	$T=8$	$T=16$	$T=32$
ResNet34	SNM	73.18%	-	-	-	-	-	64.78%
	SNNC-AP	75.36%	-	-	-	-	-	63.64%
	OPI	93.63%	-	-	-	-	-	60.30%
	BOS*	74.22%	-	-	67.12%	68.86%	74.17%	73.95%
	SRP*	74.32%	-	-	-	57.22%	67.62%	68.18%
	Radix-SNN	-	-	72.52%	73.45%	73.65%	-	-
	QCFS	74.32%	-	-	-	35.06%	59.35%	69.37%
MobileNetV2	Ours	75.12%	54.27%	75.12%	75.00%	75.02%	75.10%	75.14%
	SNNC-AP	73.40%	-	-	-	-	-	37.43%
	QCFS	69.02%	0.20%	0.26%	0.53%	1.12%	21.74%	58.45%
	Ours	69.02%	22.62%	68.81%	68.89%	68.98%	69.02%	69.01%

Table 2: Comparison of our proposed method to existing conversion methods on ImageNet. $Q=16$ for both ResNet34 and MobileNetV2, and $\lambda=5e-10$. *BOS and SRP incurs at least 4 and 8 additional time steps to initialize the potential, so their results are reported from $T>4$ and $T>8$ respectively.

at iso-time-step across different architectures and datasets. Moreover, our approach results in $>2\%$ increase in test accuracy on both CIFAR10 and ImageNet compared to radix encoding (Wang et al., 2022b), that proposed a shifting method similar to our left-shift approach, for low time steps (<4). This demonstrates the efficacy of our BN bias shift and neuron model. Moreover, as shown in Table 3, our low-latency accuracies are also higher compared to other SOTA yet memory-expensive SNN training techniques, such as BPTT and hybrid training, at iso-time-step. Lastly, compared to these, our conversion approach leverages standard ANN training with QCFS activation and requires changing only one parameter of each BN layer, that is not repeated across time steps, before the SNN inference process.

6.3 Energy Efficiency

Our modified IF model incurs the same number of membrane potential update, neuron firing, and reset, compared to the traditional IF model with identical spike sparsity. The only additional overhead is the left shift operation that is performed on each convolutional layer output in each time step. As shown in Table 6 in Appendix A.4, a left shift operation consumes similar energy as an addition operation with identical bit-precision. However, the total number of left shift operations is significantly lower than the number of addition operations incurred in an SNN for the spiking convolution operation. Intuitively, this is because the computational complexity of the spiking convolution operation and the left shift operation are $\mathcal{O}(sk^2c_{in}c_{out}HW)$ and $\mathcal{O}(c_{out}HW)$ respectively, where s denotes the sparsity. Note that k denotes the kernel size, c_{in} and c_{out} denote the number of input and output channels respectively, and H and W denote the spatial dimensions of the activation map. Even with a sparsity of 90%, for $c_{in}=512$ and $k=3$, in ResNet18, we have $\frac{sk^2c_{in}c_{out}HW}{c_{out}HW}=406.8$. Hence, as shown in Fig. 5(a), the left shifts incur negligible overhead in the total compute energy across both VGG and ResNet architectures. Moreover, left shifts can also be supported in programmable neuromorphic chips.

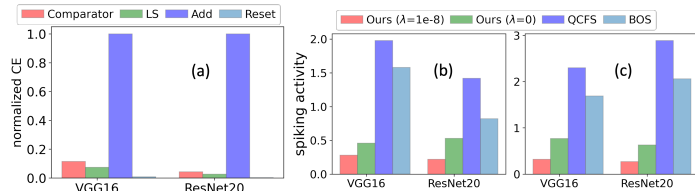


Figure 5: (a) Comparison of the compute energy of each SNN operation with $\lambda=1e-8$ on CIFAR10. Comparison of the spiking activities of the SNNs obtained via our and SOTA conversion methods on (b) CIFAR10 and (c) CIFAR100 with VGG16 and ResNet20. In (a), LS denotes the left shift operation, and CE denotes compute energy.

Our low-latency SNNs significantly reduce the memory access cost, which is dominated by the successive *read* and *write* operations of the membrane potentials in each time step. Moreover, our fine-grained regularizer significantly reduces the spiking activity of the network. As shown in Fig. 5(b)-(c), with VGG16, we can

Dataset	Method	Approach	Architecture	Accuracy	Time Steps
CIFAR10	Dual-Phase	Hybrid	ResNet18	93.27	4
	IM-Loss	BPTT	ResNet19	95.40	
	MPR	BPTT	ResNet19	96.27	
	TET	BPTT	ResNet19	94.44	
	RecDis-SNN	BPTT	ResNet19	95.53	
	TEBN	BPTT	ResNet19	95.58	
	SurrModu	BPTT	ResNet19	96.04	
	Ours	ANN-to-SNN	ResNet18	96.68	
ImageNet	Dspike	Supervised learning	VGG16	71.24	5
	Diet-SNN	Hybrid	VGG16	69.00	5
	SEW ResNet	BPTT	ResNet34	67.04	4
	IM-Loss	BPTT	VGG16	70.65	5
	RMP-Loss	BPTT	ResNet34	65.27	4
	SurrModu	BPTT	ResNet34	68.25	4
	SDT V2	BPTT	Meta-Spikeformer	80.00	4
	Spikformer V2	BPTT	Spikformer V2-8-512	80.38	4
	Ours	ANN-to-SNN	ResNet34	75.12	4

Table 3: Comparison of our method with SOTA BPTT and hybrid training approaches.

obtain a $1.64\times$ reduction for CIFAR10 and $2.40\times$ reduction for CIFAR100. For ResNet-18 on CIFAR10 and ResNet-34 on CIFAR100, the reduction factors are $2.41\times$ and $2.33\times$ respectively. Compared to SOTA conversion approaches (Bu et al., 2022b; Hao et al., 2023b), we obtain $3.73\text{--}10.70\times$ reduction in spiking activity. This reduced spiking activity linearly reduces the compute energy. Thus, our proposed low-latency conversion framework, coupled with high spike sparsity, can significantly reduce the combined system energy. Detailed energy comparisons with ANNs and additional analysis are in Appendix A.4.

6.4 Ablation study of Neuron Model

We conduct ablation studies of our proposed encoding and conversion framework using the traditional IF model. As shown in Table 4, the SNN accuracy drops compared to the ANN counterpart, and the degradation is severe for low (2-4) time steps. This is due to the deviation error that appears with the normal IF model, and increases significantly at low time steps, dominating the total error. These results validate our hypothesis presented in Section 3. Additionally, when we use the normal IF model, the encoding and bias shift of the BN layers still yield noticeable accuracy increase compared to the QCFS training method that our work is based on, especially for 2-4 time steps. For hardware that can only support the standard IF model, our conversion framework employing this model yields superior accuracy compared to most of the existing SNN works, as shown in Table 1.

6.5 Comparison with quantized ANN

While SNNs were originally proposed to mimic the neural mechanism of humans, one important goal of SNNs is the extreme energy efficiency arising from the spike sparsity and accumulate-only operations, while maintaining state-of-the-art accuracy. We realize this goal by drawing inspiration from activation quantized ANNs and proposing a new neuron model and batch norm (BN) bias modification strategy, that ensures the ANN and average SNN outputs are identical at each layer. While this implies some degree of similarity with quantized ANNs, marrying the efficiency benefits from the quantization in ANNs and sparsity in SNNs helps enable low-power and low-latency neural networks, particularly given the rise of neuromorphic chips.

As shown in Table 5, with VGG16 and ResNet20 on CIFAR10, our SNNs incur only a marginal reduction of test accuracy compared to quantized ANNs. This reduction is due to our fine-grained ℓ_1 regularizer that trades accuracy for spiking activity. Note that for a fair comparison, we use $T = Q$, where T is the total

Architecture	Left shift	BN bias shift	Modified IF	$T=2$	$T=4$	$T=6$	$T=8$	$T=16$
VGG16	×	×	×	91.08%	93.82%	94.68%	94.90%	95.33%
	×	×	✓	92.42%	94.80%	95.17%	95.28%	95.21%
	✓	×	×	93.03%	95.12%	95.24%	95.18%	95.21%
	✓	✓	×	93.33%	95.23%	95.45%	95.45%	95.32%
	✓	✓	✓	94.21%	95.82%	95.79%	95.82%	95.84%
ResNet20	×	×	×	71.42%	83.91%	84.12%	88.72%	92.64%
	×	×	✓	76.21%	90.18%	91.92%	92.49%	92.62%
	✓	×	×	76.10%	91.22%	91.43%	92.40%	92.62%
	✓	✓	×	79.86%	91.81%	92.07%	93.24%	93.48%
	✓	✓	✓	86.92%	93.60%	93.57%	93.66%	93.75%

Table 4: Ablation study of the different components of our proposed method on CIFAR10 with VGG16 and ResNet20.

Architecture	$T=Q$	SNN Acc. (%)	QANN Acc. (%)
VGG16	2	94.21	94.73
	3	95.30	95.37
	4	95.82	96.02
ResNet20	2	86.90	86.73
	3	90.77	91.22
	4	93.60	94.06

Table 5: Comparison of accuracy of the SNNs obtained via our conversion framework with quantized ANNs (QANN) on CIFAR10.

number of SNN time steps, and Q is the activation bit-width of the ANN. While our SNNs incur a slight drop in accuracy, they are significantly more energy efficient than quantized ANNs. First, quantized ANN accelerators do not typically leverage activation sparsity that avoid computation when any of the bits in the activation are zero. Secondly, they require quantized multiply-and-accumulate (MAC) operations, which incur significantly more energy compared to accumulate (AC) operations required by SNNs. For example, a 4-bit integer MAC operation incurs $2.3\times$ higher compute energy compared to a 4-bit integer AC operation in 45 nm CMOS technology, as observed in our in-house FPGA simulations. Thirdly, our SNNs provide additional spike sparsity (on top of the natural spike sparsity) due to our fine-grained ℓ_1 regularizer, which further increases the energy-efficiency. As a result, our SNNs incur $\sim 5.1\times$ lower compute energy for $T = Q = 4$ as shown in Table 10 in Appendix, when averaged over VGG and ResNet architectures, on CIFAR10 and ImageNet.

7 Conclusion

In this paper, we first uncover the key sources of error in ANN-to-SNN conversion that have not been completely eliminated in existing works. We propose a novel conversion framework, that introduces a modified IF neuron model and shifts the bias term of each BN layer of the source ANN, before the SNN inference. Our neuron model has identical compute and memory complexity compared to the traditional IF neuron model. Our framework completely eliminates all sources of conversion errors when we use the same number of time steps as the bit precision of the source ANN. We also propose a fine-grained ℓ_1 regularizer during the source ANN training that minimizes the number of spikes in the converted SNN. This significantly increases the compute efficiency, while the ultra-low latency increases the memory efficiency of our SNNs. To the best of our knowledge, our work is the first to achieve ultra-low latency and compute energy, while still achieving the SOTA test accuracy on complex image recognition tasks with SNNs.

References

- Guillaume Bellec, Darjan Salaj, Anand Subramoney, Robert Legenstein, and Wolfgang Maass. Long short-term memory and learning-to-learn in networks of spiking neurons. *arXiv preprint arXiv:1803.09574*, 2018.
- Yoshua Bengio, Nicholas Léonard, and Aaron Courville. Estimating or propagating gradients through stochastic neurons for conditional computation. *arXiv preprint arXiv:1308.3432*, 2013.
- Léon Bottou. *Stochastic Gradient Descent Tricks*, pp. 421–436. Springer Berlin Heidelberg, Berlin, Heidelberg, 2012. ISBN 978-3-642-35289-8. doi: 10.1007/978-3-642-35289-8_25. URL https://doi.org/10.1007/978-3-642-35289-8_25.
- Tong Bu, Jianhao Ding, Zhaofer Yu, and Tiejun Huang. Optimized potential initialization for low-latency spiking neural networks. *Proceedings of the AAAI Conference on Artificial Intelligence*, 36(1):11–20, Jun. 2022a. doi: 10.1609/aaai.v36i1.19874. URL <https://ojs.aaai.org/index.php/AAAI/article/view/19874>.
- Tong Bu, Wei Fang, Jianhao Ding, Penglin Dai, Zhaofer Yu, and Tiejun Huang. Optimal ANN-SNN conversion for high-accuracy and ultra-low-latency spiking neural networks. In *International Conference on Learning Representations*, 2022b. URL https://openreview.net/forum?id=7B3IJMM1k_M.
- Y. Cao et al. Spiking deep convolutional neural networks for energy-efficient object recognition. *IJCV*, 113: 54–66, 05 2015.
- Ekin D. Cubuk, Barret Zoph, Dandelion Mane, Vijay Vasudevan, and Quoc V. Le. Autoaugment: Learning augmentation strategies from data. In *Proceedings of the IEEE/CVF Conference on Computer Vision and Pattern Recognition (CVPR)*, June 2019.
- G. Datta and P. A. Beerel. Can deep neural networks be converted to ultra low-latency spiking neural networks? In *DATE*, volume 1, pp. 718–723, 2022. doi: 10.23919/DATE54114.2022.9774704.
- G. Datta et al. Hoyer regularizer is all you need for ultra low-latency spiking neural networks. *arXiv preprint arXiv:2212.10170*, 2022.
- M. Davies et al. Loihi: A neuromorphic manycore processor with on-chip learning. *IEEE Micro*, 38(1):82–99, 2018. doi: 10.1109/MM.2018.112130359.
- J. Deng et al. ImageNet: A Large-Scale Hierarchical Image Database. In *CVPR*, 2009.
- S. Deng et al. Temporal efficient training of spiking neural network via gradient re-weighting. In *ICLR*, 2022. URL https://openreview.net/forum?id=_XNtisL32jv.
- Shikuang Deng and Shi Gu. Optimal conversion of conventional artificial neural networks to spiking neural networks. In *International Conference on Learning Representations*, 2021. URL <https://openreview.net/forum?id=FZ1oTwcXchK>.
- Shikuang Deng, Hao Lin, Yuhang Li, and Shi Gu. Surrogate module learning: Reduce the gradient error accumulation in training spiking neural networks. In Andreas Krause, Emma Brunskill, Kyunghyun Cho, Barbara Engelhardt, Sivan Sabato, and Jonathan Scarlett (eds.), *Proceedings of the 40th International Conference on Machine Learning*, volume 202 of *Proceedings of Machine Learning Research*, pp. 7645–7657. PMLR, 23–29 Jul 2023. URL <https://proceedings.mlr.press/v202/deng23d.html>.
- Terrance DeVries and Graham W. Taylor. Improved regularization of convolutional neural networks with cutout. *arXiv preprint arXiv:1708.04552*, 2017.
- P. U. Diehl et al. Fast-classifying, high-accuracy spiking deep networks through weight and threshold balancing. In *2015 International Joint Conference on Neural Networks (IJCNN)*, volume 1, pp. 1–8, 2015.

- Jianhao Ding, Zhaofei Yu, Yonghong Tian, and Tiejun Huang. Optimal ann-snn conversion for fast and accurate inference in deep spiking neural networks. In Zhi-Hua Zhou (ed.), *Proceedings of the Thirtieth International Joint Conference on Artificial Intelligence, IJCAI-21*, pp. 2328–2336. International Joint Conferences on Artificial Intelligence Organization, 8 2021. doi: 10.24963/ijcai.2021/321. URL <https://doi.org/10.24963/ijcai.2021/321>. Main Track.
- Chaoteng Duan, Jianhao Ding, Shiyan Chen, Zhaofei Yu, and Tiejun Huang. Temporal effective batch normalization in spiking neural networks. In Alice H. Oh, Alekh Agarwal, Danielle Belgrave, and Kyunghyun Cho (eds.), *Advances in Neural Information Processing Systems*, 2022. URL <https://openreview.net/forum?id=fLIggyQiJqz>.
- Wei Fang, Yanqi Chen, Jianhao Ding, Zhaofei Yu, Timothée Masquelier, Ding Chen, Liwei Huang, Huihui Zhou, Guoqi Li, Yonghong Tian, et al. Spikingjelly. <https://github.com/fangwei123456/spikingjelly>, 2020. Accessed: YYYY-MM-DD.
- Wei Fang, Zhaofei Yu, Yanqi Chen, Timothée Masquelier, Tiejun Huang, and Yonghong Tian. Incorporating learnable membrane time constant to enhance learning of spiking neural networks. In *Proceedings of the IEEE/CVF International Conference on Computer Vision (ICCV)*, pp. 2661–2671, October 2021.
- Amir Gholami, Sehoon Kim, Zhen Dong, Zhewei Yao, Michael W. Mahoney, and Kurt Keutzer. A survey of quantization methods for efficient neural network inference. *arXiv preprint arXiv:2103.13630*, 2021.
- Yufei Guo, Yuanpei Chen, Liwen Zhang, Xiaode Liu, Yinglei Wang, Xuhui Huang, and Zhe Ma. IM-loss: Information maximization loss for spiking neural networks. In Alice H. Oh, Alekh Agarwal, Danielle Belgrave, and Kyunghyun Cho (eds.), *Advances in Neural Information Processing Systems*, 2022a. URL https://openreview.net/forum?id=Jw34v_84m2b.
- Yufei Guo, Yuanpei Chen, Liwen Zhang, YingLei Wang, Xiaode Liu, Xinyi Tong, Yuanyuan Ou, Xuhui Huang, and Zhe Ma. Reducing information loss for spiking neural networks. In *Computer Vision – ECCV 2022: 17th European Conference, Tel Aviv, Israel, October 23–27, 2022, Proceedings, Part XI*, pp. 36–52, Berlin, Heidelberg, 2022b. Springer-Verlag. ISBN 978-3-031-20082-3. doi: 10.1007/978-3-031-20083-0_3. URL https://doi.org/10.1007/978-3-031-20083-0_3.
- Yufei Guo, Xinyi Tong, Yuanpei Chen, Liwen Zhang, Xiaode Liu, Zhe Ma, and Xuhui Huang. Recdis-snn: Rectifying membrane potential distribution for directly training spiking neural networks. In *Proceedings of the IEEE/CVF Conference on Computer Vision and Pattern Recognition (CVPR)*, pp. 326–335, June 2022c.
- Yufei Guo, Xiaode Liu, Yuanpei Chen, Liwen Zhang, Weihang Peng, Yuhan Zhang, Xuhui Huang, and Zhe Ma. Rmp-loss: Regularizing membrane potential distribution for spiking neural networks. *arXiv preprint arXiv:2308.06787*, 2023a.
- Yufei Guo, Yuhan Zhang, Yuanpei Chen, Weihang Peng, Xiaode Liu, Liwen Zhang, Xuhui Huang, and Zhe Ma. Membrane potential batch normalization for spiking neural networks. *arXiv preprint arXiv:2308.08359*, 2023b.
- Zecheng Hao, Tong Bu, Jianhao Ding, Tiejun Huang, and Zhaofei Yu. Reducing ann-snn conversion error through residual membrane potential. *Proceedings of the AAAI Conference on Artificial Intelligence*, 37 (1):11–21, Jun. 2023a. doi: 10.1609/aaai.v37i1.25071. URL <https://ojs.aaai.org/index.php/AAAI/article/view/25071>.
- Zecheng Hao, Jianhao Ding, Tong Bu, Tiejun Huang, and Zhaofei Yu. Bridging the gap between ANNs and SNNs by calibrating offset spikes. In *The Eleventh International Conference on Learning Representations*, 2023b. URL <https://openreview.net/forum?id=PFbzowZyZRX>.
- K. He et al. Deep residual learning for image recognition. In *CVPR*, pp. 770–778, 2016.

- Nguyen-Dong Ho and Ik-Joon Chang. Tcl: an ann-to-snn conversion with trainable clipping layers. In *2021 58th ACM/IEEE Design Automation Conference (DAC)*, pp. 793–798, 2021. doi: 10.1109/DAC18074.2021.9586266.
- M. Horowitz. Computing’s energy problem (and what we can do about it). In *ISSCC*, pp. 10–14, 2014.
- Yangfan Hu, Qian Zheng, Xudong Jiang, and Gang Pan. Fast-snn: Fast spiking neural network by converting quantized ann. *IEEE Transactions on Pattern Analysis and Machine Intelligence*, 45(12):14546–14562, 2023a. doi: 10.1109/TPAMI.2023.3275769.
- Yangfan Hu, Qian Zheng, Xudong Jiang, and Gang Pan. Fast-snn: Fast spiking neural network by converting quantized ann. *IEEE Transactions on Pattern Analysis and Machine Intelligence*, 45(12):14546–14562, 2023b. doi: 10.1109/TPAMI.2023.3275769.
- Yangfan Hu et al. Spiking deep residual network. *arXiv preprint arXiv:1805.01352*, 2018.
- Haiyan Jiang, Srinivas Anumasa, Giulia De Masi, Huan Xiong, and Bin Gu. A unified optimization framework of ANN-SNN conversion: Towards optimal mapping from activation values to firing rates. In Andreas Krause, Emma Brunskill, Kyunghyun Cho, Barbara Engelhardt, Sivan Sabato, and Jonathan Scarlett (eds.), *Proceedings of the 40th International Conference on Machine Learning*, volume 202 of *Proceedings of Machine Learning Research*, pp. 14945–14974. PMLR, 23–29 Jul 2023. URL <https://proceedings.mlr.press/v202/jiang23a.html>.
- Seijoon Kim, Seongsik Park, Byunggook Na, and Sungroh Yoon. Spiking-YOLO: Spiking neural network for energy-efficient object detection. *arXiv preprint arXiv:1903.06530*, 2019.
- Y. Kim et al. Revisiting batch normalization for training low-latency deep spiking neural networks from scratch. *arXiv preprint arXiv:2010.01729*, 2020.
- A. Krizhevsky. Learning multiple layers of features from tiny images, 2009. URL <https://www.cs.toronto.edu/~kriz/learning-features-2009-TR.pdf>.
- Y. Lecun, L. Bottou, Y. Bengio, and P. Haffner. Gradient-based learning applied to document recognition. *Proceedings of the IEEE*, 86(11):2278–2324, 1998. doi: 10.1109/5.726791.
- J. H. Lee et al. Training deep spiking neural networks using backpropagation. *Frontiers in Neuroscience*, 10, 2016.
- Yang Li and Yi Zeng. Efficient and accurate conversion of spiking neural network with burst spikes. In Lud De Raedt (ed.), *Proceedings of the Thirty-First International Joint Conference on Artificial Intelligence, IJCAI-22*, pp. 2485–2491. International Joint Conferences on Artificial Intelligence Organization, 7 2022. doi: 10.24963/ijcai.2022/345. URL <https://doi.org/10.24963/ijcai.2022/345>. Main Track.
- Yuhang Li, Shikuang Deng, Xin Dong, Ruihao Gong, and Shi Gu. A free lunch from ann: Towards efficient, accurate spiking neural networks calibration. In *International Conference on Machine Learning*, pp. 6316–6325. PMLR, 2021a.
- Yuhang Li, Yufei Guo, Shanghang Zhang, Shikuang Deng, Yongqing Hai, and Shi Gu. Differentiable spike: Rethinking gradient-descent for training spiking neural networks. In M. Ranzato, A. Beygelzimer, Y. Dauphin, P.S. Liang, and J. Wortman Vaughan (eds.), *Advances in Neural Information Processing Systems*, volume 34, pp. 23426–23439. Curran Associates, Inc., 2021b. URL <https://proceedings.neurips.cc/paper/2021/file/c4ca4238a0b923820dcc509a6f75849b-Paper.pdf>.
- Fangxin Liu, Wenbo Zhao, Yongbiao Chen, Zongwu Wang, and Li Jiang. Spikeconverter: An efficient conversion framework zipping the gap between artificial neural networks and spiking neural networks. *Proceedings of the AAAI Conference on Artificial Intelligence*, 36(2):1692–1701, Jun. 2022. doi: 10.1609/aaai.v36i2.20061. URL <https://ojs.aaai.org/index.php/AAAI/article/view/20061>.
- Ilya Loshchilov and Frank Hutter. SGDR: Stochastic gradient descent with warm restarts. In *International Conference on Learning Representations*, 2017. URL <https://openreview.net/forum?id=Skq89Scxx>.

- Wolfgang Maass. Networks of spiking neurons: The third generation of neural network models. *Neural Networks*, 10(9):1659–1671, 1997. ISSN 0893-6080. doi: [https://doi.org/10.1016/S0893-6080\(97\)00011-7](https://doi.org/10.1016/S0893-6080(97)00011-7). URL <https://www.sciencedirect.com/science/article/pii/S0893608097000117>.
- Qingyan Meng, Mingqing Xiao, Shen Yan, Yisen Wang, Zhouchen Lin, and Zhi-Quan Luo. Training high-performance low-latency spiking neural networks by differentiation on spike representation. In *Proceedings of the IEEE/CVF Conference on Computer Vision and Pattern Recognition (CVPR)*, pp. 12444–12453, June 2022a.
- Qingyan Meng, Shen Yan, Mingqing Xiao, Yisen Wang, Zhouchen Lin, and Zhi-Quan Luo. Training much deeper spiking neural networks with a small number of time-steps. *Neural Networks*, 153:254–268, 2022b. ISSN 0893-6080. doi: <https://doi.org/10.1016/j.neunet.2022.06.001>. URL <https://www.sciencedirect.com/science/article/pii/S0893608022002064>.
- Qingyan Meng, Mingqing Xiao, Shen Yan, Yisen Wang, Zhouchen Lin, and Zhi-Quan Luo. Towards memory- and time-efficient backpropagation for training spiking neural networks. *arXiv preprint arXiv:2302.14311*, 2023.
- Simon Narduzzi, Siavash A. Bigdeli, Shih-Chii Liu, and L. Andrea Dunbar. Optimizing the consumption of spiking neural networks with activity regularization. In *ICASSP 2022 - 2022 IEEE International Conference on Acoustics, Speech and Signal Processing (ICASSP)*, pp. 61–65, 2022. doi: 10.1109/ICASSP43922.2022.9746375.
- E. O. Neftci, H. Mostafa, and F. Zenke. Surrogate gradient learning in spiking neural networks: Bringing the power of gradient-based optimization to spiking neural networks. *IEEE Signal Processing Magazine*, 36(6): 51–63, 2019.
- Peter O’Connor, Efstratios Gavves, Matthias Reisser, and Max Welling. Temporally efficient deep learning with spikes. In *International Conference on Learning Representations*, 2018. URL <https://openreview.net/forum?id=HkZy-bW0->.
- Priyadarshini Panda and Kaushik Roy. Unsupervised regenerative learning of hierarchical features in spiking deep networks for object recognition. *arXiv preprint arXiv:1602.01510*, 2016.
- S. Park, S. Kim, H. Choe, and S. Yoon. Fast and efficient information transmission with burst spikes in deep spiking neural networks. In *2019 56th ACM/IEEE Design Automation Conference (DAC)*, volume 1, pp. 1–6, 2019.
- M. Pfeiffer et al. Deep learning with spiking neurons: Opportunities and challenges. *Frontiers in Neuroscience*, 12:774, 2018.
- N. Rathi et al. DIET-SNN: Direct input encoding with leakage and threshold optimization in deep spiking neural networks. *arXiv preprint arXiv:2008.03658*, 2020a.
- Nitin Rathi et al. Enabling deep spiking neural networks with hybrid conversion and spike timing dependent backpropagation. *arXiv preprint arXiv:2005.01807*, 2020b.
- Bodo Rueckauer et al. Conversion of continuous-valued deep networks to efficient event-driven networks for image classification. *Frontiers in Neuroscience*, 11:682, 2017.
- Mark Sandler, Andrew Howard, Menglong Zhu, Andrey Zhmoginov, and Liang-Chieh Chen. Mobilenetv2: Inverted residuals and linear bottlenecks. In *Proceedings of the IEEE Conference on Computer Vision and Pattern Recognition (CVPR)*, June 2018.
- Clemens JS Schaefer and Siddharth Joshi. Quantizing spiking neural networks with integers. In *International Conference on Neuromorphic Systems 2020*. Association for Computing Machinery, 2020.
- Yusuke Sekikawa and Shingo Yashima. Bit-pruning: A sparse multiplication-less dot-product. In *The Eleventh International Conference on Learning Representations*, 2023. URL <https://openreview.net/forum?id=YUDiZcZTI8>.

- Abhronil Sengupta et al. Going deeper in spiking neural networks: VGG and residual architectures. *Frontiers in Neuroscience*, 13:95, 2019.
- K. Simonyan and A. Zisserman. Very deep convolutional networks for large-scale image recognition. *arXiv preprint arXiv:1409.1556*, 2014.
- Martino Sorbaro, Qian Liu, Massimo Bortone, and Sadique Sheik. Optimizing the energy consumption of spiking neural networks for neuromorphic applications. *Frontiers in Neuroscience*, 14, 2020.
- Bingsen Wang, Jian Cao, Jue Chen, Shuo Feng, and Yuan Wang. A new ann-snn conversion method with high accuracy, low latency and good robustness. In Edith Elkind (ed.), *Proceedings of the Thirty-Second International Joint Conference on Artificial Intelligence, IJCAI-23*, pp. 3067–3075. International Joint Conferences on Artificial Intelligence Organization, 8 2023a. doi: 10.24963/ijcai.2023/342. URL <https://doi.org/10.24963/ijcai.2023/342>. Main Track.
- Yuchen Wang, Malu Zhang, Yi Chen, and Hong Qu. Signed neuron with memory: Towards simple, accurate and high-efficient ann-snn conversion. In Lud De Raedt (ed.), *Proceedings of the Thirty-First International Joint Conference on Artificial Intelligence, IJCAI-22*, pp. 2501–2508. International Joint Conferences on Artificial Intelligence Organization, 7 2022a. doi: 10.24963/ijcai.2022/347. URL <https://doi.org/10.24963/ijcai.2022/347>. Main Track.
- Zhehui Wang, Xiaozhe Gu, Rick Siow Mong Goh, Joey Tianyi Zhou, and Tao Luo. Efficient spiking neural networks with radix encoding. *IEEE Transactions on Neural Networks and Learning Systems*, 1(1):1–13, 2022b. doi: 10.1109/TNNLS.2022.3195918.
- Ziming Wang, Shuang Lian, Yuhao Zhang, Xiaoxin Cui, Rui Yan, and Huajin Tang. Towards lossless ann-snn conversion under ultra-low latency with dual-phase optimization. *arXiv preprint arXiv:2205.07473*, 2023b.
- Jibin Wu, Yansong Chua, Malu Zhang, Guoqi Li, Haizhou Li, and Kay Chen Tan. A tandem learning rule for effective training and rapid inference of deep spiking neural networks. *IEEE Transactions on Neural Networks and Learning Systems*, 1(1):1–15, 2021. doi: 10.1109/TNNLS.2021.3095724.
- Yujie Wu, Lei Deng, Guoqi Li, Jun Zhu, and Luping Shi. Spatio-temporal backpropagation for training high-performance spiking neural networks. *Frontiers in Neuroscience*, 12, 2018.
- Mingqing Xiao, Qingyan Meng, Zongpeng Zhang, Di He, and Zhouchen Lin. Online training through time for spiking neural networks. In S. Koyejo, S. Mohamed, A. Agarwal, D. Belgrave, K. Cho, and A. Oh (eds.), *Advances in Neural Information Processing Systems*, volume 35, pp. 20717–20730. Curran Associates, Inc., 2022.
- R. Yin et al. SATA: Sparsity-aware training accelerator for spiking neural networks. *IEEE TCAD*, 2022. doi: 10.1109/TCAD.2022.3213211.
- Haoran You, Xiaohan Chen, Yongan Zhang, Chaojian Li, Sicheng Li, Zihao Liu, Zhangyang Wang, and Yingyan Lin. Shiftaddnet: A hardware-inspired deep network. In *Thirty-fourth Conference on Neural Information Processing Systems*, 2020.
- Friedemann Zenke and Surya Ganguli. SuperSpike: Supervised Learning in Multilayer Spiking Neural Networks. *Neural Computation*, 30(6):1514–1541, April 2018. ISSN 0899-7667. doi: 10.1162/neco_a_01086. URL https://doi.org/10.1162/neco_a_01086.
- Friedemann Zenke and Tim P. Vogels. The Remarkable Robustness of Surrogate Gradient Learning for Instilling Complex Function in Spiking Neural Networks. *Neural Computation*, 33(4):899–925, 03 2021. ISSN 0899-7667. doi: 10.1162/neco_a_01367. URL https://doi.org/10.1162/neco_a_01367.
- H. Zheng et al. Going deeper with directly-trained larger spiking neural networks. *AAAI*, 35(12):11062–11070, May 2021.

A Appendix

A.1 Network Configurations and Hyperparameters

We train our source ANNs with average-pooling layers instead of max-pooling as used in prior conversion works (Hao et al., 2023b; Bu et al., 2022b). We also replace the ReLU activation function in the ANN with QCFS function as shown in Eq. 2, copy the weights from the source ANN to the target SNN and set the QCFS activation threshold λ^l equal to the SNN threshold θ^l . Note that λ^l is a scalar term for the entire layer to minimize the compute associated with the left-shift of the threshold in the SNN. We set the number of quantization steps Q to 16 for all networks on all datasets.

We leverage the Stochastic Gradient Descent optimizer (Bottou, 2012) with a momentum value of 0.9. We use an initial learning rate of 0.02 for CIFAR-10 and CIFAR-100, and 0.1 for ImageNet, with a cosine decay scheduler (Loshchilov & Hutter, 2017) to lower the learning rate. For CIFAR datasets, we set the value of weight decay to 5×10^{-4} , while for ImageNet, it is set to 1×10^{-4} . Additionally, we leverage advanced input augmentation techniques to boost the performance of our source ANN models (DeVries & Taylor, 2017; Cubuk et al., 2019), which can eventually improve the performance of our SNNs. The models for CIFAR datasets are trained for 600 epochs, while those for ImageNet are trained for 300 epochs. All experiments are performed on an NVIDIA V100 GPU with 16 GB memory.

A.2 Proof of Theorems & Statements

Theorem-I: For the l^{th} block in the source ANN, let us denote W^l as the weights of the l^{th} hidden convolutional layer, and μ^l , σ^l , γ^l , and β^l as the trainable parameters of the BN layer. Let us denote the same parameters of the converted SNN for as W_c^l , μ_c^l , σ_c^l , γ_c^l , and β_c^l . Then, Eq. 7 holds true if $W_c^l = W^l$, $\mu_c^l = \mu^l$, $\sigma_c^l = \sigma^l$, $\gamma_c^l = \gamma^l$, and $\beta_c^l = \frac{\beta^l}{T} + (1 - \frac{1}{T})\frac{\gamma^l \mu^l}{\sigma^l}$.

Proof: Substituting the value of g^{SNN} for the SNN in the left-hand side (LHS) which is equal to the accumulated input current over T time steps, $\sum_{t=1}^T \hat{z}_l$, and g^{ANN} in the right-hand side (RHS) of Equation 7, we obtain

$$\begin{aligned} \sum_{t=1}^T \left(\gamma_c^l \left(\frac{2^{t-1} W_c^l s^{l-1}(t) \theta^{l-1} - \mu_c^l}{\sigma_c^l} \right) + \beta_c^l \right) &= \left(\gamma^l \left(\frac{\sum_{t=1}^T (2^{t-1} W^l s^{l-1}(t) \theta^{l-1}) - \mu^l}{\sigma^l} \right) + \beta^l \right) \\ \implies \frac{\gamma_c^l W_c^l \theta^{l-1}}{\sigma_c^l} \sum_{t=1}^T 2^{t-1} s^{l-1}(t) + T(\beta_c^l - \frac{\mu_c^l \gamma_c^l}{\sigma_c^l}) &= \frac{\gamma^l W^l \theta^{l-1}}{\sigma^l} \sum_{t=1}^T 2^{t-1} s^{l-1}(t) + (\beta^l - \frac{\mu^l \gamma^l}{\sigma^l}) \end{aligned}$$

If we assert $\gamma_c^l = \gamma^l$, $W_c^l = W^l$, $\sigma_c^l = \sigma^l$, the first terms of both LHS and RHS are equal. Substituting $\gamma_c^l = \gamma^l$, $W_c^l = W^l$, and $\sigma_c^l = \sigma^l$ with this assertion, LHS=RHS if their second terms are equal, i.e.,

$$T(\beta_c^l - \frac{\mu_c^l \gamma_c^l}{\sigma_c^l}) = (\beta^l - \frac{\mu^l \gamma^l}{\sigma^l}) \implies T\beta_c^l = \beta^l + (T-1)\frac{\mu^l \gamma^l}{\sigma^l} \implies \beta_c^l = \frac{\beta^l}{T} + (1 - \frac{1}{T})\frac{\mu^l \gamma^l}{\sigma^l}$$

Theorem-II: If Condition I (Eq. 7) is satisfied and the post-synaptic potential accumulation, neuron firing, and reset model adhere to Eqs. 8 and 9, the lossless conversion objective i.e., $s^l(t) = a_t^l \forall t \in [1, T]$ is satisfied for any hidden block l .

Repeating Eqs. 8 and 9 here,

$$\hat{z}^l(t) = \left(\gamma^l \left(\frac{2^{t-1} W_c^l s^{l-1}(t) \theta^{l-1} - \mu_c^l}{\sigma_c^l} \right) + \beta_c^l \right), \quad (12)$$

$$u^l(1) = \sum_{t=1}^T \hat{z}^l(t), \quad s^l(t) = H \left(u^l(t) - \frac{\theta^l}{2^t} \right), \quad (13)$$

$$u^l(t+1) = u^l(t) - s^l(t) \frac{\theta^l}{2^t}. \quad (14)$$

Note that $u^l(1) = \sum_{t=1}^T \hat{z}^l(t)$ is the original LHS of Eq. 7. Given that Eq. 7 is satisfied due to Theorem-I, we can write $u^l(1) = h^l$, where h^l is the input to the QCFS activation function of the l^{th} block of the ANN. The output of the QCFS function is denoted as $a^l = f^{act}(h^l)$, whose t^{th} bit starting from the most

Operation	Bit Precision	Energy (pJ)
Mult.	32	3.1
	8	0.2
Add.	32	0.1
	8	0.03
Left Shift	32	0.13
	8	0.024
Comparator	32	0.08
	8	0.03

Table 6: Comparison of the energy consumed by the different operations in our proposed IF neuron model, and multiplication required in ANNs, on an ASIC (45 nm CMOS technology). Data are obtained from (You et al., 2020; Horowitz, 2014; Gholami et al., 2021; Sekikawa & Yashima, 2023), and our in-house circuit simulations. Note that the reset operation consumes similar energy as addition, and is not shown here.

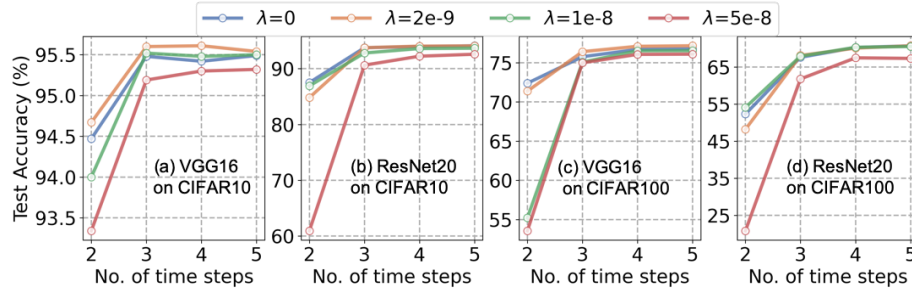


Figure 6: Comparison of the test accuracy of our conversion method for different values of the regularization coefficient λ .

significant bit (MSB) is represented as a_t^l . We can check if a_t^l is zero or one, iteratively starting from the MSB, using a binary decision tree approach where we progressively discard one-half of the search range for the subsequent bit checking. With the maximum value of h^l being λ^l , and $\lambda^l = \theta^l$ (see Section 3.2), $a_1^l = H(h^l - \frac{\theta^l}{2}) = H(u^l(1) - \frac{\theta^l}{2}) = s^l(1)$. To compute a_2^l , we can lower h^l by half of the previous range, by first updating h^l as $h^l = h^l - a_1^l \frac{\theta^l}{2}$, and then calculating $a_2^l = H(h^l - \frac{\theta^l}{4}) = H(u^l(2) - \frac{\theta^l}{4})$ which is equal to $s^l(2)$. Similarly, updating h^l to calculate the t^{th} bit $\forall t \in [2, T]$ as $h^l = h^l - \frac{\theta^l}{2^{t-1}}$ and then evaluating a_t^l as $a_t^l = H(h^l - \frac{\theta^l}{2^t})$, we obtain $a_t^l = s^l(t)$, $\forall t \in [1, T]$.

A.3 Efficacy of layer-by-Layer Propagation

A.3.1 Spatial Complexity

During the SNN inference, the layer-by-layer propagation scheme incurs significantly lower spatial complexity compared to its alternative step-by-step propagation. This is because in step-by-step inference, the computations are localized at a single time step for all the layers, and to process a subsequent time step, all the data, including the outputs and hidden states of all layers at the previous time step, can be discarded. Thus, the spatial inference complexity of the step-by-step propagation is $O(N \cdot L)$, which is not proportional to T . In contrast, for layer-by-layer propagation, the computations are localized in a single layer, and to process a subsequent layer, all the data of the previous layers can be discarded. Thus, the spatial inference complexity of the layer-by-layer propagation scheme is $O(N \cdot T)$. Since $T \ll L$ for deep and ultra low-latency SNNs, the layer-by-layer propagation scheme has lower spatial complexity compared to the step-by-step propagation.

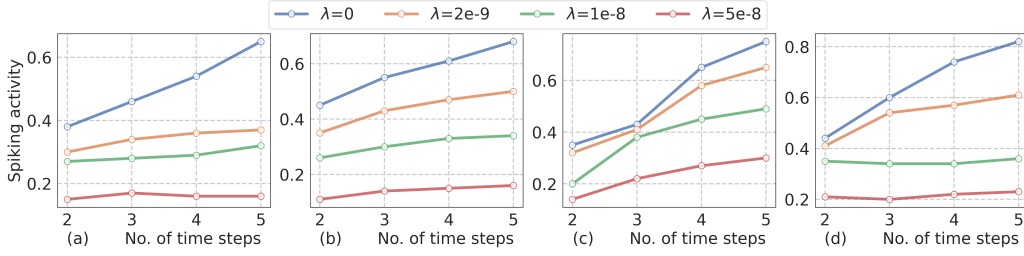


Figure 7: Comparison of the spiking activity of the SNNs obtained via our conversion method for different values of the regularization coefficient λ for (a) VGG16 on CIFAR10, (b) ResNet20 on CIFAR10, (c) VGG16 on CIFAR100, and (d) ResNet20 on CIFAR100.

A.3.2 Latency Complexity

When operating with step-by-step propagation scheme, let us assume that the l^{th} layer requires $t_{step}(l)$ to process the input $s^{l-1}(t)$ and yield the output $s^l(t)$. Then, the latency between the input X and the output $s^L(T)$ is $D_{step} = T \sum_{l=1}^L t_{step}(l)$.

With layer-by-layer propagation, let us assume that the delay in processing the layer l i.e., outputting the spike outputs for all the time steps ($s^l(t) \forall t \in [1, T]$) from the instant the first spike input $s^{l-1}(1)$ is received, is $t_{layer}(l)$. Then, the total latency between the input X and the output $s^L(T)$ is $D_{layer} = \sum_{l=1}^L t_{layer}(l)$.

Although each SNN layer is stateful, the computation across the different time steps can be fused into a large CUDA kernel in GPUs when operating with the layer-by-layer propagation scheme (Fang et al., 2020). Even on neuromorphic chips such as Loihi (Davies et al., 2018), there is parallel processing capability. All these imply that $t_{layer}(l) < T \cdot t_{step}(l)$ for any layer l . This further implies that $D_{layer} = \sum_{l=1}^L t_{layer}(l) < \sum_{l=1}^L T \cdot t_{step}(l) < D_{step}$.

In conclusion, the layer-by-layer propagation scheme is generally superior both in terms of spatial and latency complexity compared to the step-by-step propagation, and hence, our method that requires layer-by-layer propagation to operate successfully, does not incur any additional overhead.

A.4 Energy Efficiency Details

Our proposed IF neuron model incurs the same addition, threshold comparison, and potential reset operations as that of a traditional IF model. It simply postpones the comparison and reset operations until after the input current is accumulated over all the T time steps. Thus, our IF model has similar latency and energy complexity compared to the traditional IF model. Moreover, our proposed conversion framework requires that the output of each spiking convolutional layer is left-shifted by $(t-1)$ at the t^{th} time step. However, as shown in Fig. 5, the number of left-shift operations in any network architecture is negligible compared to the total number of addition operations (even with the high sparsity provided by SNNs) incurred in the convolution operation. As a left-shift operation consumes similar energy as an addition operation for both 8-bit and 32-bit fixed point representation as shown in Table 6, the energy overhead of our proposed method is negligible compared to existing SNNs with identical spiking activity. Moreover, the energy overhead due to the addition, comparison and reset operation in our (this holds true for traditional IF models as well) IF model is also negligible compared to the spiking convolution operations as shown in Fig. 5.

Our SNNs yield high sparsity, thanks to our fine-grained ℓ_1 regularizer, and ultra-low latency, thanks to our conversion framework. While the high sparsity reduces the compute energy compared to existing SNNs, the reduction compared to ANNs is significantly high. This is because ANNs incur multiplication operations in the convolutional layer which is $6.6\text{--}31\times$ more expensive compared to the addition operation as shown in Table 6. Thanks to the high sparsity (71–79%) due to the ℓ_1 regularizer, and the addition-only operations in our SNNs, we can obtain a $7.2\text{--}15.1\times$ reduction in the compute energy compared to an iso-architecture SNN, assuming a sparsity of 50% due to the ANN ReLU layers.

Method	Network	QQP (%)	SST-2 (%)	QNLI (%)
QCSF	ANN	84.04	81.44	80.92
QCFS	SNN	79.12	77.89	75.30
Ours	SNN	82.04	80.29	78.33

Table 7: Comparison of our proposed ANN-to-SNN conversion framework with QCFS for the BERT_{BASE} network on a few representative GLUE tasks.

The memory footprint of the SNNs during inference is primarily dominated by the read and write accesses of the post-synaptic potential at each time step (Datta et al., 2022; Yin et al., 2022). This is because these memory accesses are not influenced by the SNN sparsity since each post-synaptic potential is the sum of $k^2 c_{in}$ weight-modulated spikes. For a typical convolutional layer, $k = 3$, $c_{in} = 128$, and so it is almost impossible that all the $k^2 c_{in}$ spike values are zero for the membrane potential to be kept unchanged at a particular time step². Since our proposed conversion framework significantly reduces the number of time steps compared to previous SNN training methods, it also reduces the number of membrane potential accesses proportionally. Hence, we reduce the memory footprint of the SNN during inference. However, it is hard to accurately quantify the memory savings since that depends on the system architecture and underlying hardware implementation.

A.5 Performance-Energy Trade-off with Bit-level regularizer

We can reduce the spiking activity of SNNs using our fine-grained ℓ_1 regularizer. In particular, by increasing the value of the regularization co-efficient λ from 0 to $5e-8$, the spiking activity can be reduced by $2.5-4.1\times$ for different architectures on CIFAR datasets as shown in Fig. 7. However, this comes at the cost of test accuracy, particularly for a very low number of time steps, $T \leq 3$, as shown in Fig. 6. By carefully tuning the value of λ , we can obtain SNN models with different sparsity-accuracy trade-offs that can be deployed in scenarios with diverse resource budgets. Using $\lambda=1e-8$ for the CIFAR datasets, and $\lambda=5e-10$ for ImageNet, yields a good trade-off for different time steps. As shown in Fig. 6, $\lambda=1e-8$ yields accuracies that are similar to $\lambda=0$. Note that $\lambda=0$ implies training of the source ANN without our fine-grained regularizer for $T \approx \log_2 Q$ for CIFAR datasets. In particular, with ResNet18 for CIFAR10, $\lambda=1e-8$ yields SNN test accuracies within 0.2% of that of $\lambda=0$, while reducing the spiking activity by $\sim 2.4\times$ (0.53 to 0.22), which also reduces the compute energy by a similar factor. With ResNet34 for ImageNet, $\lambda=5e-10$, leads to a 0.4% reduction in test accuracy, while reducing the compute energy by $2\times$. Moreover, as shown in Fig. 7, the spiking activities of our SNNs trained with non-zero values of λ do not increase significantly with the number of time steps as that with $\lambda=0$, which also demonstrates the improved compute efficiency resulting from our regularizer.

A.6 Evaluation of Proposed Framework for Transformer Models

We also evaluate our ANN-to-SNN conversion framework on the BERT_{BASE} model as shown in Table 7. We replace the GeLU activation function in the BERT model with the QCFS activation function to train the ANN, modified the SNN IF neuron model as proposed in our method. Note that, unlike CNNs, BERT models do not have any batch normalization layer that succeeds the linear layer (unlike convolutional layer in CNNs), and hence, we could not eliminate the unevenness error by shifting any bias term. However, our modified neuron model outperforms the existing QCFS based conversion method by $\sim 2.8\%$ on average for a range of tasks in the General Language Understanding Evaluation (GLUE) benchmark as shown below. We use $T = 16$ for a reasonable trade-off between accuracy and latency.

A.7 Comparison with SOTA for CIFAR100

We compare our proposed framework with the SOTA ANN-to-SNN conversion approaches on CIFAR100 in Table 8. Similar to CIFAR10 and ImageNet, for ultra-low number of time steps, especially $T \leq 4$, the test

²Note that the number of weight read and write accesses can be reduced with the spike sparsity, and thus typically do not dominate the memory footprint of the SNN

Architecture	Method	ANN	$T=2$	$T=4$	$T=6$	$T=8$	$T=16$	$T=32$
VGG16	SNM	74.13%	-	-	-	-	-	71.80%
	SNNC-AP	77.89%	-	-	-	-	-	73.55%
	OPI	76.31%	-	-	-	60.49%	70.72%	74.82%
	BOS*	76.28%	-	-	76.03%	76.26%	76.62%	76.92%
	QCFS	76.28%	63.79%	69.62%	72.50%	73.96%	76.24%	77.01%
	Ours	76.71%	72.39%	76.71%	76.74%	76.70%	76.78%	76.82%
ResNet20	OPI	70.43%	-	-	-	23.09%	52.34%	67.18%
	BOS*	69.97%	-	-	64.21%	65.18%	68.77%	70.12%
	QCFS	69.94%	19.96%	34.14%	49.20%	55.37%	67.33%	69.82%
	Ours	70.30%	63.80%	70.30%	70.33%	70.45%	70.49%	70.52%

Table 8: Comparison of our proposed method to existing ANN-to-SNN Conversion approaches on CIFAR100 dataset. $Q=16$ for all architectures, and $\lambda=1e-8$. *BOS incurs 4 additional time steps to initialize the membrane potential, so the total number of time steps is $T>4$.

Dataset	Approach	Architecture	Accuracy	Time steps
DSR	BPTT	ResNet18	73.35	4
Diet-SNN	Hybrid	VGG16	69.67	5
TEBN	BPTT	ResNet18	78.71	4
IM-Loss	BPTT	VGG16	70.18	5
RMP-Loss	BPTT	ResNet19	78.28	4
SurrModu	BPTT	ResNet18	79.49	4
Our Work	ANN-SNN	ResNet18	79.89	4

Table 9: Comparison of our proposed method with SOTA BPTT and hybrid training approaches on CIFAR100 dataset.

accuracy of our SNN models surpasses existing conversion methods. Moreover, our SNNs can also outperform SOTA-converted SNNs that incur even higher number of time steps. For example, the most recent conversion method, BOSQ reported a test accuracy of 76.03% at $T=6$ (with 4 time steps added on top of $T=2$ in Table 8 for the extra 4 time steps required for potential initialization); our method can surpass that accuracy (76.71%) at $T=4$.

Additionally, as shown in Table 9, our ultra-low-latency accuracies are also higher compared to direct SNN training techniques, including BPTT and hybrid training step at iso-time-step. For example, our method can surpass the test accuracies obtained by the latest BPTT-based SNN training methods (Guo et al., 2023a; Deng et al., 2023) by 0.4–1.6%, while significantly reducing the training complexity.

Dataset	Architecture	Neuromorphic	QANN	Bit-Serial
CIFAR10	VGG16	$1\times$	$4.98\times$	$3.57\times$
	ResNet18	$1\times$	$5.70\times$	$4.54\times$
ImageNet	VGG16	$1\times$	$4.52\times$	$3.12\times$
	ResNet34	$1\times$	$5.12\times$	$3.70\times$

Table 10: Comparison of normalized estimated energy of our SNNs on neuromorphic hardware compared quantized ANNs (QANN) and bit-serial ANNs.

Epochs	Architecture	Type	Accuracy
300	VGG16	QCFS pre-training	95.82%
30	VGG16	ReLU pre-training + QCFS fine-tuning	95.47%
300	ResNet20	QCFS pre-training	93.60%
30	ResNet20	ReLU pre-training + QCFS fine-tuning	93.51%

Table 11: Comparison of ANN training between QCFS pre-training and ReLU pre-training followed by QCFS fine-tuning for ANN-to-SNN conversion.

A.8 Comparison with Bit-Serial Quantized ANN

Bit-serial quantization is a popular implementation technique for neural network acceleration. It is often desirable for low precision hardware, including in-memory computing chips based on one-bit memory cells such as static random access memory (SRAM) and low-bit cells, such as resistive random access memory (RRAM). Similar to the SNN, it also requires a state variable that stores the intermediate bit-level computations, however, unlike the SNN that compares the membrane state with a threshold at each time step, it performs the non-linear activation function and produces the multi-bit output directly. However, to the best of our knowledge, there is no large-scale bit-serial accelerator chip currently available. Moreover, unlike neuromorphic chips, bit-serial accelerators do not leverage the large activation sparsity demonstrated in our work, and hence, incur significantly higher compute energy compared to neuromorphic chips. Since our SNNs trained with our bit-level regularizer provides a sparsity of 68–78% for different architectures and datasets, they incur $3.1\text{--}4.5\times$ lower energy when run on sparsity-aware neuromorphic chips, compared to bit-serial accelerators, as shown in Table 10 .

It can be argued that our approach without our bit-level regularizer leads to results similar to bit-serial computations. However, naively applying bit-serial computing to SNNs with the left-shift approach proposed in this work, would lead to non-trivial accuracy degradations. This is because unlike quantized networks, SNNs can only output binary spikes based on the comparison of the membrane potential against the threshold. Our proposed conversion optimization (bias shift of the BN layers and modification of the IF model) mitigates this accuracy gap, and ensures the SNN computation is identical to the activation-quantized ANN computation. This leads to zero conversion error from the quantized ANNs, and our SNNs achieve identical accuracy with the SOTA quantized ANNs.

A.9 Dependence on Training ANNs using QCFS Activation

While our ANN-to-SNN conversion framework is based on the QCFS activation function, it cannot be directly applied to ANNs trained using the ReLU function. However, our experimental results demonstrate that we need to fine-tune the ANNs with the QCFS function for only a small number of epochs when they are pre-trained with the ReLU function. In particular, as shown in Table 11, for both VGG16 and ResNet20, we only need 30 epochs of fine-tuning with the QCFS function for ANNs pre-trained with the ReLU function to achieve the same accuracy as training with the QCFS function for 300 epochs (as done in our original experiments).

A.10 Deployment of Proposed SNN on Loihi

In order to enable the deployment of our SNN on Loihi, we implement our SNN with the proposed neuron model in the Lava-DL library, which supports modular operations, allowing us to flexibly reorder the neuron model’s operational sequence. Specifically, we adapted the CURENT BASED (CUBA) leaky integrate-and-fire (LIF) neuron model by shifting from a sequential process — current accumulation, threshold comparison, and potential reset within each time step — to accumulating current across all time steps first, followed by threshold comparison and reset at each time step. Additionally, during threshold comparison and reset, we introduced a right-shift operation to halve the quantized membrane potential, adhering to Loihi’s requirements.

Architecture	T	Version	Accuracy (%)
VGG16	2	PyTorch	94.21%
		Lava-DL	94.15%
	4	PyTorch	95.82%
		Lava-DL	95.61%
ResNet18	2	PyTorch	96.12%
		Lava-DL	95.77%
	4	PyTorch	96.68%
		Lava-DL	96.02%

Table 12: Comparison of the accuracies of our SNN models in PyTorch and Lava-DL.

Table 12 below compares the accuracies of our SNN in PyTorch and Lava-DL. We observed an average accuracy drop of approximately 0.3% on CIFAR-10 across both VGG and ResNet architectures when using the Lava-DL implementation compared to the PyTorch version. This discrepancy is likely due to the quantization of the weights and synaptic inputs inherent to the Lava-DL framework, which introduces slight computational differences. These results are included in the revised manuscript to provide a detailed analysis of the impact of deploying the SNN model on Loihi via Lava-DL.

A.11 Pseudo code of proposed conversion framework

In this section, we summarize our proposed ANN-to-SNN conversion framework in Algorithm 1, which includes training the source ANNs using the QCFS activation function and then converting to SNNs.

Algorithm 1 : Proposed ANN-to-SNN conversion algorithm

```

1: Inputs: ANN model  $f^{ANN}(a; W, \mu, \sigma, \beta, \gamma)$  with initial weight  $W$ , BN layer running mean  $\mu$ , running
   variance  $\sigma$ , learnable scale  $\gamma$ , and learnable variance  $\beta$ ; Dataset  $D$ ; Quantization step  $L$ ; Initial dynamic
   thresholds  $\lambda$ ; Learning rate  $\epsilon$ ; Number of SNN time steps  $T$ 
2: Output: SNN model  $f^{SNN}(a; W, \mu, \sigma, \beta, \gamma)$  & output  $s^L(t) \forall t \in [1, T]$  where  $L = f^{SNN}.layers$ 
3: #Source ANN training
4: for  $e = 1$  to epochs do
5:   for length of dataset  $D$  do
6:     Sample minibatch  $(a^0, y)$  from  $D$ 
7:     for  $l = 1$  to  $f^{ANN}.layers$  do
8:        $a^l = \text{QCFS}(\gamma^l \left( \frac{W^l a^{l-1} - \mu^l}{\sigma^l} \right) + \beta^l)$ 
9:        $a_t^{i,l} = t^{th}$ -bit, starting from MSB, of the  $i^{th}$  term in  $a^l$ 
10:    end for
11:    loss = CrossEntropy( $a^l, y$ ) +  $\lambda \sum_{l=1}^L \sum_{t=1}^T a_t^{i,l}$ 
12:    for  $l = 1$  to  $f^{ANN}.layers$  do
13:       $W^l \leftarrow W^l - \epsilon \frac{\partial \text{loss}}{\partial W^l}, \mu^l \leftarrow \mu^l - \epsilon \frac{\partial \text{loss}}{\partial \mu^l}, \sigma^l \leftarrow \sigma^l - \epsilon \frac{\partial \text{loss}}{\partial \sigma^l}$ 
14:       $\gamma^l \leftarrow \gamma^l - \epsilon \frac{\partial \text{loss}}{\partial \gamma^l}, \beta^l \leftarrow \beta^l - \epsilon \frac{\partial \text{loss}}{\partial \beta^l}, \lambda^l \leftarrow \lambda^l - \epsilon \frac{\partial \text{loss}}{\partial \lambda^l}$ 
15:    end for
16:  end for
17: end for
18: #ANN-to-SNN conversion
19: for  $l = 1$  to  $f^{ANN}.layers$  do
20:    $f^{SNN}.W^l \leftarrow f^{ANN}.W^l, f^{SNN}.\theta^l \leftarrow f^{ANN}.\lambda^l, f^{SNN}.\mu^l \leftarrow f^{ANN}.\mu^l, f^{SNN}.\sigma^l \leftarrow f^{ANN}.\sigma^l$ 
21:    $f^{SNN}.\gamma^l \leftarrow f^{ANN}.\gamma^l, f^{SNN}.\beta^l \leftarrow \frac{f^{ANN}.\beta^l}{T} + (1 - \frac{1}{T}) \frac{f^{ANN}.\gamma^l f^{ANN}.\mu^l}{f^{ANN}.\beta^l}$ 
22: end for
23: #Perform SNN inference on input  $a^0$ 
24:  $a^1 = \text{QCFS} \left( f^{SNN}.\gamma^1 \left( \frac{x^0 f^{SNN}.W^1 a^0 - f^{SNN}.\mu^1}{f^{SNN}.\sigma^1} \right) + f^{SNN}.\beta^1 \right)$ 
25:  $s^1(t) = t^{th}$ -bit of  $a^1$  starting from MSB
26: for  $l = 2$  to  $f^{SNN}.layers$  do
27:   for  $t = 1$  to  $T$  do
28:      $z^l(t) = \left( f^{SNN}.\gamma^l \left( \frac{2^{t-1} f^{SNN}.W^l s^{l-1}(t) - f^{SNN}.\mu^l}{f^{SNN}.\sigma^l} \right) + f^{SNN}.\beta^l \right)$ 
29:   end for
30:    $u^l(1) = \sum_{t=1}^T z^l(t)$ 
31:   for  $t = 1$  to  $T$  do
32:      $s^l(t) = H(u^l(t) - \frac{f^{SNN}.\theta^l}{2})$ 
33:      $u^l(t+1) = u^l(t) - s^l(t) \frac{f^{SNN}.\theta^l}{2}$ 
34:   end for
35: end for

```
