

CONTEXTUAL KERNELS FOR TASK-AWARE FINE-TUNING IN VISION-LANGUAGE MODELS

Anonymous authors

Paper under double-blind review

ABSTRACT

Vision-Language Models (VLMs) demonstrate impressive generalization capabilities due to their training on extensive datasets such as ImageNet. However, their performance can decline when faced with unfamiliar tasks. While downstream fine-tuning enhances adaptability, it often compromises inherent generalizability. To address this challenge, we propose a novel method that leverages contextual generation to improve task and class representation within a semantic space. Our approach utilizes VLMs to generate detailed contextual descriptions and develop Contextual Kernels (CK) for each class in the semantic space. Our method preserves the core features of VLMs by freezing fundamental components while extending a linear network for semantic kernel density projection. This approach significantly enhances model adaptability for real-world tasks. Despite robust zero-shot capabilities, we investigate the incorporation of additional training samples to further improve adaptability in dynamic Task Incremental Learning (TIL) scenarios. Each task’s unique CK distribution acts as a fingerprint, facilitating high-performance TIL with minimal forgetting. We validate the efficacy of our framework through experiments on four TIL datasets, achieving state-of-the-art performance. Our findings indicate that the semantic space within the text mode encapsulates both the generalizability and adaptability of VLMs, thus paving the way for robust applications across diverse and evolving task environments. This work systematically balances generalizability and adaptability in VLMs, addressing a critical gap in current research.

1 INTRODUCTION

Vision-Language Models (VLMs) have propelled advancements in computer vision by enabling impressive zero-shot task capabilities. However, their adaptability to dynamic environments is constrained due to their initial design focus on specific tasks. While fine-tuning VLMs on downstream tasks enhances adaptability, it often compromises their generalizability. Continual learning addresses this by allowing VLMs to integrate new data while preserving previously acquired knowledge, enabling adaptation to new tasks without forgetting old ones. Within continual learning, Task Incremental Learning (TIL) is pivotal, as it handles a sequence of tasks with disjoint classes, contrasting with traditional supervised learning that assumes a static data distribution.

In TIL, the evolving data distribution can cause VLMs to forget previously learned classes when fine-tuning on new tasks due to a shift in focus. Recent trends in TIL leverage pre-trained VLMs to utilize robust feature representations within their extensive semantic space, achieving strong zero-shot performance across various multi-modal applications. Balancing generalizability and adaptability remains a challenge in machine learning. Performance decline during fine-tuning on downstream tasks can be attributed to semantic collapse—a phenomenon noted in domain generalization tasks Cho et al. (2023). While VLMs are trained for broad semantic spaces, downstream tasks often require narrowed semantic contexts for optimal performance. To illustrate, consider the semantic differences between the CALTECH and LABELME subsets from the VLCS dataset Torralba & Efros (2011). Our analysis highlights variations in style, viewpoint, and background context. For instance, CALTECH images generally have clear backgrounds, whereas LABELME samples exhibit complex backgrounds (Fig. 1). This suggests that when certain aspects are irrelevant to current tasks, VLMs must focus within the relevant semantic space. A promising approach in TIL is Learning to Prompt (L2P) Wang et al. (2021), which develops prompts to guide VLMs in new tasks. Despite its simplicity, L2P has




Figure 1: Impact of semantic distribution drift on TIL. The figure presents the CALTECH subset of the VLCS dataset. Significant differences between different domains in the semantic space, contrasting with the raw feature space. This observation underpins our approach to modeling task representation within the semantic distribution using kernel density-based feature projection.

achieved notable performance without rehearsal buffers. However, prompts in higher-dimensional spaces often lack explainability and face challenges in managing multiple tasks within TIL.

We hypothesize that each task’s classes can be mapped into a shared semantic distribution space, where each task occupies a unique subspace defined by specific semantic contexts. We propose a novel Contextual Kernel Density-Based Task Representation Learning Framework that fine-tunes VLMs at test time using rich contextual information from test set samples. Our approach enables effective comparisons between tasks trained at different stages, even without overlapping training samples. Existing model generalization methods like PromptStyler Cho et al. (2023) and Mao et al. (2024) leverage zero-shot classification but overlook how additional training samples can enhance adaptability. Our method addresses this by filtering irrelevant samples during fine-tuning using CK distribution thresholds derived from the text modality. By excluding distracting contexts and emphasizing relevant ones, we significantly enhance model adaptability. Furthermore, our fine-tuned VLMs generate CK-based confidence scores during testing, allowing them to abstain from decisions on test samples outside predefined categories—a critical feature for safety-critical applications such as medical diagnostics and autonomous driving.

Our contributions are as follows:

- *Task and Class Representation Learning for TIL:* We introduce a framework that fine-tunes Vision-Language Models (VLMs) through context-based kernel density feature representation learning. This approach facilitates effective comparisons between non-overlapping training tasks and classes within the current task, leveraging distribution measures.
- *Mitigating Semantic Collapse:* We tackle the issue of semantic collapse by filtering out irrelevant contexts, thereby optimizing performance within narrower, task-specific semantic spaces. Each task demonstrates independent feature distribution patterns, enabling not only the classification of classes within a task but also the differentiation between non-overlapping tasks.
- *Enhanced Adaptability:* By leveraging language as a robust representation space, we enhance the generalizability and adaptability of VLMs. We generate confidence scores based on context knowledge (CK) that empower models to abstain from making decisions on non-categorical test samples, ensuring reliability in safety-critical applications.

2 BACKGROUND

Task Incremental Learning (TIL) has become a crucial research focus, aiming to create models that can learn sequential tasks while mitigating the risk of catastrophic forgetting. TIL methodologies are typically classified into three primary categories: regularization-based methods Aljundi et al. (2018), rehearsal-based methods Chaudhry et al. (2019b); Hayes et al. (2019), and architecture-based methods Loo et al. (2020); Zhao et al. (2022). An innovative and more parameter-efficient avenue in TIL is the use of Prompt-based methods Wang et al. (2021; 2022c). These methods utilize VLMs (VLMs) to learn prompts that direct the model for individual tasks. The prompts, which consist of a small number of learnable tokens, enable efficient parameter utilization. Unlike traditional approaches, prompt-based methods do not require explicit task identity inputs; instead, they implement a context-based lookup mechanism to select the appropriate prompt, effectively encoding task information within the prompts without relying on stored data. Our work advances TIL by proposing an end-to-end learning framework grounded in CK representation learning. This framework optimally represents tasks and classes through CK space representation optimization, with CKs serving as unique fingerprints for each task and class. This enhances task separation and overall performance in TIL contexts. Additionally, our approach effectively learns context-specific representations, filtering out irrelevant contexts to improve class separation within each task, thereby addressing limitations found in both traditional and prompt-based continual learning methods.

Kernel Density Function Based Representation Learning (KDF-RL) enhances traditional methods by projecting data into high-dimensional semantic spaces using kernel functions, effectively capturing both linear and non-linear relationships. Key to this domain is Kernel Density Metric Learning, which employs kernel density estimation to establish a probability-based distance metric. The main advantage of kernel-based methods is their ability to model complex, non-linear relationships, with Gaussian kernels effectively representing underlying data distributions to improve classification performance. KDF-RL is particularly beneficial in capturing underlying probability densities, making it advantageous for tasks like anomaly detection where local data density, often assessed via Gaussian kernels, indicates potential anomalies He et al. (2015); Zhang et al. (2018). Furthermore, KDF-RL is effective in metric learning with probabilistic labels, as kernel density estimates help manage label uncertainty, leading to robust distance metrics Huai et al. (2018). Additionally, KDF-RL addresses uncertainty and class-specific variances using methods like Non-isotropic von Mises-Fisher (nivMF) distributions, which model class proxies to capture complex variances and enhance generalization performance Kirchhof et al. (2022). This ability to manage uncertainty and variances is crucial for improving model robustness and adaptability across various learning scenarios.

Semantic Guidance in the Fine-tuning of VLMs has garnered significant attention, particularly in open set learning, zero-shot learning, and metric learning. In open set learning, models like CLIP Radford et al. (2021b) develop a vision encoder that aligns with language embeddings, enabling generalization to new classes without labeled visual data Radford et al. (2021a); Ghiasi et al. (2022). Zero-shot learning further leverages this alignment by employing word embeddings from VLMs and knowledge graphs to capture semantic similarities, allowing for inference of unseen classes by measuring distances between vision and language features Naeem et al. (2022; 2023; 2021); Khan et al. (2023). The incorporation of language supervision into vision models facilitates efficient adaptation to new classes within a shared semantic space. Building on these advancements, our work employs kernel-based techniques to enhance representation learning, specifically for the CK task. This approach effectively captures complex relationships and manages uncertainties related to probabilistic labels. By harnessing the strengths of kernel methods, we significantly improve performance in representation learning and related tasks, providing a robust framework for adapting to new semantic classes and enhancing overall model efficacy.

3 METHODS

PROBLEM DEFINITION

Consider a sequence of tasks $D = \{D_1, D_2, \dots, D_T\}$, where T represents the total number of incremental tasks. Each t^{th} task, denoted as $D_t = \{(\mathbf{x}_i^t, y_i^t)\}$, consists of data samples $\mathbf{x}_i^t \in X$ and their corresponding ground-truth labels $y_i^t \in Y$. The objective of continual learning is to develop a single model $f_\theta : X \rightarrow Y$, parameterized by θ , that can effectively handle all T incremental tasks.

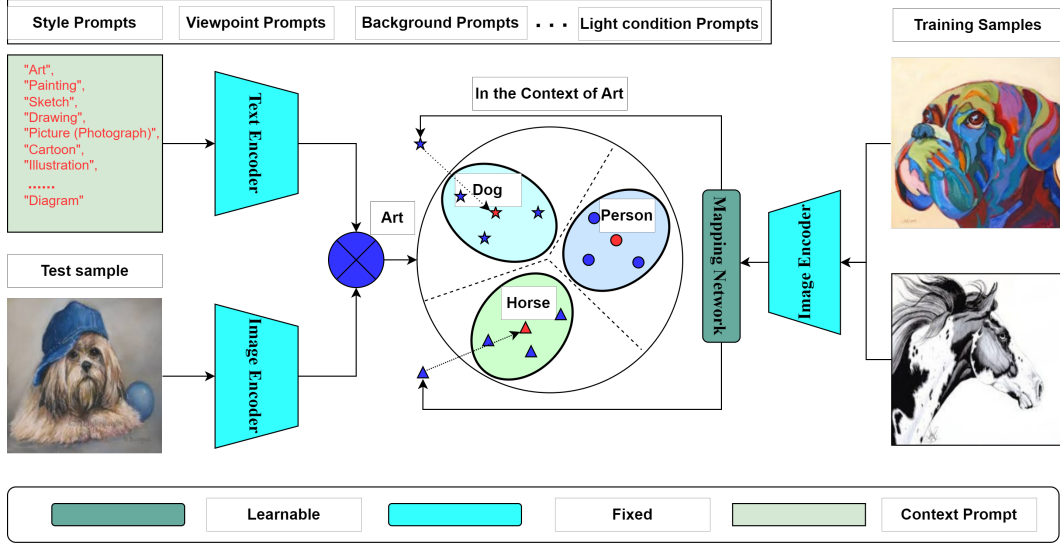


Figure 2: Overview of the kernel density based task representation learning in CIL. The above graph depicts a task under context of art in clear background, where there are three classes. The task representation aims to model the mixture of Gaussian distribution as an fingerprint for the task to differentiate from other tasks. The mean vectors for each class are derived from text modality, utilizing detailed language descriptions within LMMs, which are represented in the figure as red markers: stars, circles, and triangles. The variances for these classes are calculated based on the context variation. We employ our task representation learning to train a mapping network, which effectively separates different classes by a defined margin while bringing image instances of the same class closer together to their text distributions, and the mixture of PDF character the task representation.

During inference, the model f_θ must predict the label $y \in Y$ for a given sample \mathbf{x} , which may be unseen from any of the tasks. A significant challenge arises when the task identifier is absent for a test instance. In such scenarios, the prediction probability can be decomposed into two distinct probabilities: the *Within-Task Prediction* (WP) and the *Task Prediction* (TP). This relationship is formulated as follows:

$$P(i|\mathbf{x}) = P(i|\mathbf{x}, t) \cdot P(t|\mathbf{x}), \quad (1)$$

where i denotes the class label and t represents the task identifier. The first term on the right-hand side corresponds to WP, while the second term represents TP.

In this paper, we aim to design a model f_θ that demonstrates both generalizability across all tasks and adaptability to specific contexts within each task. For clarity and consistency, we will refer to Appendix A.4 for each symbol according to its corresponding meanings.

3.1 THE TASK REPRESENTATION LEARNING FRAMEWORK

In this work, we present a representation learning in semantic space, leveraging kernel density estimation in text embedding to harness the rich contextual information present in batch-level text data at test-time. As depicted in Fig. 2, the framework operates in two stages. In the first stage, task-specific contexts are generated using VLMs thanks to their inherent model generalizability. Our extensible context prompt pool comprises 3 foundational categories: styles, viewpoints, backgrounds. Each category encompasses a comprehensive list of fine-grained contexts. For instance, within the **styles** category, the following list is included: *Art, Painting, Sketch, Drawing, Picture (Photograph), Cartoon, Illustration, Diagram, Digital Art, Black and White, Colorized, Abstract Art, Realistic, Surrealistic, Impressionistic, Minimalistic, Vintage, and Modern*. Utilizing these task-specific contexts as semantic guidance, we sample points within the text embedding space for each class. Subsequently, we construct a CK for each class based on a mean and a variance vector derived from the sample statistics. To enhance model generalizability, we also incorporate uncertainty into the variances.

For clarity, Fig. 2 illustrates a simplified context of **art**, demonstrating how distinct classes, such as Dog, Person, and Horse, can each form unique CKs that serve as identifiers or fingerprints, enabling effective separation during the testing phase.

In the second stage of our framework, we focus on training a projection network designed to learn a semantic representation that achieves robust task and class separation. The primary objective is to cluster samples with the same class label closely together in the semantic space while ensuring a substantial margin separates samples from different classes. As depicted in Fig. 2, examples such as the dog and the horse, when contextualized under the domain of **art**, occupy distinct regions within the semantic space. This separation is crucial as it enhances the model’s adaptability by mitigating the impact of extraneous contextual disturbances. To refine the task and class representations, the projection network is trained to align training samples in the image modality with their corresponding class centers in the text modality. Concurrently, it ensures that different classes, such as the horse and the dog, maintain a significant separation within the semantic space. However, it is not uncommon for training samples to exhibit considerable semantic drift relative to the semantic representations. To evaluate whether these training images positively contribute to the model’s adaptability, we establish a threshold value. If training samples are found to be excessively distant from the semantic representation of the test domain, they are either clipped or disregarded. In such cases, it becomes evident that the training set does not facilitate effective model adaptation, prompting us to leverage the zero-shot capabilities of VLMs. This approach ensures that our model not only generalizes well across various tasks but also adapts effectively to specific contexts within each task, thereby enhancing overall performance.

3.2 CLASS REPRESENTATION IN SEMANTIC SPACE

The TIL addresses the challenge of evolving feature representations due to changing data distributions across different tasks. While the image features may vary, the task or class semantics in the text model often remain stable. Language has evolved over thousands of years to provide a compact semantic representation of the world, allowing models to leverage semantic cues, such as class names and contextual information, from both current and previous tasks without additional cost. To facilitate task comparison and class prediction, we propose transforming all feature representations from a multimodal setup into a unified semantic text embedding space. Specifically, we utilize a text encoder of VLMs to encode the task-related context and class knowledge into a unified CK space.

For a given task t , we denote the class names relevant to this task by the set \mathcal{Y}^t . The objective of task t is to accurately classify the classes represented in \mathcal{Y}^t . We represent the language context of the task through prompts composed of class names, structured as follows:

“A photo of {**class-i**} in {**context-j**} . . .”

In this format, the placeholder {**class-i**} is replaced with the corresponding class names for the task. During testing, class labels are not utilized; instead, only the contextual information is employed to derive the CK. The constructed prompts serve as inputs to the VLMs, enabling the extraction of embedding text features corresponding to the output tokens. This results in a text representation $D_t \in \mathbb{R}^{N_t \times d}$, where d represents the embedding dimension and N_t denotes the number of generated samples for task t . To fully leverage contextual information, we define a set of extensible contexts that categorize all tasks into 3 distinct varieties, each accompanied by detailed contextual descriptions. While this categorization may not be exhaustive, the rich contextual framework significantly enhances task-related semantic understanding, as evidenced by our experimental results. This approach underscores the potential of utilizing unified semantic spaces to improve the effectiveness of TIL in managing the complexities of changing data distributions across tasks.

Each category’s detailed contexts play a crucial role in guiding the sampling process within the semantic embedding space. This strategic sampling enables a more accurate and nuanced determination of task-specific contexts. The sampled points are subsequently used to construct a CK for each class, characterized by its mean and variance vectors. The detailed description of the contexts can be found in Appendix A.1.

Let \mathbf{x}_{ijl} denote the embedding vector corresponding to the l^{th} test image within the i^{th} class and the j^{th} context, where $i \in \{1, 2, \dots, C\}$ and C represents the total number of classes. Additionally, let N_j denote the size of the context pool, while N_i indicates the number of test samples used to

determine the task-specific contexts. By leveraging the rich contextual information encapsulated in the sampled points, we aim to enhance the precision of the CKs. This approach ultimately contributes to improved performance in TIL scenarios. It facilitates a more refined understanding of the underlying task semantics and allows for effective adaptation of the model to new tasks without compromising performance on previously learned ones.

The mean vector μ_i and the variance σ_i^2 for each class i are calculated as follows:

$$\mu_i = \frac{1}{N_j * N_i} \sum_{j=1}^{N_j} \sum_{l=1}^{N_i} \mathbb{1}_{\{\text{context}=j\}} \mathbf{x}_{ijl} \quad (2)$$

$$\sigma_i^2 = \frac{1}{N_i * N_j - 1} \sum_{j=1}^{N_j} \sum_{l=1}^{N_i} \mathbb{1}_{\{\text{context}=j\}} (\mathbf{z}_{ijl} - \mu_i)^2 + \epsilon \quad (3)$$

where \mathbf{x}_{ijl} denotes the embedding feature for the l^{th} test image in class i^{th} from context j^{th} based on the text embeddings. The indicator function $\mathbb{1}_{\{\text{context}=j\}}$ signifies the activated values for the j^{th} context within an instance or batch-level test set, derived from VLMs. The term $N_i \times N_j$ represents the product of the number of test samples N_i and the number of predefined contexts N_j . The parameter ϵ denotes the uncertainty that we introduce into the variance to enhance the model's generalization capabilities.

Our methodology systematically generates and leverages task-specific contexts derived from VLMs, represents CKs within the semantic embedding space, and utilizes various categories of contexts to enhance the representation and understanding of each class within a given task. This approach ensures robust and precise context determination, which is critical for advanced visual scene understanding and nuanced content analysis.

3.3 KERNEL DENSITY-BASED REPRESENTATION LEARNING

In the kernel density metric learning, the distance in the semantic space can be elegantly expressed using the kernel function \mathbf{K} . We define $\mathbf{R} := \mathbf{L}\mathbf{L}^\top \in \mathbb{R}^{d \times d}$. Here, \mathbf{L} serves as the projection matrix that transforms the original feature space of VLMs to the semantic space, facilitating comparisons across tasks within the same space. In the semantic space, the probability metric for class i is formulated as follows:

$$P_i := \frac{\exp(-\|\mathbf{K}_{s,i} - \mathbf{K}_{text,i}\|_{\mathbf{R}}^2)}{\sum_{i \neq i'} \exp(-\|\mathbf{K}_{s,i} - \mathbf{K}_{text,i'}\|_{\mathbf{R}}^2)}. \quad (4)$$

where $\mathbf{K}_s, \mathbf{K}_{text} \in \mathbb{R}^d$ represent the kernelized semantic vectors of the image modal samples and the text modal training instances, respectively. The objective is to bring the training samples in image-modality closer to the text modal distributions when the class labels are identical (i.e., for the same class i), while ensuring that different categories (such as i and i') are pushed further apart. To optimize the metric \mathbf{R} , we design a projection network that is appended to the VLMs, allowing for the computation of the gradient of the objective function with respect to \mathbf{R} .

To find the optimal \mathbf{R} , we employ the projected gradient descent method. This methodology facilitates the adaptation of the distance metric in the kernel-induced feature space, enhancing class separation while accounting for the intricate relationships captured by the kernel function. In our implementation, we design a linear projection network to represent \mathbf{L} and learn the projection accordingly.

We define the kernel function as follows to evaluate the probability of a training sample x_s in the image modality with respect to x_{text} in the text distribution D_i :

$$\mathbf{K}(\mathbf{x}_s) = \frac{1}{N_i * h^d} \sum_{x_{text} \in D_i} \mathbf{K}\left(\frac{\mathbf{x}_s - \mathbf{x}_{text}}{h}\right) \quad (5)$$

The bandwidth h is a hyperparameter applied to each dimension. In Eq. 5, \mathbf{x}_s denotes a training sample in the image mode for which the CK is computed against the text modality embeddings.

Conversely, \mathbf{x}_{text} represents the anchor points D_i in the text modality, drawn from rich contexts for class i . For each class associated with a given task, we sample N_i text embeddings to serve as these anchor points. In this section, we propose our learning objective to act as the training loss, replacing the conventional cross-entropy loss and guiding the network training process. Notably, when the value of $\mathbf{K}(\mathbf{x}_s)$ falls below a predetermined threshold, defined as the lowest CK value of the text embeddings, we identify the training samples and exclude them from the back-propagation process. This precaution is taken because such training samples are too distant in the semantic space, which could adversely affect the model’s adaptability during fine-tuning with dissimilar samples.

$$\begin{aligned} \mathcal{L}(\mathbf{L}) = & \max(- \sum_{\mathbf{x}_{text} \in D_i} \mathbb{1}_{\{y=i\}} \mathbf{K}(\mathbf{x}_s - \mathbf{x}_{text}) \\ & + \sum_{\mathbf{x}_{text} \in D, \mathbf{x}_{text} \notin D_i} \mathbb{1}_{\{y \neq i\}} (\mathbf{K}(\mathbf{x}_s - \mathbf{x}_{text}) + \Delta, 0) \end{aligned} \quad (6)$$

In Eq. 9, $\mathbf{R} = \mathbf{L}\mathbf{L}^T$ represents the semi-definite matrix used in Mahalanobis Distance Metric Learning. This matrix is learnable and transforms samples from the raw feature space of VLMs into a unified semantic space within the CK representation. The set of trainable parameters, denoted by \mathbf{L} , is implemented as a linear projection network. Here, \mathbf{x}_s denotes the features of a training sample in the image modality, while \mathbf{x}_{text} signifies the anchor CK vectors within the y^{th} class in the semantic embedding. The symbol Δ represents the CK margin, ensuring that the CK for positive samples exceeds that of negative instances by a safe margin. Eq. 9 is utilized as the loss function in our framework. The probability values involved in the loss computation for each anchor are expressed in logarithmic format, which stabilizes the training process and prevents underflow during backpropagation.

During training, a threshold is set by the lowest semantic CK value in the text modality for the same class. If the mapped CK value of an image falls below this threshold, the sample is filtered out from the training process, as it does not contribute to predictions in the test scenario.

3.4 TASK PREDICTION AND WITHIN TASK CLASS PREDICTION

During the testing stage, the task label for each test instance is determined using the *TP* procedure, where only the image embedding features are utilized. The prediction process is formalized as follows:

$$\mathcal{T} = \arg \max_t \sum_{i \in \mathcal{Y}^t} \arg \max_i \mathbf{K}_i(\mathbf{x}_s), \quad (7)$$

where t represents the index of the previously trained task. The index i denotes the class label within task t , while \mathcal{T} indicates the predicted task ID. The function $\mathbf{K}_i(\mathbf{x}_s)$ provides the semantic projection for the test sample \mathbf{x}_s in class i . The set \mathcal{Y}^t comprises the non-overlapping classes associated with task t . The CKs for each class, along with the CKs for each task, serve as distinctive fingerprints that characterize the respective task and class identities within the semantic space. This representation aids in accurately determining the task and class labels during the testing phase.

For *WP*, to assign an observation \mathbf{x}_s to each of the classes of \mathbf{Y} can be solved by maximizing the conditional probability given task label \mathcal{T} :

$$P[Y = i | \mathbf{x}_s, \mathcal{T}] = \frac{\mathbf{K}_i(\mathbf{x}_s)}{\sum_{i' \in \mathcal{Y}^{\mathcal{T}}} \mathbf{K}_{i'}(\mathbf{x}_s)}, \quad (8)$$

where $i' \in \mathcal{Y}^{\mathcal{T}}$ is the all classes in task \mathcal{T} .

According to Eq. 10, we can obtain the *TP* and select the appropriate model corresponding to the task \mathcal{T} . Subsequently, we utilize Eq. 11 to derive the *WP* for obtaining the class label. Thus, the procedure defined in Eq. 1 for a test instance is implemented within a TIL framework.

Since our prediction is represented as a probability, it is straightforward to establish a threshold to filter out samples that experience significant semantic shifts. During the testing stage, we also

apply a threshold value determined by the lowest semantic CK value in the text modality for the corresponding class. If the mapped semantic CK value falls below this threshold, the image will not be predicted, indicating that it does not belong to any of the predefined categories within the specific context of the test scenario.

4 EXPERIMENTS

DATASETS, EVALUATION METRICS AND EXPERIMENTAL SETTINGS

The CIFAR-100 dataset, ImageNet-Rendition (ImageNet-R), TinyImageNet, and ImageNet100 are used to evaluate TIL performance. These datasets offer diverse and challenging visual contexts for assessing model adaptability and robustness. Average Accuracy and Forgetting are common metrics employed to measure TIL performance, with higher average accuracy indicating better performance and lower forgetting indicating better retention of previously learned knowledge. The evaluation follows established benchmarks and experimental settings to ensure meaningful comparisons with existing literature. This approach enables a robust assessment of the proposed TIL methods' performance and robustness. The detailed description can be found in Appendix A.2.

4.1 PERFORMANCE EVALUATION

In this study, we conduct a comprehensive comparison of various well-established approaches to TIL. These approaches include regularization-based methods such as EWC Kirkpatrick et al. (2017) and LwF Li & Hoiem (2017); rehearsal-based techniques including ER Chaudhry et al. (2019a), BiC Wu et al. (2019), DER++ Buzzega et al. (2020), and Co²L Cha et al. (2021); and prompt-based strategies like L2P Wang et al. (2022d), S-Prompt Wang et al. (2022a), DualPrompt Wang et al. (2022b), CODA Smith et al. (2023), ESN Wang et al. (2023), DAP Jung et al. (2023), PC Dai et al. (2024), and our proposed method denoted as CK. To ensure fair comparisons, all methods utilize a pre-trained ViT-B/16 as the backbone and adhere to the settings established in Dai et al. (2024). The upper-bound performance is derived from supervised fine-tuning on i.i.d. data from all tasks, representing the best achievable benchmark for any continual learning method. We use Average Accuracy (A_a) and Forgetting (F) as performance metrics.

Tables 1 illustrate that our proposed method consistently outperforms existing techniques, particularly as the number of tasks increases. In our analysis of the CIFAR-100 and ImageNet-R datasets, our method demonstrates remarkable performance. Specifically, on CIFAR-100 with 20 tasks, our method achieves an average accuracy of 86.65 and a forgetting rate of 5.03, surpassing the next-best method by approximately 2 percentage points in accuracy and 1 percentage point in forgetting. Similarly, on the ImageNet-R dataset, our approach records an average accuracy of 74.65 and a forgetting score of 6.10, significantly outperforming the competing method, PC, which has an accuracy of 71.44 and a forgetting score of 7.62. The consistently lower forgetting rates across both datasets underscore our method's effectiveness in preserving knowledge as task complexity increases. This is particularly valuable for practical applications where sustained performance is critical.

5 DISCUSSION

5.1 PERFORMANCE ADVANTAGE ON NUMEROUS TASK SETTINGS

To evaluate the effectiveness of our method under conditions involving a large number of task splits, we conducted comprehensive experiments on the TinyImageNet, ImageNet100, and CIFAR100 datasets. These datasets, characterized by a high number of classes, are well-suited for configurations with 50 or more task splits. Given that only the DyTox method Douillard et al. (2022) has reported performance under such conditions, we focus our comparative analysis on this model. Our learning framework, CK, demonstrates a significant advantage in managing numerous tasks, as evidenced in Table 4. Our method maintains stable average accuracy levels even as the number of tasks increases to 100. This stability is crucial in the context of TIL, where performance maintenance amidst growing complexity is essential.

On the CIFAR100 dataset with 20 task splits (C100-20T), our method achieves an impressive mean accuracy of **86.65%**, significantly outperforming DyTox, which reports only 72.27%. As the number

Method	B	5 Tasks		10 Tasks		20 Tasks	
		$A_a \uparrow$	$F \downarrow$	$A_a \uparrow$	$F \downarrow$	$A_a \uparrow$	$F \downarrow$
DER++ Buzzega et al. (2020)	1000	-	-	55.47	34.64	-	-
BiC Wu et al. (2019)	1000	-	-	52.14	36.7	-	-
ER Chaudhry et al. (2019a)	1000	-	-	55.13	35.38	-	-
Co ² L Cha et al. (2021)	1000	-	-	53.45	37.3	-	-
EWC Kirkpatrick et al. (2017)	0	-	-	35.00	56.16	-	-
LwF Li & Hoiem (2017)	0	40.62	50.69	38.54	52.37	32.05	53.42
L2P Wang et al. (2022d)	0	62.61	8.01	61.21	8.65	57.36	9.07
DualPrompt Wang et al. (2022b)	0	67.83	4.79	66.47	5.75	63.25	6.13
Coda-P Smith et al. (2023)	0	75.25	6.86	74.26	7.91	71.16	8.49
PC Dai et al. (2024)	0	75.41	6.42	74.34	7.35	71.44	7.62
Ours (CK)	0	78.85	4.55	78.20	5.65	77.65	6.10
Upper-bound	0	79.31	-	79.31	-	79.31	-

Table 1: Performance comparison on the ImageNet-R dataset for TIL. B denotes buffer size. Prompt-based methods use an instance-wise setup.

Table 2: Mean Average Accuracy under large number tasks settings. The CIFAR100 is split into 20 and 50 tasks (C-20T and C-50T), the TinyImageNet is split into 50 and 100 tasks (T-50T and T-100T), and the ImageNet100 is split into 50 tasks (I-50T). The compared method is DyTox, as only this method reports performance under large number of task splits greater than 50.

Method	C-20T	C-50T	T-50T	T-100T	I-50T
	Mean \pm Std	Mean \pm Std	Mean \pm Std	Mean \pm Std	Mean \pm Std
DyTox	72.27 \pm 0.32	70.20 \pm 1.97	-	-	-
Ours (CK)	86.65 \pm 0.45	85.20 \pm 0.45	83.44 \pm 0.50	81.25 \pm 0.50	84.6 \pm 0.25

of task splits increases to 50 (C100-50T), our method continues to excel with a mean accuracy of **85.20%**, while DyTox’s performance drops to 70.20%. This trend of superior performance is also observed in the TinyImageNet dataset, where CK achieves **83.44%** and **81.25%** mean accuracies for 50 and 100 task splits (T-50T and T-100T), respectively, underscoring its exceptional scalability. Moreover, for ImageNet100 with 50 task splits (I-50T), our method CK maintains a commendable mean accuracy of **84.6%**. The observed correlation between the number of task splits and accuracy levels further underscores the efficacy of our approach. While DyTox employs dynamic token expansion to address the inherent challenges in TIL, our method not only matches but significantly exceeds its performance, particularly in terms of Top-1 mean accuracy.

5.2 TASK REPRESENTATION VISUALIZATION IN SEMANTIC SPACE

Traditional image feature embedding techniques often fall short in capturing the nuanced distinctions between different tasks. Conversely, in the semantic space, tasks are naturally situated in distinct semantic regions, a phenomenon likely rooted in the historical evolution of language. To substantiate this hypothesis, we present a 2D t-SNE (t-distributed Stochastic Neighbor Embedding) visualization, as depicted in Fig. 3. This visualization leverages test samples from the ImageNet100 dataset, with each sample labeled according to its corresponding task. Remarkably, the tasks are distinctly separated within the semantic space, with each task and its associated instances occupying unique regions in the graph. This clear demarcation underscores the effectiveness of our method in addressing the TIL challenge.

Furthermore, our model demonstrates a competitive edge over zero-shot models which fully leverage the generalizability of VLMs without necessitating additional training samples for model adaptation. Our approach also permits training on specific samples that closely resemble the test set, thereby enhancing adaptability. In scenarios where training samples are significantly different from the test instances within the semantic space, these samples can be effectively filtered out, ensuring that the model’s intrinsic generalizability remains intact. The rich contextual information available at test time further enhances our model’s adaptability, allowing it to excel in settings with a large number of

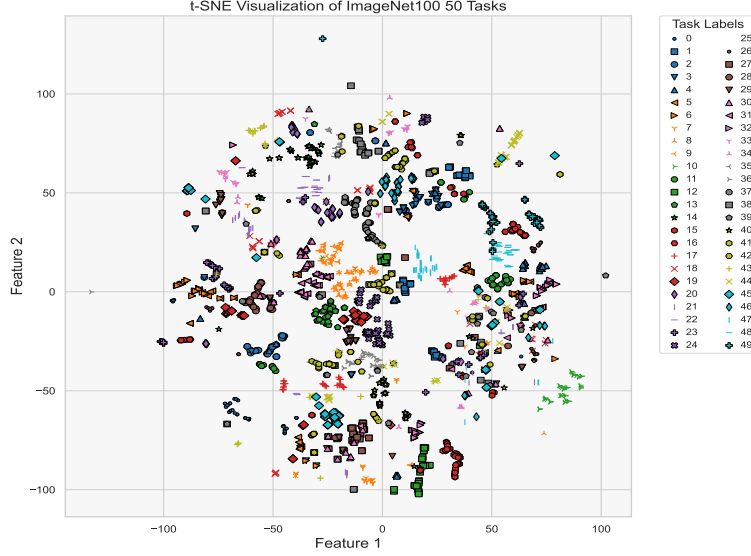


Figure 3: The t-SNE visualization of the ImageNet100 test samples in the CK space demonstrates clear separation of the 50 tasks. The embedding semantic features, projected into a 2D space, distinctly separate each task, with different markers denoting different tasks. The excellent task prediction performance in the semantic space helps the model achieve superior TIL accuracy.

tasks. This capability is crucial for effectively navigating the complexities and variances inherent in diverse task environments.

To validate the effectiveness of the within-task prediction among the classes, we visualized the semantic embedding space of the 100 classes in the ImageNet100 dataset. As depicted in Appendix A.3, all the classes in the dataset are distinctly positioned in the projected space and exhibit clear clustering properties. These well-separated clusters within the semantic embedding space facilitate the overall TIL process, enabling the model to achieve high accuracy in continual learning settings. The distinctiveness of the semantic positions and the strong clustering behavior observed in the visualization highlight the robustness of the embedding space. This separation ensures that the model can effectively distinguish between different classes during incremental learning, thereby improving its performance over multiple tasks. Consequently, the model’s ability to maintain and generalize knowledge across tasks is significantly enhanced, leading to optimal TIL accuracy.

6 CONCLUSION

This paper presents significant advancements in Task-Incremental Learning (TIL) through innovative semantic-based projection methods. Our approach enhances model adaptability by fine-tuning within a narrowed semantic space, strategically focusing on relevant classes and contexts to mitigate semantic collapse and task confusion. The introduction of Contextual Kernels (CKs) leverages contextual information from test samples, refining the projection of classes into unique subspaces within a shared semantic distribution. This improves performance across various stages of TIL and addresses explainability and adaptability challenges in high-dimensional semantic spaces without relying on rehearsal buffers. Our method’s robustness is underscored by its ability to filter out irrelevant samples during fine-tuning, ensuring the model retains focus on pertinent information. Confidence scores enable informed decision-making, allowing models to abstain from classifying out-of-category samples—an essential feature for safety-critical applications like medical diagnostics and autonomous driving. Comprehensive experiments across four TIL settings validate the effectiveness of our approaches, achieving state-of-the-art results. These contributions pave the way for future research in adaptive learning systems, emphasizing the importance of contextual understanding and semantic clarity in dynamic environments. Our findings open new avenues for enhancing model performance through strategic projection methods and contextual awareness, encouraging further

advancements in the field of continual learning. The limitation analysis can be found in Appendix A.9.

REFERENCES

- Rahaf Aljundi, Francesca Babiloni, Mohamed Elhoseiny, Marcus Rohrbach, and Tinne Tuytelaars. Memory aware synapses: Learning what (not) to forget. In *ECCV*, 2018.
- Pietro Buzzega, Matteo Boschini, Angelo Porrello, Davide Abati, and Simone Calderara. Dark experience for general continual learning: a strong, simple baseline. *Advances in Neural Information Processing Systems*, 33:15920–15930, 2020.
- Hyuntak Cha, Jaeho Lee, and Jinwoo Shin. Co2l: Contrastive continual learning. *Proceedings of the IEEE/CVF International conference on computer vision*, pp. 9516–9525, 2021.
- Arslan Chaudhry, Marcus Rohrbach, Mohamed Elhoseiny, Thalaiyasingam Ajanthan, Puneet K Dokania, Philip HS Torr, and Marc’Aurelio Ranzato. On tiny episodic memories in continual learning. *arXiv preprint arXiv:1902.10486*, 2019a.
- Arslan Chaudhry, Marcus Rohrbach, Mohamed Elhoseiny, Thalaiyasingam Ajanthan, Puneet K Dokania, Philip HS Torr, and Marc’Aurelio Ranzato. On tiny episodic memories in continual learning. *arXiv preprint arXiv:1902.10486*, 2019b.
- Junhyeong Cho, Gilhyun Nam, Sungyeon Kim, Hunmin Yang, and Suha Kwak. Promptstyler: Prompt-driven style generation for source-free domain generalization. In *Proceedings of the IEEE/CVF International Conference on Computer Vision (ICCV)*, 2023.
- Yong Dai, Xiaopeng Hong, Yabin Wang, Zhiheng Ma, Dongmei Jiang, and Yaowei Wang. Prompt customization for continual learning, 2024. URL <https://arxiv.org/abs/2404.18060>.
- Jia Deng, Wei Dong, Richard Socher, Li-Jia Li, Kai Li, and Li Fei-Fei. Imagenet: A large-scale hierarchical image database. In *CVPR*, pp. 248–255. Ieee, 2009.
- Arthur Douillard, Alexandre Ramé, Guillaume Couaaron, and Matthieu Cord. Dytox: Transformers for continual learning with dynamic token expansion. *IEEE/CVF Conference on Computer Vision and Pattern Recognition*, pp. 9285–9295, 2022.
- Golnaz Ghiasi, Xiuye Gu, Yin Cui, and Tsung-Yi Lin. Scaling open-vocabulary image segmentation with image-level labels. In *ECCV*, 2022.
- Tyler L Hayes, Nathan D Cahill, and Christopher Kanan. Memory efficient experience replay for streaming learning. In *ICRA*, 2019.
- Yujie He, Yi Mao, Wenlin Chen, and Yixin Chen. Nonlinear metric learning with kernel density estimation. *IEEE Transactions on Knowledge and Data Engineering*, 27(6):1602–1614, 2015. doi: 10.1109/TKDE.2014.2384522.
- Mengdi Huai, Chenglin Miao, Yaliang Li, Qiuling Suo, Lu Su, and Aidong Zhang. Metric learning from probabilistic labels. In *Proceedings of the 24th ACM SIGKDD International Conference on Knowledge Discovery & Data Mining, KDD ’18*, pp. 1541–1550, New York, NY, USA, 2018. Association for Computing Machinery. ISBN 9781450355520. doi: 10.1145/3219819.3219976. URL <https://doi.org/10.1145/3219819.3219976>.
- Dahuin Jung, Dongyoon Han, Jihwan Bang, and Hwanjun Song. Generating instance-level prompts for rehearsal-free continual learning. In *Proceedings of the IEEE/CVF International Conference on Computer Vision*, pp. 11847–11857, 2023.
- Muhammad Gul Zain Ali Khan, Muhammad Ferjad Naeem, Luc Van Gool, Alain Pagani, Didier Stricker, and Muhammad Zeshan Afzal. Learning attention propagation for compositional zero-shot learning. In *WACV*, 2023.
- Michael Kirchhof, Karsten Roth, Zeynep Akata, and Enkelejda Kasneci. A non-isotropic probabilistic take on proxy-based deep metric learning. In *European Conference on Computer Vision*, 2022.

- James Kirkpatrick, Razvan Pascanu, Neil Rabinowitz, Joel Veness, Guillaume Desjardins, Andrei A Rusu, Kieran Milan, John Quan, Tiago Ramalho, Agnieszka Grabska-Barwinska, et al. Overcoming catastrophic forgetting in neural networks. Proceedings of the national academy of sciences, 114(13):3521–3526, 2017.
- Ya Le and Xuan Yang. Tiny ImageNet visual recognition challenge. CS 231N, 7(7):3, 2015.
- Zhizhong Li and Derek Hoiem. Learning without forgetting. IEEE transactions on pattern analysis and machine intelligence, 40(12):2935–2947, 2017.
- Noel Loo, Siddharth Swaroop, and Richard E Turner. Generalized variational continual learning. arXiv preprint arXiv:2011.12328, 2020.
- David Lopez-Paz and Marc’Aurelio Ranzato. Gradient episodic memory for continual learning. Advances in neural information processing systems, 30, 2017.
- Xiaofeng Mao, Yufeng Chen, Xiaojun Jia, Rong Zhang, Hui Xue, and Zhao Li. Context-aware robust fine-tuning. International Journal of Computer Vision, 132(5):1685–1700, May 2024. ISSN 1573-1405. doi: 10.1007/s11263-023-01951-2. URL <https://doi.org/10.1007/s11263-023-01951-2>.
- Muhammad Ferjad Naeem, Yongqin Xian, Federico Tombari, and Zeynep Akata. Learning graph embeddings for compositional zero-shot learning. In CVPR, 2021.
- Muhammad Ferjad Naeem, Yongqin Xian, Luc Van Gool, and Federico Tombari. I2dformer: Learning image to document attention for zero-shot image classification. In NeurIPS, 2022.
- Muhammad Ferjad Naeem, Muhammad Gul Zain Ali Khan, Yongqin Xian, Muhammad Zeshan Afzal, Didier Stricker, Luc Van Gool, and Federico Tombari. I2mvformer: Large language model generated multi-view document supervision for zero-shot image classification. In CVPR, 2023.
- Alec Radford, Jong Wook Kim, Chris Hallacy, Aditya Ramesh, Gabriel Goh, Sandhini Agarwal, Girish Sastry, Amanda Askell, Pamela Mishkin, Jack Clark, Gretchen Krueger, and Ilya Sutskever. Learning transferable visual models from natural language supervision. In International Conference on Machine Learning (ICML), 2021a.
- Alec Radford, Jong Wook Kim, Chris Hallacy, Aditya Ramesh, Gabriel Goh, Sandhini Agarwal, Girish Sastry, Amanda Askell, Pamela Mishkin, Jack Clark, Gretchen Krueger, and Ilya Sutskever. Learning transferable visual models from natural language supervision. In International Conference on Machine Learning, 2021b.
- Olga Russakovsky, Jia Deng, Hao Su, Jonathan Krause, Sanjeev Satheesh, Sean Ma, Zhiheng Huang, Andrej Karpathy, Aditya Khosla, and Michael Bernstein. Imagenet large scale visual recognition challenge. International Journal of Computer Vision, 115(3):211–252, December 2015.
- James Seale Smith, Leonid Karlinsky, Vyshnavi Gutta, Paola Cascante-Bonilla, Donghyun Kim, Assaf Arbelle, Rameswar Panda, Rogerio Feris, and Zolt Kira. Coda-prompt: Continual decomposed attention-based prompting for rehearsal-free continual learning. In Proceedings of the IEEE/CVF Conference on Computer Vision and Pattern Recognition, pp. 11909–11919, 2023.
- A Torralba and AA Efros. Unbiased look at dataset bias. In Proceedings of the 2011 IEEE Conference on Computer Vision and Pattern Recognition, pp. 1521–1528, 2011.
- Yabin Wang, Zhiwu Huang, and Xiaopeng Hong. S-prompts learning with pre-trained transformers: An occam’s razor for domain incremental learning. In Proceedings of the Conference and Workshop on Neural Information Processing Systems, 2022a.
- Yabin Wang, Zhiheng Ma, Zhiwu Huang, Yaowei Wang, Zhou Su, and Xiaopeng Hong. Isolation and impartial aggregation: A paradigm of incremental learning without interference. In Proceedings of the AAAI Conference on Artificial Intelligence, volume 37, pp. 10209–10217, 2023.
- Zifeng Wang, Zizhao Zhang, Chen-Yu Lee, Han Zhang, Ruoxi Sun, Xiaoqi Ren, Guolong Su, Vincent Perot, Jennifer G. Dy, and Tomas Pfister. Learning to prompt for continual learning. CVPR, 2021.

Zifeng Wang, Zizhao Zhang, Sayna Ebrahimi, Ruoxi Sun, Han Zhang, Chen-Yu Lee, Xiaoqi Ren, Guolong Su, Vincent Perot, Jennifer Dy, et al. Dualprompt: Complementary prompting for rehearsal-free continual learning. *Computer Vision–ECCV 2022: 17th European Conference, Tel Aviv, Israel, October 23–27, 2022, Proceedings, Part XXVI*, pp. 631–648, 2022b.

Zifeng Wang, Zizhao Zhang, Sayna Ebrahimi, Ruoxi Sun, Han Zhang, Chen-Yu Lee, Xiaoqi Ren, Guolong Su, Vincent Perot, Jennifer Dy, et al. Dualprompt: Complementary prompting for rehearsal-free continual learning. *ECCV*, 2022c.

Zifeng Wang, Zizhao Zhang, Chen-Yu Lee, Han Zhang, Ruoxi Sun, Xiaoqi Ren, Guolong Su, Vincent Perot, Jennifer Dy, and Tomas Pfister. Learning to prompt for continual learning. *IEEE/CVF Conference on Computer Vision and Pattern Recognition*, pp. 139–149, 2022d.

Yue Wu, Yinpeng Chen, Lijuan Wang, Yuancheng Ye, Zicheng Liu, Yandong Guo, and Yun Fu. Large scale incremental learning. *Proceedings of the IEEE/CVF Conference on Computer Vision and Pattern Recognition*, pp. 374–382, 2019.

Liangwei Zhang, Jing Lin, and Ramin Karim. Adaptive kernel density-based anomaly detection for nonlinear systems. *Knowledge-Based Systems*, 139:50–63, 2018. ISSN 0950-7051. doi: <https://doi.org/10.1016/j.knosys.2017.10.009>. URL <https://www.sciencedirect.com/science/article/pii/S0950705117304707>.

Tingting Zhao, Zifeng Wang, Aria Masoomi, and Jennifer Dy. Deep bayesian unsupervised lifelong learning. *Neural Networks*, 149:95–106, 2022.

A APPENDIX

A.1 DETAILED CONTEXTS FOR EACH TYPE

The base contexts are summarized as:

- **Viewpoints:** Side View, Top View, Front View, Rear View, Three-Quarter View, Bottom View, Oblique View, Close-Up View, Distant View.
- **Styles:** Art, Painting, Sketch, Drawing, Picture (Photograph), Cartoon, Illustration, Diagram, Digital Art, Black and White, Colorized, Abstract Art, Realistic, Surrealistic, Impressionistic, Minimalistic, Vintage, Modern.
- **Backgrounds:** Natural Landscape, Urban Environment, Indoor Scene, Sky, Water Bodies (Sea, Lake, River), Forest, Mountain, Desert, Beach, Snow, Grassland, Field or Farmland, Park, Street, Building Interior, Office Space, Home Interior, Garden, Vehicle Interior, Sports Field or Arena, Commercial Space (e.g., shop, mall), Industrial Area, Rural Area, Underwater, Cave, Laboratory, School or Classroom, Hospital, Airport, Train Station, Construction Site, Amusement Park, Historical Site, Religious Building (e.g., church, mosque), Forest Path, Playground, Bridge, Camping Site, Parking Lot, Market or Bazaar.
- **Lighting Conditions:** Natural Light, Artificial Light, Daylight, Sunset, Sunrise, Nighttime, Dawn, Dusk, Overcast, Sunny, Partly Cloudy, Indoor Lighting, Fluorescent Light, Incandescent Light, LED Light, Candlelight, Street Light, Spotlight, Stage Light, Flash Photography, Low Light, High Contrast Lighting, Soft Lighting, Harsh Lighting, Backlighting, Front Lighting, Side Lighting, Diffused Light, Shadow Presence, Reflection Light, Ambient Light, Twilight.
- **Color Schemes:** Grayscale, Full Color, Monochrome, Sepia, High Saturation, Low Saturation, Black and White, Warm Colors, Cool Colors, Pastel Colors, Neon Colors, Muted Colors, Vibrant Colors, Duotone, Multicolor, Vintage Color, Pop Art Colors, Analogous Colors, Complementary Colors, Triadic Colors, Tetradic Colors, Split-Complementary Colors, Neutral Colors, Earth Tones, Rainbow Colors.
- **Environmental Conditions:** Indoor, Outdoor, Sunny, Cloudy, Rainy, Snowy, Windy, Foggy, Stormy, Hazy, Dusty, Humid, Dry, Hot, Cold, Misty, Icy, Clear Skies, Partly Cloudy, Thunderstorm, Blizzard, Sandstorm, Wet, Smoky, Frosty, Polluted, Calm, Breezy, Tornado, Hurricane.

- **Resolutions:** Low Resolution, Medium Resolution, High Resolution, Ultra-High Resolution, Thumbnail, Standard Definition (SD), High Definition (HD), Full HD (FHD), 4K Resolution (UHD), 8K Resolution, Blurred, Sharp, Pixelated, Compressed, Uncompressed, Noisy, Clear, Artifacts Present, Low Bitrate, High Bitrate.
- **Motion and Blur Conditions:** Motion Blur, Static, Camera Shake, Panning Blur, Zoom Blur, Rotational Blur, Linear Motion Blur, Radial Blur, Gaussian Blur, Lens Blur, Out of Focus, Directional Blur, Velocity Blur, Partial Motion Blur, Dynamic Motion, Slow Shutter Speed, Fast Shutter Speed, Artificial Blur, Natural Motion Blur, Vibration Blur.
- **Cultural Differences:** Traditional Clothing, Cultural Festivals, Religious Practices, Food and Cuisine, Architectural Styles, Language and Script, Art and Crafts, Music and Dance, Rituals and Ceremonies, Holidays and Celebrations, Sports and Games, Historical Sites, Marketplaces, Transportation Methods, Housing and Living Spaces, Social Gatherings, Cultural Symbols, Handicrafts, Traditional Instruments, Educational Systems, Work Practices, Family Structures, Social Norms and Etiquette, Festive Decorations, Local Customs.
- **Noise Conditions:** Gaussian Noise, Salt and Pepper Noise, Poisson Noise, Speckle Noise, Impulse Noise, Uniform Noise, Multiplicative Noise, Additive Noise, Quantization Noise, Periodic Noise, Thermal Noise, Shot Noise, Film Grain Noise, ISO Noise, Color Noise, Chromatic Aberration, Background Noise, Low-Frequency Noise, High-Frequency Noise, Random Noise.
- **Occlusion Conditions:** Partial Occlusion, Full Occlusion, Foreground Occlusion, Background Occlusion, Natural Occlusion (e.g., trees, leaves), Artificial Occlusion (e.g., buildings, vehicles), Human Occlusion (e.g., hands, body parts), Animal Occlusion, Object Occlusion, Self-Occlusion (object blocking parts of itself), Motion Occlusion, Temporary Occlusion, Permanent Occlusion, Shadow Occlusion, Transparency Occlusion (e.g., through glass), Blurred Occlusion, Static Occlusion, Dynamic Occlusion, Edge Occlusion, Overlapping Occlusion.

A.2 DETAILED DATASET AND EVALUATION METRIC DESCRIPTION

The CIFAR-100 dataset serves as a foundational resource for evaluating TIL techniques. It encompasses 100 classes with 600 images each, offering a diverse and substantial platform for performance assessment across various tasks. To facilitate fair comparisons with existing TIL methods, we utilize the ImageNet-Rendition (ImageNet-R) dataset Russakovsky et al. (2015); Wang et al. (2022b). ImageNet-R consists of a wide array of modified images from the ImageNet dataset, enabling comprehensive evaluations of model adaptability and robustness in different visual contexts. Additionally, we employ the TinyImageNet dataset Le & Yang (2015), which is divided into 100 distinct tasks. This dataset allows for a thorough examination of our model’s adaptability within constrained environments, featuring 1,000 training samples and 100 testing samples per class. Furthermore, ImageNet100 Deng et al. (2009), comprising 100 classes distributed across 50 tasks, provides an additional framework to evaluate TIL performance. This dataset is particularly valuable in scenarios involving a larger number of tasks, thus facilitating a detailed analysis of model behavior in sequential learning challenges. In summary, the CIFAR-100, ImageNet-R, TinyImageNet, and ImageNet100 datasets collectively provide a comprehensive suite for evaluating the adaptability and robustness of TIL methods across diverse and challenging visual contexts.

In the context of TIL, we employ two prevalent metrics to gauge performance: Average Accuracy and Forgetting. Higher values of Average Accuracy indicate superior performance, while lower values of Forgetting denote better retention of previously learned knowledge Lopez-Paz & Ranzato (2017). In our experiments, we adhere to the default configurations established in previous work, specifically following the task splits and experimental settings outlined in methods such as Dai et al. (2024). This ensures that our evaluations are grounded in established benchmarks, allowing for meaningful comparisons with existing literature. Furthermore, our approach to test-time model adaptation aligns with the methodologies proposed in recent works, particularly those exemplified by Cho et al. (2023). By maintaining consistency with these settings, we facilitate an accurate assessment of our model’s performance under varying conditions, which is crucial for understanding its adaptability and resilience in practical scenarios. To summarize, the use of Average Accuracy and Forgetting metrics, alongside adherence to established task splits and experimental configurations, enables a robust evaluation of our model. This approach ensures that our results are comparable to

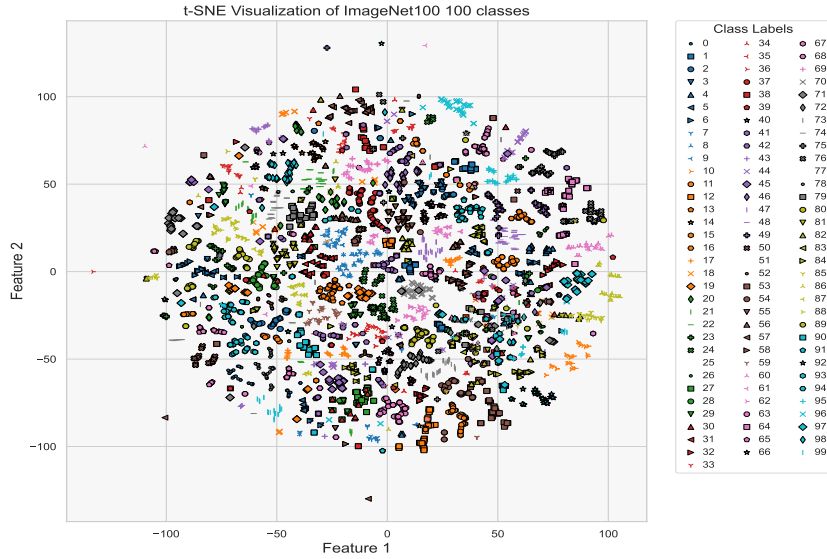


Figure 4: The t-SNE visualization of the ImageNet100 test samples in the CK space demonstrates clear separation of the 100 classes. The embedding semantic features, projected into a 2D space, distinctly separate each class within the tasks, with different markers denoting different classes. The excellent within task prediction performance in the semantic space helps the model achieve superior TIL accuracy.

Method	B_s	5 Tasks		10 Tasks		20 Tasks	
		$A_a \uparrow$	$F \downarrow$	$A_a \uparrow$	$F \downarrow$	$A_a \uparrow$	$F \downarrow$
DER++ Buzzega et al. (2020)	1000	-	-	55.47	34.64	-	-
BiC Wu et al. (2019)	1000	-	-	52.14	36.7	-	-
ER Chaudhry et al. (2019a)	1000	-	-	55.13	35.38	-	-
Co ² L Cha et al. (2021)	1000	-	-	53.45	37.3	-	-
EWC Kirkpatrick et al. (2017)	0	-	-	35.00	56.16	-	-
LwF Li & Hoiem (2017)	0	40.62	50.69	38.54	52.37	32.05	53.42
L2P Wang et al. (2022d)	0	62.61	8.01	61.21	8.65	57.36	9.07
DualPrompt Wang et al. (2022b)	0	67.83	4.79	66.47	5.75	63.25	6.13
Coda-P Smith et al. (2023)	0	75.25	6.86	74.26	7.91	71.16	8.49
PC Dai et al. (2024)	0	75.41	6.42	74.34	7.35	71.44	7.62
Ours (SPDF)	0	78.85	4.55	78.20	5.65	77.65	6.10
Upper-bound	0	79.31	-	79.31	-	79.31	-

Table 3: Performance comparison on the split CIFAR-100 dataset under the class-incremental learning setting. B_s denotes the buffer size. Results marked with * are sourced from the original papers, [†] from Wang et al. (2022b), and [‡] are computed using the respective codebases and standard evaluation metrics. Prompt-based methods are evaluated in an instance-wise prompt setup.

existing studies, thereby providing a meaningful context for assessing the performance and robustness of our proposed methods in TIL.

A.3 THE T-SNE VISUALIZATION OF THE IMAGENET100 TEST SAMPLES

The t-SNE visualization of the ImageNet100 test samples in the CK space demonstrates clear separation of the 100 classes. The embedding semantic features, projected into a 2D space, distinctly separate each class within the tasks, with different markers denoting different classes. The excellent within task prediction performance in the semantic space helps the model achieve superior TIL accuracy.

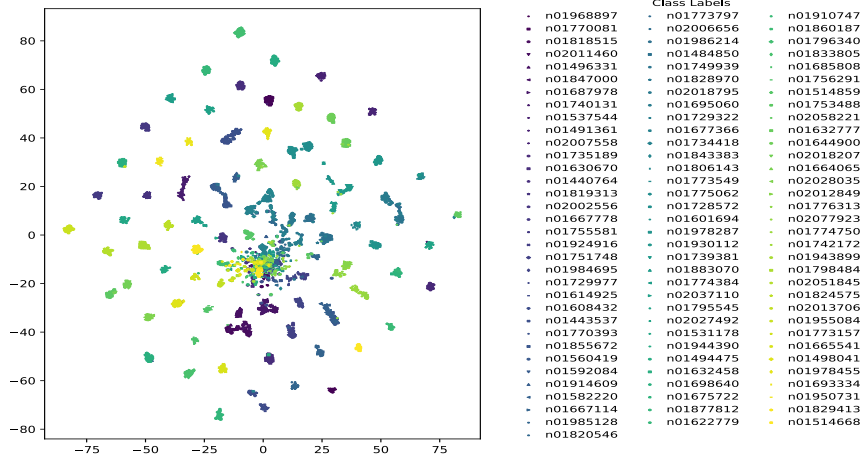


Figure 5: t -distributed Stochastic Neighbor Embedding (t -SNE) visualizations of features from the proposed framework, as applied to the test set of ImageNet100, reveal the framework’s effectiveness in distinguishing among 100 classes spread over 50 independent tasks, with each class represented by 100 samples. In these visualizations, dots of various colors and shapes represent the 100 unique classes within ImageNet100. Notably, despite the significant number of tasks and classes, these elements are predominantly well-separated within a unified feature space. This clear demarcation highlights the framework’s ability to achieve remarkable task and class separation, effectively addressing the challenges of class incremental learning. The visual evidence thus supports our method’s competency in navigating the complexities of task prediction and underscores its robustness in managing the intricacies of class incremental learning scenarios.

Symbol	Meaning
l	Sample index in the text modality
P	Probability Density Function (PDF) value
K	Kernel function
K_s	Kernel based PDF value for an image sample
K_{text}	Kernel based PDF value for the text modal
i	Class label index
t	Task label
y	Class label
j	Context index
N_t	Total count of the samples in task t
N_i	Total number of instances in class i
d	Semantic embedding dimension
N_j	Total number of instances in context j
h	Bandwidth in the kernel density estimation
\mathbf{x}_s	Feature embedding in the image modality
\mathbf{x}_{text}	Feature embedding in the text modality
s	Sample index in the image modality
\mathbf{R}	Semi-definite matrix for semantic feature metric learning
\mathbf{L}	Linear projection function
μ_i	Mean vector for class i in the text modality
σ_i	Variance vector for class i in the text modality

Table 4: Symbols and Their Corresponding Meanings

A.4 SYMBOLS AND THEIR MEANINGS

A.5 HYPER-PARAMETER SETTINGS

The dimensionality of the semantic feature space in the CK transformation is a crucial parameter that significantly impacts both model performance and computational complexity. To determine the optimal dimensionality, we conducted experiments using the *ImageNet100* dataset. Our findings indicate that low-dimensional representations result in substantial information loss, impeding the model’s ability to capture essential variations inherent in the raw features generated by VLMs. Conversely, excessively high-dimensional feature spaces can degrade training efficiency and numerical stability, making the model prone to overfitting and instability. We identified that a dimensionality of 128 provides an optimal balance, offering sufficient capacity to represent the data while mitigating these risks. Beyond dimensionality, we also examined the impact of the bandwidth parameter within the CK framework, testing values ranging from 0.1 to 6.0. Our experiments revealed that a bandwidth setting of 1.0 delivers optimal performance on the *ImageNet100* dataset. Thus, we adopted this value as the default setting, ensuring the model maintains a robust representation of underlying data distributions. Furthermore, we investigated the CK margin parameter, denoted as δ . We found that setting the margin to $(|P_i| + |P_j|)/2$, where $|P_i|$ and $|P_j|$ represent the ranges of the CK in logarithm format for classes i and j , respectively, provides a suitable default. This approach ensures a balanced margin that adapts to varying class distributions, enhancing the model’s generalization capabilities across different domains.

A.6 ABLATION STUDY

In our ablation study conducted on the CIFAR100 dataset with 20 task-split settings, we sought to evaluate the impact of pre-trained models, rich-context information, and the kernel density-based representation learning (KD-RL) method. The study involved two pre-trained models, ViT-B/16 and ResNet-50, both of which were pre-trained on a subset of ImageNet classes that deliberately excluded those overlapping with CIFAR and TinyImageNet. This selection aimed to leverage robust feature representations.

The role of rich-context information, extracted from the test set, was found to significantly enhance CIL, particularly when combined with either of the pre-trained models. Notably, when ViT-B/16 was utilized in conjunction with KD-RL, it achieved a superior performance of 88.65, underscoring its pivotal role. This result emphasizes the importance of a robust preliminary feature representation, which is crucial for KD-RL to effectively differentiate tasks.

Conversely, the KD-RL method was unable to demonstrate its potential when used with ResNet-50, resulting in inferior performance outcomes. This shortfall can be attributed to the inadequate feature representation capability of ResNet-50, which limited KD-RL’s ability to construct task representations based on raw features from task-related classes. In conclusion, the combination of ViT-B/16 with rich-context and KD-RL demonstrates a marked improvement in CIL, highlighting the necessity of robust feature extraction for effective task differentiation. The limitations observed with ResNet-50 further underscore the critical nature of initial feature quality for the success of KD-RL.

Table 5: Ablation Study on CIFAR100 under 20 Task Splits

ViT-L/16	ViT-B/16	ResNet-50	Rich-Context	KD-RL	$A_a \uparrow$
✓					74.50
✓			✓		79.35
✓			✓	✓	91.65
	✓				70.10
	✓		✓		76.20
	✓		✓	✓	88.65
		✓			65.50
		✓	✓		70.30
		✓	✓	✓	50.15

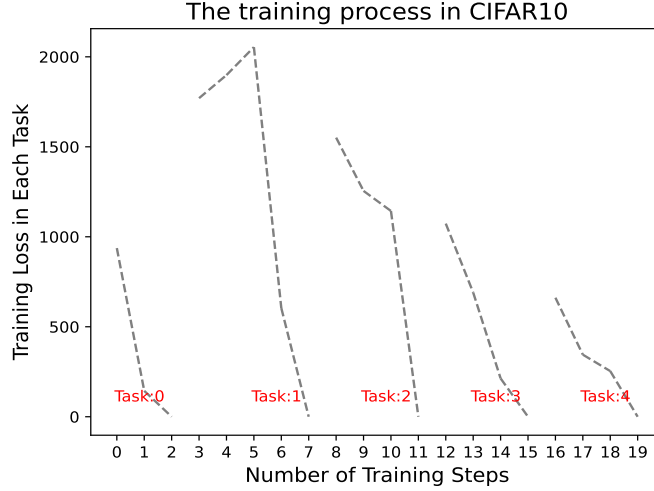


Figure 6: The loss dynamics evolve throughout the training process, with class separability varying by task. For easier tasks, such as classifying dogs and cats, convergence is achieved in fewer epochs due to the effective backbone feature representations. In contrast, for more challenging tasks, like distinguishing between buses and vans, the overlapping feature distributions can lead to confusion, requiring additional training steps for convergence.

A.7 THE TRAINING PROCESS AND THE CONVERGENCE ANALYSIS

Our proposed learning loss bears some resemblance to traditional hinge loss; however, it significantly diverges in its formulation and intent. The primary objective of our loss function is to align feature representations with their corresponding text modal counterparts. Specifically, the positive samples consist of the feature distributions from the image modality that belong to a given class, while the anchors represent the same class within the text modality. Conversely, the negative samples are drawn from images of different classes.

Throughout the training process, the dynamics of the loss function evolve. The separability of classes varies across tasks, influencing convergence rates. For relatively straightforward tasks, such as distinguishing between dogs and cats, the model typically achieves convergence in fewer epochs due to the robust feature representations provided by the backbone architecture. In contrast, for more complex tasks, such as differentiating between buses and vans, the overlapping feature distributions can lead to increased confusion. Consequently, these tasks require more training steps to reach convergence.

Our approach effectively adapts to the complexities of various classification tasks, ensuring an efficient and effective learning process. Convergence is assured when the margin between the positive and negative distributions exceeds a defined threshold. In extreme cases, some classes are distinctly separated from the outset using the pure backbone features, eliminating the need to train the projection head. Our primary focus is on fine-tuning the projection head to enhance the compactness of distributions within the same class relative to their text modal anchor while pushing the negative distributions further away. This strategy not only reinforces class separability but also promotes robust learning, ultimately leading to improved classification performance within the task and between different tasks.

A.8 THE FULL ALGORITHM

This approach leverages the flexibility of KDE to adapt to new data distributions dynamically, facilitating effective learning and prediction across numerous task splits. By focusing on clustering within high PDF regions and maintaining separation between tasks and classes, the method aims to optimize performance in a continuous learning scenario, enabling the model to handle new tasks efficiently without forgetting previous knowledge, and the full process is depicted in Alg.1.

Algorithm 1 Training Framework Using CK for TIL**Require:** Dataset \mathcal{D} , Vision Transformer Backbone DeiT-S/16, initial bandwidth h **Ensure:** Trained model with optimized projection head for each task and each class within every tasks

- 1: Initialize Vision Transformer backbone with pretrained weights
- 2: Initialize projection head parameters randomly
- 3: **for** each task t **do**
- 4: Evaluate the context of the current task and get the text-modal anchor class distribution K_{text} based on kernel density estimation (without test samples)
- 5: Extract raw features \mathbf{X}_s using frozen LMM models for the image samples
- 6: Project features \mathbf{X}_s into d -dimensional space
- 7: **for** each class $i = 1$ to m **do**
- 8: Measure the distribution distance for the image samples to each anchor class K_{text} , and train the projection network to draw the images close to the anchor distribution in text modal and push samples away from other class anchors.
- 9: **end for**
- 10: Perform back-propagation and update the projection head parameters
- 11: **end for**
- 12: Evaluate model on validation set to adjust h if necessary
- 13: **for** each test sample \mathbf{x} **do**
- 14: Compute the context based task representation and class distribution in image modal.
- 15: Classify the test sample \mathbf{x}_s to each task representation and selecting the correct task.

$$\begin{aligned} \mathcal{L}(\mathbf{L}) = & \max\left(-\sum_{x_{text} \in D_i} \mathbb{1}_{\{y=i\}} \mathbf{K}(\mathbf{x}_s - \mathbf{x}_{text}) \right. \\ & \left. + \sum_{x_{text} \in D, x_{text} \notin D_i} \mathbb{1}_{\{y \neq i\}} (\mathbf{K}(\mathbf{x}_s - \mathbf{x}_{text}) + \Delta, 0) \right) \end{aligned} \quad (9)$$

$$\mathcal{T} = \arg \max_t \sum_{i \in \mathcal{Y}^t} \arg \max_i \mathbf{K}_i(\mathbf{x}_s), \quad (10)$$

- 16: Classify the correct class id under the current task.

$$P[Y = i | \mathbf{x}_s, \mathcal{T}] = \frac{\mathbf{K}_i(\mathbf{x}_s)}{\sum_{i' \in \mathcal{Y}^{\mathcal{T}}} \mathbf{K}_{i'}(\mathbf{x}_s)}, \quad (11)$$

17: **end for**

```

1026
1027 1 # construct the text modal anchor distribution for the current task
1028 2 for i in range(class_num_in_current_task):
1029 3     # get the text labels for class i
1030 4     index = text_features_labels == i
1031 5     # get the text feature for class i
1032 6     text_samples = text_classes_features[index]
1033 7     # the text embedding for text not require training
1034 8     text_samples = samples.requires_grad_ = False
1035 9     # get the kernalized density estimation for class i
1036 10    k_text = GaussianKDE(X=samples, bw=0.1)
1037 11    # store the k_text to use in training stage
1038 12    classes_kdes_text.append(k_text)
1039 13
1040 14 # only train the projection head and fix the backbone
1041 15 W_optimizer = optim.SGD(self.W_f.parameters(), lr=1e-6, momentum=args.
1042 16    momentum, weight_decay=args.weight_decay)
1043 17 for e in range(1, args.num_epochs):
1044 18    accumulation_steps = 5
1045 19    # for the image samples in the current task, training the projection
1046 20    # head to pull the images near to their text anchors in the same
1047 21    class
1048 22    # and push the instance of other class at a margin
1049 23    for it, ((x, label), domain) in enumerate(self.train_loader):
1050 24        x = x.to(device=self.device)
1051 25        label = label.to(device=self.device)
1052 26        # x is the image feature embedding
1053 27        x = self.model_finetuned.encode_image(x)
1054 28        # x_s is the projected feature aiming to match image and text
1055 29        modal
1056 30        x_s = self.W_f(x_s)
1057 31        loss = 0
1058 32        # for each text based anchor text distribution
1059 33        for i in range(class_num_in_current_task):
1060 34            # define positive and negative pairs to compare distributions
1061 35            pos_pair_dist = 0
1062 36            neg_pair_dist = 0
1063 37            for j in range(i):
1064 38                # get projected image features for class j
1065 39                index = label == j
1066 40                features = x_s[index]
1067 41                # measure the distribution distance for the class j image
1068 42                samples and the class i anchor text distribution
1069 43                dist = classes_kdes_text[i].log_prob(features)
1070 44                # for the same class, make images close to text
1071 45                corresponding anchor distribution
1072 46                if i == j:
1073 47                    pos_pair_dist -= dist
1074 48                else:
1075 49                    # for different classes, image distribution is far from
1076 50                    their corresponding text anchor distribution
1077 51                    neg_pair_dist += dist
1078                    loss_anchors += torch.relu(pos_pair_dist + neg_pair_dist
1079                    + margin)
1080                    loss = loss + loss_anchors
1081                # backpropagation for the current batch
1082                loss.backward()
1083                W_optimizer.step()
1084                W_optimizer.zero_grad()

```

A.9 LIMITATIONS

While our semantic-based projection methods and Contextual Kernels (CKs) demonstrate significant advancements in Task-Incremental Learning (TIL), several limitations remain. First, the reliance on

high-quality semantic representations assumes the availability of extensive and well-labeled datasets, which may not always be practical. Second, although our approach mitigates task confusion and semantic collapse, the computational overhead during fine-tuning and the requirement for generating detailed contextual descriptions can be resource-intensive. Third, the method’s effectiveness in real-world applications, particularly in highly dynamic environments, warrants further exploration. Lastly, while confidence scores help in abstaining from out-of-category classifications, the mechanism for determining these scores can be refined for greater accuracy and reliability in critical applications.