# OSLO: One-Shot Label-Only Membership Inference Attacks

Yuefeng Peng University of Massachusetts Amherst yuefengpeng@cs.umass.edu

Subhransu Maji University of Massachusetts Amherst smaji@cs.umass.edu Jaechul Roh University of Massachusetts Amherst jroh@umass.edu

Amir Houmansadr University of Massachusetts Amherst amir@cs.umass.edu

### Abstract

We introduce One-Shot Label-Only (OSLO) membership inference attacks (MIAs), which accurately infer a given sample's membership in a target model's training set with high precision using just *a single query*, where the target model only returns the predicted hard label. This is in contrast to state-of-the-art label-only attacks which require  $\sim 6000$  queries, yet get attack precisions lower than OSLO's. OSLO leverages transfer-based black-box adversarial attacks. The core idea is that a member sample exhibits more resistance to adversarial perturbations than a non-member. We compare OSLO against state-of-the-art label-only attacks and demonstrate that, despite requiring only one query, our method significantly outperforms previous attacks in terms of precision and true positive rate (TPR) under the same false positive rates (FPR). For example, compared to previous label-only MIAs, OSLO achieves a TPR that is at least  $7 \times$  higher under a 1% FPR and at least  $22 \times$  higher under a 0.1% FPR on CIFAR100 for a ResNet18 model. We evaluated multiple defense mechanisms against OSLO.

# 1 Introduction

Deep learning (DL) models are vulnerable to membership inference attacks (MIAs), where an attacker attempts to infer whether a given sample is in the target model's training set [1]. The success of such MIAs may lead to severe individual privacy breaches as DL models are often trained on private data such as medical records [2] and facial images [3]. Existing black-box MIAs fall into two categories: *score-based* MIAs [1, 4, 5] and *decision-based* MIAs [6, 7], also known as *label-only* MIAs. Score-based attacks assume access to the model's output confidence scores, which can be defended against if the model only outputs a label. In contrast, label-only attacks infer membership based on the labels returned by the target model, which is a stricter and more practical threat model.

State-of-the-art label-only MIAs measure the sample's robustness to adversarial perturbations, classifying samples with higher robustness as members. This robustness serves as a proxy for model confidence, which is typically higher for training samples. These attacks utilize *query-based* blackbox adversarial attacks [8, 9] to determine the amount of necessary adversarial perturbation for each sample. However, accurately estimating this requires a large number of queries to the model, sometimes up to thousands for each sample. This approach is not only costly but also easily detectable [10]. Furthermore, these attacks often lack precision and are unsuccessful in the low false positive rate regime, as indicated by previous studies [11] and our evaluations. In summary, existing label-only MIAs are not practical.

38th Conference on Neural Information Processing Systems (NeurIPS 2024).

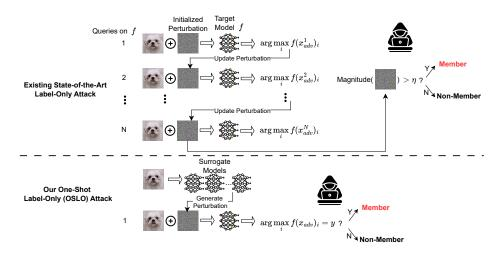


Figure 1: An illustration of OSLO versus the state-of-the-art boundary attack. Boundary attack requires querying the target model thousands of times, whereas OSLO requires only a single query.

Table 1: **Comparison to previous label-only attacks.** We report the highest attack precision that these attacks can achieve with a recall greater than 1% on CIFAR-10 using a ResNet18 model.

Attack method	Require no knowledge about target model architecture	Require no auxiliary data	Attack precision	Num of queries used
Transfer Attack [6]	X	×	60.9%	$ \mathcal{D}_{shadow} $
Data Augmentation [7]	1	1	69.2%	$\sim 10$
Boundary Attack (Gaussian Noise) [7]	1	1	61.3%	$\sim 700$
Boundary Attack (HopSkipJump) [7, 6]	1	1	64.5%	$\sim 6000$
Boundary Attack (QEBA) [6]	1	1	71.4%	$\sim 6000$
OSLO (Ours)	✓	×	96.2%	1

We propose novel One-Shot Label-Only (OSLO) MIAs that can infer a sample's membership in the target model's training set with just *a single query*, even when the target model only returns hard labels for input samples. Table 1 compares OSLO to previous label-only MIAs. OSLO is based on constructing transfer-based adversarial example, with just enough magnitude of adversarial perturbation added to each sample to cause misclassification if the sample is non-member (but not enough if it is a member) based on a set of source and validation models, a technique that was initially proposed in [12]. Prior work has considered using a fixed threshold of adversarial perturbation across all samples to infer membership status, resulting in a lower precision [7, 6].

We extensively compared OSLO with state-of-the-art label-only methods [7, 6]. Following recent standards, we evaluated the attacks using metrics such as the true positive rate (TPR) under a low false positive rate (FPR) and performed a precision/recall analysis. Our results show that previous label-only MIAs perfom poorly, exhibiting high false positive rates. In contrast, OSLO achieves high precision in identifying members, outperforming prior work by a significant margin. For example, as shown in Figure 2, OSLO is  $5 \times to 67 \times$  more powerful than other label-only MIAs in terms of TPR under 0.1% FPR across three datasets using a ResNet18 [13] model. OSLO achieves over 95% precision on all three datasets on ResNet18 model with a recall greater than 0.01, while the highest precision achieved by other attacks is only 71.4%, 84.2%, and 67.9% respectively. Furthermore, we conduct a detailed comparison of OSLO with previous work, exploring why previous label-only attacks fail to achieve high precision.

# **2** Background and preliminaries

### 2.1 Adversarial attacks

Early works [14, 15] have demonstrated the susceptibility of deep neural networks (DNNs) to adversarial attacks. These attacks involve crafting subtle perturbations to input data, causing a DNN to

make incorrect predictions while the perturbations remain almost imperceptible to humans. Adversarial attacks can significantly compromise model performance, resulting in issues like misclassification or misgeneration. These attacks are typically classified based on the adversary's level of access to the model [16]: white-box and black-box settings. In white-box attacks [17, 15, 18, 19, 20, 21], adversaries have full knowledge of the victim model, including its architecture, parameters, and gradients. In contrast, black-box attacks [22, 23] limit adversaries to querying the model and obtaining output labels or confidence scores. We primarily discuss black-box attacks to align with the threat model of our MIA settings.

**Black-box adversarial attacks.** Black-box attacks primarily include two methods: (*i*) **Querybased** attacks iteratively query the target model to gather information and craft adversarial examples, adjusting perturbations based on the model's feedback. These attacks often require many queries to be effective. (*ii*) **Transfer-based** attacks generate adversarial examples using a white-box model and then transfer these examples to attack another model. Previous works have proposed various transfer-based attacks. For instance, Momentum Iterative Fast Gradient Sign Method (MI-FGSM) [21] introduces momentum iterative gradient-based methods for generating adversarial examples to effectively attack both white-box and black-box models. Diverse Inputs Iterative Fast Gradient Sign Method (DI<sup>2</sup>-FGSM) [24] enhances the transferability of adversarial examples by applying random transformations to input images at each iteration of the attack process. Translation-Invariant Fast Gradient Sign Method (TI-FGSM) [25] optimizes perturbations over a set of translated images to make the adversarial examples less sensitive to specific model features and improve their transferability. Admix [26] enhances traditional input transformations by mixing the input image with images from other categories to create admixed images. These admixed images are used to compute gradients, helping to create more transferable adversarial examples.

### 2.2 Membership inference attacks

Membership inference attacks (MIAs) [27, 28, 29, 30, 31, 32, 33] aim to determine whether a specific data sample is a member of the training dataset of a target model. Existing MIAs often assume that the attacker can access the target model's confidence scores to infer membership. These score-based attacks exploit the difference in confidence scores for training versus non-training data, as models often exhibit higher confidence for samples they have seen during training [1, 4, 5]. Such attacks can be easily defended by limiting access to only the predicted labels, which reduces the amount of information available to the attacker.

**Label-Only MIAs.** Compared to score-based attacks, a more practical and stringent type of attack is decision-based or label-only MIAs [7, 31], which operate under the constraint of having access only to the final decision labels. Several label-only attacks have been proposed. For example, inspired by the transferability of adversarial examples, transfer attacks [31] explore the transferability of membership information. They use a shadow dataset labeled by the target model to train a shadow model and perform a score-based attack on the shadow model, expecting that the differences between members and non-members in the target model will reflect similarly in the shadow model. Data augmentation attacks [7] exploit the robustness of samples to data augmentation transformations to differentiate members from non-members, with higher robustness indicating membership. Similarly, state-of-the-art label-only MIAs, known as boundary attacks [31, 7], use the robustness of samples to strategic input perturbations as label-only proxies for the model's confidence, where higher robustness implies a higher confidence score. Boundary attacks have different methods for adding perturbations. For example, Gaussian noise is one method where the attacker continuously adds Gaussian noise until the label changes. Attackers also use adversarial attacks to measure the robustness of samples to adversarial perturbations. Specifically, query-based adversarial attacks like HopSkipJump [9] and OEBA [8] algorithms are used to add perturbations to each sample to generate adversarial examples.

Existing label-only MIAs typically require many queries to be effective [6, 7] and struggle to achieve high TPRs at low FPRs [11]. A recent work YOQO [34] reduced the query budget. However, by design, it cannot adjust the TPR-FPR trade-off and remains ineffective in the low FPR regime, limiting its practicality.

### 3 OSLO

### 3.1 Problem definition

Following Ye et al. [35] and Leemann et al. [36], we view MIA as a hypothesis testing problem:

$$H_0: (x, y) \notin D \quad vs \quad H_1: (x, y) \in D \tag{1}$$

Successfully rejecting the null hypothesis equates to determining that the sample (x, y) is a member in the target model's training set D. Given a sample for inference, we initially assume that the sample is a non-member  $(H_0)$ . Our objective is to design an attack method that can reject the null hypothesis with high confidence.

### 3.2 Threat model

Attacker's capability. Given a target model f, we assume that the attacker can only access f in a black-box manner, meaning that means that for any input x, the attacker can only observe f(x) but cannot access the internal parameters  $\theta$  or any intermediate outputs of f. Furthermore, we consider a more restrictive scenario: label-only access, where the attacker can only obtain the predicted labels (i.e.,  $\hat{y} = \arg \max f(x)$ ) from the target model, not the confidence scores or probabilities associated with each class. This label-only, black-box attack scenario represents one of the most challenging and realistic settings for conducting attacks against DL models. Similar to previous attacks [1, 7], it is assumed that the attacker possesses an auxiliary dataset  $D_{aux}$  that shares the same distribution as the target model's training set for the purpose of training their surrogate models. However, we do not assume the attacker has any knowledge of the target model, including its architecture.

Attacker's goal. The attacker's objective is to reliably infer whether a given sample is a member of the target model's training set with high precision. As underscored by Carlini et al. [5], identifying individuals within sensitive datasets with high precision poses a significant privacy risk, even if only a few users are correctly identified. Moreover, the precision of these attacks is not just a concern for individual privacy; it also lays the groundwork for more advanced extraction attacks [37], making the pursuit of high precision in MIAs a critical focus for attackers. Additionally, the attacker aims to infer membership with as few queries as possible, as excessive querying not only incurs significant costs but is also detectable by defenders [10]. Our OSLO limits the query budget to a single query.

### 3.3 Intuition of OSLO

Previous work [4, 1] has demonstrated that target models tend to be overconfident on members. existing label-only attacks [6, 7] suggest that models are more confident about members, making it more diffficult to "change their mind" on these samples. Their experiments also show that members are usually more robust to adversarial perturbations than non-members. We believe that the differences in the required adversarial perturbation between members and non-members can manifest in two ways: (i) on average, members tend to require more adversarial perturbation than non-members; and (ii) for each individual sample, the member status may demand more adversarial perturbation than the non-member status. Previous label-only MIAs [6, 7] have exploited the former observation, but this has led to high false positive rates and low precision. Our OSLO is based on the latter. We add just enough adversarial perturbation to cause a misclassification for the sample if it is a non-member but not if it is a member. If the sample is not successfully misclassified, it indicates that the added perturbation was insufficient, and the sample is likely a member. Note that here, 'sufficient perturbation' refers to a variable standard for each sample, changing with the sample, rather than a uniform standard for all samples.

### 3.4 Attack method

Previous label-only MIAs face two main issues: *low precision* and *high query budget*. We address both issues simultaneously by proposing our *transfer-based* adversarial attack based attack, which implements the aforementioned hypothesis testing framework. Specifically, we first train a group of surrogate models. For each sample, we construct a transferable adversarial example using the surrogate model(s). Then, we input the crafted adversarial example into the target model and obtain

the predicted label. If the sample is misclassified, it indicates that the adversarial example has successfully transferred, implying that there is not enough evidence to reject the null hypothesis  $H_0$ . Otherwise, we reject  $H_0$  and determine the sample as a member. It is worth noting that the perturbation added to each sample should be sufficient for it to transfer as a non-member but not as a member. Therefore, carefully controlling the scale of perturbation added to each sample is required. The framework of OSLO is divided into three stages: surrogate model training, transferable adversarial example construction, and membership inference.

**Surrogate model training.** The attackers first train their own surrogate models to construct adversarial examples. As assumed in Section 3.2, we assume that the attacker has an auxiliary dataset with the same distribution as the target model's training set. The attacker trains a group of models with different structures on this dataset, training N models for each structure. These models are then divided into source models and validation models based on different purposes in the adversarial example generation stage. Source models are used to calculate gradients for generating adversarial perturbations, while validation models are used to control the magnitude of the added perturbations.

### Transferable adversarial example generation.

After the source models are trained, the attacker generates adversarial examples on these models using transfer-based adversarial attacks. Existing transfer-based attacks typically search for adversarial examples within a fixed  $l_p$ -norm ball and do not minimize the perturbation added. In other words, these attacks allocate a uniform perturbation budget  $\epsilon$  to all samples, accepting any adversarial examples found within this budget. While this approach is reasonable in the context of general adversarial attacks, it is not suitable for our MIA framework, as OSLO requires finergrained control over the amount of perturbation added.

In OSLO, the perturbation budget for each sample is adaptive. Specifically, we utilize the Geometry-Aware (GA) framework proposed in [12], which employs a set of validation models to regulate the amount of perturbation added to each sample. The process of adding perturbations is incremental. During this process, validation models are used to monitor the transferability of the sample. The perturbation addition process is terminated early—referred to as early stopping-when the perturbation added is sufficient for the sample to deceive the validation model, and the confidence of the correct class on the validation model drops below a specified threshold  $\tau$ :

### Algorithm 1: Transferable adversarial example generation.

**Input:** Benign input x with label y; source models g; validation model h; number of sub-procedures K; number of iterations N; step size  $\alpha$ ; maximum perturbation size  $\epsilon$  and threshold  $\tau$ ; Output: Transfer-based unrestricted adversarial example x' with approximately minimum change;  $x_0 \leftarrow x;$ for k = 1, 2, ..., K do  $x'_0 \leftarrow x_{k-1};$ for i = 1 to N do Compute gradient:  $g_i \leftarrow \nabla_x L(g(x'_{i-1}, y);$ Update adversarial example using the update function:  $x'_i \leftarrow \text{Update}(x'_{i-1}, g_i, \alpha);$ Clip  $x'_i$  to ensure it is within the  $\frac{k\epsilon}{K}$ -ball of x:  $\begin{array}{l} x_{i}^{\kappa} \leftarrow \operatorname{clip}(x_{i}^{\prime}, x - \frac{k\epsilon}{K}, x + \frac{k\epsilon}{K});\\ \operatorname{conf} \leftarrow \frac{\exp(h_{y}(x_{i}^{\prime}))}{\sum_{j} \exp(h_{j}(x_{i}^{\prime}))}; \end{array}$ if  $conf < \tau$  then **return**  $x'_i$ ; // early-stopping criterion end end  $x_k \leftarrow x'_N;$  $\mathbb{P}(\hat{h}(x) = y) = \frac{\exp(h_y(x;\theta))}{\sum_j \exp(h_j(x;\theta))} < \tau. \quad (2) \quad \begin{array}{c} | \quad x_k \leftarrow x_k \\ \text{end} \\ \text{return } x_K; \end{array}$ 

where  $h_i(x;\theta)$  denotes the logits for class j produced by the validation model, and y is the ground truth class. Through this method, the process can be terminated when the transferability of each sample reaches a certain level, resulting in tailored perturbations for each sample. This can more effectively distinguish the differences of the sample in the *in* and *out* worlds.

Algorithm 1 outlines our method for generating transferable adversarial examples, adapted from Liu et al.'s GA framework [12] to align with our objective. The algorithm inputs with a benign sample xwith its corresponding label y, a set of source models denoted as q, and a set of validation models h. The algorithm proceeds through K sub-procedures, each conducting an iterative refinement of the

adversarial example across N iterations, guided by a pre-established step size  $\alpha$  and bounded by a maximal perturbation magnitude  $\epsilon$ . At each iteration, the gradient of the loss function L with respect to the adversarial input is computed, informing the perturbative update. This process is modulated by the validation model h. If at any step the confidence of the ground-truth class falls below the threshold  $\tau$ , the early stopping is triggered to prevent over-perturbation, thus ensuring that the perturbations are precisely calibrated for each sample.

**Membership inference.** Finally, for each sample x, the attacker inputs the transferable adversarial example x', generated by Algorithm 1, into the target model f. The classification outcome determines the evidence against the null hypothesis  $H_0$ . If  $\arg \max_i f(x')_i \neq y$ , it suggests insufficient evidence to reject  $H_0$ . In contrast, a classification of  $\arg \max_i f(x')_i = y$  allows us to reject  $H_0$ , hence classifying x as a member. Our membership inference strategy seeks to reject  $H_0$  with high confidence, aiming to achieve high precision in the identification of members.

### 4 Evaluation

### 4.1 Experimental setup

**Datasets.** We utilized three datasets commonly used in prior works [5]: CIFAR-10 [38], CIFAR-100 [38]and SVHN [39]. For CIFAR-10 and CIFAR-100, we selected 25,000 samples to train the target model under attack. For SVHN, we randomly selected 2,000 samples to train the target model. For each dataset, we trained the surrogate models used for the attack with a set of data that is the same size as the training set of the target model but disjoint. Further details on dataset splits can be found in Appendix A.1.1.

**Models.** We adopted the widely used ResNet18 [13] and DenseNet121 [40] as the target model architectures. In addition to these two, we incorporated five additional model architectures as surrogate models. Detailed training and attack setup are provided in Appendix A.1.

**Baseline Attacks.** We compare OSLO against five state-of-the-art label-only MIAs, including the transfer attack [6], three boundary attacks [7, 6], and the data augmentation attack [7]. Detailed settings are provided in Appendix A.1.4. We exclude YOQO [34] from our evaluation, as it is not compatible with our evaluation metrics (see Appendix A.6).

**Metrics.** We employ the following metrics to evaluate the effectiveness of the attacks: (*i*) attack **TPR and FPR** [5]: Carlini et al. suggest that membership inference attacks should be analyzed using TPR and FPR, especially considering that TPR in a low FPR setting is crucial for assessing the success of MIAs. We report the log ROC curve to show the TPR and FPR of the attack, with a focus on the low FPR regime; (*ii*) attack **precision and recall**: Attack precision reflects how reliably an attack can infer membership. High-precision attacks allow an attacker to credibly violate the privacy of a portion of the samples. Specifically, precision is defined as the proportion of true members correctly identified among all positively predicted members by an adversary. Meanwhile, recall quantifies the proportion of true members that the adversary has correctly identified out of all actual members. We discarded average-case metrics such as accuracy and AUC, as they have been shown not to accurately reflect the threat of MIAs [5].

### 4.2 Results

### 4.2.1 Evaluating attack TPR under Low FPR

We first evaluate six attacks, including OSLO, focusing on TPR under low FPR regime. For OSLO, we control the trade-off between TPR and FPR by adjusting the threshold  $\tau$  during the transferable adversarial example generation phase. A lower  $\tau$  results in more perturbation added to each sample. Consequently, if the samples still fail to deceive the target model, it is more likely that they are members, thereby reducing FPR. For other attacks, we adjust their corresponding parameters to manage TPR and FPR. For instance, in the boundary attack, increasing the perturbation threshold for identifying members ensures that only samples requiring more significant perturbations are classified as members. Based on the assumption that members generally need greater perturbation than non-members, this method should minimize the number of samples mistakenly identified as members and enhance the credibility of the attack.

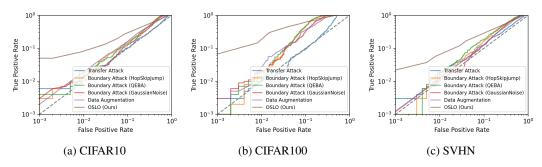


Figure 2: **ROC curves for various label-only attacks on three different datasets on ResNet18.** Each line represents the TPR of an attack under different FPRs, with an emphasis on the low-FPR regime using a logarithmic scale.

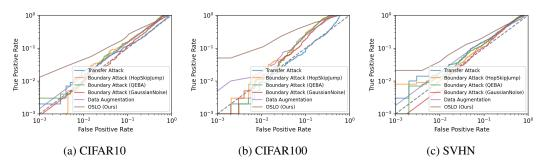


Figure 3: **ROC curves for various label-only attacks on three different datasets on DenseNet121.** Each line represents the TPR of an attack under different FPRs, with an emphasis on the low-FPR regime using a logarithmic scale.

As shown in Figure 2, **OSLO outperforms all previous label-only MIAs by a large margin**. For example, compared to previous attacks, OSLO achieves a TPR that ranges from  $5 \times to 67 \times$  higher under 0.1% FPR, and from  $3 \times to 16 \times$  higher under 1% FPR on ResNet18, evaluated across three datasets. On DenseNet121, the improvements range from  $2 \times to 12 \times$  under 1% FPR. It can be observed that previous attacks were unsuccessful in the low FPR regime, whereas OSLO can successfully identify some members even at low FPR. For example, on CIFAR-100 using ResNet18, at a 0.1% FPR, the best of the other label-only MIAs achieves only a 0.3% TPR, while OSLO reaches 6.7%. Under a 1% FPR, OSLO achieves a TPR of 18.9%, with other attacks reaching at most 2.7%. These comparisons show that, **although OSLO requires only one query to the target model**, **it can reliably identify part of the members, while previous attacks, despite needing to perform up to thousands of queries, are almost unable to credibly identify members.** 

### 4.2.2 Precision and recall analysis

We then measured the trade-off between attack precision and recall. In MIAs, precision is considered a crucial metric, whereas recall is relatively less important [5]. For instance, a precision of 1.0 means that the attacker can be 100% certain that the identified samples are members, leading to significant privacy breaches, even if only a few samples are affected. Conversely, a recall of 1.0 can be achieved by classifying all samples as members, but this does not cause any privacy breach. For MIAs, a desired outcome would be the ability to trade recall for increased precision.

As shown in Figure 4 and Figure 5, **OSLO is the only one that effectively trades recall for precision.** For example, by trading recall, OSLO achieves over 90% precision across all three datasets with ResNet18 as the target model. Specifically, on CIFAR-10, CIFAR-100, and SVHN, with recall rates of 5%, 44.7%, and 9% respectively, OSLO attained precisions of 96.2%, 92.0%, and 90.9%. In contrast, the highest precision achieved by other attacks at similar recall levels was 67.4%, 82.5%, and 65.2% respectively. This demonstrates that **OSLO can identify members with high precision, a capability that all previous label-only attacks could not match.** Previous methods could not

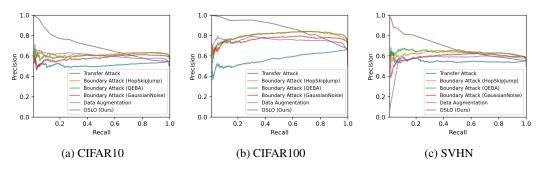


Figure 4: **Precision-Recall curves for various label-only attacks on ResNet18.** Each line represents the trade-off between precision and recall for an attack as the attack parameter is varied.

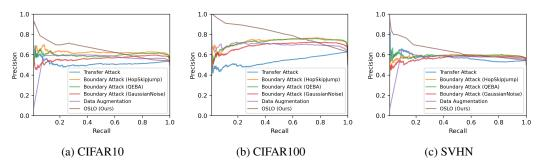


Figure 5: **Precision-Recall curves for various label-only attacks on DenseNet121.** Each line represents the trade-off between precision and recall for an attack as the attack parameter is varied.

improve precision by adjusting hyper-parameters, due to limitations inherent in their designs. We discuss this further in Section 6.1.

## 5 Ablation study

### 5.1 Effect of using different adversarial attacks

As introduced in Section 3.4, OSLO leverages transferbased adversarial attacks. We evaluated the membership inference performance of OSLO using six different transfer-based adversarial techniques within its framework, specifically TI [25], DI [24], MI [21], Admix [26], and the combinable methods TDMI and TMDAI. The results are presented in Figure 6. Observations reveal no significant differences in the effectiveness of using these various transfer-based attacks. This may suggest that the efficacy of the attack predominantly relies on the inherent design of the OSLO framework rather than the specific choice of the individual transfer techniques.

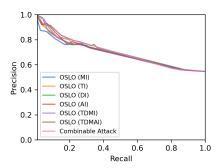


Figure 6: **Precision-Recall curve show**ing the attack performance of OSLO using different transfer-based adversarial attacks on CIFAR-10.

# 5.2 Effectiveness of OSLO when target and surrogate models use different training algorithms

We assume that the attacker is unaware of the target model's architecture, using surrogate models with different structures. We further explore scenarios where the surrogate and target models are trained with different optimization algorithms. In particular, we evaluated OSLO on CIFAR-10 using ResNet18, where the target models were trained with SGD, while the surrogate models used Adam. The results are shown in Table 2.

Target model	Source/validation models	Attack precision (Recall > 1%)	Attack TPR@1% FPR
SGD, lr=0.01	Adam, lr=0.001	95.9%	10.0%
SGD, lr=0.1	Adam, lr=0.001	95.3%	9.2%

Table 2: OSLO performance on CIFAR-10 with ResNet18 when target and surrogate models are trained using different algorithms.

Notably, OSLO achieves over 95% precision, with a TPR exceeding 9% at 1% FPR in both settings. These results confirm that OSLO remains effective even when the target models are trained with algorithms different from those of the surrogate models.

### 5.3 Impact of validation models in OSLO

OSLO uses validation models to adjust the scale of perturbations added to adversarial examples. To understand the impact of validation models, we conducted an ablation study on CIFAR-10 using ResNet18 without the validation models, where a uniform perturbation budget was applied to all samples. The results are shown in Table 3.

Table 3: Attack TPR and FPR ofOSLO without validation models onCIFAR-10 using ResNet18.

Perturbation budget $\epsilon$	TPR	FPR
8/255	20.1%	13%
16/255	2.3%	1.4%
32/255	0.1%	0.1%

These results indicate that without the validation model, applying a uniform perturbation budget across all samples

leads to significantly reduced attack effectiveness. For example, at  $\epsilon = 32/255$ , nearly all members and non-members were misclassified, resulting in both TPR and FPR being very low. This highlights the critical role of validation models in effectively calibrating perturbations.

### 5.4 Effect of using more than one shot

OSLO employs a single query to the target model to determine a sample's membership status. We also explore the potential advantages of extending OSLO to utilize multiple queries per sample, referred to as multi-shot. Specifically, Figure 7 illustrates the precision and recall of OSLO under different adversarial example generation thresholds,  $\tau$ .

We further report on combining results from the current threshold with those from previous, higher thresholds. For example, 'three shots' represents feeding the current shot and the previous two shots' generated images to the target model, identifying samples as members if all three adversarial examples fail to fool the target model. As shown in Figure 7, we find that using more shots does not yield a significant improvement. We attribute this to the observation that even with multiple shots, only the shot with the lowest  $\tau$  plays a decisive role.

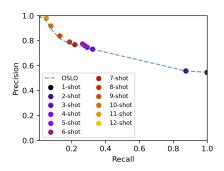


Figure 7: **Precision-Recall curve illustrating the attack performance of OSLO using more shots.** 

### 6 Discussion

### 6.1 Why OSLO outperforms previous approaches

In this section, we discuss why previous attacks fail to achieve high precision or TPR under low FPR conditions, and how OSLO outperforms them. The boundary attack employs a global threshold of perturbation magnitude to differentiate between members and non-members. However, regardless of the chosen threshold, a considerable proportion of non-members are always found among the samples that require perturbations above this threshold (see the cumulative distribution function (CDF) in Figure 8a). On the other hand, by lowering the validation threshold  $\tau$  in OSLO, the proportion of non-members among the failed adversarial attack samples significantly decreases, effectively squeezing out the non-members. For example, when classifying 4.4% of the samples as members, the

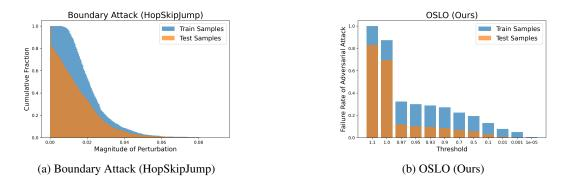


Figure 8: Comparison of boundary attack and OSLO regarding proportions of true positives (accurately identified members) and false positives (misclassified non-members) under varying threshold settings on CIFAR-10.

boundary attack still includes 39% non-members (false positives) among those identified as members, whereas OSLO has only 10% non-members, resulting in 90% attack precision. We further discuss this by measuring the magnitude of the adversarial perturbation added to members and non-members in boundary attack versus OSLO on CIFAR-100, details are in Appendix A.2.

### 6.2 Mitigation

In addition to demonstrating the effectiveness of OSLO, we also evaluated six defensive strategies [41, 42, 43] aimed at mitigating membership privacy leakage. These experiments were conducted on the CIFAR-10 dataset using ResNet18 as the target model.

We trained three target models with different hyperparameters for each defense mechanism that requires retraining. Detailed configuration settings are provided in Appendix A.1.5. The results are presented in Figure 9. It can be observed that confidence alteration methods, such as Mem-Guard [41], are ineffective against OSLO, as expected. Other methods that mitigate memorization require strong regularization to be effective but result in a decrease in the **FPR of OSLC** 

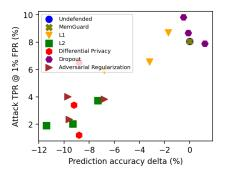


Figure 9: Attack TPR under 1% FPR of OSLO against various defense mechanisms.

model's test accuracy. Additionally, we tested OSLO against target models trained with adversarial training (details in Appendix A.5), and observed that while adversarial training reduces OSLO's effectiveness to some extent, it is not sufficient as a standalone defense.

# 7 Conclusions and limitations

In this paper, we propose OSLO, One-Shot Label-Only Membership Inference Attack (MIAs). OSLO is based on transfer-based adversarial attacks and identifies members by the different perturbations required when a sample is a member versus a non-member. We empirically demonstrate that OSLO not only operates under label-only settings with a single query but also significantly outperforms all previous label-only attacks by a large margin in terms of true positive rate (TPR) under the same false positive rate (FPR) and attack precision. Thus, OSLO sets a new benchmark for label-only MIAs and can serves as an effective measure of privacy leakage in these settings. We also delve into why OSLO outperforms existing methods. Furthermore, we evaluate multiple defenses against OSLO, highlighting its robustness.

OSLO requires training surrogate models that need an auxiliary dataset from the same distribution as the target model's training set. Although this is a common assumption in MIAs [1, 5] and can be alleviated by using synthetic data as demonstrated in prior work [1], it remains a limitation.

### Acknowledgments

The work was supported in part by the NSF grant 2131910, and by DARPA under Grant DARPA-RA-21-03-09-YFA9-FP-003.

### References

- [1] Reza Shokri, Marco Stronati, Congzheng Song, and Vitaly Shmatikov. Membership inference attacks against machine learning models. In 2017 IEEE symposium on security and privacy (SP), pages 3–18. IEEE, 2017.
- [2] Bradley J Erickson, Panagiotis Korfiatis, Zeynettin Akkus, and Timothy L Kline. Machine learning for medical imaging. *radiographics*, 37(2):505–515, 2017.
- [3] Yaron Gurovich, Yair Hanani, Omri Bar, Guy Nadav, Nicole Fleischer, Dekel Gelbman, Lina Basel-Salmon, Peter M Krawitz, Susanne B Kamphausen, Martin Zenker, et al. Identifying facial phenotypes of genetic disorders using deep learning. *Nature medicine*, 25(1):60–64, 2019.
- [4] Ahmed Salem, Yang Zhang, Mathias Humbert, Pascal Berrang, Mario Fritz, and Michael Backes. Ml-leaks: Model and data independent membership inference attacks and defenses on machine learning models. arXiv preprint arXiv:1806.01246, 2018.
- [5] Nicholas Carlini, Steve Chien, Milad Nasr, Shuang Song, Andreas Terzis, and Florian Tramer. Membership inference attacks from first principles. In 2022 IEEE Symposium on Security and Privacy (SP), pages 1897–1914. IEEE, 2022.
- [6] Zheng Li and Yang Zhang. Membership leakage in label-only exposures. In Proceedings of the 2021 ACM SIGSAC Conference on Computer and Communications Security, pages 880–895, 2021.
- [7] Christopher A Choquette-Choo, Florian Tramer, Nicholas Carlini, and Nicolas Papernot. Labelonly membership inference attacks. In *International conference on machine learning*, pages 1964–1974. PMLR, 2021.
- [8] Huichen Li, Xiaojun Xu, Xiaolu Zhang, Shuang Yang, and Bo Li. Qeba: Query-efficient boundary-based blackbox attack. In *Proceedings of the IEEE/CVF conference on computer* vision and pattern recognition, pages 1221–1230, 2020.
- [9] Jianbo Chen, Michael I Jordan, and Martin J Wainwright. Hopskipjumpattack: A query-efficient decision-based attack. In 2020 IEEE symposium on security and privacy (SP), pages 1277–1294. IEEE, 2020.
- [10] Huiying Li, Shawn Shan, Emily Wenger, Jiayun Zhang, Haitao Zheng, and Ben Y. Zhao. Blacklight: Scalable defense for neural networks against Query-Based Black-Box attacks. In *31st USENIX Security Symposium (USENIX Security 22)*, pages 2117–2134, 2022.
- [11] Harsh Chaudhari, Giorgio Severi, Alina Oprea, and Jonathan Ullman. Chameleon: Increasing label-only membership leakage with adaptive poisoning. In *International Conference on Learning Representations*, 2024.
- [12] Fangcheng Liu, Chao Zhang, and Hongyang Zhang. Towards transferable unrestricted adversarial examples with minimum changes. In 2023 IEEE Conference on Secure and Trustworthy Machine Learning (SaTML), pages 327–338. IEEE, 2023.
- [13] Kaiming He, Xiangyu Zhang, Shaoqing Ren, and Jian Sun. Deep residual learning for image recognition. In *Proceedings of the IEEE conference on computer vision and pattern recognition*, pages 770–778, 2016.
- [14] Christian Szegedy, Wojciech Zaremba, Ilya Sutskever, Joan Bruna, Dumitru Erhan, Ian Goodfellow, and Rob Fergus. Intriguing properties of neural networks. arXiv preprint arXiv:1312.6199, 2013.

- [15] Ian J Goodfellow, Jonathon Shlens, and Christian Szegedy. Explaining and harnessing adversarial examples. arXiv preprint arXiv:1412.6572, 2014.
- [16] Joana C Costa, Tiago Roxo, Hugo Proença, and Pedro RM Inácio. How deep learning sees the world: A survey on adversarial attacks & defenses. arXiv preprint arXiv:2305.10862, 2023.
- [17] Nicholas Carlini and David Wagner. Towards evaluating the robustness of neural networks. In 2017 IEEE symposium on security and privacy (SP), pages 39–57. Ieee, 2017.
- [18] Seyed-Mohsen Moosavi-Dezfooli, Alhussein Fawzi, and Pascal Frossard. Deepfool: a simple and accurate method to fool deep neural networks. In *Proceedings of the IEEE conference on computer vision and pattern recognition*, pages 2574–2582, 2016.
- [19] Eric Wong, Leslie Rice, and J Zico Kolter. Fast is better than free: Revisiting adversarial training. *arXiv preprint arXiv:2001.03994*, 2020.
- [20] Aleksander Madry, Aleksandar Makelov, Ludwig Schmidt, Dimitris Tsipras, and Adrian Vladu. Towards deep learning models resistant to adversarial attacks. arXiv preprint arXiv:1706.06083, 2017.
- [21] Yinpeng Dong, Fangzhou Liao, Tianyu Pang, Hang Su, Jun Zhu, Xiaolin Hu, and Jianguo Li. Boosting adversarial attacks with momentum. In *Proceedings of the IEEE conference on computer vision and pattern recognition*, pages 9185–9193, 2018.
- [22] Maksym Andriushchenko, Francesco Croce, Nicolas Flammarion, and Matthias Hein. Square attack: a query-efficient black-box adversarial attack via random search. In *European conference* on computer vision, pages 484–501. Springer, 2020.
- [23] Matthew Wicker, Xiaowei Huang, and Marta Kwiatkowska. Feature-guided black-box safety testing of deep neural networks. arXiv preprint arXiv:1710.07859, 2017.
- [24] Cihang Xie, Zhishuai Zhang, Yuyin Zhou, Song Bai, Jianyu Wang, Zhou Ren, and Alan L Yuille. Improving transferability of adversarial examples with input diversity. In *Proceedings of* the IEEE/CVF conference on computer vision and pattern recognition, pages 2730–2739, 2019.
- [25] Yinpeng Dong, Tianyu Pang, Hang Su, and Jun Zhu. Evading defenses to transferable adversarial examples by translation-invariant attacks. In *Proceedings of the IEEE/CVF conference on computer vision and pattern recognition*, pages 4312–4321, 2019.
- [26] Xiaosen Wang, Xuanran He, Jingdong Wang, and Kun He. Admix: Enhancing the transferability of adversarial attacks. In *Proceedings of the IEEE/CVF International Conference on Computer Vision*, pages 16158–16167, 2021.
- [27] Klas Leino and Matt Fredrikson. Stolen memories: Leveraging model memorization for calibrated white-box membership inference. In 29th USENIX Security Symposium (USENIX Security 20), pages 1605–1622, 2020.
- [28] Milad Nasr, Reza Shokri, and Amir Houmansadr. Comprehensive privacy analysis of deep learning: Passive and active white-box inference attacks against centralized and federated learning. In 2019 IEEE symposium on security and privacy (SP), pages 739–753. IEEE, 2019.
- [29] Alexandre Sablayrolles, Matthijs Douze, Cordelia Schmid, Yann Ollivier, and Hervé Jégou. White-box vs black-box: Bayes optimal strategies for membership inference. In *International Conference on Machine Learning*, pages 5558–5567. PMLR, 2019.
- [30] Bo Hui, Yuchen Yang, Haolin Yuan, Philippe Burlina, Neil Zhenqiang Gong, and Yinzhi Cao. Practical blind membership inference attack via differential comparisons. arXiv preprint arXiv:2101.01341, 2021.
- [31] Yiyong Liu, Zhengyu Zhao, Michael Backes, and Yang Zhang. Membership inference attacks by exploiting loss trajectory. In *Proceedings of the 2022 ACM SIGSAC Conference on Computer* and Communications Security, pages 2085–2098, 2022.

- [32] Lauren Watson, Chuan Guo, Graham Cormode, and Alexandre Sablayrolles. On the importance of difficulty calibration in membership inference attacks. In *International Conference on Learning Representations*, 2022.
- [33] Yuxin Wen, Arpit Bansal, Hamid Kazemi, Eitan Borgnia, Micah Goldblum, Jonas Geiping, and Tom Goldstein. Canary in a coalmine: Better membership inference with ensembled adversarial queries. In *International Conference on Learning Representations*, 2023.
- [34] Yutong Wu, Han Qiu, Shangwei Guo, Jiwei Li, and Tianwei Zhang. You only query once: An efficient label-only membership inference attack. In *International Conference on Learning Representations*, 2024.
- [35] Jiayuan Ye, Aadyaa Maddi, Sasi Kumar Murakonda, Vincent Bindschaedler, and Reza Shokri. Enhanced membership inference attacks against machine learning models. In *Proceedings of the* 2022 ACM SIGSAC Conference on Computer and Communications Security, pages 3093–3106, 2022.
- [36] Tobias Leemann, Martin Pawelczyk, and Gjergji Kasneci. Gaussian membership inference privacy. In *Thirty-seventh Conference on Neural Information Processing Systems*, 2023.
- [37] Nicholas Carlini, Chang Liu, Úlfar Erlingsson, Jernej Kos, and Dawn Song. The secret sharer: Evaluating and testing unintended memorization in neural networks. In 28th USENIX Security Symposium (USENIX Security 19), pages 267–284, 2019.
- [38] Alex Krizhevsky, Geoffrey Hinton, et al. Learning multiple layers of features from tiny images. Toronto, ON, Canada, 2009.
- [39] Yuval Netzer, Tao Wang, Adam Coates, Alessandro Bissacco, Bo Wu, and Andrew Y Ng. Reading digits in natural images with unsupervised feature learning. 2011.
- [40] Gao Huang, Zhuang Liu, Laurens Van Der Maaten, and Kilian Q Weinberger. Densely connected convolutional networks. In *Proceedings of the IEEE conference on computer vision and pattern recognition*, pages 4700–4708, 2017.
- [41] Jinyuan Jia, Ahmed Salem, Michael Backes, Yang Zhang, and Neil Zhenqiang Gong. Memguard: Defending against black-box membership inference attacks via adversarial examples. In Proceedings of the 2019 ACM SIGSAC Conference on Computer and Communications Security, pages 259–274, 2019.
- [42] Milad Nasr, Reza Shokri, and Amir Houmansadr. Machine learning with membership privacy using adversarial regularization. In *Proceedings of the 2018 ACM SIGSAC Conference on Computer and Communications Security*, pages 634–646, 2018.
- [43] Martin Abadi, Andy Chu, Ian Goodfellow, H Brendan McMahan, Ilya Mironov, Kunal Talwar, and Li Zhang. Deep learning with differential privacy. In *Proceedings of the 2016 ACM SIGSAC Conference on Computer and Communications Security*, pages 308–318, 2016.
- [44] Christian Szegedy, Vincent Vanhoucke, Sergey Ioffe, Jon Shlens, and Zbigniew Wojna. Rethinking the inception architecture for computer vision. In *Proceedings of the IEEE conference on computer vision and pattern recognition*, pages 2818–2826, 2016.
- [45] Karen Simonyan and Andrew Zisserman. Very deep convolutional networks for large-scale image recognition. *arXiv preprint arXiv:1409.1556*, 2014.
- [46] Saining Xie, Ross Girshick, Piotr Dollár, Zhuowen Tu, and Kaiming He. Aggregated residual transformations for deep neural networks. In *Proceedings of the IEEE conference on computer vision and pattern recognition*, pages 1492–1500, 2017.
- [47] Ningning Ma, Xiangyu Zhang, Hai-Tao Zheng, and Jian Sun. Shufflenet v2: Practical guidelines for efficient cnn architecture design. In *Proceedings of the European conference on computer* vision (ECCV), pages 116–131, 2018.
- [48] Kaiming He, Xiangyu Zhang, Shaoqing Ren, and Jian Sun. Identity mappings in deep residual networks. In *Proceedings of the European conference on computer vision (ECCV)*, pages 630–645, 2016.

# **A** Appendix

# A.1 Additional Experimental Details

# A.1.1 Dataset Split

For CIFAR-10 and CIFAR-100, we used half of the training set (25,000 samples) to train the target model and the remaining half (25,000 samples) to train the source and validation models. The source and validation models were trained on the same data but remained disjoint from the data used to train the target model. Similarly, for SVHN, we created two disjoint subsets of 5,000 samples each, one for training the target model and the other for the surrogate models.

For the evaluation of the attacks, we randomly selected 1,000 samples from both the target model's training set and the remaining unused samples as target samples. The dataset split is summarized in Table 4.

	Table 4. Summary of dataset spits for training and evaluation.				
Dataset	Target model training	Source/validation model training	Target samples		
CIFAR-10	25,000	25,000	1,000 (members) + 1,000 (non-members)		
CIFAR-100	25,000	25,000	1,000 (members) + 1,000 (non-members)		
SVHN	5,000	5,000	1,000 (members) + 1,000 (non-members)		

Table 4: Summary of dataset splits for training and evaluation.

### A.1.2 Training setup

We consider ResNet18[13] and DenseNet121 [40] as target models, and additionally, Inception [44], VGG13[45], ResNeXt50[46], ShuffleNet [47], and PreActResNet18[48] are utilized as surrogate models. In our default setup, all models are trained for 100 epochs using the Adam optimizer, with a learning rate of 0.001. We apply an L2 weight decay coefficient of  $10^{-6}$  and use a batch size of 128.

All our models and methods are implemented in PyTorch. Our experiments are conducted on an NVIDIA GeForce RTX 2080 Ti with 20 GB of memory. The maximum training time for each surrogate or target model does not exceed 1.9 hours.

# A.1.3 OSLO Configuration.

The OSLO setup primarily includes the configuration of source and validation models, as well as the parameters for generating adversarial examples. By default, we use Inception [44], ResNeXt50 [46], and PreActResNet18 [48] as the source model architectures. For validation models, we use DenseNet121 [40], VGG13 [45], and ShuffleNetV2 [47] when ResNet18 [13] is the target model, and ResNet18, VGG13, and ShuffleNetV2 when DenseNet is the target model. We follow the assumption that the attacker has no knowledge of the target model architecture and does not include the same architecture in the source/validation models. Details on the default number of source and validation models are summarized in Table 5.

Table 5: Source and validation model configurations per dataset in the default OSLO setup.

Dataset	Source models	Validation models	Total surrogate models
CIFAR-10	$\begin{array}{l} \text{Inception}\times1\\ \text{ResNeXt50}\times1\\ \text{PreActResNet18}\times1 \end{array}$	$\begin{array}{c} DenseNet121 \times 3 \\ VGG13 \times 3 \\ ShuffleNetV2 \times 3 \end{array}$	12
CIFAR-100	$\begin{array}{l} \text{Inception} \times 1 \\ \text{ResNeXt50} \times 1 \\ \text{PreActResNet18} \times 1 \end{array}$	$\begin{array}{c} \text{DenseNet121} \times 5 \\ \text{VGG13} \times 5 \\ \text{ShuffleNetV2} \times 5 \end{array}$	18
SVHN	$\begin{array}{l} \text{Inception} \times 1 \\ \text{ResNeXt50} \times 1 \\ \text{PreActResNet18} \times 1 \end{array}$	$\begin{array}{l} \text{DenseNet121}\times1\\ \text{VGG13}\times1\\ \text{ShuffleNetV2}\times1 \end{array}$	6

More combinations of source and validation models are discussed in Appendix A.3. For generating adversarial examples, we set the maximum perturbation to 80/255 and the number of sub-procedures to 80, increasing  $\epsilon$  by 1/255 each iteration.

### A.1.4 Baseline attack configuration

We summarize the configurations of the baseline attacks here. For the transfer attack, we use a relabeled dataset of the same size as the target model's training set and follow the original pipeline [6] to label the shadow dataset and train the shadow model. For boundary attacks based on adversarial perturbation (HopSkipJump and QEBA), we set a query budget of 6,000 per sample. For the Gaussian noise-based boundary attack, we set a query budget of 700. We use rotation and translation to construct augmented samples for the data augmentation attack, following the original method described in the paper [7].

### A.1.5 Defense Setup

This section outlines the hyperparameters used for the defenses evaluated against OSLO in Section 6.2. For each defense, three different hyperparameters were used to train the defended models, as detailed in Table 6.

Table 6:	Hyperparameter	configurations f	or defenses	evaluated against	OSLO.

Defense	Hyperparameter	Values
L2 Regularization	Regularization parameter	{0.01, 0.005, 0.001}
L1 Regularization	Regularization parameter	{5e-6, 1e-5, 5e-5}
Adversarial Regularization	Alpha	{5, 6, 7}
Dropout	Dropout rate	$\{0.3, 0.5, 0.7\}$
DPSGD	Norm clipping bound	1.2
DFSGD	Noise multiplier	$\{0.005, 0.01, 0.05\}$

### A.2 Adversarial perturbation magnitude for members and non-members

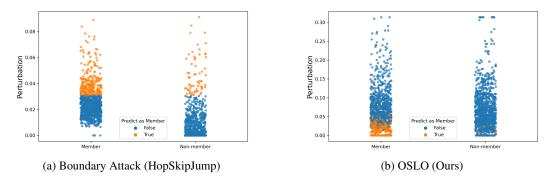
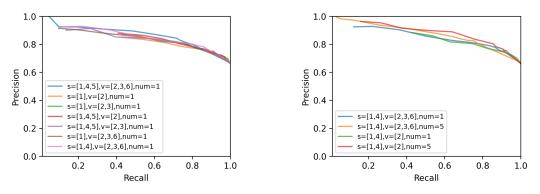


Figure 10: The magnitude of adversarial perturbations added to samples in the boundary attack and OSLO on CIFAR-100. We adjusted the parameters of two attacks such that they both classify 15.8% of the samples as members (marked as yellow). The precision of OSLO is 95.2%, while the precision of boundary attack is 79.3%.

In Section 6.1, we discussed why OSLO outperforms. We further explore this by measuring the perturbation magnitude added to members versus non-members in both boundary attack and OSLO. The results are presented in Figure 10. We set  $\tau = 0.01$  for OSLO, which resulted in classifying 15.8% of the samples as members. We also adjusted the parameters for the boundary attack to select the same proportion of samples classified as members.

From Figure 10a, it can be observed that using a single threshold to attempt to distinguish members from non-members leads to a significant proportion of non-members among the samples classified as members, regardless of the threshold value selected (i.e., drawing a horizontal line in the figure,



(a) Comparison of different source and validation model combinations

(b) Comparison of different numbers of models for each validation model architecture

# Figure 11: Precision-Recall curve comparing the attack precision and recall for OSLO across various combinations of source and validation models.

with those above the line classified as members). For example, as shown in Figure 10a, 20.7% of the samples classified as members by the boundary attack are actually non-members. Conversely, OSLO conducts a hypothesis test for each sample, enabling it to accurately identify members even if their perturbations are relatively low compared to other samples. In Figure 10b, only 4.8% of the samples classified as members by OSLO are non-members.

### A.3 Effect of combinations of different source and validation models

We tested the effect of using different source model architectures and validation model structures on OSLO when ResNet18 [13] is the target model. Specifically, we considered the following model structures: DenseNet121 ("1") [40], Inception-V3 ("2") [44], VGG13 ("3") [45], ResNeXt50 ("4") [46], ShuffleNet-V2 ("5") [47], and Pre-Activation ResNet ("6") [48]. We selected different combinations from these models as source models or validation models. As shown in Figure 11a, different combinations have no significant impact on the trade-off between precision and recall, although they may affect the maximum achievable precision. For example, beyond a certain point, it becomes impossible to trade recall for additional precision. In such cases, we tested the effect of increasing the number of models (num) trained for each validation model architecture. As depicted in Figure 11b, increasing the number of validation models helps to make the trade-off curve more complete, as OSLO requires adding more perturbations to bypass more validation models. This helps to further reduce recall and increase precision.

#### A.4 Further discussion on threshold $\tau$

### A.4.1 Using $\tau$ as the stopping criterion

In OSLO, the generation of adversarial perturbations stops when the confidence of the correct class on the validation model drops below a specified threshold,  $\tau$ . An intuitive alternative is to stop at the point of label flipping. However, we found that this approach does not guarantee sufficient perturbation to achieve a low FPR. To illustrate this, we compared different stopping criteria, including label flipping, across various thresholds. Table 7 shows the results for ResNet18 on CIFAR-10.

Table 7: Comparison of different stopping criteria on OSLO's performance on CIFAR-10 using ResNet18.

Stopping criterion	TPR	FPR
Threshold $\tau = 0.1$	13.1%	3.0%
Threshold $\tau = 0.01$	7.8%	0.9%
Label flip	61.0%	30.8%

As shown in Table 7, a small threshold  $\tau$  is required to achieve a low FPR, whereas stopping at label flipping leads to a high FPR. The use of threshold  $\tau$  provides better control over the TPR-FPR trade-off, which is crucial for OSLO's effectiveness.

### A.4.2 Choosing $\tau$ in realistic settings

In real-world scenarios, attackers can adapt  $\tau$  based on the desired FPR. In OSLO,  $\tau$  is calibrated by adjusting the success rate of the transfer-based attack on the target model. For instance, to achieve a 5% FPR,  $\tau$  can be set to reach a 95% success rate. This approach may require access to a small set of non-members, which is a common assumption in MIAs [4, 30].

### A.5 Effectiveness of OSLO against models trained with adversarial training

Since OSLO relies on adversarial perturbations, increasing model robustness through adversarial training appears to be a natural defense strategy. To explore this, we evaluated OSLO against target models trained with adversarial training.

First, we tested OSLO's performance when the target models were trained with adversarial training, while the surrogate models were not. The results are presented in Table 8. We observed that adversarial training reduces OSLO's ability to achieve low FPR, but this comes at the cost of decreased model utility and increased training time.

# Table 8: OSLO's performance against target models trained with adversarial training on CIFAR-10.

Model	Threshold $\tau$	Test ACC (%)	Training time (min)		k (%) FPR
ResNet18 (no adversarial training)	0.01 0.001	82.6	23	7.8 5.0	0.9 0.2
ResNet18 (adversarial training, $\epsilon$ =4/255)	0.01 0.001	73.8	85		57.4 52.7

We then evaluated OSLO's performance when both the target model and the surrogate models were trained with adversarial training. The results are shown in Table 9. OSLO remains effective, particularly in maintaining low FPR in this setting. These findings suggest that adversarial training alone may not be an adequate defense against OSLO.

Table 9: Comparison of OSLO's performance when surrogate mode	els are trained with and
without adversarial training.	

Target model training	Surrogate model training	Threshold $\tau$	Attack TPR	Attack FPR
Adversarial training $(\epsilon=4/255)$	No adversarial training	0.001	95.6%	52.7%
Adversarial training $(\epsilon = 4/255)$	Adversarial training $(\epsilon=4/255)$	0.001	15.7%	0.7%

### A.6 Comparison with YOQO

OSLO shares a similar goal with the recent work YOQO [34] in improving query efficiency for label-only MIAs. Below, we discuss the key differences to highlight our contributions.

**Effectiveness at low FPR.** It is widely accepted that MIAs should achieve low FPR to be practical [5, 11, 33]. However, by design, YOQO cannot adjust the TPR-FPR trade-off, making it unable to achieve low FPRs, as noted in their paper [34]. In contrast, OSLO is specifically designed to achieve

high TPRs under low FPRs and significantly outperforms existing methods in this metric. Thus, we are not able to have a fair comparison because YOQO cannot achieve the low FPR that OSLO primarily works on.

**Methodology.** To the best of our knowledge, OSLO is the first to leverage transfer-based adversarial attacks for label-only MIAs. YOQO, on the other hand, shares a similar approach with LiRA [5], relying on shadow models trained on target samples (IN models) and shadow models not trained on the target samples (OUT models). This approach depends on the similarity between the shadow model and target model architectures and is sensitive to architecture differences [34]. In contrast, OSLO is robust to variations in surrogate model architecture, as demonstrated by our experiments.

### **NeurIPS Paper Checklist**

#### 1. Claims

Question: Do the main claims made in the abstract and introduction accurately reflect the paper's contributions and scope?

### Answer: [Yes]

Justification: Our claims are made with a clearly defined scope, and the contributions of the paper are accurately outlined, ensuring alignment with the documented empirical evidence. For example, the performance claims of our method are precisely specified using the evaluation metrics and settings and are supported by our experimental results.

### Guidelines:

- The answer NA means that the abstract and introduction do not include the claims made in the paper.
- The abstract and/or introduction should clearly state the claims made, including the contributions made in the paper and important assumptions and limitations. A No or NA answer to this question will not be perceived well by the reviewers.
- The claims made should match theoretical and experimental results, and reflect how much the results can be expected to generalize to other settings.
- It is fine to include aspirational goals as motivation as long as it is clear that these goals are not attained by the paper.

### 2. Limitations

Question: Does the paper discuss the limitations of the work performed by the authors?

#### Answer: [Yes]

Justification: We describe the necessary conditions for our method in Table 1, and we discuss its limitations and possible solutions in Section 7.

### Guidelines:

- The answer NA means that the paper has no limitation while the answer No means that the paper has limitations, but those are not discussed in the paper.
- The authors are encouraged to create a separate "Limitations" section in their paper.
- The paper should point out any strong assumptions and how robust the results are to violations of these assumptions (e.g., independence assumptions, noiseless settings, model well-specification, asymptotic approximations only holding locally). The authors should reflect on how these assumptions might be violated in practice and what the implications would be.
- The authors should reflect on the scope of the claims made, e.g., if the approach was only tested on a few datasets or with a few runs. In general, empirical results often depend on implicit assumptions, which should be articulated.
- The authors should reflect on the factors that influence the performance of the approach. For example, a facial recognition algorithm may perform poorly when image resolution is low or images are taken in low lighting. Or a speech-to-text system might not be used reliably to provide closed captions for online lectures because it fails to handle technical jargon.

- The authors should discuss the computational efficiency of the proposed algorithms and how they scale with dataset size.
- If applicable, the authors should discuss possible limitations of their approach to address problems of privacy and fairness.
- While the authors might fear that complete honesty about limitations might be used by reviewers as grounds for rejection, a worse outcome might be that reviewers discover limitations that aren't acknowledged in the paper. The authors should use their best judgment and recognize that individual actions in favor of transparency play an important role in developing norms that preserve the integrity of the community. Reviewers will be specifically instructed to not penalize honesty concerning limitations.

### 3. Theory Assumptions and Proofs

Question: For each theoretical result, does the paper provide the full set of assumptions and a complete (and correct) proof?

Answer: [NA]

Justification: Our method does not introduce new theoretical results.

Guidelines:

- The answer NA means that the paper does not include theoretical results.
- All the theorems, formulas, and proofs in the paper should be numbered and cross-referenced.
- All assumptions should be clearly stated or referenced in the statement of any theorems.
- The proofs can either appear in the main paper or the supplemental material, but if they appear in the supplemental material, the authors are encouraged to provide a short proof sketch to provide intuition.
- Inversely, any informal proof provided in the core of the paper should be complemented by formal proofs provided in appendix or supplemental material.
- Theorems and Lemmas that the proof relies upon should be properly referenced.

### 4. Experimental Result Reproducibility

Question: Does the paper fully disclose all the information needed to reproduce the main experimental results of the paper to the extent that it affects the main claims and/or conclusions of the paper (regardless of whether the code and data are provided or not)?

Answer: [Yes]

Justification: The implementation details and the full experimental setup of our method are provided, and we will also release the code for reproducibility.

Guidelines:

- The answer NA means that the paper does not include experiments.
- If the paper includes experiments, a No answer to this question will not be perceived well by the reviewers: Making the paper reproducible is important, regardless of whether the code and data are provided or not.
- If the contribution is a dataset and/or model, the authors should describe the steps taken to make their results reproducible or verifiable.
- Depending on the contribution, reproducibility can be accomplished in various ways. For example, if the contribution is a novel architecture, describing the architecture fully might suffice, or if the contribution is a specific model and empirical evaluation, it may be necessary to either make it possible for others to replicate the model with the same dataset, or provide access to the model. In general. releasing code and data is often one good way to accomplish this, but reproducibility can also be provided via detailed instructions for how to replicate the results, access to a hosted model (e.g., in the case of a large language model), releasing of a model checkpoint, or other means that are appropriate to the research performed.
- While NeurIPS does not require releasing code, the conference does require all submissions to provide some reasonable avenue for reproducibility, which may depend on the nature of the contribution. For example

- (a) If the contribution is primarily a new algorithm, the paper should make it clear how to reproduce that algorithm.
- (b) If the contribution is primarily a new model architecture, the paper should describe the architecture clearly and fully.
- (c) If the contribution is a new model (e.g., a large language model), then there should either be a way to access this model for reproducing the results or a way to reproduce the model (e.g., with an open-source dataset or instructions for how to construct the dataset).
- (d) We recognize that reproducibility may be tricky in some cases, in which case authors are welcome to describe the particular way they provide for reproducibility. In the case of closed-source models, it may be that access to the model is limited in some way (e.g., to registered users), but it should be possible for other researchers to have some path to reproducing or verifying the results.

### 5. Open access to data and code

Question: Does the paper provide open access to the data and code, with sufficient instructions to faithfully reproduce the main experimental results, as described in supplemental material?

### Answer: [Yes]

Justification: We will release the code and provide instructions to reproduce our main results. All datasets used are publicly available.

### Guidelines:

- The answer NA means that paper does not include experiments requiring code.
- Please see the NeurIPS code and data submission guidelines (https://nips.cc/ public/guides/CodeSubmissionPolicy) for more details.
- While we encourage the release of code and data, we understand that this might not be possible, so "No" is an acceptable answer. Papers cannot be rejected simply for not including code, unless this is central to the contribution (e.g., for a new open-source benchmark).
- The instructions should contain the exact command and environment needed to run to reproduce the results. See the NeurIPS code and data submission guidelines (https://nips.cc/public/guides/CodeSubmissionPolicy) for more details.
- The authors should provide instructions on data access and preparation, including how to access the raw data, preprocessed data, intermediate data, and generated data, etc.
- The authors should provide scripts to reproduce all experimental results for the new proposed method and baselines. If only a subset of experiments are reproducible, they should state which ones are omitted from the script and why.
- At submission time, to preserve anonymity, the authors should release anonymized versions (if applicable).
- Providing as much information as possible in supplemental material (appended to the paper) is recommended, but including URLs to data and code is permitted.

### 6. Experimental Setting/Details

Question: Does the paper specify all the training and test details (e.g., data splits, hyperparameters, how they were chosen, type of optimizer, etc.) necessary to understand the results?

#### Answer: [Yes]

Justification: We describe the experimental setup, including the model and data splits in Section 4.1. The full training and implementation details are provided in the appendix A.1.

# Guidelines:

- The answer NA means that the paper does not include experiments.
- The experimental setting should be presented in the core of the paper to a level of detail that is necessary to appreciate the results and make sense of them.
- The full details can be provided either with the code, in appendix, or as supplemental material.

### 7. Experiment Statistical Significance

Question: Does the paper report error bars suitably and correctly defined or other appropriate information about the statistical significance of the experiments?

Answer: [No]

Justification: For the metrics used in our evaluation, error bars are not applicable or necessary. Guidelines:

- The answer NA means that the paper does not include experiments.
- The authors should answer "Yes" if the results are accompanied by error bars, confidence intervals, or statistical significance tests, at least for the experiments that support the main claims of the paper.
- The factors of variability that the error bars are capturing should be clearly stated (for example, train/test split, initialization, random drawing of some parameter, or overall run with given experimental conditions).
- The method for calculating the error bars should be explained (closed form formula, call to a library function, bootstrap, etc.)
- The assumptions made should be given (e.g., Normally distributed errors).
- It should be clear whether the error bar is the standard deviation or the standard error of the mean.
- It is OK to report 1-sigma error bars, but one should state it. The authors should preferably report a 2-sigma error bar than state that they have a 96% CI, if the hypothesis of Normality of errors is not verified.
- For asymmetric distributions, the authors should be careful not to show in tables or figures symmetric error bars that would yield results that are out of range (e.g. negative error rates).
- If error bars are reported in tables or plots, The authors should explain in the text how they were calculated and reference the corresponding figures or tables in the text.

### 8. Experiments Compute Resources

Question: For each experiment, does the paper provide sufficient information on the computer resources (type of compute workers, memory, time of execution) needed to reproduce the experiments?

### Answer: [Yes]

Justification: We provide information on the computer resources needed for reproduction in Appendix A.1.

Guidelines:

- The answer NA means that the paper does not include experiments.
- The paper should indicate the type of compute workers CPU or GPU, internal cluster, or cloud provider, including relevant memory and storage.
- The paper should provide the amount of compute required for each of the individual experimental runs as well as estimate the total compute.
- The paper should disclose whether the full research project required more compute than the experiments reported in the paper (e.g., preliminary or failed experiments that didn't make it into the paper).

### 9. Code Of Ethics

Question: Does the research conducted in the paper conform, in every respect, with the NeurIPS Code of Ethics https://neurips.cc/public/EthicsGuidelines?

### Answer: [Yes]

Justification: Our research adheres to the NeurIPS Code of Ethics, ensuring that all experiments were conducted responsibly and ethically.

### Guidelines:

• The answer NA means that the authors have not reviewed the NeurIPS Code of Ethics.

- If the authors answer No, they should explain the special circumstances that require a deviation from the Code of Ethics.
- The authors should make sure to preserve anonymity (e.g., if there is a special consideration due to laws or regulations in their jurisdiction).

### 10. Broader Impacts

Question: Does the paper discuss both potential positive societal impacts and negative societal impacts of the work performed?

### Answer: [Yes]

Justification: Our work focuses on membership inference attacks, a well-known privacy concern in machine learning. Potential impacts, such as privacy risks, are discussed in the paper, including in the Introduction.

### Guidelines:

- The answer NA means that there is no societal impact of the work performed.
- If the authors answer NA or No, they should explain why their work has no societal impact or why the paper does not address societal impact.
- Examples of negative societal impacts include potential malicious or unintended uses (e.g., disinformation, generating fake profiles, surveillance), fairness considerations (e.g., deployment of technologies that could make decisions that unfairly impact specific groups), privacy considerations, and security considerations.
- The conference expects that many papers will be foundational research and not tied to particular applications, let alone deployments. However, if there is a direct path to any negative applications, the authors should point it out. For example, it is legitimate to point out that an improvement in the quality of generative models could be used to generate deepfakes for disinformation. On the other hand, it is not needed to point out that a generic algorithm for optimizing neural networks could enable people to train models that generate Deepfakes faster.
- The authors should consider possible harms that could arise when the technology is being used as intended and functioning correctly, harms that could arise when the technology is being used as intended but gives incorrect results, and harms following from (intentional or unintentional) misuse of the technology.
- If there are negative societal impacts, the authors could also discuss possible mitigation strategies (e.g., gated release of models, providing defenses in addition to attacks, mechanisms for monitoring misuse, mechanisms to monitor how a system learns from feedback over time, improving the efficiency and accessibility of ML).

### 11. Safeguards

Question: Does the paper describe safeguards that have been put in place for responsible release of data or models that have a high risk for misuse (e.g., pretrained language models, image generators, or scraped datasets)?

Answer: [NA]

Justification: We are not releasing any new datasets or models, therefore no additional safeguards are necessary.

Guidelines:

- The answer NA means that the paper poses no such risks.
- Released models that have a high risk for misuse or dual-use should be released with necessary safeguards to allow for controlled use of the model, for example by requiring that users adhere to usage guidelines or restrictions to access the model or implementing safety filters.
- Datasets that have been scraped from the Internet could pose safety risks. The authors should describe how they avoided releasing unsafe images.
- We recognize that providing effective safeguards is challenging, and many papers do not require this, but we encourage authors to take this into account and make a best faith effort.

### 12. Licenses for existing assets

Question: Are the creators or original owners of assets (e.g., code, data, models), used in the paper, properly credited and are the license and terms of use explicitly mentioned and properly respected?

### Answer: [Yes]

Justification: We use datasets that are publicly available with licenses such as the MIT license. For existing code implementations used, we have cited the original papers in our work.

### Guidelines:

- The answer NA means that the paper does not use existing assets.
- The authors should cite the original paper that produced the code package or dataset.
- The authors should state which version of the asset is used and, if possible, include a URL.
- The name of the license (e.g., CC-BY 4.0) should be included for each asset.
- For scraped data from a particular source (e.g., website), the copyright and terms of service of that source should be provided.
- If assets are released, the license, copyright information, and terms of use in the package should be provided. For popular datasets, paperswithcode.com/datasets has curated licenses for some datasets. Their licensing guide can help determine the license of a dataset.
- For existing datasets that are re-packaged, both the original license and the license of the derived asset (if it has changed) should be provided.
- If this information is not available online, the authors are encouraged to reach out to the asset's creators.

### 13. New Assets

Question: Are new assets introduced in the paper well documented and is the documentation provided alongside the assets?

### Answer: [Yes]

Justification: We will release our code and provide documentation and licensing.

### Guidelines:

- The answer NA means that the paper does not release new assets.
- Researchers should communicate the details of the dataset/code/model as part of their submissions via structured templates. This includes details about training, license, limitations, etc.
- The paper should discuss whether and how consent was obtained from people whose asset is used.
- At submission time, remember to anonymize your assets (if applicable). You can either create an anonymized URL or include an anonymized zip file.

### 14. Crowdsourcing and Research with Human Subjects

Question: For crowdsourcing experiments and research with human subjects, does the paper include the full text of instructions given to participants and screenshots, if applicable, as well as details about compensation (if any)?

### Answer: [NA]

Justification: The paper does not involve crowdsourcing nor research with human subjects. Guidelines:

- The answer NA means that the paper does not involve crowdsourcing nor research with human subjects.
- Including this information in the supplemental material is fine, but if the main contribution of the paper involves human subjects, then as much detail as possible should be included in the main paper.
- According to the NeurIPS Code of Ethics, workers involved in data collection, curation, or other labor should be paid at least the minimum wage in the country of the data collector.

# 15. Institutional Review Board (IRB) Approvals or Equivalent for Research with Human Subjects

Question: Does the paper describe potential risks incurred by study participants, whether such risks were disclosed to the subjects, and whether Institutional Review Board (IRB) approvals (or an equivalent approval/review based on the requirements of your country or institution) were obtained?

Answer: [NA]

Justification: The paper does not involve crowdsourcing nor research with human subjects. Guidelines:

- The answer NA means that the paper does not involve crowdsourcing nor research with human subjects.
- Depending on the country in which research is conducted, IRB approval (or equivalent) may be required for any human subjects research. If you obtained IRB approval, you should clearly state this in the paper.
- We recognize that the procedures for this may vary significantly between institutions and locations, and we expect authors to adhere to the NeurIPS Code of Ethics and the guidelines for their institution.
- For initial submissions, do not include any information that would break anonymity (if applicable), such as the institution conducting the review.