

DEFT: DECODING WITH FLASH TREE-ATTENTION FOR EFFICIENT TREE-STRUCTURED LLM INFERENCE

Anonymous authors

Paper under double-blind review

ABSTRACT

Large language models (LLMs) are increasingly employed for complex tasks that process multiple generation calls in a tree structure with shared prefixes of tokens, including few-shot prompting, multi-step reasoning, speculative decoding, etc. However, existing inference systems for tree-based applications are inefficient due to improper partitioning of queries and KV cache during attention calculation. This leads to two main issues: (1) a lack of memory access (IO) reuse for KV cache of shared prefixes, and (2) poor load balancing. As a result, there is redundant KV cache IO between GPU global memory and shared memory, along with low GPU utilization. To address these challenges, we propose DEFT¹ (Decoding with Flash Tree-Attention), a hardware-efficient attention algorithm with prefix-aware and load-balanced KV cache partitions. DEFT reduces the number of read/write operations of KV cache during attention calculation through *KV-Guided Grouping*, a method that avoids repeatedly loading KV cache of shared prefixes in attention computation. Additionally, we propose *Flattened Tree KV Splitting*, a mechanism that ensures even distribution of the KV cache across partitions with little computation redundancy, enhancing GPU utilization during attention computations. By reducing 73-99% KV cache IO and nearly 100% IO for partial results during attention calculation, DEFT achieves up to 2.52/3.82 \times speedup in the end-to-end/attention latency across three practical tree-based workloads compared to state-of-the-art attention algorithms.

1 INTRODUCTION

Large language models (LLMs) (Achiam et al., 2023; Touvron et al., 2023a;b) are extensively utilized across a range of tasks like chatbot (Roller et al., 2020), code generation (Mark et al., 2021), reasoning (Yao et al., 2023; Besta et al., 2023; Ning et al., 2023), etc. Traditionally, the interactions between LLMs and application users are sequential: the user sends a new prompt after completion result of the previous prompt is received. However, many applications are now designed to process sequences with an internal tree structure, including self-consistency (Wang et al., 2022), few-shot prompting (Mann et al., 2020), multi-step reasoning (Yao et al., 2023; Hao et al., 2023; Xie et al., 2024), and speculative decoding (Miao et al., 2023; Cai et al., 2024), etc, as shown in Figure 1. Usually, these applications produce substantially more tokens than traditional ones, to provide large space for tree search (Graves, 2012; Lu et al., 2022; Liu et al., 2023) or selection, as shown in Table 1. **We need a more efficient decoding algorithm in response to this interaction paradigm change from sequence-based decoding to tree-based decoding.**

When requests have shared prefixes in a tree structure, existing inference systems (Hugging Face; NVIDIA; Kwon et al., 2023) designed for sequence-based decoding introduce redundancy by failing to be prefix-aware at one or more of the following three levels: (1) *computation*—for instance, the redundant recomputation of KV caches for shared prompts across requests in a batch (Hugging Face); (2) *memory storage*—for example, the redundant storage of KV caches for shared prefixes (Hugging Face; Kwon et al., 2023; NVIDIA); (3) *memory access (IO)*—such as repeatedly loading the KV cache of a shared system prompt during attention calculations (Hugging Face; Kwon et al., 2023; NVIDIA). Although some tree-based inference systems (Zheng et al., 2023; Gim et al., 2023; Cai et al., 2024; Miao et al., 2023) address the first two issues, they largely overlook the third and arguably

¹By default, DEFT refs to DEFT-Flatten, which has **Flattened Tree KV Splitting** before loading KV cache for attention calculation.

the most crucial aspect: *memory access*, which is critical in the context of memory-bound LLM inference (Shazeer, 2019; Cai et al., 2024; Kim et al., 2023).

To accelerate the tree-structured LLM inference, an important question is whether we can leverage the shared patterns in multi-cascaded prefixes to design a faster and more memory-efficient attention algorithm. This task is challenging due to two key issues as follows. **C1: How to ensure prefix-awareness in memory access of KV cache?** Current memory-efficient attention algorithms (Dao et al., 2022; 2023; Hong et al., 2023) are optimized for sequence-based decoding, which leads to a lack of prefix-awareness during memory access. As a result, shared prefixes in the KV cache are repeatedly loaded. **C2: How to split the tree-structured KV cache for load balancing and high GPU utilization?** For optimal GPU utilization, the current KV splitting strategy for sequence-based decoding—Flash-Decoding (Dao et al., 2023), which splits sequence KV into chunks—cannot be directly applied to tree-structured KV. Tree-structured KV caches also need to be effectively partitioned: however, if we naively split them by nodes, token lengths across different nodes can vary significantly (e.g., in speculative decoding (Cai et al., 2024), some nodes might only have 1 token while the root node could have thousands), making it difficult to maintain load balance and efficient computation.

To address the above challenges, we propose DEFT-Flatten, a prefix-aware tree attention algorithm with a flattened tree KV splitting strategy, based on two key insights. • First, how queries and KV caches are grouped for attention calculation significantly impacts memory access. Existing approaches use a *Q-Guided Grouping* strategy, where each request/query is grouped with all corresponding KV caches. While this eliminates IO redundancy for queries, the prefix KV cache still gets loaded multiple times. To address C1, we propose *KV-Guided Grouping*: DEFT-Flatten groups the prefix’s KV cache with all shared queries, ensuring the prefix KV cache is only loaded once, significantly reducing redundant loading with negligible IO overhead for reloading queries. The IO overhead for queries (Q) is minimal compared to the KV cache, as the maximum query length typically corresponds to the number of root-to-leaf paths in the tree, making the queries relatively short (e.g., dozens of tokens) compared to the KV cache length in each node (e.g., hundreds or thousands of tokens). • Second, since LLM inference is IO-bound, the attention overhead of each QKV group is primarily influenced by the IO of the KV cache. Therefore, it is crucial to ensure that the KV lengths of different QKV groups are nearly balanced. To address C2, we propose a *Flattened Tree KV Splitting*, which enables balanced partitions by dividing the flattened tree KV into even chunks, using bit causal masks to capture causal relationships between queries and KV cache.

Table 1: **Comparison of efficiency in sequence-based (CoT (Wei et al., 2022)) and tree-based (ToT (Yao et al., 2023)) decoding for a reasoning task.** The task is *sorting 128 numbers* from Besta et al. (2023). The total generated tokens of CoT is only 525 while 38,315 in ToT, resulting in inefficiency in end-to-end latency (second) and IO (TB). IO mainly consists of two parts as follows. (i) *KV cache*: IO-KV; (ii) *Partial results during attention calculation like QK^T and softmax*: IO-PA; Baselines: (i) *Flash-Decoding* (Dao et al., 2023); (ii) *Tree Attention*: tree attention in Medusa (Cai et al., 2024).

	Metrics		
	Latency	IO-KV	IO-PA
Flash-Decoding + CoT	21	0.6	0
Flash-Decoding + ToT	429.65	59.96	0
Tree Attention + ToT	380.87	12.40	3.69
DeFT-Flatten(ours) + ToT	94.61	12.40	0
Speed up over best baseline	4.02×	-	-

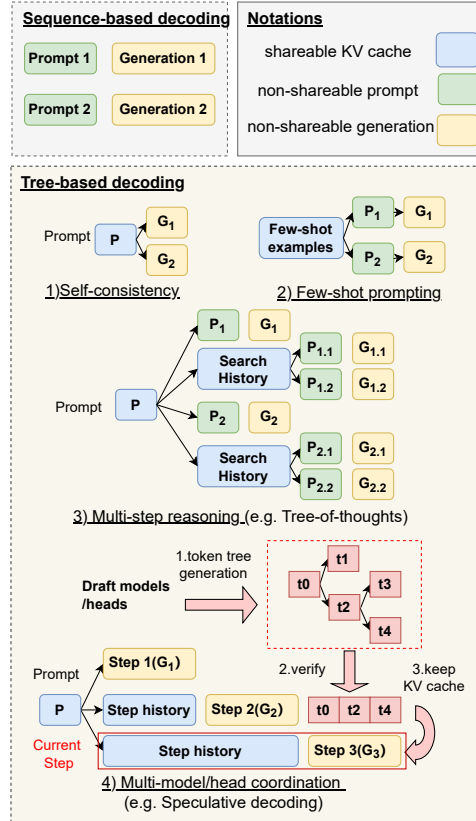


Figure 1: An illustration of Sequence-based decoding and Tree-based decoding.

We summarize our contributions as follows:

- We propose a hardware-efficient tree attention algorithm—DEFT-Flatten, which is IO-aware of shared prefixes’ KV cache and load-balanced in computation.
- We implement DEFT-Flatten on OpenAI Triton (Tillet et al., 2019) to gain precise management over memory access and fuse all attention operations into a single GPU kernel.
- We theoretically justify the superiority of DEFT-Flatten over the existing attention algorithms (Wolf et al., 2019; Dao et al., 2023; Cai et al., 2024; Miao et al., 2023) in terms of IO complexity.
- We empirically verify its effectiveness on few-shot prompting, multi-step reasoning, and speculative-decoding tasks. DEFT-Flatten can achieve a walk-clock time speedup of $1.3\times$ for few-shot prompting, $2.5\times$ for speculative decoding, $1.1\times$ for multi-step reasoning, due to an up to $3.82\times$ faster attention calculation, with the baseline implementations (Dao et al., 2023; Cai et al., 2024; Zheng et al., 2023).
- We compare different tree split strategies—DEFT-Node, DEFT-Node-Chunk, and DEFT-Flatten in ablation studies (see section 4.4), showing the balanced partitioning of QKV groups matters.

2 RELATED WORK

Tree-based Decoding. Tree-based decoding, exemplified by beam search (Graves, 2012), has been pivotal in NLP, handling lexical and logical constraints (Anderson et al., 2017; Post & Vilar, 2018; Hokamp & Liu, 2017), mitigating gender bias (Lu et al., 2021), achieving communicative goals (Holtzman et al., 2018), and improving alignment (Liu et al., 2023). Based on the structure feature of queries and KV cache, we can classify tree-based decoding into two patterns: (i) Tree-structured past KV with parallel queries—usually in multi-step reasoning (Yao et al., 2023; Besta et al., 2023; Ning et al., 2023), using search trees with parallel hypothesis generation and selection based on scoring functions, either score candidates per token (Dathathri et al., 2019; Lu et al., 2021; 2022) or per reasoning step (Welleck et al., 2022; Uesato et al., 2022; Xie et al., 2024). (ii) Past KV in sequence with tree-structured queries—usually in speculative decoding (Cai et al., 2024; Miao et al., 2023). Further details on these two patterns are discussed in Appendix A.2. Although tree-based search algorithms like A* (Lu et al., 2022) and Monte-Carlo Tree Search (Liu et al., 2023) have been applied, the efficiency of tree-based decoding remains largely under-explored.

Memory-efficient Attention Algorithms. Existing memory-efficient attention algorithms target sequence-based decoding. FlashAttention (Dao et al., 2022) improves self-attention computation in LLM training via tiling and kernel fusion, reducing IOs. Flash-Decoding (Dao et al., 2023) extends this, enhancing parallelism by dividing K and V and introducing global reduction to gather partial attention results, enabling efficient decoding for long sequences. Unfortunately, applying these memory-efficient algorithms to the tree-based decoding overlooks redundancy in IO of tree-structured KV cache, which is the focus of DEFT.

Tree Attention. Integrated into LLM inference, tree attention reduces computation, storage, and kernel launching overheads (Miao et al., 2023). Tree-structured token candidates undergo parallel decoding, with SpecInfer (Miao et al., 2023) introducing a topology-aware causal masked tree attention algorithm, dynamically updating a causal mask to capture relationships among tokens. Medusa (Cai et al., 2024) uses a similar mechanism with a static causal mask, while other works (Zhao et al., 2023; Liu et al., 2024) adopt analogous approaches to enhance attention calculation efficiency. However, unlike DEFT, these existing works utilizing tree attention do not take memory access into consideration.

Storage Optimization of Tree-based Decoding. LLM frameworks optimized for tree-based decoding (Kwon et al., 2023; Zheng et al., 2023) focus on memory storage efficiency. vLLM (Kwon et al., 2023) enhances GPU memory utilization, allowing sequences from the same parent to share KV cache storage. SGLang (Zheng et al., 2023) supports dynamic KV cache management during multi-round interactions with LLMs, improving memory efficiency.

Discussion on Concurrent Works. Some concurrent works (Ye et al., 2024; Juravsky et al., 2024; Athiwaratkun et al., 2024) also recognize the importance of IO during LLM inference. However, these works have at least one of these flaws: i) they (Ye et al., 2024; Juravsky et al., 2024; Athiwaratkun et al., 2024) cannot be easily extended to situations where the decoding tree has more than two levels—they target single-context batch sampling scenarios, a special case of general tree-based decoding with a system prompt as prefix and unique suffixes in the first depth; ii) they (Juravsky et al., 2024; Athiwaratkun et al., 2024) do not consider the inefficiency caused by the lengths of different nodes in the decoding tree. See the comparison of DEFT and concurrent works in Appendix A.3.

3 DEFT

In this section, we first introduce the background knowledge of LLM inference, upon which we outline the importance of QKV partitions for attention calculation. We then present the overview of DEFT algorithm and Attention Kernel design, with its system support. Finally, we propose efficient QKV partitioning method for DEFT, which not only reduces memory access of prefixes' KV cache and partial results (e.g., Softmax), but also ensures balanced partitions during attention computation.

3.1 PRELIMINARY

LLM inference and its bottleneck. LLM inference involves two stages: (1) prefill and (2) decoding. During the prefill stage, a prompt is tokenized to initialize LLM. The output of the prefill stage becomes the input for the decoding stage. The decoding stage is auto-regressive, with each output token from the previous step serving as the input token for the next step. Due to the sequential process of auto-regressive decoding, LLM inference is memory-bound (Shazeer, 2019; Kim et al., 2023; Cai et al., 2024), wherein every forward pass requires transferring all model parameters and KV cache from slower but larger High-Bandwidth Memory (HBM) to the faster but much smaller shared memory of the GPU (Jia & Van Sandt, 2021)². Another potential bottleneck is low GPU utilization (Dao et al., 2023), which happens when the parallelism (usually limited by the batch size) is much smaller than the number of streaming multiprocessors (SMs) on the GPU (108 for an A100), where the operation will only utilize a small portion of the GPU.

The execution pattern of attention algorithms on GPUs. We can separate the execution of attention algorithms into two main phases: (1) QKV PREPARATION PHASE: group Query, Key, and Value (QKV) logically to partitions and map QKV groups to different streaming multiprocessors (SMs) of GPUs; (2) ATTENTION CALCULATION PHASE: load QKV partitions to different SMs' shared memory and apply attention algorithms to each group for final attention results.

QKV partitions with segmented attention. In sequence-based decoding, QKV partitioning is crucial when the parallelism (usually limited by the batch size (Dao et al., 2023)) is much smaller than the number of streaming multiprocessors (SMs) on the GPU (108 for an A100), where the operation will only utilize a small portion of the GPU. To enable high GPU utilization, Flash-Decoding (Dao et al., 2023) partitions the queries and KV cache then calculates the attention in parallel.

Details are as follows: (1) QKV PREPARATION PHASE: for each query in the batch, split its sequential KV cache into chunks as different QKV partitions. (2) ATTENTION CALCULATION PHASE: it calculates segmented attention A_0 , A_1 , and A_2 over three segments, respectively, and then gets final attention by online Softmax merging (Dao et al., 2022; 2023) based on segmented attention from different QKV partitions. We elaborate on the procedure below.

- Let's say we have key tensor $K \in \mathbb{R}^{l_{kv} \times d}$, value tensor $V \in \mathbb{R}^{l_{kv} \times d}$, and query tensor $Q \in \mathbb{R}^{l_q \times d}$. Considering the general case K and V are partitioned across the sequence (row) dimension into three parts for parallel calculation, respectively: $K = K_0 \parallel K_1 \parallel K_2$, and $V = V_0 \parallel V_1 \parallel V_2$, with " \parallel " denoting concatenation along the row axis.
- We calculate the attention A_0 , A_1 , and A_2 over KV chunks in different streaming-multiprocessors (SMs) of GPU, where $A_0 = \langle Q, K_0, V_0 \rangle$, $A_1 = \langle Q, K_1, V_1 \rangle$, $A_2 = \langle Q, K_2, V_2 \rangle$, and $\langle q, k, v \rangle = \text{Softmax}(qk^\top/\sqrt{d})v$.
- We calculate LogSumExp (LSE) as a weight of merging A_0 , A_1 , and A_2 . We define $\text{LSE}(q, k) = \log(\sum(\exp(qk^\top/\sqrt{d})))$.
- We have $\langle Q, K, V \rangle = \text{SegAttn}(A_0, A_1, A_2)$, which means segmented attention with Online Softmax (Dao et al., 2022):

$$\text{SegAttn}(A_0, A_1, A_2) = \frac{A_0 e^{\text{LSE}(Q, K_0)} + A_1 e^{\text{LSE}(Q, K_1)} + A_2 e^{\text{LSE}(Q, K_2)}}{e^{\text{LSE}(Q, K_0)} + e^{\text{LSE}(Q, K_1)} + e^{\text{LSE}(Q, K_2)}}, \text{ where } e := \exp. \quad (1)$$

3.2 OVERVIEW OF DEFT

The importance of QKV partitions. For tree-based decoding, logically partitioning QKV is necessary for attention calculation with high parallelism. The branch number of tree-structured generation requests may be insufficient to fully utilize the GPU when the number of tokens in the tree-structured KV cache is large, due to memory capacity limitations. For example, a request for

²A100's HBM has 1.5-2TB/s bandwidth and 40-80GB; its shared memory has 19TB/s bandwidth and 20MB.

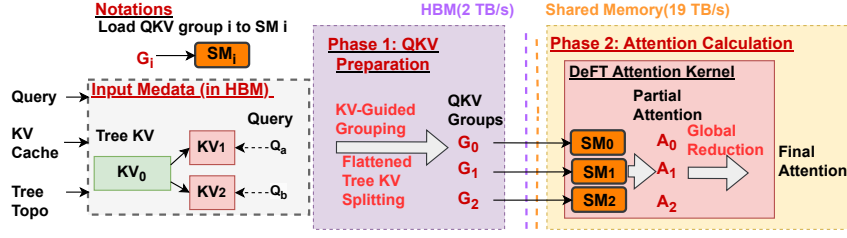


Figure 2: **Overview of DEFT.** *Input Metadata* is prepared in the system elaborated in Appendix A.1. In *QKV Preparation Phase* (see Section 3.3), the QKV will be grouped logically to partitions with IO-awareness of shared prefixes’ KV cache and load-balancing. These partitions will guide the loading of QKV on the *Attention Calculation Phase* (see Appendix A.4), where the attention calculation will be executed.

the reasoning task of sorting 128 numbers (Besta et al., 2023), involves around 40K tokens in a Llama2-7B model, whose KV cache occupies 20GB, which means an 80GB A100 can only process at most 4 requests with such token numbers.

Motivation of DEFT. DEFT aims to address two potential bottlenecks (i.e., IO and GPU utilization) of LLM inference when dealing with tree-structured KV sequences. Let’s say we have a simple tree with two cascades, as shown in the left part of Figure 2: for two queries Q_a and Q_b , the corresponding keys satisfy $K_a = K_0 \parallel K_1$ and $K_b = K_0 \parallel K_2$, respectively, and values obey the same rule. DEFT is designed to: (1) minimize IO by eliminating redundant memory access of the shared prefix’s KV cache (K_0 and V_0) for Q_a and Q_b ; (2) ensure balanced workloads for high GPU utilization, so that the overhead of computing each segmented attention A_i remains nearly identical. Since the global reduction in equation 1 requires all partial attention, if the overhead for computing A_i is significantly larger than A_j , the SM responsible for calculating A_j will experience prolonged idleness.

Technique overview of DEFT. DEFT aims to be a hardware-efficient attention algorithm by reducing memory access and ensuring load-balancing for tree-based decoding. See details in Figure 2:

- ① In the QKV PREPARATION PHASE, for prefix-aware and load-balanced QKV partitions, we introduce a *KV-Guided Grouping* strategy to reuse the KV cache IO of the shared prefixes, and a *Flattened Tree KV Splitting* for high GPU-utilization due to balanced and parallel attention calculation. See details in Section 3.3.
- ② During the ATTENTION CALCULATION PHASE, we design the DEFT ATTENTION KERNEL³ to load QKV splits in a memory efficient way, which is logically grouped by the QKV PREPARATION PHASE, then to perform the attention calculation. Key techniques are as follows, with details deferred in Appendix A.4: 1) Common *Kernel Fusion* and *Tiling* strategies avoid significant IO operations for partial results (i.e., QK^T and Softmax), which Tree Attention-Medusa (Cai et al., 2024) lacks. 2) *Tree-Topology-Aware Global Reduction*, which extends the global reduction mechanism from Flash-Decoding (Dao et al., 2023). This approach efficiently computes the final attention for each query by aggregating partial attention results from QKV groups while considering the tree structure.

System frameworks of DEFT. Apart from efficient DEFT ATTENTION KERNEL, our system for DEFT has other two advantages: 1) efficient memory management of the KV cache in a tree structure, and 2) flexible control of the tree decoding process with arbitrary user-defined functions to decide when and how to branch/prune. The details of key components and their coordinations in the system refer to Appendix A.1.

3.3 PREFIX-AWARE AND BALANCED TREE-STRUCTURED KV CACHE PARTITIONS

This section delves into the details of the QKV PREPARATION PHASE, which is a key design aspect of DEFT. The discussion of the ATTENTION CALCULATION PHASE is deferred to Appendix A.4.

Let’s begin with a decoding example using the tree-structured KV cache shown in Figure 2. If we group the entire tree-structured KV cache and queries into G_0 without any partitions, we can refer to the Vanilla Tree Attention method illustrated in the part (a) of Figure 3. This method calculates attention for all queries simultaneously in a single Streaming Multiprocessor (SM), with the aid of a dense causal mask (DCM).

³GPUs utilize a vast array of threads to execute operations known as *kernels*

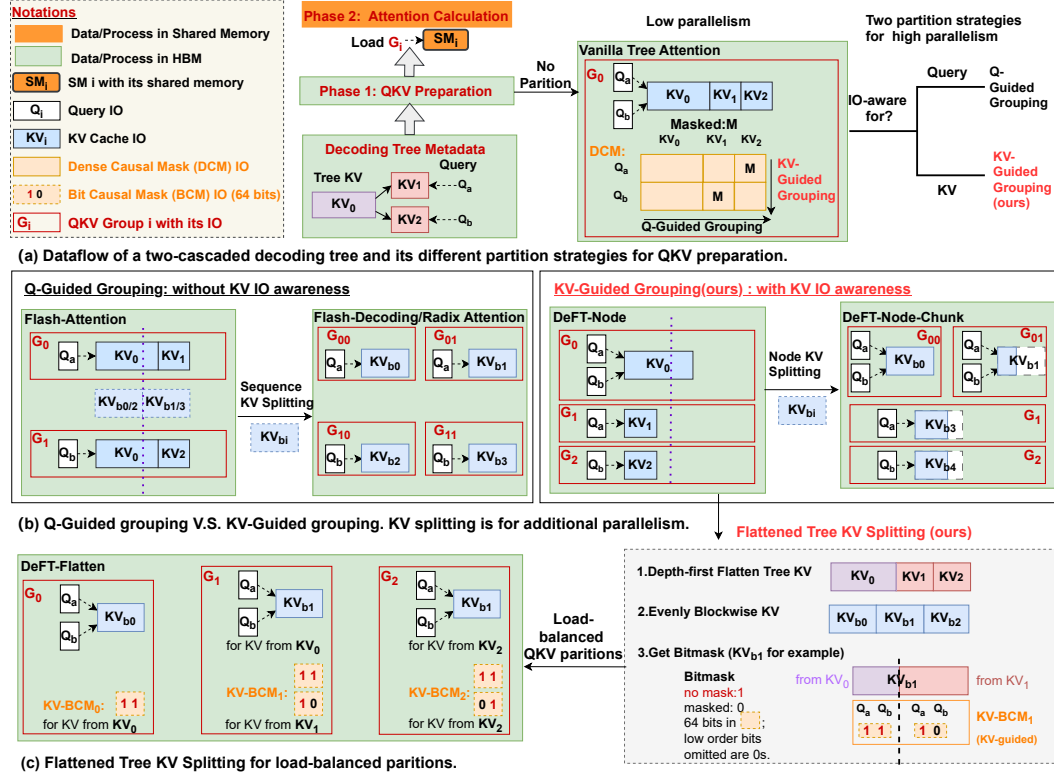


Figure 3: **Comparison of QKV partitioning strategies during the QKV Preparation Phase between DEFT-Node/Node-Chunk/Flatten and different attention algorithm baselines.** Note that the partitioning is logically designed without incurring any data movement costs for QKV. The amount of IO between the GPU HBM and shared memory required by each group is highlighted in red rectangles. Part (a) illustrates the dataflow of a two-cascaded decoding tree example and three categories of QKV partitioning strategies: no partition (Vanilla Tree Attention), Q-Guided Grouping and KV-Guided Grouping. The partitioning strategy will guide the loading of QKV during the subsequent Attention calculation phase, where each QKV group G_i will be loaded into SM_i on the GPU. Part (b) shows the comparison of Q-Guided Grouping and KV-Guided Grouping, where the latter can be IO-aware of prefix KV cache KV_0 and only load it once. DEFT-Node-Chunk is a weak load-balancing improvement of DEFT-Node by splitting large nodes (e.g., KV_0) to chunks. Part (c) illustrates the details (discussed in Remark 3.1) of Flattened Tree KV Splitting in DEFT-Flatten for load-balanced partitions, including Depth-first Flatten strategy, Evenly block-wise strategy, and Bit mask. For a summary of baselines and DEFT, see Table 2. See analysis of tree-attention baselines (Cai et al., 2024; Miao et al., 2023) in Remark 3.2.

However, this approach is inefficient due to low GPU utilization, as discussed in Section 3.2. To address this inefficiency, effective partitioning of QKV is essential. This process involves two key considerations: (1) prefix awareness to minimize memory access to the KV cache and (2) load balancing to ensure even distribution of workloads across GPUs.

Q-Guided vs. KV-Guided Grouping. Most existing memory-efficient attention algorithms (Dao et al., 2022; 2023; Zheng et al., 2023) adopt *Q-Guided Grouping* for QKV partitioning, where each query serves as the indicator for partitioning, grouping with its corresponding KV cache. However, this method is not prefix-aware, e.g., in Flash-Attention (as shown in Figure 3) KV_0 is loaded twice, namely once for Q_a and again for Q_b .

We resort to alternative *KV-Guided Grouping* approach: by grouping each node’s KV cache with all the queries that share it, the partitioning can be made prefix-aware, therefore reducing memory access to the KV cache. For example, DEFT-Node (shown in Figure 3) only loads the prefix KV cache KV_0 once for attention computation. The additional IO cost for queries is negligible since each query only contains a single token, while the KV cache may contain thousands of tokens.

Tree KV Splitting and Load-Balancing. Thanks to *KV-Guided Grouping*, DEFT-Node is prefix-aware for KV cache IO. However, it introduces a potential bottleneck: unbalanced workloads across different SMs. For example, as seen in DEFT-Node of Figure 3, KV_0 might contain 1,000 tokens,

Table 2: **Comparison of QKV partitioning strategies for baselines (most of which are shown in Figure 3) and DEFT.** For IO redundancy, significant issues are highlighted in red, while negligible ones are in blue. “Q” refers to queries, and “KV” refers to the KV cache. “DCM” stands for Dense Causal Mask (a matrix), and “BCM” refers to Bit Causal Mask (a set of 64-bit integers). “PA” represents partial results during attention calculations, including QK^T , Softmax, etc. More * symbols indicate better-balanced workloads for QKV partitions. Details on IO complexity can be found in Appendix A.5.

Attention Algorithm	Grouping Indicator	KV Split Granularity	IO Redundancy	Load-balancing Level
Flash-Attention (Dao et al., 2022)	Q-guided	-	KV	*
Flash-Decoding (Dao et al., 2023)	Q-guided	by block	KV	***
Radix Attention (Zheng et al., 2023)	Q-guided	by block	KV	***
Tree Attention-S (Miao et al., 2023)	Q-guided	by block	KV and BCM	***
Tree Attention-M (Cai et al., 2024)	entire tree	by GEMM in PyTorch	DCM and PA	***
Vanilla Tree Attention	entire tree	no split	DCM and PA	*
DEFT-Node	KV-guided	by tree node	Q	*
DEFT-Node-Chunk	KV-guided	by tree node, then by block	Q	**
DEFT-Flatten	KV-guided	by block	Q and BCM	***

while KV_1 only contains 2 tokens. If G_0 and G_1 are assigned to SM_0 and SM_1 respectively, SM_1 completes computation much earlier and remains idle, leading to low SM utilization⁴.

To address this, we need to balance the QKV partitions more evenly. A straightforward approach is to chunk K_0 , K_1 , and K_2 at the physical level, while maintaining node-wise partitioning at the logical level, as shown in DEFT-Node-Chunk from Figure 3. However, this load-balancing strategy is weak: it only breaks large nodes (e.g., prompts with around 1k tokens) into smaller KV chunks, and it does not handle cases with many small nodes (e.g., speculative decoding), which could slow down inference due to more rounds of GPU execution for additional QKV groups.

As KV cache loading is the primary bottleneck for attention computation (Cai et al., 2024; Tang et al., 2024), it is important to achieve an even token length in each KV cache partition. Therefore, we propose DEFT-Flatten, elaborated in Remark 3.1.

Remark 3.1 (Techniques of Flattened Tree KV Splitting). *As shown in the part (c) of Figure 3, there are three key components:*

- **Depth-first Flatten strategy.** *This approach minimizes redundant query IO and computation by leveraging the hierarchical relationship between parent and child KV nodes—for instance, queries for parent KV_0 (e.g., Q_a and Q_b) include those for child KV_1 (e.g., Q_a). Depth-first flattening instead of breadth-first, maximizes query overlap across KV cache from different nodes but allocated to the same chunk, reducing redundant computations like masked portions in QK^T .*
- **Evenly block-wise strategy.** *It is the core of the splitting, where it ensures equal lengths of KV in each QKV group for balanced workloads of streaming multiprocessors (SMs) in GPUs.*
- **Bit mask** (Miao et al., 2023). *It is a set of 64-bit integers used to record causal information of tokens in the tree. Therefore, its IO overhead (e.g., two 64-bit integers in $KV-BCM_1$ on part (c) of Figure 3) is negligible compared to the dense causal mask (Cai et al., 2024).*

Remark 3.2 (Discussion on Tree Attention Algorithms). *Existing attention algorithms are designed for speculative decoding, where attention is calculated for the entire tree-structured queries. However, these methods are not memory-efficient. For partition details, see Figure 11 in Appendix A.5.*

- **Tree Attention-Medusa** (Cai et al., 2024). *Based on Vanilla Tree Attention (shown on the left in Figure 3), this method uses PyTorch’s General Matrix Multiply (GEMM) to partition Q and KV tensors. It is memory-inefficient for two reasons: (1) it does not utilize Flash-Attention to reduce memory access during the computation of intermediate results (e.g., Softmax); (2) it introduces a dense causal mask, whose memory access is significant.*
- **Tree Attention-SpecInfer** (Miao et al., 2023). *This algorithm employs Q-Guided Grouping based on Vanilla Tree Attention and partitions the KV sequence through Flash-Decoding. It is memory-inefficient in redundantly loading the entire tree-structured KV cache for each query.*

IO complexity analysis. We show DEFT-Flatten is better than existing attention algorithms in IO complexity, including Flash-Decoding (Dao et al., 2023), Tree Attention-Medusa (Cai et al., 2024), and Tree Attention-SpecInfer (Miao et al., 2023). See Appendix A.5.

⁴Considering a microbenchmark that DEFT-Node with 64 queries shares a prompt of 4k tokens, the SM utilization is below 5% for 82.35% time of attention computation, as shown in Table 14.

Table 3: **Comparison of baselines and DEFT.** Attention kernels of baselines are implemented to fit its memory management. Therefore, for a fair comparison with baselines, we implement DEFT-Node and DEFT-Flatten that fit both paged (Kwon et al., 2023)/unpaged memory management.

Method	Flash-Decoding	Tree Attention-Medusa	Radix Attention(Zheng et al., 2023)	DEFT
Memory Implementation	unpaged Triton	unpaged PyTorch	paged Triton	unpaged/paged Triton

Table 4: **Workloads generation.** ToT-BFS stands for Tree-of-Thoughts (Yao et al., 2023) using breadth-first search. APPS (Hendrycks et al., 2021) is a competitive programming problem dataset. Medusa (Cai et al., 2024) is a speculative decoding framework. “GoT” stands for Graph-of-Thoughts (Besta et al., 2023), which contains iteration records using GPT-3.5 for complex reasoning tasks within ToT-BFS. See more details in Table 13.

Task	Prompt Dataset	Decoding Tree Source	Decoding Tree Collection Method	Stopping Criteria
Few-shot prompting	APPS	-	-	400 iterations
Multi-step reasoning	4 tasks in GoT	ToT-BFS	Reconstruct from interaction records with GPT 3.5 in GoT	End of task
Speculative decoding	APPS	Medusa	Record token tree shape and accepted token length per step ~ 1000 steps(max length=6000)	

Implementation details. We implement the DEFT attention kernel by OpenAI Triton (Tillet et al., 2019), which enables us to control memory access from global memory to shared memory and attention calculations in a thread block granularity. DEFT-Node and DEFT-Flatten algorithms with two phases in a Python style can be found in Appendix A.8 and Appendix A.9, respectively.

4 EXPERIMENTS

In this section, to demonstrate the effectiveness of DEFT under different tree topologies, we comprehensively conduct experiments on three types of tree-based decoding tasks, including: (1) few-shot prompting (Mann et al., 2020): a typical case study of tree-structured interactions with two levels—a prefix and several suffixes; (2) multi-step reasoning (Yao et al., 2023; Xie et al., 2024; Hao et al., 2023): tasks characterized by tree-structured past KV with parallel queries; (3) speculative decoding (Cai et al., 2024; Miao et al., 2023): tasks involving past KV in sequence with tree-structured queries.

4.1 EXPERIMENTAL SETUP

Baselines. We evaluate the performance of DEFT in NVIDIA A100 (80GB) in Llama3-8B model (Touvron et al., 2023b) with the SOTA attention algorithms in sequence-based and tree-based decoding, as shown in Table 3. Note that we did not include the tree attention operator of SpecInfer (Miao et al., 2023) to our baselines as its kernel only supports at most 64 tokens in the token tree (the decoding tree except for the past sequence KV part), which is unsuitable for tree-based decoding with tree-structured KV (c.f. details in Appendix A.2).

Workloads generation. To ensure fairness for workloads of different baselines, we reconstruct decoding trees from real multi-step reasoning and speculative decoding tasks, as shown in Table 4. For multi-step reasoning, we include these four tasks from Besta et al. (2023): (1) Sorting 128 numbers (*Sorting* in short), (2) Document merging (*Document* in short), (3) Keyword counting (*Keyword* in short), and (4) Set intersection (*Set* in short). The tree decoding process would be forced to branch and prune the tree in certain iterations to get the same shape of the decoding tree as the original decoding tree sources. See workload generation details and analysis in Appendix A.6.

4.2 ANALYSIS OF MEMORY MANAGEMENT AND BOTTLENECK

As shown in Table 3, the kernel implementations of different attention algorithms adapt to different memory management. To fairly compare their performance of wall-clock time speedup, we need to analyze the influence of memory management and the bottleneck of the system.

A trade-off between memory storage and memory operation. In tree-based decoding, storing the KV cache for each branch is simple but lacks shared storage for the prefix’s KV cache. Given the limited GPU memory, not accounting for the tree structure in KV sharing reduces the number of tokens the tree can handle. Although storing KV caches by each tree node significantly improves storage efficiency, most attention kernels are designed for sequence-based decoding (Dao et al., 2022; Hong et al., 2023; Dao et al., 2023). To use these kernels, KV caches from different nodes must be concatenated into a single tensor, leading to substantial data movement costs (Kwon et al., 2023).

Table 5: **Comparison of DEFT-Flatten and baselines in average end-to-end latency (in seconds) for tree-based decoding.** Here, b represents the tree width, and t denotes the token tree size (i.e., the number of tree-structured queries). The fastest method is in **bold**, and the second fastest is underlined. *Speedup over the best wall-clock time* refers to the speedup of DEFT-Flatten compared to the best baseline (*Radix Attention*) in terms of end-to-end latency. \star denotes out-of-memory (OOM) errors for the A100 80GB GPU. *Speedup Upper-bound (no attention)* refers to the maximum speedup we could achieve for the best wall-clock latency baseline (*Radix Attention*) if we exclude the attention computation. *Attention Speedup over the best wall-clock* indicates the attention speedup of DEFT-Flatten over the best wall-clock latency baseline (*Radix Attention*). For more details on attention speedup, see Table 16.

Memory	Method	Few-shot Prompting			Multi-Step Reasoning				Speculative Decoding			
		b=20	b=30	b=50	Sorting	Document	Keyword	Set	t=32	t=64	t=128	t=256
Unpaged	Flash-Decoding	78.96	131.19	191.09	429.65	241.20	32.75	51.76	574.50	1128.45	\star	\star
	Tree Attention-Medusa	52.58	103.90	144.07	380.87	236.86	33.52	50.10	263.40	483.35	924.97	1881.51
Paged	<i>Radix Attention</i>	<u>12.37</u>	<u>14.08</u>	<u>16.54</u>	<u>104.79</u>	<u>69.61</u>	<u>11.25</u>	<u>17.03</u>	<u>64.57</u>	<u>86.12</u>	<u>145.88</u>	<u>263.76</u>
	DEFT-Flatten	9.98	10.99	12.48	94.67	66.95	10.90	16.10	44.94	50.48	65.44	104.65
<i>Attention Speedup over the best wall-clock</i>		1.73 \times	1.63 \times	1.70 \times	1.39 \times	1.15 \times	1.21 \times	1.34 \times	2.57 \times	3.00 \times	3.64 \times	3.82 \times
<i>Speedup over the best wall-clock</i>		1.24 \times	1.28 \times	1.33 \times	1.10 \times	1.03 \times	1.03 \times	1.05 \times	1.43 \times	1.70 \times	2.22 \times	2.52 \times
<i>Upper-bound(no attention)</i>		1.71 \times	2.08 \times	2.51 \times	1.96 \times	1.82 \times	1.70 \times	1.76 \times	2.01 \times	2.72 \times	3.99 \times	5.12 \times

The benefits of paged memory for tree-based decoding. For efficient KV cache memory management, paged memory (Kwon et al., 2023; Zheng et al., 2023) is the current mainstream technology. These KV cache tensors are stored in a non-contiguous, paged layout to provide token-level reuse. Besides higher storage efficiency, we note an additional benefit of paged memory management for tree-based decoding: non-contiguous storage in a memory pool is addressed by pointers, ensuring no need to materialize the tree-structured KV into a single tensor before executing the attention kernel. Instead, we only need to record the memory pool addresses of each token’s KV cache.

Bottlenecks and trade-offs. We provide support for DEFT and baselines with KV cache in memory management (unpaged or paged) according to their designs. We visualize the latency breakdown for (1) KV cache management, (2) attention, and (3) other operations (including MLP calculation) in Figure 4. We observe that with unpaged KV cache management in tree-based decoding, the bottleneck (69.1-83.4%) is the data movement required to materialize the KV cache. However, when we use paged memory management, attention becomes the new bottleneck (51.1-58.3%), especially when the token tree is large.

4.3 END-TO-END BEHAVIORS: LATENCY AND IOS.

We evaluate DEFT’s performance on various tree-based decoding tasks by measuring end-to-end latency (Table 5). See attention latency (Table 16), IO (Table 17), and inference accuracy (Table 15) in Appendix A.7. This assessment demonstrates DEFT’s optimization of tree attention and its acceleration of wall-clock time.

For few-shot prompting tasks, we used a prompt with 4k tokens and performed 400 decoding iterations, achieving a $1.33\times$ end-to-end speedup thanks to $1.70\times$ faster attention calculation and an approximately 90% reduction in IO.

For speculative decoding tasks, DEFT-Flatten achieved up to a $2.52\times$ wall-clock time speedup due to up to a $3.82\times$ attention speedup, as the entire token tree (all queries) can share IO of the long prefix.

For multi-step reasoning tasks. While DEFT-Flatten improves attention speed by up to $1.36\times$, the end-to-end acceleration is less pronounced due to two reasons: (1) The tree width is relatively small (only 10), limiting the benefits of KV cache reuse. In our few-shot prompting experiments, increasing tree width (from 10 to 50) resulted in significant end-to-end speedups (ranging from $1.2\times$ to $1.5\times$) over 100 iterations, as shown in Appendix A.7. (2) The total number of tokens in the tree is too low, causing attention to make up only about 30% of the total end-to-end latency (compared to 50-80% in speculative decoding). A longer prompt length increases attention computation overhead, leading to greater speedup, as shown in Table 7.

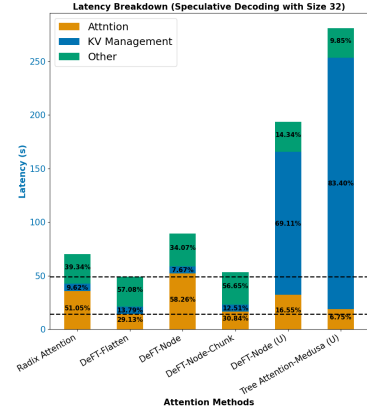


Figure 4: **Latency breakdown for speculative decoding with a token tree of 32 queries, whose tree topology is from Medusa (Cai et al., 2024).** *U* means unpaged memory management.

Table 6: [Different KV Splitting Strategies] Comparison of DEFT-Node, DEFT-Node-Chunk and DEFT-Flatten in average attention latency (second) with NVIDIA A100 (80GB) for Llama3-8B model(GQA). This table is supplementary to Table 16. The fastest method is in **bold**, and the second fastest is underlined. Radix Attention is the best baseline in end-to-end latency. See details of more baselines in Table 16.

Memory	Method	Few-shot Prompting			Multi-Step Reasoning				Speculative Decoding			
		b=20	b=30	b=50	Sorting	Document	Keyword	Set	t=32	t=64	t=128	t=256
Paged	Radix Attention	5.99	7.30	9.96	39.37	24.69	3.11	5.13	32.60	54.57	109.39	212.29
	DEFT-Node	10.59	10.62	10.85	42.96	33.29	6.16	9.58	50.82	52.51	53.06	61.82
	DEFT-Node-Chunk	8.52	9.69	13.45	49.63	36.37	4.77	7.40	<u>22.45</u>	<u>46.40</u>	77.72	143.65
	DEFT-Flatten	3.47	4.07	5.87	28.41	21.45	2.57	3.83	12.68	18.18	29.97	55.58

Table 7: [Different Prompt Lengths] Comparison of DEFT-Flatten and Radix Attention in the efficiency of multi-step reasoning task *sorting*. The original prompt length is approximately 1K tokens, and we pad it to lengths of 5K, 8K, or 10K tokens.

Speedup	Prompt length L			
	L=1k	L=5k	L=8k	L=10k
Attention	1.39×	1.71×	1.97×	1.84×
End-to-end	1.09×	1.37×	1.53×	1.67×

Table 8: [Different Model Sizes] Comparison of wall-clock time speedup and Attention/FFN latency ratio (in short as **A/F-LR**) between DEFT and Radix Attention for Codellama-34B and Codellama-7B models. Radix Attention is the best baseline in end-to-end latency. b represents the tree width, and t denotes the token tree size. For multi-step reasoning, we test the task *sorting* whose prompt length is about 1k tokens.

Metric	Model Size	Few-shot Prompting	Multi-step Reasoning	Speculative Decoding
		b=30	Sorting	t=64
Wall Clock Time	7B	1.34×	1.09×	1.85×
Speedup	34B	1.23×	1.03×	1.78×
Radix Attention's	7B	1.27	1.12	2.12
A/F-LR	34B	0.80	0.48	1.66
DEFT-Flatten's	7B	0.68	0.89	0.69
A/F-LR	34B	0.45	0.42	0.49

4.4 ABLATION STUDY

We evaluate the influence of different KV splitting strategies, model sizes, and prompt lengths in this subsection. See more ablations in Appendix A.6, including the influence of different GPUs (Table 19), chunk sizes during KV splitting (Figure 15), and model architectures (Table 20 and Table 21).

The impact of KV splitting strategy in DEFT. We compared three KV splitting strategies with the baseline Radix Attention, as shown in Table 6. DEFT-Flatten consistently outperforms the others across all tree-structured settings. DEFT-Node-Chunk generally performs better than DEFT-Node because it splits large nodes into smaller chunks for more balanced computations, especially when $b \leq 30$ and $t \leq 64$, as well as in reasoning tasks like Keyword and Set. However, it struggles with many small nodes (e.g., prompts with around 1k tokens), leading to slower inference due to more GPU execution rounds required for additional QKV groups (see $t = 256$ for DEFT-Node-Chunk).

The influence of prompt length. See Table 7. With a longer prompt, DEFT-Flatten shows a more pronounced speedup in the same model, since the attention overhead is proportional to the token count in the decoding tree, while the FFN overhead remains nearly constant for the same model.

The influence of model size. See Table 8. With the larger model, Codellama-34B, DEFT-Flatten achieves slightly reduced but significant (up to 1.78×) end-to-end speedup. The performance reduction is attributed to a lower A/F-LR, as the FFN overhead is greater due to larger hidden dimensions.

5 CONCLUSION

We propose DEFT-Flatten, a hardware-efficient attention algorithm optimized for tree-structured LLM inference. It effectively addresses memory access and GPU utilization bottlenecks by reusing shared prefixes' KV cache and evenly distributing workload across partitions. DEFT-Flatten's key strengths lie in its prefix-sharing awareness and load balancing, making it versatile for various tree-structured tasks. It also scales well with larger search spaces and multiple branches. Our results show that DEFT-Flatten achieves up to 2.5x/3.82x speedup in end-to-end and attention latency, outperforming baselines in tasks such as few-shot prompting, multi-step reasoning, and speculative decoding. Our ablation studies highlight that: (1) balanced partitioning is critical, (2) DEFT-Flatten delivers significant speedups across various LLM models and GPU architectures, and (3) DEFT-Flatten provides even greater speedups with larger token sizes (e.g., longer prompts) and more branches in tree-structured requests.

REFERENCES

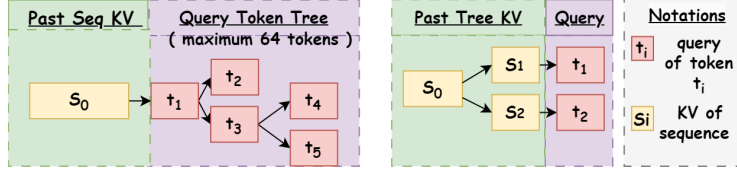
- Josh Achiam, Steven Adler, Sandhini Agarwal, Lama Ahmad, Ilge Akkaya, Florencia Leoni Aleman, Diogo Almeida, Janko Altenschmidt, Sam Altman, Shyamal Anadkat, et al. Gpt-4 technical report. *arXiv preprint arXiv:2303.08774*, 2023.
- Peter Anderson, Basura Fernando, Mark Johnson, and Stephen Gould. Guided open vocabulary image captioning with constrained beam search. In Martha Palmer, Rebecca Hwa, and Sebastian Riedel (eds.), *Proceedings of the 2017 Conference on Empirical Methods in Natural Language Processing*, pp. 936–945, Copenhagen, Denmark, September 2017. Association for Computational Linguistics. doi: 10.18653/v1/D17-1098. URL <https://aclanthology.org/D17-1098>.
- Ben Athiwaratkun, Sujan Kumar Gonugondla, Sanjay Krishna Gouda, Haifeng Qian, Hantian Ding, Qing Sun, Jun Wang, Jiacheng Guo, Liangfu Chen, Parminder Bhatia, et al. Bifurcated attention for single-context large-batch sampling. *arXiv preprint arXiv:2403.08845*, 2024.
- Maciej Besta, Nils Blach, Ales Kubicek, Robert Gerstenberger, Lukas Gianinazzi, Joanna Gajda, Tomasz Lehmann, Michal Podstawski, Hubert Niewiadomski, Piotr Nyczyk, et al. Graph of thoughts: Solving elaborate problems with large language models. *arXiv preprint arXiv:2308.09687*, 2023.
- Tianle Cai, Yuhong Li, Zhengyang Geng, Hongwu Peng, Jason D Lee, Deming Chen, and Tri Dao. Medusa: Simple llm inference acceleration framework with multiple decoding heads. *arXiv preprint arXiv:2401.10774*, 2024.
- Tri Dao, Dan Fu, Stefano Ermon, Atri Rudra, and Christopher Ré. Flashattention: Fast and memory-efficient exact attention with io-awareness. *Advances in Neural Information Processing Systems*, 35:16344–16359, 2022.
- Tri Dao, Daniel Haziza, Francisco Massa, and Grigory Sizov. Flash-decoding for long-context inference, 2023. URL <https://pytorch.org/blog/flash-decoding/>. PyTorch Blog.
- Sumanth Dathathri, Andrea Madotto, Janice Lan, Jane Hung, Eric Frank, Piero Molino, Jason Yosinski, and Rosanne Liu. Plug and play language models: A simple approach to controlled text generation. In *International Conference on Learning Representations*, 2019.
- In Gim, Guojun Chen, Seung-seob Lee, Nikhil Sarda, Anurag Khandelwal, and Lin Zhong. Prompt cache: Modular attention reuse for low-latency inference. *arXiv preprint arXiv:2311.04934*, 2023.
- Alex Graves. Sequence transduction with recurrent neural networks. *arXiv preprint arXiv:1211.3711*, 2012.
- Shibo Hao, Yi Gu, Haodi Ma, Joshua Jiahua Hong, Zhen Wang, Daisy Zhe Wang, and Zhiting Hu. Reasoning with language model is planning with world model. *arXiv preprint arXiv:2305.14992*, 2023.
- Dan Hendrycks, Steven Basart, Saurav Kadavath, Mantas Mazeika, Akul Arora, Ethan Guo, Collin Burns, Samir Puranik, Horace He, Dawn Song, et al. Measuring coding challenge competence with apps. *arXiv preprint arXiv:2105.09938*, 2021.
- Chris Hokamp and Qun Liu. Lexically constrained decoding for sequence generation using grid beam search. In Regina Barzilay and Min-Yen Kan (eds.), *Proceedings of the 55th Annual Meeting of the Association for Computational Linguistics (Volume 1: Long Papers)*, pp. 1535–1546, Vancouver, Canada, July 2017. Association for Computational Linguistics. doi: 10.18653/v1/P17-1141. URL <https://aclanthology.org/P17-1141>.
- Ari Holtzman, Jan Buys, Maxwell Forbes, Antoine Bosselut, David Golub, and Yejin Choi. Learning to write with cooperative discriminators. In *Proceedings of the 56th Annual Meeting of the Association for Computational Linguistics (Volume 1: Long Papers)*, pp. 1638–1649, 2018.
- Ke Hong, Guohao Dai, Jiaming Xu, Qiuli Mao, Xiuhong Li, Jun Liu, Kangdi Chen, Hanyu Dong, and Yu Wang. Flashdecoding++: Faster large language model inference on gpus. *arXiv preprint arXiv:2311.01282*, 2023.

- Hugging Face. Text Generation Inference. <https://github.com/huggingface/text-generation-inference>. Accessed: 2024-05.
- Zhe Jia and Peter Van Sandt. Dissecting the ampere gpu architecture via microbenchmarking. In *GPU Technology Conference*, 2021.
- Jordan Juravsky, Bradley Brown, Ryan Ehrlich, Daniel Y Fu, Christopher Ré, and Azalia Mirhoseini. Hydragen: High-throughput llm inference with shared prefixes. *arXiv preprint arXiv:2402.05099*, 2024.
- Sehoon Kim, Coleman Hooper, Amir Gholami, Zhen Dong, Xiuyu Li, Sheng Shen, Michael W Mahoney, and Kurt Keutzer. Squeezellm: Dense-and-sparse quantization. *arXiv preprint arXiv:2306.07629*, 2023.
- Woosuk Kwon, Zhuohan Li, Siyuan Zhuang, Ying Sheng, Lianmin Zheng, Cody Hao Yu, Joseph E Gonzalez, Hao Zhang, and Ion Stoica. Efficient memory management for large language model serving with pagedattention. *arXiv preprint arXiv:2309.06180*, 2023.
- Jiacheng Liu, Andrew Cohen, Ramakanth Pasunuru, Yejin Choi, Hannaneh Hajishirzi, and Asli Celikyilmaz. Making ppo even better: Value-guided monte-carlo tree search decoding. *arXiv preprint arXiv:2309.15028*, 2023.
- Mingdao Liu, Aohan Zeng, Bowen Wang, Peng Zhang, Jie Tang, and Yuxiao Dong. Apar: Llms can do auto-parallel auto-regressive decoding. *arXiv preprint arXiv:2401.06761*, 2024.
- Ximing Lu, Peter West, Rowan Zellers, Ronan Le Bras, Chandra Bhagavatula, and Yejin Choi. Neurologic decoding:(un) supervised neural text generation with predicate logic constraints. In *Proceedings of the 2021 Conference of the North American Chapter of the Association for Computational Linguistics: Human Language Technologies*, pp. 4288–4299, 2021.
- Ximing Lu, Sean Welleck, Peter West, Liwei Jiang, Jungo Kasai, Daniel Khashabi, Ronan Le Bras, Lianhui Qin, Youngjae Yu, Rowan Zellers, et al. Neurologic a* esque decoding: Constrained text generation with lookahead heuristics. In *Proceedings of the 2022 Conference of the North American Chapter of the Association for Computational Linguistics: Human Language Technologies*, pp. 780–799, 2022.
- Ben Mann, N Ryder, M Subbiah, J Kaplan, P Dhariwal, A Neelakantan, P Shyam, G Sastry, A Askell, S Agarwal, et al. Language models are few-shot learners. *arXiv preprint arXiv:2005.14165*, 2020.
- Chen Mark, Tworek Jerry, Jun Heewoo, Yuan Qiming, Pinto Henrique Ponde de Oliveira, Kaplan Jared, Edwards Harrison, Burda Yuri, Joseph Nicholas, Brockman Greg, et al. Carr andrew n. *Leike Jan, Achiam Joshua, Misra Vedant, Morikawa Evan, Radford Alec, Knight Matthew, Brundage Miles, Murati Mira, Mayer Katie, Welinder Peter, McGrew Bob, Amodei Dario, McCandlish Sam, Sutskever Ilya, and Zaremba Wojciech*, 2021.
- Xupeng Miao, Gabriele Oliaro, Zhihao Zhang, Xinhao Cheng, Zeyu Wang, Rae Ying Yee Wong, Zhuoming Chen, Daiyaan Arfeen, Reyna Abhyankar, and Zhihao Jia. Specinfer: Accelerating generative llm serving with speculative inference and token tree verification. *arXiv preprint arXiv:2305.09781*, 2023.
- Xuefei Ning, Zinan Lin, Zixuan Zhou, Huazhong Yang, and Yu Wang. Skeleton-of-thought: Large language models can do parallel decoding. *arXiv preprint arXiv:2307.15337*, 2023.
- NVIDIA. TensorRT-LLM. <https://github.com/NVIDIA/TensorRT-LLM>. Accessed: 2024-05.
- NVIDIA. Nvidia nsight compute documentation, 2024. URL <https://docs.nvidia.com/nsight-compute/NsightCompute/index.html>. Accessed: 2024-09-30.
- Matt Post and David Vilar. Fast lexically constrained decoding with dynamic beam allocation for neural machine translation. In Marilyn Walker, Heng Ji, and Amanda Stent (eds.), *Proceedings of the 2018 Conference of the North American Chapter of the Association for Computational Linguistics: Human Language Technologies, Volume 1 (Long Papers)*, pp. 1314–1324, New Orleans, Louisiana, June 2018. Association for Computational Linguistics. doi: 10.18653/v1/N18-1119. URL <https://aclanthology.org/N18-1119>.

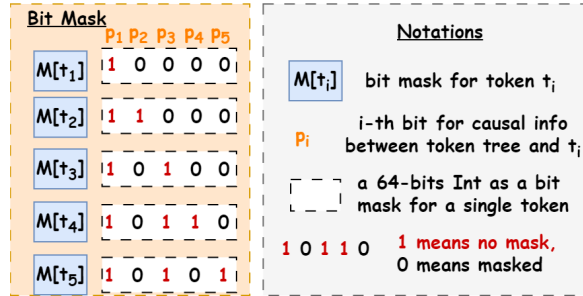
- Stephen Roller, Emily Dinan, Naman Goyal, Da Ju, Mary Williamson, Yinhan Liu, Jing Xu, Myle Ott, Kurt Shuster, Eric M Smith, et al. Recipes for building an open-domain chatbot. *arXiv preprint arXiv:2004.13637*, 2020.
- Noam Shazeer. Fast transformer decoding: One write-head is all you need. *arXiv preprint arXiv:1911.02150*, 2019.
- Jiaming Tang, Yilong Zhao, Kan Zhu, Guangxuan Xiao, Baris Kasikci, and Song Han. Quest: Query-aware sparsity for efficient long-context llm inference. *arXiv preprint arXiv:2406.10774*, 2024.
- Philippe Tillet, Hsiang-Tsung Kung, and David Cox. Triton: an intermediate language and compiler for tiled neural network computations. In *Proceedings of the 3rd ACM SIGPLAN International Workshop on Machine Learning and Programming Languages*, pp. 10–19, 2019.
- Hugo Touvron, Thibaut Lavril, Gautier Izacard, Xavier Martinet, Marie-Anne Lachaux, Timothée Lacroix, Baptiste Rozière, Naman Goyal, Eric Hambro, Faisal Azhar, et al. Llama: Open and efficient foundation language models. *arXiv preprint arXiv:2302.13971*, 2023a.
- Hugo Touvron, Louis Martin, Kevin Stone, Peter Albert, Amjad Almahairi, Yasmine Babaei, Nikolay Bashlykov, Soumya Batra, Prajjwal Bhargava, Shrutu Bhosale, et al. Llama 2: Open foundation and fine-tuned chat models. *arXiv preprint arXiv:2307.09288*, 2023b.
- Jonathan Uesato, Nate Kushman, Ramana Kumar, Francis Song, Noah Siegel, Lisa Wang, Antonia Creswell, Geoffrey Irving, and Irina Higgins. Solving math word problems with process-and outcome-based feedback. *arXiv preprint arXiv:2211.14275*, 2022.
- Xuezhi Wang, Jason Wei, Dale Schuurmans, Quoc Le, Ed Chi, Sharan Narang, Aakanksha Chowdhery, and Denny Zhou. Self-consistency improves chain of thought reasoning in language models. *arXiv preprint arXiv:2203.11171*, 2022.
- Jason Wei, Xuezhi Wang, Dale Schuurmans, Maarten Bosma, Fei Xia, Ed Chi, Quoc V Le, Denny Zhou, et al. Chain-of-thought prompting elicits reasoning in large language models. *Advances in Neural Information Processing Systems*, 35:24824–24837, 2022.
- Sean Welleck, Jiacheng Liu, Ximing Lu, Hannaneh Hajishirzi, and Yejin Choi. Naturalprover: Grounded mathematical proof generation with language models. *Advances in Neural Information Processing Systems*, 35:4913–4927, 2022.
- Thomas Wolf, Lysandre Debut, Victor Sanh, Julien Chaumond, Clement Delangue, Anthony Moi, Pierric Cistac, Tim Rault, Rémi Louf, Morgan Funtowicz, et al. Huggingface’s transformers: State-of-the-art natural language processing. *arXiv preprint arXiv:1910.03771*, 2019.
- Yuxi Xie, Kenji Kawaguchi, Yiran Zhao, James Xu Zhao, Min-Yen Kan, Junxian He, and Michael Xie. Self-evaluation guided beam search for reasoning. *Advances in Neural Information Processing Systems*, 36, 2024.
- Shunyu Yao, Dian Yu, Jeffrey Zhao, Izhak Shafran, Thomas L Griffiths, Yuan Cao, and Karthik Narasimhan. Tree of thoughts: Deliberate problem solving with large language models. *arXiv preprint arXiv:2305.10601*, 2023.
- Lu Ye, Ze Tao, Yong Huang, and Yang Li. Chunkattention: Efficient self-attention with prefix-aware kv cache and two-phase partition. *arXiv preprint arXiv:2402.15220*, 2024.
- Yao Zhao, Zhitian Xie, Chenyi Zhuang, and Jinjie Gu. Lookahead: An inference acceleration framework for large language model with lossless generation accuracy. *arXiv preprint arXiv:2312.12728*, 2023.
- Lianmin Zheng, Liangsheng Yin, Zhiqiang Xie, Jeff Huang, Chuyue Sun, Cody Hao Yu, Shiyi Cao, Christos Kozyrakis, Ion Stoica, Joseph E Gonzalez, et al. Efficiently programming large language models using sglang. *arXiv preprint arXiv:2312.07104*, 2023.

partitioning. Input metadata will be extracted by three components we mentioned above, then loaded from HBM to shared memory in a group manner after the QKV PREPARATION PHASE discussed in Section 3.3. Then QKV groups will be processed by DEFT ATTENTION KERNEL in ATTENTION CALCULATION PHASE of DEFT. See details of techniques in these two phases in Appendix A.4.

A.2 DISCUSSION OF TREE-BASED DECODING



(a) (Left) Sequence KV with queries in a tree for parallel decoding (Miao et al., 2023; Cai et al., 2024), where a *causal mask* is applied to record the causal information among queries in a tree of tokens. (Right) Tree KV with parallel queries for shared prefixes in multi-step reasoning.



(b) *Bit Mask* in SpecInfer (Miao et al., 2023) to record the causal information between query tokens in a tree structure. The decoding tree is in the left part of 6a.

Figure 6: Discussion of **tree-based decoding** with tree queries (Miao et al., 2023) and tree KV.

Tree-based decoding could have tree-structured KV cache for storage with awareness of shared prefixes (Zheng et al., 2023), or tree-structured queries in parallel/speculative decoding (Miao et al., 2023; Cai et al., 2024), as shown in Figure 6. A general decoding could both do with tree KV and tree queries, which could reduce redundancy (e.g. IO, storage, computation, etc) of shared prefixes, as well as increase the generated tokens per decoding iteration.

The existing inference frameworks (Zheng et al., 2023; Gim et al., 2023) focused on tree-based decoding efficiency primarily aim to: (1) reduce memory footprints (Zheng et al., 2023) to enable larger batch sizes for higher throughput; (2) reuse the prompt cache (Gim et al., 2023) to avoid recomputation of the KV cache for faster time-to-first-token (TTFT). However, their designs do not specifically target reducing the wall-clock time of the entire decoding process. We observe that the tree-structured feature of LLM inference could provide us with some advantages to speed up the decoding itself.

Analysis of speedup potential in tree-based decoding. In tree-based decoding, KV cache and queries can be structured in a tree. Not only can we store KV cache in a tree, but also we can load QKV with awareness of tree topology during attention calculation, to minimize the expensive IO between HBM and on-chip shared memory of GPUs. We explain it in two case studies of complex scenarios with tree-structured interactions: (1) multi-step reasoning (Yao et al., 2023; Xie et al., 2024); (2) speculative decoding (Cai et al., 2024; Miao et al., 2023).

Case study 1: multi-step reasoning. As shown in the left part of Figure 7, we can summarize process of multi-step reasoning (Hao et al., 2023; Yao et al., 2023; Besta et al., 2023) to three phases: (1) *Thought Generation*: generate k candidates for the next thought step based on a generation prompt P_g and previous steps S ; (2) *Thought Evaluation*: When presented with a frontier of various thoughts, a LLM as state evaluator measures previous thoughts S based on an evaluation prompt P_e towards resolving the problem. This assessment acts as a heuristic for the search algorithm, guiding it on

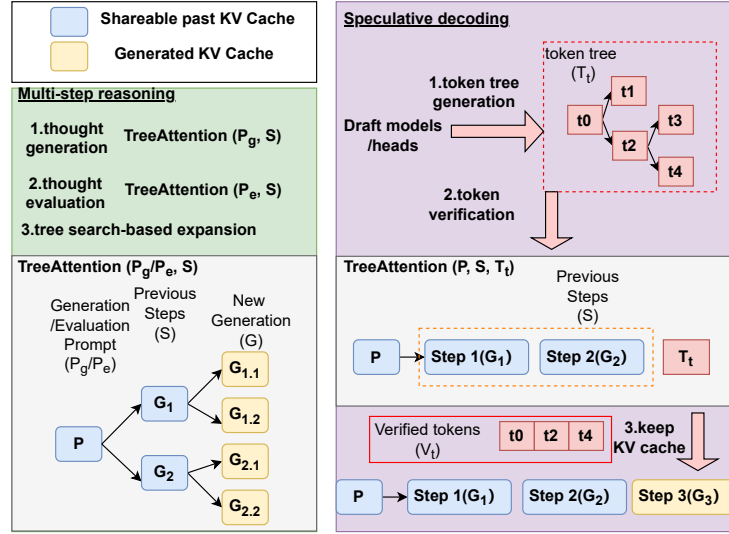


Figure 7: Analysis for two case studies of tree-based decoding. (Left) Multi-step reasoning. (Right) Speculative decoding. Blue boxes mean shareable past KV cache in storage and memory access during the tree attention calculation, while yellow boxes mean the KV cache of generated context.

which states to pursue further and the sequence in which to explore them; (3) *Tree Search-based Expansion*: play different search algorithms (Lu et al., 2022; Liu et al., 2023; Xie et al., 2024) to explore search space, which influences the future tree topology. In both (1) and (2), we can share IO of KV cache for P_g/P_e and S during tree attention calculation.

Case study 2: speculative decoding. As shown in the right part of Figure 7, we can summarize the process of speculative decoding (Cai et al., 2024; Miao et al., 2023) to tree phases: (1) *Token Tree Generation*: multiple small draft models (Miao et al., 2023) or fine-tuned heads (Cai et al., 2024) generate multiple sequences of tokens based on prompt P , then they are merged to a speculated token tree T_t , which is very fast (e.g. 1% of time overhead in SpecInfer (Miao et al., 2023)); (2) *Token Verification*: based on these tree-structured token candidates T_t , verify the correctness of its tokens against an LLM’s output, where tree-attention calculation is the bottleneck of the process (Miao et al., 2023). In (2), we can share IO of KV cache for P and S during tree attention calculation.

Why existing tree-attention algorithms are not enough? The existing tree-attention algorithms are either in-efficient in memory access (Cai et al., 2024; Miao et al., 2023) or not suitable for general tree-based decoding (Miao et al., 2023) with more than 64 tokens in the token tree.

- In SpecInfer (Miao et al., 2023), as shown in Figure 6b, a *bit mask* is utilized to record the causal information among queries of a token tree. Each token t_i in queries will have a 64-bit Int as a *bit mask*, where j -th bit means the causal relationship between query of t_i and KV cache of t_j . The advantage of this mask design is that it greatly reduces IO, but it results in the maximum number of tree tokens being only 64, which is not practical for scenarios with tree-structured KV cache. What’s more, it is not IO-aware for KV cache as it will load KV cache of the entire tree for each query.
- Medusa (Cai et al., 2024) is suitable for general tree-based decoding, but it is not hardware-efficient due to significant IOs of a dense causal mask and partial results during attention calculation (e.g. softmax).

A.3 DISCUSSION OF CONCURRENT WORKS

There are some concurrent works (Athiwaratkun et al., 2024; Ye et al., 2024; Juravsky et al., 2024) in attention algorithm design for single-context large-batch sampling, where the goal is to generate multiple sequences from a single context (e.g. system prompt or few-shot examples), which is a special case of tree-based decoding with a depth of 1. The design of their algorithms are based on

this feature, which means they can not suit well in attention calculation of a tree with more than two levels of prefixes with efficiency.

Insights and techniques in common. Both concurrent works and DEFT have the insight that memory access is the bottleneck of LLM inference, and decomposing attention across subsequences to reduce the memory access of the prefix KV: (1) calculate attention A_p, A_s over prefix and suffixes, respectively; (2) get final attention by online softmax merging (Dao et al., 2022; 2023) based on A_p and A_s . Here are the details of the correctness proof:

- Let’s say we have key tensor $K \in R^{(l_{kv}, d)}$, value tensor $V \in R^{(l_{kv}, d)}$, and query tensor $Q \in R^{(l_q, d)}$. Consider the general case K and V are partitioned across the sequence (row) dimension into two parts for prefix and suffixes, respectively: $K = K_p \parallel K_s$, and $V = V_p \parallel V_s$, with \parallel denoting concatenation along the row axis.
- We calculate the attention A_p, A_s over prefix and suffixes, where $A_p = \langle Q, K_p, V_p \rangle$, $A_s = \langle Q, K_s, V_s \rangle$, and $\langle q, k, v \rangle = \text{Softmax} \left(\frac{qk^T}{\sqrt{d}} \right) v$.
- Based on Equation 1, we can have segmented attention $\langle Q, K, V \rangle = \text{SegAttn}(A_p, A_s)$.

Table 9: Comparison among DEFT and concurrent works in single-context large-batch sampling scenarios, including Chunk-Attention (Ye et al., 2024), Hygragen (Juravsky et al., 2024) and Bifurcated-Attention (Athiwaratkun et al., 2024). More \star means more balanced workloads after tree split, which also shows how insensitive the acceleration is to the tree topology.

Method	Chunk-Attention	Hygragen	Bifurcated-Attention	DEFT-Node	DEFT-Node-Chunk	DEFT-Flatten
IO-aware levels	2 (depth ≤ 1)	2 (depth ≤ 1)	2 (depth ≤ 1)	all (every depth)	all (every depth)	all (every depth)
Tree KV split granularity	by node first, then by block	by tree depth	by tree depth	by tree node	by tree node, then by block	flatten tree, then by block
Load-balanced level	***	**	**	*	***	***
Goal metrics	throughput	throughput	latency	latency	latency	latency

Comparison of differences. The existing works of single-context large-batch sampling are not hardware-efficient for general tree-based decoding for two reasons, as shown in Table 9:

- They are designed for decoding trees with only two levels—prefixes at the root and suffixes at depth 1. For decoding trees with multiple levels of prefixes, their algorithm can only reduce the IO of the prompt at the root of the tree. However, in scenarios such as multi-step reasoning (Yao et al., 2023; Besta et al., 2023; Hao et al., 2023), the token length of non-root prefixes can also be very long (e.g., thousands of tokens), and their KV cache’s IO is not reused. DEFT can reuse KV IO of all non-leaf prefixes in a general decoding tree, providing greater acceleration potential.
- They have not addressed the unbalanced workload problem in tree-based decoding. Nodes in the decoding tree can vary significantly, making it crucial to split the tree and group QKV in a way that ensures balanced calculations for each QKV group. Simply dividing based on depth alone is insufficient. For example, in speculative decoding, the prefix might contain thousands of tokens, while each layer only processes a few dozen tokens (Cai et al., 2024; Miao et al., 2023).

A.4 DISCUSSION OF TECHNIQUES IN EFFICIENT ATTENTION ALGORITHM DESIGN

Table 10: Technique list of DEFT. What we propose is in **red**. The details of the first four techniques are in Section 3.3, while the details of the following techniques are discussed in this chapter.

Technique	Goal
KV-Guided Grouping	High utilization of GPU and minimal KV cache IO between HBM and shared memory.
Flattened Tree KV Splitting	Balanced attention calculation for high computation efficiency.
Bit Causal Mask (Miao et al., 2023)	Record causal information of tokens in the decoding tree with little IO cost.
Kernel Fusion (Dao et al., 2022; 2023)	Reduce partial results IO (e.g. QK^T , Mask M , and Softmax, etc.).
Tiling (Dao et al., 2022; 2023)	Enable attention calculation within limited size of GPU’s shared memory.
Tree-topology Aware Global Reduction	To get the correct tree attention of the entire decoding tree.

In this subsection, we summarize and discuss the common techniques in existing designs of efficient attention algorithms and kernels : (1) *Kernel Fusion* with *Tiling* strategy (Dao et al., 2022; Hong et al., 2023; Miao et al., 2023); (2) *Tree-topology Aware Causal Mask* (Miao et al., 2023; Cai et al., 2024); (3) *KV Split* with *Global Reduction* (Hong et al., 2023). Then we explain the details of design in DEFT Attention Kernel, where the techniques are in Table 10.

Kernel Fusion is a common technique of IO reduction: if multiple operations are performed on the same input, it is more efficient to load the input once from HBM rather than loading it multiple

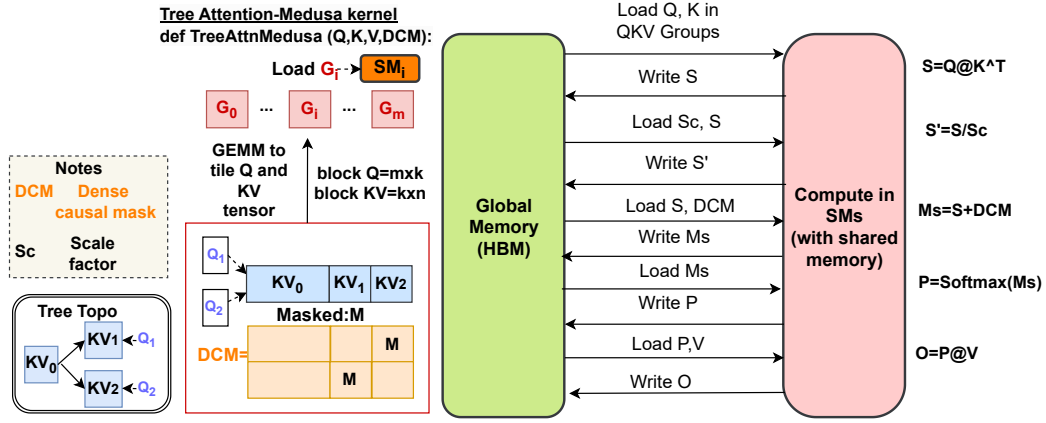


Figure 8: Operations of Tree Attention-Medusa (Cai et al., 2024). No *Kernel Fusion* or *Tiling* strategy is applied, which introduces significant IO of partial results like QK^T , DCM, and Softmax between GPU global memory and on-chip shared memory.

times for each operation; Similarly, the same principle applies when transferring output from shared memory to HBM. To fuse all the attention operations into one GPU kernel with the limited size of shared memory, we further utilize the commonly employed *Tiling* strategy (Dao et al., 2022; 2023): split queries and KV cache within each QKV group to small blocks to prevent materialization of attention matrix in HBM by computing attention within the limited size of shared memory, then incrementally performing the softmax reduction as the formulation in Equation 1 to reconstruct the attention.

Remark A.1 (Importance of tiling and fused kernel during ATTENTION CALCULATION PHASE). *Methods in this phase can be roughly divided into two categories: (1) without tiling and kernel fusion: Tree Attention in Medusa (Cai et al., 2024), which introduces significant IO operations for partial results (i.e., QK^T and Softmax), as shown in Figure 8; (2) with tiling and a fused kernel: Flash Decoding (Dao et al., 2023), Tree Attention in SpecInfer (Miao et al., 2023) and our DEFT.*

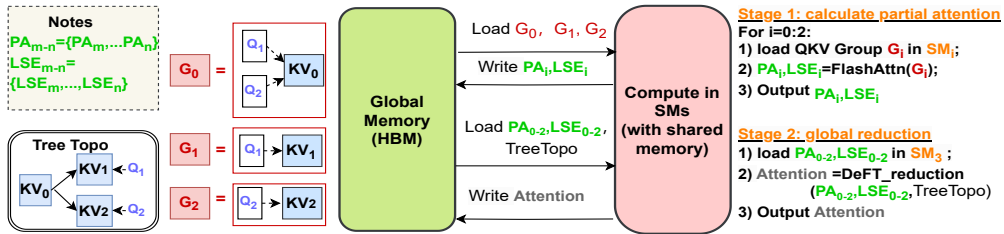


Figure 9: Overview of two stages in DEFT Attention Kernel (DEFT-Node for example, and DEFT-Flatten is similar). **Stage 1—calculate partial attentions.** Based on the QKV grouping results after KV-Guided Grouping Strategy with Tree Split as mentioned above, each QKV group (G_i) will be allocated to a thread block for Flash Attention (Dao et al., 2022) calculation with common *Kernel Fusion* and *Tiling* strategy. Similar to Flash-Decoding (Dao et al., 2023), we not only get partial attention (PA_i) but also return “LogSumExp” (LSE_i) as a weight parameter for the next stage’s reduction. **Stage 2—global reduction.** Upon receiving PA_i and LSE_i for each QKV group G_i , DEFT now performs a Tree-Topology-Aware Global Reduction (*DeFT_reduction*). Guided by the tree topology among sequence nodes of KV in the decoding tree, DEFT logically remaps the partial results of attention and LogSumExp to get the correct final attention for each query after reduction. The decoding tree is the same as the one in the left of Figure 3. SM_i means the streaming multiprocessor i in GPU.

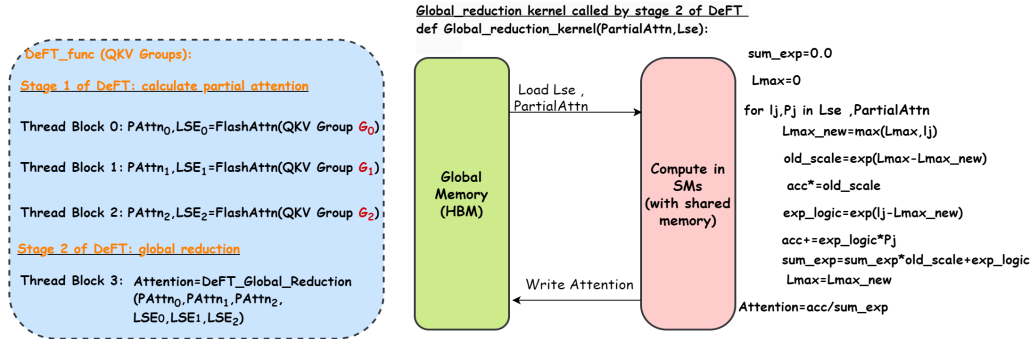
The *Tree-topology Aware Causal Mask* (Causal Mask for short) is introduced in speculative decoding works (Miao et al., 2023; Cai et al., 2024) to facilitate the calculation of attention for all queries within a decoding tree using a single GPU kernel. It achieves this by recording the causal relationships among queries and KV cache in the decoding tree. As depicted in Figure 6, while originally designed for tree-based decoding with KV cache for a sequence of tokens and tree-structured queries, the *Causal Mask* can also be adapted to tree decoding with tree-structured KV cache and parallel queries—a configuration targeted by DEFT to enhance efficiency.

Remark A.2 (The effects of introducing a causal mask). *Causal mask brings two parts of redundancy:*

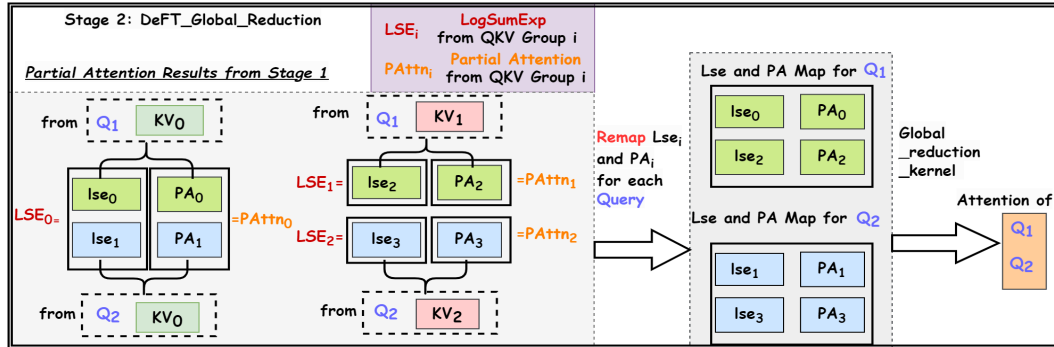
- *Memory Access.* Medusa (Cai et al., 2024) materializes the dense causal mask (DCM) in HBM to record the causal information between n_q tokens in queries and n_{kv} tokens in the KV cache, thereby introducing a significant IO cost for loading this $n_q \times n_{kv}$ -sized mask to shared memory. SpecInfer (Miao et al., 2023) introduces a 64-bit integer as a bit causal mask (BCM) to record the causal information among up to 64 tokens, which incurs minimal IO cost from HBM to shared memory but is not suitable for decoding trees with more than 64 tokens. Details regarding the design of the bit mask in SpecInfer are discussed in Appendix A.2.
- *Computation.* In addition to the computational cost of generating the causal mask itself, there is an additional redundancy in computation: many of the matrix multiplication results of QK^T are masked out and never utilized. Both Medusa and SpecInfer have this issue.

DEFT-Flatten in Appendix A.9 adopts a bit causal mask inspired by SpecInfer (Miao et al., 2023) to minimize the IO of the causal mask. Details of the bit mask design are on the left of Figure 3.

Splitting is introduced to improve GPU utilization in sequence-based decoding (Hong et al., 2023), which is necessary when the parallelism is limited by a small batch size for long-context scenarios. Flash-Decoding splits long KV and group QKV based on Q first, then these groups will be allocated to different streaming multi-processors (SMs) in the GPU to get partial attention via Flash Attention (Dao et al., 2022).



(a) Left: Illustration of DEFT Attention Kernel with two stages. Right: Global reduction kernel called in DEFT stage 2 illustrated in Figure 10b. QKV Groups G_0, G_1 and G_2 are from DEFT QKV groups in Figure 3.



(b) Stage 2 of DEFT: Global Reduction (DEFT-Node for example). Based on tree topology in Figure 3, we can group LogSumExp and Partial Attention based on Query, then we call the Global reduction kernel in the right of Figure 10a to get the final attention.

Figure 10: **Detailed attention operations of DEFT kernel** (DEFT-Node for example, and DEFT-Flatten is similar). Based on the same decoding tree in Figure 3.

To obtain the accurate final attention, partial attentions from QKV groups with identical queries need to be grouped for *Global Reduction*.

Similarly, DEFT also splits the decoding tree to different QKV groups for balanced workloads of SMs in the GPU, which is the *Flattened Tree KV Splitting* strategy we propose in Section 3.3, as illustrated in the bottom right part of Figure 3. To obtain the correct tree attention, DEFT also requires

a global reduction. However, the global reduction in Flash-Decoding is for sequence-based decoding, which cannot aware the tree-topology for global reduction in tree-based decoding. Therefore, we propose *Tree-Topology-Aware Global Reduction*, as shown in the Figure 10b.

Based on the techniques mentioned above, we designed the DEFT Attention Kernel with two stages, as shown in Figure 9, to execute the attention operations after the **QKV Preparation Phase** of DEFT, which we elaborated on in Section 3.3. For more details on the DEFT Attention Kernel, see Figure 10. The attention operations of DEFT-Flatten are omitted because they are very similar to those of DEFT-Node, except for the usage of the bit causal mask for tree attention calculation.

A.5 ANALYSIS: IO COMPLEXITY OF DEFT

This section analyzes the IO complexity of DEFT, showing a significant reduction in HBM accesses compared to existing attention algorithms. Note that it is non-trivial to summarize the IO cost of the entire tree decoding process, thus we only compare IOs based on the decoding tree snapshot in a single iteration.

Consider a decoding tree with the features outlined in Table 11, and we summarize the corresponding IO breakdown in Table 12.

Table 11: **Notations.**

l_n	Number of leaf nodes in a decoding tree, which means how many queries are in this decoding iteration.
N_i	Total token length from the root node to leaf node i .
N_{tree}	Total token length the entire tree.
$\#node$	Total number of nodes in entire tree.
n_i	The token length of node i .
d_{head}	Head dimension of LLM.
s_c	Scale factor for scaled dot-product attention, typically denoted as $\sqrt{d_{head}}$.
F_s	Shared factor of reusing prefixes in tree attention, which means to which extent we can reduce IOs of KV cache: $F_s = (\sum_{i=1}^{l_n} N_i) / N_{tree}$.

It can be observed that *due to the lack of tree-topology awareness, sequence-based decoding methods, such as naive attention and Flash-Decoding, incur F_s times more memory access overheads for KV cache compared to DEFT-Node/Node-Chunk/Flatten and Tree Attention-Medusa (Cai et al., 2024).* However, Tree Attention-Medusa entails higher IO overheads for partial results like QK^\top and Softmax due to the lack of tiling and kernel fusion⁶. What’s more, a dense mask is introduced to record the causal information of tokens in the tree, with significant IO costs, as shown in the left of Figure 11.

When the number of leaf nodes/queries l_n is sufficiently large, the IO cost of partial results might become comparable to that of the KV cache. For instance, in the Llama models (Touvron et al., 2023a;b), where $d_{head} = 128$, with $l_n = 29$, the total IO cost of QK^\top , M , $\frac{QK^\top}{s_c}$, $M + \frac{QK^\top}{s_c}$, and Softmax matches that of the KV cache.

Remark A.3 (KV IO in SpecInfer). *Though similar to DEFT, SpecInfer (Miao et al., 2023) also employs a fused kernel for tree attention. As shown in Figure 11, SpecInfer adopts Q-Guided Grouping. Therefore, no IO is sharing for KV cache among queries in SpecInfer: instead, each query will load the entire KV cache of the tree independently, bringing significant IOs of the KV cache as in Table 12.*

Remark A.4 (IO in Radix Attention). *Radix Attention (Zheng et al., 2023) is essentially an implementation of Flash-Decoding (Dao et al., 2023) utilizing paged and tree-structured memory management. As a result, the IO behavior is identical to that of Flash-Decoding, as shown in Table 12.*

⁶Note that QK^\top , $\frac{QK^\top}{s_c}$, $M + \frac{QK^\top}{s_c}$ and Softmax will load and write, so the IO cost contains a round-trip of memory access between HBM and shared memory, as shown in Figure 8.

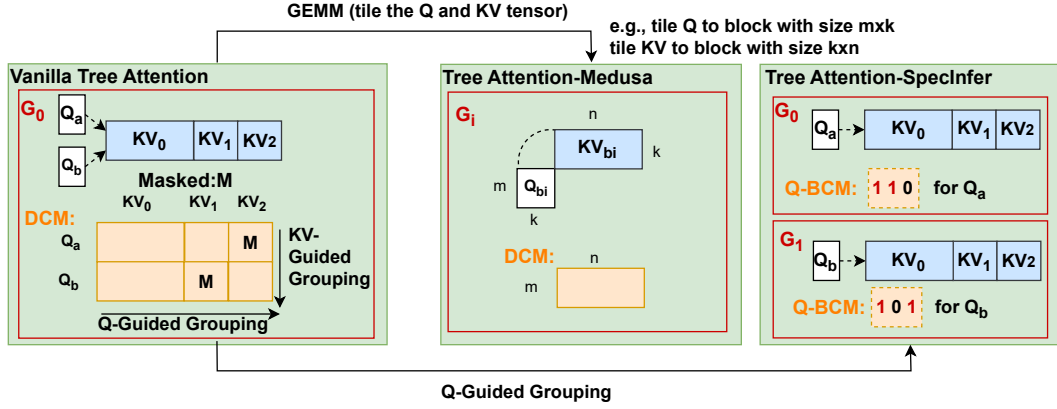


Figure 11: (Supplementary to Figure 3) QKV partitioning of Tree Attention (Cai et al., 2024; Miao et al., 2023) and memory access. Tree Attention-Medusa (Cai et al., 2024) partitions QKV by General Matrix Multiply (GEMM) in PyTorch. Tree Attention-SpecInfer (Miao et al., 2023) adopts Q-Guided Grouping. Q-BCM is the Q-Guided bit causal mask for SpecInfer, where each bit represents the causal relationship between a query and a segment of tokens in the KV cache. For example, Q-BCM for Q_a is "110" which means the first two segments of KV cache KV_0 and KV_1 is valid for Q_a 's attention. The Q_i and K_j in the figure are the same as the ones in Figure 3.

Table 12: **IO complexity breakdown for various methods.** $\mathcal{O}(1)$ denotes the IO cost for a single data in the tensor across all layers and heads, which is equivalent to $\#heads * \#layer * dtype_size$. The best among all methods in the table is in **red**, while the (potential) worst is in **blue**. Query IO is omitted as it is $\mathcal{O}(kl_{nd_{head}})$ for all methods. Here, k is the number of QKV groups: for DEFT-Node $k = \#node$; for DEFT-Node-Chunk $k = \sum_{i=1}^{\#node} \lceil n_i / b_s \rceil$, which is the node number after chunk wise; for DEFT-Flatten, $k = N_{tree} / b_s$, where b_s is the block size of KV; for others, $k = 1$. M in Tree Attention-M is short for Medusa (Cai et al., 2024), while S in Tree Attention-S is short for SpecInfer (Miao et al., 2023).

Method	KV cache	QK^T	$\frac{QK^T}{s_c}$	Mask(M)	$M + \frac{QK^T}{s_c}$	Softmax
Naive Attention	$\mathcal{O}(2d_{head} \sum_{i=1}^{l_n} N_i)$	$\mathcal{O}(2 \sum_{i=1}^{l_n} N_i)$	$\mathcal{O}(2 \sum_{i=1}^{l_n} N_i)$	0	0	$\mathcal{O}(2 \sum_{i=1}^{l_n} N_i)$
Flash-Decoding	$\mathcal{O}(2d_{head} \sum_{i=1}^{l_n} N_i)$	0	0	0	0	0
Radix-Attention	$\mathcal{O}(2d_{head} \sum_{i=1}^{l_n} N_i)$	0	0	0	0	0
Tree Attention-M	$\mathcal{O}(2d_{head} N_{tree})$	$\mathcal{O}(2l_n N_{tree})$	$\mathcal{O}(2l_n N_{tree})$	$\mathcal{O}(l_n N_{tree})$	$\mathcal{O}(2l_n N_{tree})$	$\mathcal{O}(2l_n N_{tree})$
Tree Attention-S	$\mathcal{O}(2d_{head} N_{tree} l_n)$	0	0	$\mathcal{O}(l_n N_{tree} / 64)$	0	0
DEFT-Node	$\mathcal{O}(2d_{head} N_{tree})$	0	0	0	0	0
DEFT-Node-Chunk	$\mathcal{O}(2d_{head} N_{tree})$	0	0	0	0	0
DEFT-Flatten	$\mathcal{O}(2d_{head} N_{tree})$	0	0	$\mathcal{O}(N_{tree})$	0	0

Remark A.5 (Causal mask IO). DEFT-Node splits the decoding tree by nodes without the need for causal masks. For more balanced calculations among SMs in GPUs, DEFT-Flatten evenly splits the decoding tree into blocks, with minimal IO cost for masks inspired by SpecInfer. This design reduces the IO overhead of masks significantly compared to the dense mask design in Medusa, as shown in Table 12.

A.6 DISCUSSION OF WORKLOADS GENERATION

The rationality of workload settings. To validate DEFT's acceleration across various decoding tree topologies, we compiled decoding trees from real tasks, covering the following three aspects:

- Few-shot prompting: This involves a two-level tree with a prompt prefix and multiple branches for suffix generation. As a case study, we fixed the prompt length at approximately 4000 tokens and varied the number of branches.
- Multi-step reasoning (Yao et al., 2023; Hao et al., 2023; Besta et al., 2023): We recorded the tree shapes, prompts, and lengths of all thoughts from real reasoning task interactions (Besta et al., 2023), using these as guidance for tree decoding to validate DEFT's acceleration in thought

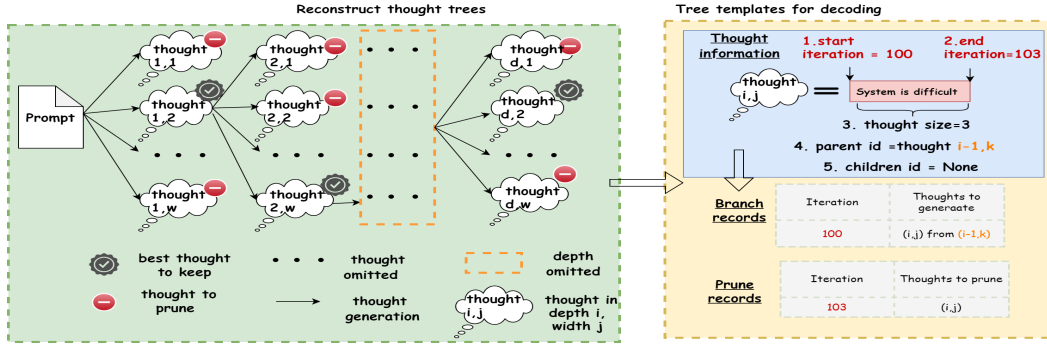


Figure 12: **The detailed procedure of reconstructing tree templates for multi-step reasoning.** (Left) Reconstructing reasoning trees from practical reasoning records as outlined in (Besta et al., 2023) involves capturing the following aspects: (1) the structure of trees, characterized by their depth d and width w ; (2) the token length associated with each thought; and (3) the best thought at each depth along with its corresponding score. For the task of document merging, the tree depth is set to $d = 3$, with a width of $w = 10$ at each depth. For sorting 128 numbers, the depth is reduced to $d = 10$, while maintaining the same width of $w = 10$. See details of tree topology for other multi-step reasoning tasks in Table 13. (Right) Utilizing the extracted thought information from Left, we can generate tree templates for decoding, encompassing *branch records* and *prune records*. These records are instrumental in guiding the tree decoding process to produce decoding trees that faithfully replicate the structure of the tree-of-thoughts.

generation of reasoning (the thought evaluation phase follows a similar pattern). See details of generation in Figure 12.

- Speculative decoding (Cai et al., 2024; Miao et al., 2023): We used the token tree topology from Medusa (Cai et al., 2024) and recorded real interaction data with APPS (Hendrycks et al., 2021) as prompt dataset, including the length of accepted tokens at each step. This served as guidance to simulate the bottleneck of speculative decoding—the attention computation during the token verification phase.

Table 13: **Details of generated workloads.** For multi-step reasoning, we include these 4 tasks from Besta et al. (2023): (1) Sorting 128 numbers (*sorting* in short); (2) Document merging (*document* in short); (3) Keyword counting (*keyword* in short); (4) Set intersection (*set* in short). d , and w means depth and width of the tree, respectively. t means the token tree size for speculative decoding, where the tree topology is from Medusa (Cai et al., 2024).

Task	Tree Shape	Decoding Tree Source	Records Contents
Multi-step reasoning	<i>sorting</i> : $d = 10, w = 10$ <i>document</i> : $d = 3, w = 10$ <i>keyword</i> : $d = 5, w = 10$ <i>set</i> : $d = 8, w = 10$	ToT-BFS in Besta et al. (2023)	Prompt (Besta et al., 2023), tree shape, thought size, branch records, prune records
Few-shot prompting	$d = 1, w = 10, 20, 30$	—	—
Speculative decoding	$t = 32, 64, 128, 256$	Medusa (Cai et al., 2024)	APPS (Hendrycks et al., 2021) Prompt, token tree shape, accepted token length per step

The rationality of our experiment paradigm. Our experimental paradigm involves: first, obtaining decoding trees from real tree-based decoding tasks, and second, replicating these decoding trees exactly within the same framework by enforcing LLM inference, to investigate the impact of attention acceleration on wall clock time performance. This paradigm has two advantages:

- We can utilize decoding trees from real tasks as a benchmark within a unified system, enabling fair comparison of different attention algorithms in terms of wall-clock time performance. This comparison is possible despite the algorithms being based on distinct systems, such as variations in memory management implementations for their kernels.
- We consider both the unique characteristics of tasks with diverse tree structures and the broader applicability of general tree-based decoding. See details of generated workloads for other multi-step reasoning tasks in Table 13.

A.7 ADDITIONAL RESULTS

Microbench of DEFT-Node for GPU utilization. We test the DEFT-Node and DEFT-Flatten on a speculative decoding with 64 queries and a prompt with 4k tokens. For DEFT-Node, the QKV partitioning is unbalanced as the node of the prompt is much longer than others (1 token for each query). As shown in Table 14, the metrics of GPU utilization are measured by NVIDIA Nsight Compute (NVIDIA, 2024). We can see DEFT-Flatten is better than DEFT-Node in both memory utilization (*Memory Throughput Ratio*) and calculation utilization (*Compute Throughput Ratio* and *Low Utilization Time Ratio*).

Table 14: [GPU Utilization Microbenchmark] Latency of a single layer of Attention (in μ s), SM Compute Throughput Ratio, Memory Throughput Ratio, and Low Utilization Ratio for DEFT on an NVIDIA A100 (80GB) using the LLama3-8B model (GQA). The workload is speculative decoding with 64 queries and a prompt with 4k tokens. The *Compute Throughput Ratio* refers to the utilization of the Streaming Multiprocessors (SMs) in the GPU. The *Memory Throughput Ratio* represents the ratio between actual memory throughput and maximum bandwidth. The *Low Utilization Time Ratio* is defined as the proportion of time when the *Compute Throughput Ratio* falls below 5%.

Method	Attention Latency	Compute Throughout Ratio	Memory Throughout Ratio	Low Utilization Time Ratio
DEFT-Node	961.38	7.60%	17.39%	82.35%
DEFT-Flatten	226.82	21.19%	51.91%	0.00%

Attention latency and IOs with breakdowns. The details of attention latency and IO comparison among DEFT and baselines are in Table 5 and Table 17, respectively.

Table 15: Inference accuracy of DEFT in attention score and perplexity (PPL). PPL is calculated after 400 iterations of decoding. Vanilla Attention is the implementation from Huggingface Transformers.

	Relative Attention Error (\downarrow)		Perplexity (PPL) (\downarrow)		Relative PPL Error (\downarrow)	
Attention Method	Attention Variations					
	MHA	GQA	MHA	GQA	MHA	GQA
Vanilla Attention	-	-	1.000	1.002	-	-
Radix Attention	0.545%	0.540%	1.000	1.002	1×10^{-6}	1×10^{-6}
DEFT-Node-Chunk	0.403%	0.403%	1.000	1.002	1×10^{-6}	4×10^{-6}
DEFT-Flatten	0.407%	0.404%	1.000	1.002	1×10^{-6}	9×10^{-7}

Inference accuracy of DEFT-Node-Chunk and DEFT-Flatten. In Section 3.1, equation 1 shows DEFT (including DEFT-Node, DEFT-Node-Chunk and DEFT-Flatten) and vanilla attention are mathematically equivalent, which means DEFT is accurate. As demonstrated in Table 15, the DEFT attention scores may slightly differ (around 0.4% relative error) compared to vanilla attention in Huggingface Transformers, but the generated tokens will hardly be different as well as PPL ($1e-6$ relative PPL error in the right part of Table 15). This discrepancy arises because floating-point operations on GPUs do not adhere to the associative law, even when two calculation processes are mathematically equivalent. Similar issues occur in other methods like radix attention and Flash-Decoding that introduce online Softmax and reduction as well, resulting in approximately 0.5% relative attention score errors.

Dynamic behaviors: per iteration latency. We visualize the per-iteration latency of DEFT-Node and DEFT-Flatten for a tree in the multi-step reasoning task—*sorting* in Figure 13, as the size and topology of the decoding tree change with each iteration. This comparison highlights the sensitivity of these two split strategies to changes in tree size. We observe a strong positive correlation between the ratio of per-iteration latency of DEFT-Node and DEFT-Flatten (Speedup Ratio) and the dispersion of tree node sizes. This correlation arises because the performance of DEFT-Flatten remains relatively stable, whereas the performance of DEFT-Node is more strongly influenced by the topology of the tree. DEFT-Flatten provides a stable speedup of approximately $1.75\times$ compared to DEFT-Node.

Ablation: The influence of width in decoding trees. We observe that the effectiveness of attention speedup varies with different decoding tree topologies. Considering the simplest tree structure, a prompt with several suffixes—given a prompt that is not very short, one of the most important factors for speedup is the extent to which we can reuse its KV cache IO. This can be measured by the width of the tree. More specifically, it is determined by the number of queries per iteration. Therefore, we fix the prompt length at 4000 and vary the width of the decoding tree in few-shot prompting (which

Table 16: **Average attention latency (in seconds) for tree-based decoding and its impact on end-to-end latency.** Here, b represents the tree width, and t denotes the token tree size (i.e., the number of tree-structured queries). *Attention Speedup over the best attention* refers to the speedup of DEFT-Flatten compared to the best baseline (typically *Tree Attention-Medusa*) in attention calculation. *Speedup over the best wall-clock time* refers to the speedup of DEFT-Flatten compared to the best best wall-clock-latency baseline (*Radix Attention*). *Attention Speedup over the best wall-clock* indicates the attention speedup of DEFT-Flatten over the best wall-clock-latency baseline (*Radix Attention*). * denotes out-of-memory (OOM) errors for the A100 80GB GPU. For more details on end-to-end latency, see Table 5.

Memory	Method	Few-shot Prompting			Multi-Step Reasoning				Speculative Decoding			
		b=20	b=30	b=50	Sorting	Document	Keyword	Set	t=32	t=64	t=128	t=256
Unpaged	Flash-Decoding	43.49	66.10	110.09	160.67	105.80	12.14	19.96	340.09	692.88	*	*
	Tree Attention-Medusa	3.93	7.51	9.57	38.64	29.10	2.62	3.96	18.05	26.31	41.10	68.28
Paged	Radix Attention	5.99	7.30	9.96	39.37	24.69	3.11	5.13	32.60	54.57	109.39	212.29
	DEFT-Flatten	3.47	4.07	5.87	28.41	21.45	2.57	3.83	12.68	18.18	29.97	55.58
Attention Speedup over the best attention		1.13×	1.63×	1.70×	1.36×	1.15×	1.02×	1.03×	1.42×	1.45×	1.37×	1.22×
Attention Speedup over the best wall-clock		1.73×	1.63×	1.70×	1.39×	1.15×	1.21×	1.34×	2.57×	3.00×	3.64×	3.82×
Speedup over the best wall-clock		1.24×	1.28×	1.33×	1.10×	1.03×	1.03×	1.05×	1.43×	1.70×	2.22×	2.52×

Table 17: **Average end-to-end IO (TB).** Data format is Left/Right: (Left) KV Cache IO; (Right) partial results IO, including QK^T , QK^T/s_c , Mask M , $M + QK^T/s_c$ and Softmax. b means tree width. t denotes the token tree size (i.e., the number of tree-structured queries). * means out of memory for A100 80GB.

Method	Few-shot Prompting			Multi-Step Reasoning				Speculative Decoding			
	b=20	b=30	b=50	Sorting	Document	Keyword	Set	t=32	t=64	t=128	t=256
Flash-Decoding	17.62/0.00	26.43/0.00	44.05/0.00	59.96/0.00	39.74/0.00	4.68/0.00	7.01/0.00	128.72/0.00	255.16/0.00	*	*
Tree Attention-Medusa	1.68/1.05	2.10/1.98	2.94/4.61	12.40/3.69	10.57/3.24	0.58/0.18	1.04/0.27	4.02/4.03	4.15/8.33	4.18/16.77	4.32/34.70
Radix Attention	17.62/0.00	26.43/0.00	44.05/0.00	59.96/0.00	39.74/0.00	4.68/0.00	7.01/0.00	131.45/0.00	256.79/0.00	522.05/0.00	1044.10/0.00
DEFT-Flatten	1.68/0.00	2.10/0.00	2.94/0.00	12.40/0.01	10.57/0.01	0.58/0.00	1.04/0.00	4.10/0.00	4.11/0.00	4.16/0.00	4.35/0.00
IO reduction of DEFT-Flatten(%) 90.47/100.00 92.1/100.00 93.33/100.00 79.32/99.73 73.40/99.70 87.61/100.00 85.16/100.00 96.88/100.00 98.40/100.00 99.20/100.00 99.58/100.00											

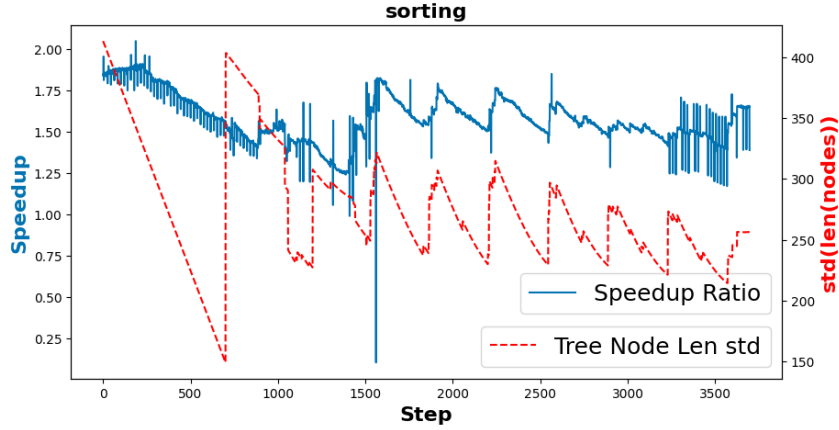


Figure 13: Comparison of split strategies DEFT-Node and DEFT-Flatten in *sorting* task. *Speedup ratio* refers to the ratio between the per iteration latency of DEFT-Node and DEFT-Flatten. *Tree Node Len std* represents the standard deviation of the tree node lengths for each iteration.

also indicates how many requests share the same prompt). Then, as shown in Figure 14, we evaluate DEFT-Flatten with the best baseline in attention calculation—Tree Attention-Medusa (Cai et al., 2024) (Medusa-Attn in the figure), as well as the best baseline in wall-clock time—Radix Attention (Zheng et al., 2023), for the per-iteration latency over time. We have the following observations:

1. When the tree width is 10, the attention overhead of DEFT-Flatten is nearly the same as Tree Attention-Medusa because the IO overhead of the dense causal mask (DCM) is small compared to that of the KV cache, but it is still $2\times$ faster in attention latency than Radix Attention thanks to the KV IO reuse.
2. As the tree width increases, the attention computation overhead of Tree Attention-Medusa grows faster because the size of the DCM is directly related to the tree width. A larger tree width means the IO of the DCM grows rapidly.

3. Since the tree topology consists of a fixed prefix with several suffixes, a larger tree width allows the prompt prefix’s KV cache to be reused more frequently during IO. This leads to a more significant end-to-end speedup— $1.24\times$ with a width of $w = 20$, and $1.33\times$ with a width of $w = 50$ —compared to Radix Attention.
4. As iterations progress, the length of the suffixes gradually approaches the length of the prefix, leading to a decrease in the speedup of DEFT-Flatten compared with Radix Attention.

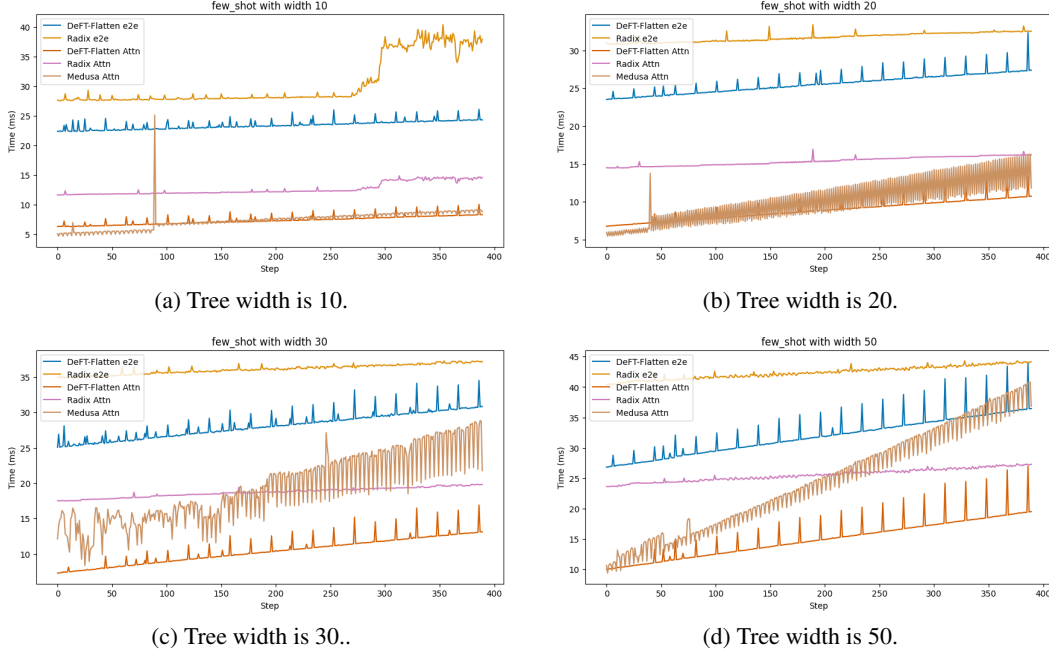


Figure 14: Per iteration latency for few-shot prompting tasks with different tree width. *e2e* means end-to-end result, while *Attn* means only the attention overhead.

Ablation: The influence of chunk size in KV splitting. In the implementation of DEFT-Flatten and DEFT-Node-Chunk, we selected a regular size (128) in General matrix multiply (GEMM) as the block/chunk size of KV cache during the attention calculation. We added an ablation study of chunk size influence on speedup, as shown in Figure 15. The chunk size selection is a trade-off between IO redundancy and threadblock scheduling: a larger chunk size means less redundancy of Query IO but may cause potential idle SMs of GPUs due to fewer threadblocks during GPU scheduling. Conclusions of Figure 15: (1) The best chunk size is influenced by both sequence length and query numbers (batch size); (2) DeFT-Flatten can outperform DeFT-Node-Chunk in all chunk sizes we test.

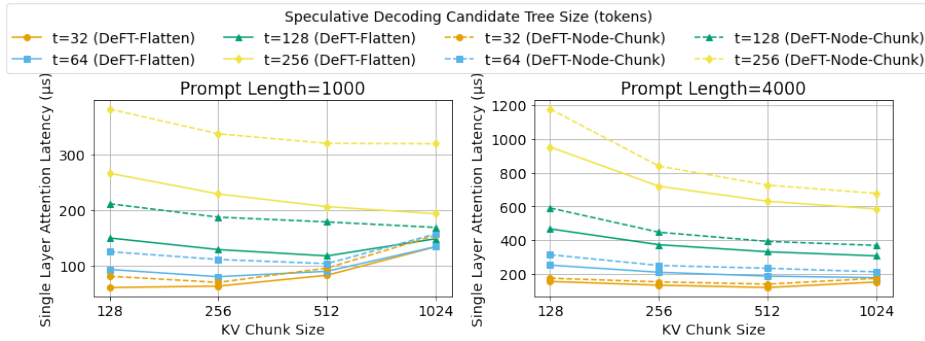


Figure 15: Ablation study for KV chunk size with DEFT. t is the token tree size in speculative decoding.

Ablation: The influence of both model size and prompt length. In Table 6 and Table 8 of Section 4.4, we show the influence of prompt length and model size, individually. Here, we present the ablation study of both model size and prompt length for *sorting* task, as shown in Table 18. With

a longer prompt, DeFT shows more pronounced speedup in the same model, since the attention overhead is proportional to the token count in the decoding tree, while the FFN overhead remains nearly constant for the same model. For a fixed prompt length, with the larger model—Codellama-34B, DEFT-Flatten achieves slightly reduced but still significant (up to 1.28x) end-to-end speedup. The performance reduction is attributed to a lower A/F-LR, as the FFN overhead is greater in larger models.

Table 18: [Ablation Study of Model Size and Prompt Length] Comparison of wall-clock time speedup and Attention/FFN latency ratio (A/F-LR) between DEFT and Radix Attention for Codellama-34B and Codellama-7B across varying prompt lengths in the `sorting` reasoning task. Radix Attention is the best baseline in end-to-end latency.

Metric	Model Size	Prompt Length=1k	Prompt Length=5k	Prompt Length=8k
Wall Clock Time Speedup	7B	1.09×	1.37×	1.53×
	34B	1.03×	1.18×	1.28×
Radix Attention’s A/F-LR	7B	1.12	1.89	2.50
	34B	0.48	0.86	1.16
DEFT-Flatten’s A/F-LR	7B	0.89	1.09	1.25
	34B	0.42	0.57	0.67

Ablation: Different GPUs. See Table 19. DEFT-Flatten can have obvious speedup in RTX 4090 as well because the memory hierarchy of GPUs is nearly the same— large but slow global memory and small but fast shared memory.

Table 19: [Different GPUs] Speedup of DEFT in average attention latency (second) with NVIDIA RTX 4090 (24GB) for LLama3-8B model(GQA). Radix Attention is the best baseline in end-to-end latency.

Memory	Method	Few-shot Prompting-b=30	Multi-Step Reasoning- <i>Sorting</i>	Speculative Decoding-t=64
Paged	Radix Attention	4.26	26.36	33.63
	DEFT-Node-Chunk	3.07	24.61	15.39
	DEFT-Flatten	2.95	23.86	14.04
Attention Speedup over the best wall-clock		1.44×	1.10×	2.40×

Ablation: Different Model Architectures. See Table 20 and Table 21. DEFT-Flatten can both accelerate the attention computation of LLM models with different architectures (MHA and GQA) significantly.

Table 20: [Different Model Architectures(GQA)] Speedup of DEFT in average attention latency (second) with NVIDIA A100(80GB) for Codellama-34B model(GQA). Radix Attention is the best baseline in end-to-end latency.

Memory	Method	Few-shot Prompting-b=30	Multi-Step Reasoning- <i>Sorting</i>	Speculative Decoding-t=64
Paged	Radix Attention	16.85	95.14	164.33
	DEFT-Node-Chunk	16.15	103.15	81.74
	DEFT-Flatten	9.62	84.30	48.76
Attention Speedup over the best wall-clock		1.75×	1.13 ×	3.37×

Table 21: [Different Model Architectures(MHA)] Speedup of DEFT in average attention latency (second) with NVIDIA A100(80GB) for Codellama-7B model(MHA). Radix Attention is the best baseline in end-to-end latency.

Memory	Method	Few-shot Prompting-b=30	Multi-Step Reasoning- <i>Sorting</i>	Speculative Decoding-t=64
Paged	Radix Attention	12.39	53.96	96.55
	DEFT-Node-Chunk	10.12	54.20	48.96
	DEFT-Flatten	8.24	43.91	36.48
Attention Speedup over the best wall-clock		1.50×	1.23×	2.65×

A.8 DEFT-NODE ALGORITHM

Algorithm 1 DEFT-Node Algorithm-Phase 1: QKV Preparation.

Input: query $Q \in R^{(b_q, d)}$, Key cache list $KL = (K_0, \dots, K_{N-1})$, Value cache list $VL = (V_0, \dots, V_{N-1})$ for each sequence node in the tree, where N is the total number of sequences in a tree, and Tree T with its topology information.

for each q in Q with its global index idx **do**

*/*Get KV indices of all prefixes' for a query.*/*

$QMapKV[idx] = \text{GetPrefixKVIndices}(q, KL, VL, T)$

end for

for each seq's KV cache K_i, V_i in KL, VL with its KV indice i **do**

*/*Group each sequence's KV with all queries that share it.*/*

$Q_i = \text{GroupQueryToKV}(Q, K_i, V_i, T) \in R^{b_i, d} \subset Q$

$KVMapQ[i] = Q_i$

end for

Return $QMapKV, KVMapQ$

DEFT-Node has two phases-**Phase 1-QKV Preparation** and **Phase 2-Attention Calculation**.

Phase 2-Attention Calculation of DEFT has two stages.

1. **Stage 1: Calculate Partial Attentions.** We will apply Flash Attention of all QKV groups obtained after **Phase 1-QKV Preparation** of DEFT, to get partial attention and LogSumExp.
2. **Stage 2: Global Reduction.** We will remap partial attention and LogSumExp based on each query, and get final attention based on global reduction similar to Flash-Decoding (Dao et al., 2023).

Algorithm 2 DEFT-Node Algorithm-Phase 2: Attention Calculation.

```

Input: query  $Q \in R^{(b_q, d)}$ , Key cache list  $KL = (K_0, \dots, K_{N-1})$ , Value cache list  $VL = (V_0, \dots, V_{N-1})$  for each sequence node in the tree, where  $N$  is the total number of sequences in a tree, and Tree  $T$  with its topology information. QKV group information  $QMapKV$ ,  $KVMapQ$  from QKV Preparation Phase.
for each  $q$  in  $Q$  with its global index  $idx$  do
  /*Allocate to store LogSumExp of  $Q@K^T$  grouped by query.*/
   $LogSumExp[idx] = \{\}$ 
  /*Allocate to store partial results of  $SoftMax(Q@K^T)V$  for each query.*/
   $O[idx] = \{\}$ 
end for
/*Allocate space for output after reduction.*/
 $FO = (0)_{b_q \times d} \in R^{(b_q, d)}$ 
for each seq's KV cache  $K_i, V_i \in R^{(b_{kv}, d)}$  in  $KL, VL$  with its KV indice  $i$  do
  # Unroll for loop to SMs
   $Q_i = KVMapQ[i] \in R^{(b_i, d)}$ 
  /*Get partial attention  $o_i$  for each QKV group, LogSumExp  $lse_i$  of  $Q@K^T$  in row for reduction.*/
   $o_i, lse_i = \text{FlashAttention}(Q_i, K_i, V_i)$ 
   $\in R^{(b_i, d)}, R^{b_i}$ 
  /*Map the partial results back to each query for reduction.*/
  for each query  $q$  in  $Q_i$  with its group index  $gp\_idx$  and global index  $idx$  in  $Q$  do
    if  $i \in QMapKV[idx]$  then
       $LogSumExp[idx].append(lse_i[gp\_idx])$ 
    end if
  end for
end for
for each  $q$  in  $Q$  with its global index  $idx$  do
  # Unroll for loop to SMs
  if  $\text{len}(O[idx]) == \text{len}(QMapKV[idx])$  then
    /*Global reduction after collecting all partial results from QKV groups that contains  $q$ .*/
     $LSE_{cat} = \text{CatTensor}(LogSumExp[idx])$ 
     $LSE_{max} = \text{RowMax}(LSE_{cat})$ 
     $Mid\_L = 0, Mid\_O = 0^{(1, d)}$ 
    for each  $lse_j$  in  $LogSumExp[idx]$  do
       $new\_exp = e^{lse_j - LSE_{max}}$ 
       $Mid\_L = Mid\_L + new\_exp$ 
    end for
    for each  $lse_j, o_j$  in  $LogSumExp[idx], O[idx]$  do
       $new\_exp = e^{lse_j - LSE_{max}}$ 
       $Mid\_O = Mid\_O + new\_exp @ o_j / Mid\_L$ 
    end for
     $FO[idx] = Mid\_O$ 
  end if
end for
Return  $FO$ 

```

A.9 DEFT-FLATTEN ALGORITHM

The algorithm (noted as DEFT-Node) in Appendix A.8 adopts a node-granularity split strategy, which is quite simple. However, when the token lengths of different nodes in a decoding tree are very unbalanced, it might introduce inefficient calculation due to the unbalanced workload in on-chip SMs of GPUs.

Therefore, we can split the decoding tree in a more balanced way—in subtree-granularity. We show the DEFT-Flatten algorithm as follows, which also consists of two stages similar to DEFT-Node.

Algorithm 3 DEFT-Flatten Algorithm-Phase 1: QKV Preparation.

Input: query $Q \in R^{(b_q, d)}$, Key cache list $KL = (K_0, \dots, K_{N-1})$, Value cache list $VL = (V_0, \dots, V_{N-1})$ for each sequence node in the tree, where N is the total number of sequences in a tree, and Tree T with its topology information. Subtree size S_t , which means each subtree after tiling contains at most S_t tokens.

*/*Evenly slice/blockwise the Tree KV cache (with n_T tokens in the tree) to subtrees.*/*

SubInfo, KSub, VSub = Slice(KL, VL, S_t , T)

*/*Notes: (1) subtree number $m = \text{Ceil}(n_T/S_t)$;*

(2) subtrees' KV cache $KSub = (Kb_0, \dots, Kb_{m-1})$, $VSub = (Vb_0, \dots, Vb_{m-1})$;

*(3) subtree information $SubInfo = (Sb_0, \dots, Sb_{m-1})$, where each subtree i has $Sb_i = (\text{ofs}_0, \dots, \text{ofs}_{n_{b_i}-1})$ to record the offset of each node in the subtree KV cache, with n_{b_i} as the total number of nodes in subtree i . */*

for each subtree's KV cache Kb_i, Vb_i in $KSub, VSub$ with its subtree ID i **do**

*/*Group each subtree's KV with all queries that share it.*/*

$Q_i = \text{GroupQueryToKV}(Q, Kb_i, Vb_i, T) \in R^{b_i, d} \subset Q$

$KVMapQ[i] = Q_i$

for each query q in Q_i with a global index idx in Q **do**

$QMapKV[idx].append(i)$

end for

*/*Add a causal mask as different nodes in a subtree could be shared by different queries.*/*

$CausalMask[i] = \text{GetBitMask}(Q_i, Kb_i, Vb_i, T) = (CM_0, \dots, CM_{n_{b_i}-1})$

 where n_{b_i} is the total number of nodes in the subtree, and CM_i is a 64-bit int bit mask for node i .

*/*E.g, 100....00 with 1 in bit 0, means the $Q_i[0]$ does not share KV cache of node i in the subtree.*/*

end for

Return QMapKV, KVMapQ, CausalMask, SubInfo

Algorithm 4 DEFT-Flatten Algorithm-Phase 2: Attention Calculation.

Input: query $Q \in R^{(b_q, d)}$, Key cache list in subtree-granularity $KSub = (Kb_0, \dots, Kb_{m-1})$, Value cache list in subtree $VSub = (Vb_0, \dots, Vb_{m-1})$ for m subtrees after tiling based on Tree T with its topology information. QKV group information $QMapKV$, $KVMapQ$, causal mask $CausalMask$ and subtree information $SubInfo$ from **QKV Preparation Phase**.

for each q in Q with its global index idx **do**

*/*Allocate to store LogSumExp of $Q@K^T$ grouped by query.*/*

$LogSumExp[idx] = \{\}$

*/*Allocate to store partial results of $SoftMax(Q@K^T)V$ for each query.*/*

$O[idx] = \{\}$

end for

*/*Allocate space for output after reduction.*/*

$FO = (0)_{b_q \times d} \in R^{(b_q, d)}$

for each subtree's KV cache $Kb_i, Vb_i \in R^{(b_{kv}, d)}, R^{(b_{kv}, d)}$ in $KSub, VSub$ with subtree ID i **do**

Unroll for loop to SMs

$Q_i = KVMapQ[i] \in R^{(b_i, d)}$

*/*Reconstruct mask for attention calculation based on $CausalMask$ and $SubInfo$ */*

$bitmask = CausalMask[i] \in R^{n_{b_i}}$, where n_{b_i} is the total number of nodes for subtree i .

$SubOfst = SubInfo[i] \in R^{n_{b_i}}$

$mask = ReconstructMask(bitmask, SubOfst) \in R^{(b_i, b_{kv})}$

*/*Get partial attention o_i for each QKV group, LogSumExp lse_i of $Q@K^T$ in row for reduction.*/*

$o_i, lse_i = FlashAttention(Q_i, Kb_i, Vb_i, mask)$

$\in R^{(b_i, d)}, R^{b_i}$

*/*Map the partial results back to each query for reduction.*/*

for each query q in Q_i with its group index gp_idx and global index idx in Q **do**

if $i \in QMapKV[idx]$ **then**

$LogSumExp[idx].append(lse_i[gp_idx])$

end if

end for

end for

for each q in Q with its global index idx **do**

Unroll for loop to SMs

if $len(O[idx]) == len(QMapKV[idx])$ **then**

*/*Global reduction after collecting all partial results from QKV groups that contains q .*/*

$LSE_{cat} = CatTensor(LogSumExp[idx])$

$LSE_{max} = RowMax(LSE_{cat})$

$Mid_L = 0, Mid_O = 0^{(1, d)}$

for each lse_j in $LogSumExp[idx]$ **do**

$new_exp = e^{lse_j - LSE_{max}}$

$Mid_L = Mid_L + new_exp$

end for

for each lse_j, o_j in $LogSumExp[idx], O[idx]$ **do**

$new_exp = e^{lse_j - LSE_{max}}$

$Mid_O = Mid_O + new_exp @ o_j / Mid_L$

end for

$FO[idx] = Mid_O$

end if

end for

Return FO
