E^2 : Easy Regional Contrastive Learning of Expressive Fashion Representations




Figure 1: Model performance on downstream tasks. The first row shows the direct application of our model in cross-modal retrieval. The second row shows that, when replacing the CLIP encoders with ours in existing SOTA models in *zero-shot* text-guided image retrieval and fashion image captioning, their results can be further improved notably. (We show R@1 results for cross-modal retrieval, average R@10 for text-guided image retrieval, and B@4 for image captioning.)

Abstract

When learning vision-language models (VLM) for the fashion domain, most existing works design new architectures from vanilla BERT with additional objectives, or perform dense multi-task learning with fashion-specific tasks. Though progress has been made, their architecture or objectives are often intricate and the extendibility is limited. By contrast, with simple architecture (comprising only two unimodal encoders) and just the contrastive objective, popular pre-trained VL models (e.g., CLIP) achieve superior performance in general domains, which are further easily extended to downstream tasks. However, inheriting such benefits of CLIP in the fashion domain is non-trivial in the presence of the notable domain gap. Empirically, we find that directly finetuning on fashion data leads CLIP to frequently ignore minor yet important details such as logos and composition, which are critical in fashion tasks such as retrieval and captioning. In this work, to maintain CLIP's simple architecture and objective while explicitly attending to fashion details, we propose E^2 : Easy Regional Contrastive Learning of Expressive Fashion Representations. E^2 introduces only a few selection tokens and fusion blocks (just 1.9% additional parameters in total) with only contrastive losses. Despite lightweight, in our primary focus, cross-modal retrieval, E^2 notably outperforms existing fashion VLMs with various fashion-specific objectives. Moreover, thanks to CLIP's widespread use in downstream tasks in general domains (e.g., zero-shot composed image retrieval and image captioning), our model can easily extend these models from general domain to the fashion domain with notable improvement (Fig. 1). To conduct a comprehensive evaluation, we further collect data from Amazon Reviews to build a new dataset (Fig. 4) for cross-modal retrieval in the fashion domain.



Figure 2: Illustration of domain gap and attention results of CLIP and E^2 . General domain data often consist of a short caption which describes *a few* objects in an image, while fashion data come with description and meta information (tag entities) of a *single* product. **CLIP**: Image Tokens with maximum attention values (in each attention head) with the global token are marked yellow. E^2 : Selected image tokens by selection tokens during the second stage are colored. Blue: Brand. Orange: Season, Red: Sub-category. Green: Composition.

1 Introduction

There has been a long research line for vision-language learning in general domain [15, 34, 19, 23, 26, 40, 52, 53]. Recently, cross-modal retrieval in fashion domain is receiving increasing attention [10, 27, 12, 56, 13, 4, 38, 22, 14, 12]. Most existing fashion vision-language models (VLM) [12, 38, 14, 10, 12, 56] design new vision-language models based on vanilla BERT [6].

Existing studies commonly train BERT-based models with Masked Language Modeling (MLM), (Image-Text Matching) ITM, Image-Text Contrastive Learning (ITC), or Masked Image Modeling (MIM) to their specific architectures. Various techniques tailored to fashion domain have been proposed, including learning extra fashion- specific tasks, new attention mechanism [38], or additional modules for fashion feature learning [14]. FashionSAP [14] and FAME-ViL [13] perform a fashionspecific multi-task learning with various fashion tasks in addition to cross-modal retrieval, such as category recognition. However, the learning of existing BERT-based or multi-task fashion VLMs is often intricate with their complex architecture or additional fashion-specific objectives. By contrast, with simple architecture that comprises only two unimodal transformer encoders, and a single contrastive learning objective, contrastive language-image pre-training models such as CLIP [34] exhibit outstanding performance from cross-modal retrieval to a wide range of downstream tasks [24, 42, 20, 33]. Motivated by the simplicity and effectiveness of CLIP, we look forward to learning a model that inherits such benefits of CLIP in the fashion domain, which could be simple, lightweight while highly effective. While directly finetuning CLIP (FashionCLIP [4]) is an intuitive solution, it is deficient in presence of the notable domain shift [55]. Consequently, Ma et al., [27] uses CLIP as backbone and improves it by using additional text encoders to mitigate the word ambiguity in fashion language. However, they ignore the uniqueness of visual learning in fashion domain.

Different from data in general domain, product images and descriptions in fashion domain are unique in several aspects. As illustrated in Fig. 2, in general domain, an image contains only a few distinctive objects, and text descriptions are more concise and general. However, in fashion domain, a product image usually includes only one foreground object but with rich details. Besides, the fashion text often provides a group of metadata (tag entities) [16, 36], such as Composition, Brand, Description, Sub-category, etc. When directly finetuning CLIP on fashion data, we find it tends to give more attention to regions that are closer to a global view, e.g., dark regions in dark clothing (Fig. 2 and 14). Consequently, it misses details associated with tag entities such as composition and logo, which represent more of a local view and are critical for distinguishing visually similar items.

To quantify the capability of visual representation in recognition of product details, we design an exploratory entity classification task based on *linear probing*: fitting a linear classifier on image embeddings from different models respectively, with tag entities used as labels. Results in Fig. 3 show that, the classifier which learns from fine-tuned CLIP (CLIP-FT) embeddings are less effective, **indicating that CLIP-FT embeddings contain less entity-related information, i.e., CLIP-FT is ineffective in extracting entity-related information from fashion images.** Details are available in Appendix E, where we provide a more comprehensive analysis.



Figure 4: Comparison of FashionGen [36] and AmazonFashion (Ours), which is notably different in size, diversity, language style and image scope (close-up shots of products are included). We compare it with more datasets [7, 51], and show more details (e.g., clustering [52]) in Appendix D.

Then it is natural to ask: is it possible to have a CLIP image encoder that learns richer visual representations towards tag entities without eroding its learnt knowledge?

Towards this end, we propose our model: E^2 : Easy Regional Contrastive Learning of Expressive Fashion Representations. Without modifying the Vision Transformer (ViT) [9] structure of the image encoder, E^2 learns richer representations with the

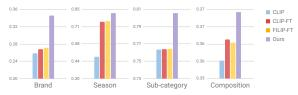


Figure 3: Linear Probing Results on FashionGen. The more informative embeddings are, the higher accuracy a classifier obtains.

guidance of region contrastive loss. Meanwhile, it explicitly pays more attention to details in images by selecting most relevant image patch tokens that contain rich detailed information and fusing them with selection tokens during the forward propagation in ViT. Our contributions are follows:

(1) We first reveal that the image encoder of pre-trained CLIP is biased towards visually dominant regions of a product and consequently ignores small but critical details *when directly fine-tuned on fashion domain*. Furthermore, we present the first simple yet effective solution to this problem by allowing the model to learn more fine-grained visual representations towards tag entities. (2) Motivated by the observation in (1), we propose a concise regional contrastive learning framework comprising only two unimodal encoders and just contrastive learning objectives, while it learns richer visual representations. (3) We conduct extensive experiments with existing benchmark datasets, including our new benchmark dataset (Fig. 4) for fashion *cross-modal retrieval*, which differs from the popular benchmark FashionGen [36] in notably larger size, a wider variety of brands and products, more concise and general descriptions, and more diverse image scopes, making it more challenging and more practical. (4) Inheriting the benefits of the widely used CLIP, our model can easily extend models from general domain to the fashion domain with notable improvement (Fig 1) in downstream tasks (e.g., zero-shot composed image retrieval and image captioning).

2 Related Work

Text and Image Matching. Text and image matching aims to semantically align the text and image. Various BERT-based vision-language models (VLM) [40, 26, 41, 25, 14, 12, 10] are proposed towards this end. Different from previous studies, CLIP [34] introduces a large-scale vision language pre-training framework, which learns from 400 million image-text pairs with contrastive learning. Despite of the simplicity of its structure, CLIP is surprisingly effective in visual-language learning and various downstream tasks [24, 42, 20].

Fashion Cross-modal Retrieval. Different from general domain, the fashion data involves large amount of domain-specific information with richer details than data from general domain, such as the brand, material, texture, composition, various of minute design differences, etc. Besides, the fashion text is composed of description and a group of tag entities (meta information), which describes the meta information of products, such as its sub-category, season, brand, to name a few. Wang et al. [45] enhances the task with knowledge graph [17, 37, 31]. A line of research pre-trains BERT-based models [10, 56, 12, 14, 12] that are tailored for fashion data. Fame-ViL [13] and FashionSAP [14] further formulate a multi-task learning framework with extra fashion-specific objectives. Different from existing BERT-based models, Chia et al. [4] and Ma et al. [27] are built upon powerful CLIP. While Chia et al. [4] directly finetune CLIP for continual learning [32] with fashion data, Ma et al. [27]

improve its language learning with additional text encoders to diminish word ambiguity. However, they do not consider the visual discrepancy. To better learn from fashion images, which contain richer detailed information, we improve CLIP from the perspective of visual learning, enabling its image encoder to learn more fine-grained representations for better image-text alignment.

Zero-shot Text-guided Image Retrieval. In Text-guided Image Retrieval (TGIR), also known as compositional image retrieval (CIR), users perform interactive dialogue to refine a given query image toward retrieving specific items. Classic models often employ custom models that project text-image pairs into a common embedding space. With the advance of VL foundation models (e.g., CLIP), interest in CIR has surged, especially in zero-shot settings without task-specific models [20]. We show that when combined with E^2 , which learns more fine-grained representations towards fashion product details, their performances can be further improved.

Zero-shot Image Captioning. Zero-shot captioning [3, 46, 1, 42, 50, 24, 30] aims to generate image/video captions without human-annotated data. Different from above works, built upon CLIP, DeCap [24] and CapDec [30] use text-only data to train a decoder from scratch. We show that when combined with E^2 , which learns more fine-grained representations towards fashion product details, their performances can be further improved.

We provide a detailed discussion on our innovation compared with existing works in Appendix G.

3 Methodology

3.1 Contrastive Language-Image Pre-training

Instead of learning from predicting a fixed set of predetermined object categories, i.e., the classification task, CLIP (Contrastive Language-Image Pre-training) [34] directly learns visual representations from raw text, and it is trained on 400 million image-text pairs with contrastive learning. Specifically, given a batch of N image-text pairs $\{(I_i, T_i)\}_{i=1}^N$, images and texts are encoded as d-dimensional embeddings by the image encoder $h^I(\cdot)$ and the text encoder $h^T(\cdot)$. Denote the image embedding and text embedding as z_i^I and z_i^T , respectively. During training, CLIP learns image-text matching from of $N \times N$ possible combinations by maximizing the similarity scores of N matched pairs while minimizing the scores of the rest $N^2 - N$ mismatched pairs. The cosine similarity score of an image-text pair is calculated as $z_i^I \odot z_i^T$, $(i, j \in \{1, 2, ..., N\})$. In practice, CLIP optimizes a cross-entropy loss over the $N \times N$ similarity scores matrix, namely contrastive loss, denoting as:

$$\mathcal{L}_{contra}(\{(\boldsymbol{z}_{i}^{I}, \boldsymbol{z}_{i}^{T})\}_{i=1}^{N}) = \mathcal{L}_{I2T} + \mathcal{L}_{T2I},$$
(1)
where $\mathcal{L}_{I2T} = -\frac{1}{N} \sum_{i=1}^{N} \log \frac{\exp(\boldsymbol{z}_{i}^{I} \cdot \boldsymbol{z}_{i}^{T}/\tau)}{\sum_{i=1}^{N} \exp(\boldsymbol{z}_{i}^{I} \cdot \boldsymbol{z}_{i}^{T}/\tau)},$ and $\mathcal{L}_{T2I} = -\frac{1}{N} \sum_{i=1}^{N} \log \frac{\exp(\boldsymbol{z}_{i}^{T} \cdot \boldsymbol{z}_{i}^{I}/\tau)}{\sum_{i=1}^{N} \exp(\boldsymbol{z}_{i}^{T} \cdot \boldsymbol{z}_{i}^{T}/\tau)},$

 τ is the temperature scalar. CLIP proves its effectiveness on various tasks in general domain. However, when adapting it to fashion domain, it is particularly difficult for CLIP to effectively learn from the fashion data due to its uniqueness in richer details and more compact layout. To overcome the challenges, we make full use of tag entities and learn more fine-grained representations with explicit (1) token fusion and selection, and (2) region contrastive learning.

3.2 Regional Contrastive Learning of Fashion Representations

We present details of our framework, Easy Regional Contrastive Learning of Expressive Fashion Representations (E^2) in Fig. 5. The core idea of E^2 is "Easy" and "Expressive": it inherits the (1) simple design of CLIP with only a few inserted fusion blocks and selection tokens in the vision encoder, and (2) the simple learning objective: only contrastive learning objectives are used. Yet E^2 is more effective than existing large fashion VLMs with various objectives.

In the following, we first describe the overall framework of E^2 , and then introduce the selection tokens, which are key elements for our (1) token fusion and selection, and (2) region contrastive learning. After that, we explain each component and finally summarize the whole training process.

Framework. We build E^2 upon CLIP [34], where we keep its text encoder unchanged and facilitate its image encoder with proposed selection tokens, fusion blocks and region contrastive loss. Similar to CLIP, given an image-text pair, E^2 learns one global embedding for each for the calculation of similarities for contrastive learning.

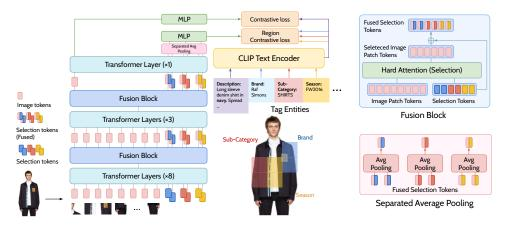


Figure 5: (a) **Framework.** E^2 contains an image encoder and a text encoder. The image encoder consists of CLIP transformer layers with inserted fusion blocks, where selection tokens update themselves with most relevant image tokens. After the second stage of token fusion, only the global image token and selection tokens are kept as input for the last transformer layer. Selection tokens further learn entity-specific knowledge with region contrastive loss. (b) **The Architecture of Fusion Block.** In fusion block, each selection token selects one most relevant image patch tokens and update itself with the averaged embedding of itself and the selected token. (c) **Visualization**. Logo is covered by blue masks. Front zipper area indicates its season (Fall/Winter 2016) and left front area with sleeves suggest the sub-category (shirts). Note that the figure is only for illustration, in experiments, we consider C = 4 tag entities and assign S = 2 selections for each.

Selection Tokens. Given an image, it is first split into P non-overlapping patches, which are linearly projected into a latent space, denoted as $\{p_i\}_{i=1}^{P}$. In addition to P image tokens, we further propose a set of *selection tokens* categorized into C categories, with S tokens for each sub-category, denoted as $\{s_i\}_{i=1}^{C \times S}$. For instance, for the image encoder in Fig. 5, C = 3 and S = 2, The two blue, red and yellow selection tokens are associated with the tag entity *Brand*, *Sub-category* and *Season*, respectively. To capture detailed information in image patches, each selection token updates itself with one most relevant image token in fusion block. Note that selection tokens are supervised by the region contrastive loss. We will discuss it later in this section.

Multi-Stage Image Token Fusion and Selection. To learn more fine-grained visual representations with the help of tag entities in fashion language, we use a group of selection tokens to iteratively select most informative images tokens and merge themselves with the selected ones. In this way, selection tokens contain rich information about the details of their associated tag entities. For more fine-grained interactions, we drop less informative image tokens and only keep the global embedding and selection tokens as the input of the *last* transformer layer. As shown in Fig. 5, we perform a multi-stage token fusion and selection to obtain the final global embedding. Given an image, we first obtain P image tokens $\{p_i\}_{i=1}^{P}$. Then they are concatenated with a set of selection tokens $\{s_i\}_{i=1}^{C \times S}$ and input to the image encoder, where we perform a multi-stage token fusion and selection. In each stage, input tokens sequentially go through a few transformer layers and a fusion block. Formally, suppose there are L stages, and during the l-th stage, we denote the input tokens as $\{p_i^l\}_{i=1}^{P}$ and $\{s_i^l\}_{i=1}^{C \times S}$. The information propagation with each group of transformer layers is performed:

$$\{\hat{p}_{i}^{l}\}_{i=1}^{P}, \{\hat{s}_{i}^{l}\}_{i=1}^{C \times S} = \text{Transformer}([\{p_{i}^{l}\}_{i=1}^{P}; \{s_{i}^{l}\}_{i=1}^{C \times S}]),$$
(2)

where [;] means concatenation. Then the obtained image and selection tokens are fed to the fusion block, where each selection token selects one most related image token and updates the embedding of itself with the selected image token:

$$\{\boldsymbol{p}_{i}^{l+1}\}_{i=1}^{P}, \{\boldsymbol{s}_{i}^{l+1}\}_{i=1}^{C\times S} = \text{FusionBlock}([\{\hat{\boldsymbol{p}}_{i}^{l}\}_{i=1}^{P}; \{\hat{\boldsymbol{s}}_{i}^{l}\}_{i=1}^{C\times S}]),$$
(3)

After that, the output tokens serve as input tokens for stage l+1 if it is not the last stage. After obtaining the output tokens from the last stage L (via Eq. 3 with l=L), we only keep the global embedding p_0^{L+1} and selection tokens $\{s_i^{L+1}\}_{i=1}^{C\times S}$ as the input to the last transformer layer. To enrich the global embedding with fine-grained features related to given tag entities, we enforce it to

focus on interacting with informative selection tokens by dropping less relevant image tokens to avoid their distractions. This step is critical for the image encoder to effectively learn more fine-grained visual representations with tag entities. As shown in Fig. 5(a), the last transformer layer is applied on the kept tokens to obtain \hat{p}_0^{L+1} . Finally, the global image embedding z^I is obtained by applying a MLP to it:

$$\hat{p}_{0}^{L+1} = \text{Transformer}([p_{0}^{L+1}; \{s_{i}^{L+1}\}_{i=1}^{C \times S}]), \text{ and } \boldsymbol{z}^{I} = \text{MLP}(\hat{p}_{0}^{L+1}).$$
(4)

Fusion Block. In fusion blocks, selection tokens are fused with their most relevant image patch tokens to enrich themselves with entity-specific (e.g., brand, composition, etc.) visual information. Given a group of image patch tokens $\{p_i^l\}_{i=1}^P$, denoting as a matrix P^l , and a group of selection tokens $\{s_i^l\}_{i=1}^{C \times S}$, denoting as a matrix S^l , we use selection tokens as queries to select the most relevant image tokens, which we call *hard attention*. For each selection token, it is updated by averaging itself with the selected image patch token. Specifically, denoting Q^l , K^l and V^l are linear projections of S^l and P^l respectively: $Q^l = W_q S^l$, $K^l = W_k P^l$ and $V^l = W_v P^l$. Attention weight matrix A^l is calculated by:

$$\boldsymbol{A}_{i,j}^{l} = \frac{\exp\left(\boldsymbol{Q}_{i,:}^{l}\boldsymbol{K}_{:,j}^{l} + \gamma_{i}\right)}{\sum_{k=1}^{P}\exp\left(\boldsymbol{Q}_{i,:}^{l}\cdot\boldsymbol{K}_{:,k}^{l} + \gamma_{k}\right)}$$
(5)

where γ_i is the i.i.d random sample drawn from the Gumbel(0, 1) distribution. To explicitly select one most similar image patch token for each selection token, we reformulate the attention weight matrix by turning each row $A_{i,:}$ into a one-hot representation with assigning one to the term with highest similarity score and zero to the rest. As the *argmax* operation is not differentiable, we use the gumbel-softmax and straight-through trick [8, 44, 48]:

$$\hat{A}_{i,:}^{l} = \text{one-hot}(\operatorname*{argmax}_{j} A_{i,j}^{l}) + A_{i,:}^{l} - \operatorname{stop}(A_{i,:}^{l}),$$
(6)

where the operator stop stops the gradients propagation. With one-hot vectors in the attention weight matrix A^l , each selection token can pick up one corresponding image patch token and update itself with the selected one via:

$$\mathbf{S}_{i,:}^{l+1} = \mathbf{S}_{i,:}^{l} + \mathbf{V}_{i,:}^{l} \mathbf{A}^{l}.$$
(7)

In fusion blocks of different stages, selection tokens constantly select most relevant image tokens explicitly and enrich the representations of themselves with selected token embeddings for better selection and fusion in the next stage.

At the last stage, the output of the fusion block only contains selection tokens, which already contain rich fine-grained information about associated tag entities (i.e., *brand*, *composition*, *season* and *categories*, etc.). They are input to the last transformation layer with the global image token, so that the global token can effectively interact with them without distractions from irreverent patch tokens. In this way, the global token better captures details of fashion images.

Region Contrastive Learning with Selection Tokens. As each selection token is associated with a tag entity and it aims to select most relevant image tokens in fusion blocks, selection tokens are further supervised with the region contrastive loss. Specifically, assume we have a group of selection tokens $\{s_i\}_{i=1}^{C \times S}$, which are categorized into C categories, with S tokens for each sub-category. For better illustration in this subsection, we reformulate them as $\{s_s^c\}$ where $c \in \{'brand', 'composition', ...\}$ (C categories in total) and $s \in \{1, 2, ..., S\}$. After going through the last transformer layer, each set of selection tokens $\{s_s^c\}_{s=1}^{S}$ with the same associated sub-category c is fed to its corresponding average pooling layer (Fig. 5 right), so that selection tokens from the same sub-category are formed to a more comprehensive and informative single pooled embedding s_{final}^c as:

$$\boldsymbol{s}_{final}^{c} = \operatorname{AvgPool}(\{\boldsymbol{s}_{s}^{c}\}_{s=1}^{S}), \ c \in \{\text{`brand', ...}\}.$$
(8)

Similar to the contrastive learning process with global image embeddings and global text embeddings introduced in section 3.1, each s_{final}^c learns to match the corresponding ground truth tag entity $z^{T(c)}$ via the region contrastive loss by replacing the global image embedding with the corresponding pooled selection token in Eq. 1:

$$\mathcal{L}_{region}(\{(\boldsymbol{z}_{i}^{T(c)}, \boldsymbol{s}_{final_{i}}^{c})\}_{i=1}^{N}) = \mathcal{L}_{I2T} + \mathcal{L}_{T2I}.$$
(9)

The region contrastive loss explicitly aligns each s_{final}^c with the corresponding ground truth tag entity $z^{T(c)}$ for sub-category c. With region contrastive loss, pooled selection tokens are distinguishable

Model	Ima R@1	age to R@5	Text R@10	Tex R@1	t to Ir R@5	nage R@10	SumR	MeanR@1	Model	Im R@1	age to R@5	Text R@10	Tex R@1	t to In R@5	nage R@10	Suml
ALBEF [22]	41.7	-	-	51.0	-	-	-	46.2	CLIP-VPT [18]	15.7	43.1	60.0	16.6	43.3	59.4	238.1
SyncMask [38]	55.4	-	-	64.0	-	-	-	59.7	FashionBert [10]	23.9	46.3	52.1	26.7	46.4	55.7	251.1
FashionSAP [14]	54.3	77.3	83.2	62.8	83.9	90.6	451.8	58.5	KaleidoBert [56]	27.9	60.0	68.3	33.8	60.6	68.5	319.1
FashionViL [12]	42.8	71.5	80.6	51.3	75.4	84.7	406.5	47.1	FaD-VLP [28]	64.3	86.8	93.5	58.7	84.5	91.6	479.7
FashionCLIP [4]	54.3	85.5	92.8	54.4	85.9	92.3	465.2	54.4	FAME-ViL [13]	65.9	91.9	97.2	62.9	87.4	93.5	498.8
FILIP-FT* [49]	55.5	86.1	93.2	55.8	86.5	93.1	470.2	55.7	FILIP-FT* [34]	68.1	95.0	98.5	65.3	93.6	98.2	518.7
CLIP-FT [34]	55.2	85.7	92.9	55.4	86.2	92.9	468.2	55.3	CLIP-FT [34]	67.4	94.1	98.2	65.0	93.2	98.0	515.9
Ours	62.8	89.7	95.3	64.5	90.1	95.5	497.9	63.7	Ours	76.2	96.8	99.1	73.1	95.3	99.1	538.0

Table 1: Retrieval performances (full evaluation) on Table 2: Retrieval performances (sample-100 Fashion-Gen. (*) denotes results from our implementer evaluation) on Fashion-Gen. (*) denotes retation. As the code and pre-trained model of FILIP sults from our implementation. are not released yet, we implemented the model and

initialize it with pre-trained CLIP weights.

towards tag entities, which means learnable selection tokens can effectively select and fuse themselves with tag entity-specific image patch tokens given fashion images. Finally, the global image embedding learns more fine-grained representation by: (1) interactions with these selection tokens in transformer layers, and (2) explicit token selection process before the last transformer layer, which filters less relevant patch tokens and helps the global embedding to concentrate more on certain regions.

Remark. Some semantic segmentation models, e.g., Seg [39] and GroupViT [48] also involve additional tokens. But the usage is notably different. As their motivation is to group image tokens to larger objects, each image token is assigned to an additional token, where softmax is applied to *additional tokens*. Because our motivation is to pay more attention to details of an object, each additional (selection) token selects a most relevant image token, where softmax is applied to *image tokens*. We carefully discuss the differences in detail in Appendix H.

4 **Experiments**

Datasets. For a fair comparison, we first evaluate our model on the benchmark dataset Fashion-Gen [36], following existing works [10, 56, 12, 27]. Besides, we also collect text descriptions and product images in fashion domain from Amazon Reviews [29] and build a large-scale fashion dataset which contains 1.3M image-text pairs, where we use 910K and 390K pairs for training and test, respectively. It is a more challenging dataset as the text descriptions are briefer and more general than FashionGen. We refer this dataset as AmazonFashion. More details are available in Appendix D.

Settings. E^2 is initialized from the pre-trained CLIP [34] (ViT-B-32 [9]) We use two selection tokens for each tag entity (S = 2), as Fig. 5 shows. We present the validation of this choice in later experiments. More detailed configuration and hyper-parameter setting are available in Appendix A.

Evaluation. Our model is evaluated in various downstream tasks. For retrieval tasks, we perform two kinds of evaluations. The positive candidate is the ground truth item, while the negative candidates are either 100 randomly sampled unmatched items (referred as sample-100 evaluation) or all unmatched items in the dataset (full evaluation). Following [10, 27], the evaluation metrics are Rank@1, Rank@5, Rank@10 and SumR=100(Rank@1 + Rank@5 + Rank@10).

Note that full evaluation, which is suggested by latest works [27, 12], is more challenging and practical and consistent with practical retrieval tasks. We compare with baselines with full evaluation unless they are not compatible with full evaluation, where we run Sample-100 evaluation instead.

4.1 Comparison with State-of-the-Art

Cross Model Retrieval. For full evaluation on FashionGen, we compare our model with existing fashion VLMs and finetuned CLIP-based models. To compare with more baselines which are not compatible with full evaluation, following [10, 56], we also do a Sample-100 evaluation. Because CLIP-FT and FILIP-FT outperform other baselines by a large margin, we compare E^2 with the two closest baselines on AmazonFashion with full evaluation. Table 1 shows E^2 notably outperforms other baselines in full evaluation, manifesting the effectiveness of paying more attention to certain regions



Figure 6: **T2I retrieval examples.** For each example, the query text is displayed on the left. The first row is the top-5 retrieval result by E^2 and the second row is the result by CLIP-FT. Ground truth is boxed in green. For each product image, its Composition (a) or Brand (b) is marked below. For top-1 retrieved item, we mark its tag entity red if it is not consistent with the query text.

that contain rich information about tag entities. Table 2 shows our model also outperforms baselines in sample-100 evaluation by a large margin. On the more challenging large-scale AmazonFashion dataset, E^2 consistently achieves better performance than competing baselines (Table 3).

In Fig. 6, we present examples of retrieval results by E^2 and CLIP to illustrate in which cases CLIP fails to differentiate minor differences towards visually similar products. In Fig. 6(a), both CLIP and E^2 retrieved visually similar black trousers. While E^2 ranks the ground truth sample first, CLIP ranks visually similar product higher without considering its composition. Fig. 6(b) shows E^2 ranks the Gucci backpack first by recognizing its logo at face while CLIP ranks the Kara backpack first incorrectly. More visualizations are available in Appendix B.

Zero-shot Image Captioning (ZS-IC). Built upon CLIP, E^2 can be easily extended to popular SOTA CLIP-based zero-shot image captioning models [24, 30]. DeCap [24] and CapDec [30] share similar high-level ideas: during training, a language decoder is trained to reconstruct the text input, where the CLIP text encoder serves as the encoder. During inference, with the CLIP image encoder, a given image is first encoded to a CLIP feature, which is later fed to the pre-trained decoder to generate captions. We train the decoder on text-only data from FashionGen but with our E^2 as the backbone encoder instead of CLIP. Results are shown in Tab. 4. As learnt features by E^2 contain more fine-grained information towards product specifications, generated captions with E^2 better matches ground truth captions, leading to high scores. We show the example in Fig 7. Vanilla DeCap tends to make more mistakes towards details, such as brand, composition. While our improved DeCap with E^2 constantly yields better results.

Zero-shot Text-guided Image Retrieval (ZS-TGIR). CIReVL [20] exploits pre-trained visionlanguage models (CLIP) alone with an LLM for ZS-TGIR without training. Similar to the case in ZS-IC, when replacing the CLIP encoders with E^2 , CIReVL is easily extended to fashion domain, consequently the model performance notably improves in Tab. 8.

Remark. EI-CLIP [27] and fine-grained CLIPs [49] are not necessarily our baselines, as our focuses are different and orthogonal to each other. Still we have a comparison to demonstrate the uniqueness and advantages of our model. Detailed results and discussions are presented in Appendix H.

4.2 Ablation and Further Analysis

To study the effectiveness of each module and how much each group of selection tokens contribute to the our model, we design ablation studies from the two perspective: architecture and selection tokens. Architecture. We first ablate fusion blocks, where the input and output of each transformer layer are

Model	Im	age to	Text R@10	Тех	nage	Sum D	
Model	R@1	R@5	R@10	R@1	R@5	R@10	Sum
FILIP-FT* [49]	6.2	17.8	25.8	6.2	18.1	25.9	100.0
CLIP-FT [34]	6.1	17.7	25.8	6.2	17.9	25.8	99.5
E^2 (Ours)	7.5	20.3	28.4	7.4	20.2	28.4	112.2

Model	B@4	С	М	R	S
CapDec [30], EMNLP'22	14.23	5.14	14.98	15.02	17.87
- CapDec w/ E^2	19.13	10.13	18.91	18.77	23.82
DeCap [24], ICLR'23	16.88	6.61	16.21	16.41	19.42
- DeCap w/ E^2	21.35	12.18	20.93	20.60	25.03

Table 3: Retrieval performances (full evaluation) Table 4: Zero-shot image captioning results on AmazonFashion. (*) denotes results from our on FashionGen with BLEU@4 (B), CIDEr (C), implementation.

METEOR (M), ROUGE (R).



Figure 7: **Zero-shot Image Captioning examples.** We mark the wrong captions red, and mark a caption green if it *exactly* matches the ground truth.

Method	Shirt		Dress		Toptee		Average	
Method	R@10	R@50	R@10	R@50	R@10	R@50	R@10	R@50
PALAVRA[5], ICCV'23 SEARLE[2], ECCV'22								
CIReVL, ICLR'24	28.36	47.84	25.29	46.36	31.21	53.85	28.29	49.35
CIReVL w/ E ² (Ours)	32.02	50.73	28.47	49.39	34.72	56.65	31.73	52.25

Model	Im	age to	Text	Text to Image			
Widdei	R@1	Ř@5	R@10	R@1	R@5	R@10	
Full method	62.8	89.3	95.3	64.5	90.1	95.5	
w/o Fusion Blocks		88.7	94.9	58.6		94.9	
w/o Select. Tokens w/o Region CL	55.2 56.3	85.7 86.5	92.9 93.4	55.4 56.2		92.9 93.2	
w/ FILIP backed	62.1	89.8	95.9	62.9	90.4	95.9	

Figure 8: Results on Fashion-IQ dataset

Figure 9: Ablations on FashionGen.

all of the image batch tokens and selection tokens. Without the explicit selection and fusion process in the fusion blocks, the selection tokens, which are supervised with region contrastive loss and carry rich information towards tag entities, are still interacting implicitly with image patch tokens and the global token in ViT layers. In this way, we assume that, even without fusion blocks, the global token still learns richer information about tag entities and lead to better retrieval performance. Then we are curious to see how much the explicit token selection and fusion process benefit the learning process, in addition to the potential improvements from this implicit interaction in transformer layers. Table 9 shows both modules are critical. We also ablate our region contrastive loss (RCL).

Group of Selection Tokens. We also study how each group of selection tokens contribute to the model performance. While all groups of selection tokens improve the model performance, their contributions are different. While Composition and Brand are more helpful, Season and Sub-category contribute slightly less. One potential reason is that they are easier to be visually distinguished than product texture and small logos, which especially require our fusion and selection process. We have detailed discussion on their effectiveness in Appendix F, and on parameter-efficiency in Appendix I.

Parameter Sensitivity. We also examine the impact of batch size, which has a significant influence on the performance of contrastive learning. E^2 consistency surpasses CLIP-FT across a range of batch sizes, with greater improvement over CLIP-FT as batch size decreases. We present detailed results and analysis in Appendix C.

Number of Selection tokens. In experiments, we use two selection tokens for each tag. It is reasonable as we are not selecting and fusing image patches in raw pixel space, instead, we conduct it with image patch (token) embeddings within ViT layers in contextual embedding space, where each token contains rich context/neighbor information. In fact, one token can already represent a large area if considering its neighbour information. Our choice of two tokens is empirically enough for all tags. We quantitatively validated this choice in Appendix I.

5 Limitations

Built upon the pre-trained foundation VL model (e.g., CLIP), E^2 could be bottlenecked by the qualify of its large-scale pre-training in general domain. Besides, as our regional contrastive learning with fusion blocks and selection tokens explicitly aligns regions in the input image with the corresponding tag entities from text, intuitively, the quality of the provided tag entities can influence our model performance. Although *in most cases*, fashion data contain such information (e.g., brand, composition etc.), it is still a limitation if only datasets with poor tag entities are available for finetuning.

6 Conclusion

In this paper, we propose a simple yet effective framework on learning fashion representations, and first emphasize the importance of learning fine-grained visual representations when applying CLIP to fashion domain. To achieve it, we further propose E^2 with selection tokens and region contrastive loss to enforce extra attention to details. Experimental results prove the effectiveness of E^2 .

Acknowledgement

The work is in part supported by the National Science Foundation under Grants IIS-2316306 and CNS-2330215, and a gift from Adobe.

References

- Jean-Baptiste Alayrac, Jeff Donahue, Pauline Luc, Antoine Miech, Iain Barr, Yana Hasson, Karel Lenc, Arthur Mensch, Katherine Millican, Malcolm Reynolds, et al. Flamingo: a visual language model for few-shot learning. Advances in Neural Information Processing Systems, 35:23716–23736, 2022.
- [2] Alberto Baldrati, Lorenzo Agnolucci, Marco Bertini, and Alberto Del Bimbo. Zero-shot composed image retrieval with textual inversion. In *Proceedings of the IEEE/CVF International Conference on Computer Vision*, pages 15338–15347, 2023.
- [3] Soravit Changpinyo, Piyush Sharma, Nan Ding, and Radu Soricut. Conceptual 12m: Pushing web-scale image-text pre-training to recognize long-tail visual concepts. In *Proceedings of the IEEE/CVF Conference on Computer Vision and Pattern Recognition*, pages 3558–3568, 2021.
- [4] Patrick John Chia, Giuseppe Attanasio, Federico Bianchi, Silvia Terragni, Ana Rita Magalhães, Diogo Goncalves, Ciro Greco, and Jacopo Tagliabue. Contrastive language and vision learning of general fashion concepts. *Scientific Reports*, 12(1):18958, Nov 2022.
- [5] Niv Cohen, Rinon Gal, Eli A Meirom, Gal Chechik, and Yuval Atzmon. "this is my unicorn, fluffy": Personalizing frozen vision-language representations. In *European conference on computer vision*, pages 558–577. Springer, 2022.
- [6] Jacob Devlin, Ming-Wei Chang, Kenton Lee, and Kristina Toutanova. Bert: Pre-training of deep bidirectional transformers for language understanding. arXiv preprint arXiv:1810.04805, 2018.
- [7] Xiao Dong, Xunlin Zhan, Yangxin Wu, Yunchao Wei, Michael C Kampffmeyer, Xiaoyong Wei, Minlong Lu, Yaowei Wang, and Xiaodan Liang. M5product: Self-harmonized contrastive learning for e-commercial multi-modal pretraining. In *Proceedings of the IEEE/CVF Conference on Computer Vision and Pattern Recognition*, pages 21252–21262, 2022.
- [8] Xuanyi Dong and Yi Yang. Searching for a robust neural architecture in four gpu hours. In *Proceedings of the IEEE/CVF Conference on Computer Vision and Pattern Recognition*, pages 1761–1770, 2019.
- [9] Alexey Dosovitskiy, Lucas Beyer, Alexander Kolesnikov, Dirk Weissenborn, Xiaohua Zhai, Thomas Unterthiner, Mostafa Dehghani, Matthias Minderer, Georg Heigold, Sylvain Gelly, et al. An image is worth 16x16 words: Transformers for image recognition at scale. arXiv preprint arXiv:2010.11929, 2020.
- [10] Dehong Gao, Linbo Jin, Ben Chen, Minghui Qiu, Peng Li, Yi Wei, Yi Hu, and Hao Wang. Fashionbert: Text and image matching with adaptive loss for cross-modal retrieval. In *Proceedings of the 43rd International* ACM SIGIR Conference on Research and Development in Information Retrieval, pages 2251–2260, 2020.
- [11] Shijie Geng, Jianbo Yuan, Yu Tian, Yuxiao Chen, and Yongfeng Zhang. Hiclip: Contrastive language-image pretraining with hierarchy-aware attention. *ICLR*, 2023.
- [12] Xiao Han, Licheng Yu, Xiatian Zhu, Li Zhang, Yi-Zhe Song, and Tao Xiang. Fashionvil: Fashion-focused vision-and-language representation learning. In *European Conference on Computer Vision*, pages 634–651. Springer, 2022.
- [13] Xiao Han, Xiatian Zhu, Licheng Yu, Li Zhang, Yi-Zhe Song, and Tao Xiang. Fame-vil: Multi-tasking vision-language model for heterogeneous fashion tasks. In *Proceedings of the IEEE/CVF Conference on Computer Vision and Pattern Recognition*, pages 2669–2680, 2023.
- [14] Yunpeng Han, Lisai Zhang, Qingcai Chen, Zhijian Chen, Zhonghua Li, Jianxin Yang, and Zhao Cao. Fashionsap: Symbols and attributes prompt for fine-grained fashion vision-language pre-training. In CVPR, 2023.
- [15] David R Hardoon, Sandor Szedmak, and John Shawe-Taylor. Canonical correlation analysis: An overview with application to learning methods. *Neural computation*, 16(12):2639–2664, 2004.
- [16] Ruining He and Julian McAuley. Ups and downs: Modeling the visual evolution of fashion trends with one-class collaborative filtering. In proceedings of the 25th international conference on world wide web, pages 507–517, 2016.

- [17] Yuncheng Hua, Yuan-Fang Li, Guilin Qi, Wei Wu, Jingyao Zhang, and Daiqing Qi. Less is more: Dataefficient complex question answering over knowledge bases. *Journal of Web Semantics*, 65:100612, 2020.
- [18] Menglin Jia, Luming Tang, Bor-Chun Chen, Claire Cardie, Serge Belongie, Bharath Hariharan, and Ser-Nam Lim. Visual prompt tuning. In *European Conference on Computer Vision*, pages 709–727. Springer, 2022.
- [19] Andrej Karpathy and Li Fei-Fei. Deep visual-semantic alignments for generating image descriptions. In Proceedings of the IEEE conference on computer vision and pattern recognition, pages 3128–3137, 2015.
- [20] Shyamgopal Karthik, Karsten Roth, Massimiliano Mancini, and Zeynep Akata. Vision-by-language for training-free compositional image retrieval. arXiv preprint arXiv:2310.09291, 2023.
- [21] Juncheng Li, Xin He, Longhui Wei, Long Qian, Linchao Zhu, Lingxi Xie, Yueting Zhuang, Qi Tian, and Siliang Tang. Fine-grained semantically aligned vision-language pre-training. *NIPS*, 2022.
- [22] Junnan Li, Ramprasaath Selvaraju, Akhilesh Gotmare, Shafiq Joty, Caiming Xiong, and Steven Chu Hong Hoi. Align before fuse: Vision and language representation learning with momentum distillation. Advances in neural information processing systems, 34:9694–9705, 2021.
- [23] Kunpeng Li, Yulun Zhang, Kai Li, Yuanyuan Li, and Yun Fu. Visual semantic reasoning for image-text matching. In *Proceedings of the IEEE/CVF international conference on computer vision*, pages 4654–4662, 2019.
- [24] Wei Li, Linchao Zhu, Longyin Wen, and Yi Yang. Decap: Decoding clip latents for zero-shot captioning via text-only training. *International Conference on Learning Representations*, 2023.
- [25] Xiujun Li, Xi Yin, Chunyuan Li, Pengchuan Zhang, Xiaowei Hu, Lei Zhang, Lijuan Wang, Houdong Hu, Li Dong, Furu Wei, et al. Oscar: Object-semantics aligned pre-training for vision-language tasks. In *European Conference on Computer Vision*, pages 121–137. Springer, 2020.
- [26] Jiasen Lu, Dhruv Batra, Devi Parikh, and Stefan Lee. Vilbert: Pretraining task-agnostic visiolinguistic representations for vision-and-language tasks. *Advances in neural information processing systems*, 32, 2019.
- [27] Haoyu Ma, Handong Zhao, Zhe Lin, Ajinkya Kale, Zhangyang Wang, Tong Yu, Jiuxiang Gu, Sunav Choudhary, and Xiaohui Xie. Ei-clip: Entity-aware interventional contrastive learning for e-commerce cross-modal retrieval. In *Proceedings of the IEEE/CVF Conference on Computer Vision and Pattern Recognition*, pages 18051–18061, 2022.
- [28] Suvir Mirchandani, Licheng Yu, Mengjiao Wang, Animesh Sinha, Wenwen Jiang, Tao Xiang, and Ning Zhang. Fad-vlp: Fashion vision-and-language pre-training towards unified retrieval and captioning. arXiv preprint arXiv:2210.15028, 2022.
- [29] Jianmo Ni, Jiacheng Li, and Julian McAuley. Justifying recommendations using distantly-labeled reviews and fine-grained aspects. In Proceedings of the 2019 conference on empirical methods in natural language processing and the 9th international joint conference on natural language processing (EMNLP-IJCNLP), pages 188–197, 2019.
- [30] David Nukrai, Ron Mokady, and Amir Globerson. Text-only training for image captioning using noiseinjected clip. *Findings of the Association for Computational Linguistics: EMNLP*, 2022.
- [31] Daiqing Qi, Handong Zhao, Xiaowei Jia, and Sheng Li. Revealing an overlooked challenge in classincremental graph learning.
- [32] Daiqing Qi, Handong Zhao, and Sheng Li. Better generative replay for continual federated learning, 2023.
- [33] Daiqing Qi, Handong Zhao, Aidong Zhang, and Sheng Li. Generalizing to unseen domains via text-guided augmentation. In *European Conference on Computer Vision (ECCV)*, 2024.
- [34] Alec Radford, Jong Wook Kim, Chris Hallacy, Aditya Ramesh, Gabriel Goh, Sandhini Agarwal, Girish Sastry, Amanda Askell, Pamela Mishkin, Jack Clark, et al. Learning transferable visual models from natural language supervision. In *International Conference on Machine Learning*, pages 8748–8763. PMLR, 2021.
- [35] Yongming Rao, Wenliang Zhao, Guangyi Chen, Yansong Tang, Zheng Zhu, Guan Huang, Jie Zhou, and Jiwen Lu. Denseclip: Language-guided dense prediction with context-aware prompting. In *Proceedings of the IEEE/CVF conference on computer vision and pattern recognition*, pages 18082–18091, 2022.

- [36] Negar Rostamzadeh, Seyedarian Hosseini, Thomas Boquet, Wojciech Stokowiec, Ying Zhang, Christian Jauvin, and Chris Pal. Fashion-gen: The generative fashion dataset and challenge. arXiv preprint arXiv:1806.08317, 2018.
- [37] Heng-Shiou Sheu, Zhixuan Chu, Daiqing Qi, and Sheng Li. Knowledge-guided article embedding refinement for session-based news recommendation. *IEEE Transactions on Neural Networks and Learning Systems*, 33(12):7921–7927, 2022.
- [38] Chull Hwan Song, Taebaek Hwang, Jooyoung Yoon, Shunghyun Choi, and Yeong Hyeon Gu. Syncmask: Synchronized attentional masking for fashion-centric vision-language pretraining. arXiv preprint arXiv:2404.01156, 2024.
- [39] Robin Strudel, Ricardo Garcia, Ivan Laptev, and Cordelia Schmid. Segmenter: Transformer for semantic segmentation. In *Proceedings of the IEEE/CVF international conference on computer vision*, pages 7262–7272, 2021.
- [40] Weijie Su, Xizhou Zhu, Yue Cao, Bin Li, Lewei Lu, Furu Wei, and Jifeng Dai. Vl-bert: Pre-training of generic visual-linguistic representations. arXiv preprint arXiv:1908.08530, 2019.
- [41] Hao Tan and Mohit Bansal. Lxmert: Learning cross-modality encoder representations from transformers. *arXiv preprint arXiv:1908.07490*, 2019.
- [42] Yoad Tewel, Yoav Shalev, Idan Schwartz, and Lior Wolf. Zerocap: Zero-shot image-to-text generation for visual-semantic arithmetic. In *Proceedings of the IEEE/CVF Conference on Computer Vision and Pattern Recognition*, pages 17918–17928, 2022.
- [43] Hugo Touvron, Matthieu Cord, Matthijs Douze, Francisco Massa, Alexandre Sablayrolles, and Hervé Jégou. Training data-efficient image transformers & distillation through attention. In *International conference on machine learning*, pages 10347–10357. PMLR, 2021.
- [44] Aaron Van Den Oord, Oriol Vinyals, et al. Neural discrete representation learning. *Advances in neural information processing systems*, 30, 2017.
- [45] Xiaodan Wang, Chengyu Wang, Lei Li, Zhixu Li, Ben Chen, Linbo Jin, Jun Huang, Yanghua Xiao, and Ming Gao. FashionKLIP: Enhancing E-commerce image-text retrieval with fashion multi-modal conceptual knowledge graph. In Sunayana Sitaram, Beata Beigman Klebanov, and Jason D Williams, editors, *Proceedings of the 61st Annual Meeting of the Association for Computational Linguistics (Volume 5: Industry Track)*, pages 149–158, Toronto, Canada, July 2023. Association for Computational Linguistics.
- [46] Zirui Wang, Jiahui Yu, Adams Wei Yu, Zihang Dai, Yulia Tsvetkov, and Yuan Cao. Simvlm: Simple visual language model pretraining with weak supervision. *The Tenth International Conference on Learning Representations*, 2022.
- [47] Hui Wu, Yupeng Gao, Xiaoxiao Guo, Ziad Al-Halah, Steven Rennie, Kristen Grauman, and Rogerio Feris. Fashion iq: A new dataset towards retrieving images by natural language feedback. In *Proceedings of the IEEE/CVF Conference on Computer Vision and Pattern Recognition*, pages 11307–11317, 2021.
- [48] Jiarui Xu, Shalini De Mello, Sifei Liu, Wonmin Byeon, Thomas Breuel, Jan Kautz, and Xiaolong Wang. Groupvit: Semantic segmentation emerges from text supervision. In *Proceedings of the IEEE/CVF Conference on Computer Vision and Pattern Recognition*, pages 18134–18144, 2022.
- [49] Lewei Yao, Runhui Huang, Lu Hou, Guansong Lu, Minzhe Niu, Hang Xu, Xiaodan Liang, Zhenguo Li, Xin Jiang, and Chunjing Xu. Filip: fine-grained interactive language-image pre-training. *ICLR*, 2022.
- [50] Andy Zeng, Maria Attarian, Brian Ichter, Krzysztof Choromanski, Adrian Wong, Stefan Welker, Federico Tombari, Aveek Purohit, Michael Ryoo, Vikas Sindhwani, et al. Socratic models: Composing zero-shot multimodal reasoning with language. arXiv preprint arXiv:2204.00598, 2022.
- [51] Xunlin Zhan, Yangxin Wu, Xiao Dong, Yunchao Wei, Minlong Lu, Yichi Zhang, Hang Xu, and Xiaodan Liang. Product1m: Towards weakly supervised instance-level product retrieval via cross-modal pretraining. In Proceedings of the IEEE/CVF International Conference on Computer Vision, pages 11782–11791, 2021.
- [52] Handong Zhao, Zhengming Ding, and Yun Fu. Multi-view clustering via deep matrix factorization. In *Thirty-first AAAI conference on artificial intelligence*, 2017.
- [53] Handong Zhao, Hongfu Liu, and Yun Fu. Incomplete multi-modal visual data grouping. In *IJCAI*, pages 2392–2398, 2016.

- [54] Yiwu Zhong, Jianwei Yang, Pengchuan Zhang, Chunyuan Li, Noel Codella, Liunian Harold Li, Luowei Zhou, Xiyang Dai, Lu Yuan, Yin Li, et al. Regionclip: Region-based language-image pretraining. In Proceedings of the IEEE/CVF Conference on Computer Vision and Pattern Recognition, pages 16793– 16803, 2022.
- [55] Ronghang Zhu, Dongliang Guo, Daiqing Qi, Zhixuan Chu, Xiang Yu, and Sheng Li. A survey of trustworthy representation learning across domains. *ACM Trans. Knowl. Discov. Data*, apr 2024. Just Accepted.
- [56] Mingchen Zhuge, Dehong Gao, Deng-Ping Fan, Linbo Jin, Ben Chen, Haoming Zhou, Minghui Qiu, and Ling Shao. Kaleido-bert: Vision-language pre-training on fashion domain. In *Proceedings of the IEEE/CVF Conference on Computer Vision and Pattern Recognition*, pages 12647–12657, 2021.

A Experimental Settings

For FashionGen, following [27, 10], the model is trained for 20 epochs. The weight decay is set to 1e - 4, and the learning rate is set to 5e - 5 with the cosine annealing learning rate decay scheduler applied. As the selection tokens are randomly initialized, to match them with the pre-trained CLIP model, we first freeze other parameters and train selection tokens with an initial learning rate 5e - 4 for 5 epochs. The default batch size is 64. Configurations are the same with AmazonFashion, while the epoch is set to 10.

B Visualization

We provide more retrieval results in Fig. 15 and Fig. 16. For each example, the first row is the top-5 retrieval result by E^2 and the second row is the result by CLIP. Ground truth is boxed in green.

To intuitively see what is selected by selection tokens, we visualize selected tokens in the last stage in Fig. 14. Results show our selection tokens are effective in finding regions that contain detailed information about the tag entities, e.g., brand, composition. In the last transformer layer, only selection tokens and global token are kept (Eq. 4) (image tokens are dropped) to allow the latter effectively learns fine-grained representations from the former. We also visualize what the global token of CLIP focuses by marking image tokens with the maximum attention values with it for each attention head (12 in total). Note the overlap exists, i.e., one image token may have the maximum attention value with the global token in multiple attention heads. Results show CLIP is ineffective in finding tag entity-related information and sometimes focuses on totally unrelated regions. It is observed that visually dominant areas which are closer to the global view of the product, e.g., dark areas in a dark product in Fig. 14 (g), (i), (j), tend to win higher attention scores with the global token. Consequently, regions with detailed information such as logos are overlooked. One potential reason is that, pre-training data on general domain often consist of a simple caption and a few very distinctive objects (Fig. 2), which enables CLIP to capture features better from a high-level view. In this case, focusing more on a global view of objects instead of a local view helps the model to differentiate large and distinctive object in an image. However, when it comes to fashion domain, where multiple details of a single product are required to be aware of, CLIP fails because CLIP still tries to capture the global view of an object and ignores local view, even through it has already been finetuned. By contrast, with our model, Brands are all picked. Composition prefers solid color areas, where material is more clear. Sub-category is reflected by sleeves, collar and shoulder. Sleeves and front zippers reveal the Season.

C Parameter Sensitivity

We also investigate the impact of batch size, which can be substantial to contrastive learning. Results in Tab. 5 show that E^2 consistency outperforms CLIP-FT across different batch sizes. Our findings indicate that E^2 consistency surpasses CLIP-FT across a range of batch sizes, with E^2 showing greater improvement over CLIP-FT as batch size decreases. Notably, it is especially helpful in scenarios where hardware limitations impose constraints on batch size, where E^2 's superiority becomes more evident.

Batch Size	Model	Image to Text			Те	xt to In	nage	SumR
Daten Size	wiouei	R@1	R@5	R@10	R@1	R@5	R@10	Sumt
16	CLIP-FT	29.9	63.0	76.7	30.7	63.7	76.7	340.7
16	E^2 (Ours)	42.0	75.7	86.3	42.2	76.5	87.0	409.7
32	CLIP-FT	42.7	77.0	87.0	43.6	77.1	87.1	414.6
52	E^2 (Ours)	53.3	84.4	92.7	53.9	85.3	92.9	462.6
64	CLIP-FT	55.2	85.7	92.9	55.4	86.2	92.9	468.2
04	E^2 (Ours)	62.8	89.7	95.3	64.5	90.1	95.5	497.9
128	CLIP-FT	62.5	88.2	93.7	62.7	88.7	93.9	489.7
128	E^2 (Ours)	66.9	91.3	95.9	66.6	91.3	95.8	507.7

Table 5: Influence of batch size. We evaluate the performance of E^2 and CLIP-FT under different batch size settings on FashionGen.



Figure 10: Examples from AmazonFashion (blue) and FashionGen (yellow).

D Datasets

FashionGen [36] is the existing benchmark dataset for fashion cross-domain retrieval. Existing works [12, 10, 27, 56] evaluate the performance of their model on fashion cross-domain retrieval with this dataset.

FashionViL [12] uses two dataset: FashionGen [36] and FashionIQ [47] for fashion domain retrieval. The critical difference is: FashionIQ [47] is for text-guided image retrieval (TGIR), a special type of image retrieval problem, while FashionGen [36] is for cross-modal retrieval. Similar to FashionGen, our AmazonFashion is built for the task of cross-modal retrieval.

Compared with M5Product [7] and Product1M [51], ours has two distinctive advantages: (a) Larger *fashion* data size: Product1M is designed for *cosmetics* and *groceries*, not for *fashion* products. In all 6.3M data in M5Product, 0.5M is in *fashion* domain, while ours is 1.3M. (b) 3.1 times conciser caption in average, leading to a more practical case: in practice, users usually search products online with short queries, instead of a long paragraph of detailed text in FashionGen style. Our dataset better matches this more challenging and practical case.

Dataset	Image-Text Pairs	Brand Count	Product Count	Avg. Desc. Len.
FashionGen	29.6K	570	67666	28.92
AmazonFashion (Ours)	1.3M	38211	544713	11.43

Table 6: Data statistics of AmazonFashion and FashionGen. We show the number of image-text pairs, brand count, product count and the average length of the image descriptions.

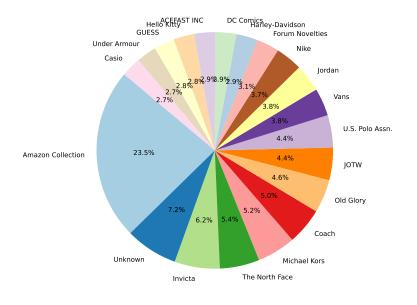


Figure 11: Top 20 most frequent brands in FashionGen.

D.1 FashionGen

It contains 67, 666 different fashion products. Each product has one text description with one to six images from different angles. There are 260, 480 and 35, 528 image-text pairs for training and testing,

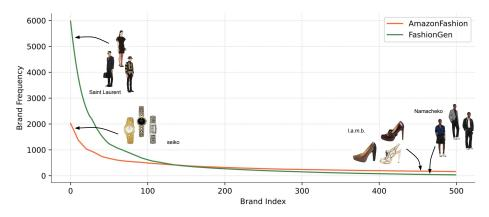


Figure 12: Brand frequency of AmazonFashion and FashionGen.

respectively. Each text description contains an overall description along with several tag entities: Brand, Sub-category, Season and Composition.

D.2 AmazonFashion

We show several examples from AmazonFashion and FashionGen in Fig. 10 to highlight our differences between these two benchmarks. We also present detailed statistics of two datasets in Tab. 6 and Fig. 12. In general, AmazonFashion is closer to the practical cross-model retrieval scenario.

Tab. 6 shows that AmazonFashion is different from FashionGen in notably larger size (1.3M), a wider variety of brands and products (67 and 8 times more, respectively), more concise and general descriptions (0.6 times shorter), and more diverse image scopes. These differences make AmazonFashion both more challenging and closer to real-world scenarios, where query languages from users are often more general and more concise, meanwhile, the number of candidate products is usually notably greater.

We also present the brand frequency plot in Fig. 12. For each dataset, we selected the top 200 brands with the highest frequency of occurrence and plotted them in a descending order. Note that for the AmazonFashion plot, we excluded the brand *amazon collection*, which has a frequency of 19, 714, significantly higher than the other brands. Both datasets exhibit a long-tail distribution in terms of brand frequency, which accurately reflects real-world scenarios.

Besides significant differences in data statistics, images in AmazonFashion also exhibit substantial variations. While FashionGen only provides regular views of a product from different angles such as Fig. 10(e), AmazonFshion includes more diverse images, such as product pictures from different domains in Fig. 10(a), and high-resolution images that showcase intricate product details in Fig. 10(a-c). It is close to practical scenarios where available product images on website often vary in styles. It also brings new challenges as better adaption to images at different scales and styles is excepted. Thus, the AmazonFashion holds significant value for researches on cross-modal retrieval in the fashion domain, and we encourage its use in future work.

D.3 Model Results

We report results of representative CLIP-based models, including ours on AmazonFashion in Tab. 7.

D.4 Brand Details

We show the distribution of the frequency of top 20 most frequent brand in Fig 11.

Model	Iı	mage to T	ext	Т	SumR		
	R@1	R@5	R@10	R@1	R@5	R@10	SumK
FILIP-FT* [49]	6.2	17.8	25.8	6.2	18.1	25.9	100.0
CLIP-FT [34]	6.1	17.7	25.8	6.2	17.9	25.8	99.5
E^2 (Ours)	7.5	20.3	28.4	7.4	20.2	28.4	112.2

Table 7: Retrieval performances (sample-100 evaluation) on AmazonFashion. (*) denotes results from our implementation.

E Linear Probing

E.1 Experiment

Linear probing is a popular technique to evaluate the quality of learned embeddings of a model: fitting a linear classifier to the image embeddings of the model. Typically, the better the model is trained, the higher performance a classifier achieves, because a well-trained model tends to give more informative embeddings, from which a classifier learns better.

To evaluate how well CLIP, CLIP-FT, FILIP-FT and E^2 are able to learn entity-specific knowledge from images, we perform four classification tasks. More specifically, for each task, we train a linear classifier towards one of four tag entities (i.e., to classify: Brand, Sub-category, Season and Composition) on image embeddings of CLIP [34], CLIP-FT [34], FILIP-FT [49], and E^2 , respectively. We use the Adam optimizer and train each classifier for 20 epochs with learning rate = 0.001. Results are shown in Fig. 3.

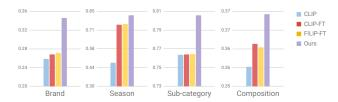


Figure 13: Linear probing results on FashionGen. The more informative embeddings are, the higher accuracy a classifier obtains.

E.2 Analysis

Results show classifiers trained with E^2 embeddings consistently outperform classifiers trained with CLIP, CLIP-FT and FILIP-FT embeddings, indicating that E^2 embeddings contain more information about tag entities. This can be attributed to our proposed token fusion, token selection, and region contrastive loss, which explicitly forces the model to pay special attention to these details.

Besides, we delve deeper into the linear probing results, which further reveal several interesting facts on how each tag entity impacts the model performance. Fig. 13 (Brand) indicates that while fine-tuning can enhance CLIP's understanding of product brands, the extent of improvement is comparatively small when contrasted with the significant progress achieved through E^2 . By comparison, Fig. 13 (Season) shows fine-tuning is effective for CLIP to learn about produce season. However, when it comes to Fig. 13 (Sub-category), fine-tuning almost yields no benefits. We assume that fine-tuning can only help learn easy classes such as bag, jeans, shirts, etc., while E^2 can help difficult classes. In this case, because the vanilla pre-trained CLIP is already effective in recognizing high-level concepts, fine-tuning fails to yield further improvements. E^2 significantly benefits the learning of product categories by learning more about difficult classes. In Fig. 13 (Composition), although the relative magnitudes are similar to that in Fig. 13 (Brand), the absolute differences among four models are much smaller, which indicates effectively learning about product composition is a harder task.

F Ablation

To study how each group of selection tokens contribute to the model performance, we train and evaluate E^2 without one group of selection tokens associated with one tag entity at a time and report the result in Table 8. While all groups of selection tokens improve the model performance, their contributions are different. Selection tokens associated with Brand and Composition are more helpful. As Fig. 15 and Fig. 16 show, paying special attention to the brand and composition of a product helps our model better differentiate visually very similar items. By contrast, Season and Sub-category contribute less as they are easier to be visually distinguished than product texture and logos, which are harder to discriminate and especially requires our fusion and selection process with the selection tokens.

Model	I	mage to T	ext	Т	SumR		
	R@1	R@5	R@5 R@10		R@1 R@5		SumK
E^2 (Ours)	62.8	89.7	95.3	64.5	90.1	95.5	497.9
w/o Composition	59.4	88.4	94.2	61.8	89.9	95.3	488.9
w/o Sub-category	61.2	89.7	95.0	60.8	89.6	95.1	491.3
w/o Brand	58.3	88.3	95.0	58.0	88.5	94.7	482.7
w/o Season	60.0	88.9	94.4	59.8	88.6	95.0	486.6

Table 8: Ablation stud	(selection tokens)	on FashionGen.
------------------------	--------------------	----------------

G Innovation

In this section, we discuss our differences from related works, and our innovation (motivation and technical contribution).

G.1 Technical Innovation

The design of selection and fusion mechanism with fusion blocks and selection tokens is our new technical contribution, which notably improves the performance. Typical CLIP-based adaption models (e.g., **RegionCLIP** [54], **FILIP** [49], DenseCLIP [35], **FashionCLIP** [4]) are built upon CLIP without modifying its inner structure. However, we break into the CLIP encoder by introducing tag-aware fusion blocks. Specifically, the above models, including **FashionSAP** [14], *do not explicitly align image patch tokens within ViT layers with text information*, which we prove to be critical in fashion domain where the details do matter. To this end, our tag-aware selection tokens select and fuse image patch tokens. They differ from typical new additional tokens (VPT [18], DeiT [43]), which are simply added to input layers and structurally similar to the *CLS* token. Our adaptation of CLIP is new and first tailored for fashion scenarios with tag entities, where general CLIP-adaptation models are hard to handle (more details in Appendix H).

G.2 Motivation

Our highlight is not improving the CLIP vision encoder in general domain, as existing works such as FILIP [49] do. *Instead, we are among the first to adapt CLIP to fashion domain.* When combined with SOTA CLIP-based zero-shot image captioning models, their performance can be obviously improved.

Most recently, several works [49, 21, 11] start to improve language image pre-training with semantic alignment. FILIP [49] and LOUPE [21] learn better representations with semantic alignment of patch tokens. HiCLIP [11] learns to discover hierarchy in data. GroupViT [48] also forms semantic segments hierarchically, but it only focuses on semantic segmentation. Our motivation differs from above methods in that, while they learn representations of larger objects via grouping smaller regions (i.e., image tokens), we focus on certain regions with detailed information of an object, e.g., its brand and composition. Besides, they focus on designing models for better image-text matching generally without considering the uniqueness of fashion data. Our E^2 pays additional attention to image details associated with *tag entities* for better visual learning (more details in Appendix H).

Model	I	mage to T	ext	Т	SumR			
	R@1	R@5	R@10	R@1	R@5	R@10	SUMK	
EI-CLIP [27]	59.4	88.4	94.2	61.8	89.9	95.3	488.9	
EI-CLIP [27] w/o E.	56.2	86.8	93.6	56.4	87.2	93.5	473.7	
E^2 (Ours)	62.8	89.7	95.3	64.5	90.1	95.5	497.9	

Table 9: Retrieval performances (full-candidate) on FashionGen.

H Discussion

Differences from Segmentation Models. Some semantic segmentation models [39, 48] also involve additional tokens, including GroupViT [48]. We are very different from each other in: (1) motivation, (2) selection technical details, and (3) overall framework. In summary, group tokens in GroupViT serve as "collectors", thus **image tokens** are iterated to be allocated to a group token. By contrast, in E^2 , the process is opposite: **selection tokens** are iterated to select one most relevant image token. We do attention with different objects therefore are not interchangeable. GroupViT cannot select the most relevant image tokens, while ours does not support grouping of them. Our framework design is also significantly different. GroupViT adopts an iterative approach, where grouped tokens are consecutively fed as inputs to transformer layers, introducing new group tokens at each stage. In contrast, our approach utilizes image tokens along with a fixed number of selection tokens as inputs. To sum up, due to different tasks/objectives, GroupViT and E^2 are very different in both technical details and the overall framework.

Comparisons with EI-CLIP. While we facilitate the image encoder, EI-CLIP [27] improves the text encoding process by reducing word ambiguity in tag entities with additional text encoders. Thus we are orthogonal to each other. Besides, EI-CLIP uses additional text encoders and during inference, tag entities must be separately encoded by the encoders. In contrast, E^2 does not require separated tag entities as text input. In our model, same to existing works [10, 56] and CLIP, tag entities are concatenated with the description as one string, which is input to the CLIP text encoder. This is more practical and especially helpful in cases where tag entities are mixed with descriptions and separating them is infeasible. We also evaluate EI-CLIP under this setting, which follows existing works [10, 56] and ours (w/o E. in Table 9). Although EI-CLIP has additional encoders and requires separated tag entities during inference, it is still inferior to ours according to Table 9. When evaluating under the same setting, the gap is more notable.

Differences from Fine-grained CLIPs. Several recent works [49, 11, 21] propose to better match image-text pairs with semantic alignment or hierarchical grouping. While they learn representations of larger objects via grouping smaller regions (image tokens), we focus on finding certain regions with detailed information of part of an object (e.g., its brand, season, composition), motivated by the uniqueness of fashion data. We achieve this by designing a better way to exploit *tag entities*, i.e., introducing selection tokens associated with these entities, while they seek for a general way to better align an image-text pair without considering the of characteristics of fashion data. Thus our work is orthogonal to theirs and we can build E^2 based on their pre-trained models. We choose CLIP in this work as it is the most representative one, based on which makes it extendable to others. Because codes and pre-trained models of mentioned CLIP variants are not released, we are not able to evaluate all of them. However, as FILIP [49] shares the same structure with CLIP, we implement it and initialize it with a pre-trained CLIP model and finetune it on our datasets. We also use FILIP as the backbone model in our ablation study.

I Analytical Experiments

In this section, we explore 1. how the number of selection tokens can influence our model performance and 2. the parameter efficiency of our model.

I.1 Selection Tokens

In Tab. 10, we provide different choices of selection tokens (2, 4-8). Two tokens for each tag are better than one (4), and comparable to more tokens (5-7), or a combination of different numbers (8). It is reasonable as we are not selecting and fusing image patches in raw pixel space, instead, we conduct it with image patch (token) embeddings within ViT layers in contextual embedding space, where each token contains rich context/neighbor information. E.g., in Fig. 7 in paper, one token can already represent a large area if considering its neighbour information. Our choice of two tokens is empirically enough for all tags, including *season*, as quantitatively validated in Tab. 10.

I.2 Parameter Efficiency

We compare the amount of learnable parameters of ours (default setting in paper is shaded in green) and most competing baselines ((9 - (2)) in Tab. 10. Compared to CLIP-FT ((0)), we only involve minimal new parameters in fusion blocks: (1) three projection matrices: W^v , W^k and $W^q \in \mathbb{R}^{768 \times d_W}$, and (2): 8 selection tokens $s \in \mathbb{R}^{1 \times 768}$, where $d_W = 768$ in paper. We have comparable parameters with CLIP-based methods and significantly fewer parameters than (12), while achieving notably better results over them. We also tried different d_W and numbers of selection tokens ((1-(8)), and our original setting ((2)) achieves competing results with very few new parameters.

Model	С	S	В	SC	Params (Total)	Params (Token)	SumR
(1) Ours (d_W =128)	2	2	2	2	86.6M	6.1K	494.3
(2) Ours (d_W =768)	2	2	2	2	87.7M	6.1K	497.9
3 Ours (d_W =2048)	2	2	2	2	94.8M	6.1K	498.2
(4) Ours (d_W =768)	1	1	1	1	87.7M	3.1K	493.8
(5) Ours (d_W =768)	4	4	4	4	87.7M	12K	497.9
(6) Ours (d_W =768)	8	8	8	8	87.7M	24K	498.3
$(\overline{7})$ Ours (d_W =768)	16	16	16	16	87.7M	48K	498.2
(8) Ours (d_W =768)	4	8	4	8	87.7M	18K	497.9
(9) EI-CLIP	-	-	-	-	89.1M	-	473.7
(10) CLIP-FT	-	-	-	-	86M	-	468.2
(1) FILIP-FT	-	-	-	-	86M	-	470.2
(12) FashionSAP	-	-	-	-	120M	-	451.8

Table 10: Results on FashionGen with *full-candidate* evaluation. C: Composition, S: Season, B: Brand, SC: Sub-category. Numbers are the quantity of corresponding selection tokens. Total number of learnable parameters in vision encoder: **Params** (*Total*). We also list parameters of selection tokens (part of the *total* **Params**): **Params** (*Token*).

J Broader Impacts

There is no special societal impact of our work performed.



Figure 14: Left: E^2 Token Selection Examples. We marked selected image patch tokens during the second stage. Each tag entity is associated with two selection tokens. *Note that tokens may overlap when an image patch token is selected by multiple selection tokens*. Right: CLIP Attention Visualization. We marked image tokens with the maximum attention values (in each attention head) with the global token. *Note that, the "Category" in the figure refers to "Sub-category"*.

Description: Short sleeve cotton jersey t-shirt in white. Rib knit crewneck collar. Logo graphic printed at front. Tonal stitching. Category: T-SHIRTS Brand: Kenzo Season: SS2017 Composition: 100% cotton.



Description: Long sleeve French terry hoodie colorblocked in red and navy. Drawstring and black embroidered text at hood. Multicolor graphic appliquived and ribbon trim striped in red and off-white at front. Rib knit cuffs and hem. Dropped shoulders. Tonal stitching, Category: HOODIES & ZIPUPS Brand: Gucci Beason: SS2016 Composition: 100% cotton.



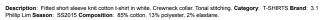
Description: Buffed calfskin shoulder bag in \'soft\' grey. Curb chain shoulder strap. Logo plaque and curb chain tassel at face. Foldover flap with magnetic press-stud fastening. Patch pocket and leather logo patch at interior. Tonal suede interior. Silver-one hardware. Tonal situating. Approx. 92 "I englth x 6.5" height x 2.25" width. Category: SHOULDER BAGS Brand: Saint Laurent Season: FW2017 Composition: Calfskin.



Description: Nylon duffle bag in black. Tonal leather trim throughout. Single rolled leather carry handle at top. Detachable and adjustable woven shoulder strap featuring red printed logo and lanyard clasp fastening. Logo plaque at face. Zpoered compariment and pocket at back face. Zp odsure. Leather logo patch, zippered pocket, and patch pocket at textile-lined interior. Silver-tone hardware. Tonal stitch (Category: DUFFLE & TOP HANDLE BAGS Brand: Givenchy Season: FW2017 Composition: Nylon, leather:



Figure 15: **T2I retrieval examples.** For each example, the query text is displayed on the top. The first row is the top-5 retrieval result by E^2 and the second row is the result by CLIP. Ground truth is boxed in green.





Description: Tapered jeans in dark blue featuring mottled pink overdye. Fading, distressing, and whiskering throughout. Five-pocket styling. Brown leather logo patch at back waistband. Pin-tuck seams at front and back. Raw edge at cuffs. Button-fly. Contrast stitching in tan. Approx. 6.5" leg opening. Category: JEANS Brand: Gucci Season: FW2017 Composition: 100% cotton



Description: Long sleeve panelled cotton poplin and rib knit cotton shirt colorblocked in black and white. Signature 'slim' fit. Spread collar. Concealed button closure at front. Single-button barrel cuffs. Tonal stitching. Category: SHIRTS Brand: Neil Barrett Seasor: SS2018 Composition: 100% cotton



Description: Short sleeve cotton jersey t-shirt in white. Rib knit crewneck collar. Graphic printed at front. Logo printed in black at back hem. Tonal stitching. Concealed button closure at front. Single-button barrel cuffs. Tonal stitching. Category. T-SHIRTS Brand: Neil Barrel Beason: FV/2017 Composition: 10% cotton



Figure 16: **T2I retrieval examples.** For each example, the query text is displayed on the top. The first row is the top-5 retrieval result by E^2 and the second row is the result by CLIP. Ground truth is boxed in green.

NeurIPS Paper Checklist

1. Claims

Question: Do the main claims made in the abstract and introduction accurately reflect the paper's contributions and scope?

Answer: [Yes]

Justification: Our main contribution are presented at the end of the introduction.

Guidelines:

- The answer NA means that the abstract and introduction do not include the claims made in the paper.
- The abstract and/or introduction should clearly state the claims made, including the contributions made in the paper and important assumptions and limitations. A No or NA answer to this question will not be perceived well by the reviewers.
- The claims made should match theoretical and experimental results, and reflect how much the results can be expected to generalize to other settings.
- It is fine to include aspirational goals as motivation as long as it is clear that these goals are not attained by the paper.

2. Limitations

Question: Does the paper discuss the limitations of the work performed by the authors?

Answer: [Yes]

Justification: We use a section to discuss the limitation.

Guidelines:

- The answer NA means that the paper has no limitation while the answer No means that the paper has limitations, but those are not discussed in the paper.
- The authors are encouraged to create a separate "Limitations" section in their paper.
- The paper should point out any strong assumptions and how robust the results are to violations of these assumptions (e.g., independence assumptions, noiseless settings, model well-specification, asymptotic approximations only holding locally). The authors should reflect on how these assumptions might be violated in practice and what the implications would be.
- The authors should reflect on the scope of the claims made, e.g., if the approach was only tested on a few datasets or with a few runs. In general, empirical results often depend on implicit assumptions, which should be articulated.
- The authors should reflect on the factors that influence the performance of the approach. For example, a facial recognition algorithm may perform poorly when image resolution is low or images are taken in low lighting. Or a speech-to-text system might not be used reliably to provide closed captions for online lectures because it fails to handle technical jargon.
- The authors should discuss the computational efficiency of the proposed algorithms and how they scale with dataset size.
- If applicable, the authors should discuss possible limitations of their approach to address problems of privacy and fairness.
- While the authors might fear that complete honesty about limitations might be used by reviewers as grounds for rejection, a worse outcome might be that reviewers discover limitations that aren't acknowledged in the paper. The authors should use their best judgment and recognize that individual actions in favor of transparency play an important role in developing norms that preserve the integrity of the community. Reviewers will be specifically instructed to not penalize honesty concerning limitations.

3. Theory Assumptions and Proofs

Question: For each theoretical result, does the paper provide the full set of assumptions and a complete (and correct) proof?

Answer: [NA]

Justification: We do not involve theoretical proofs.

Guidelines:

- The answer NA means that the paper does not include theoretical results.
- All the theorems, formulas, and proofs in the paper should be numbered and cross-referenced.
- All assumptions should be clearly stated or referenced in the statement of any theorems.
- The proofs can either appear in the main paper or the supplemental material, but if they appear in the supplemental material, the authors are encouraged to provide a short proof sketch to provide intuition.
- Inversely, any informal proof provided in the core of the paper should be complemented by formal proofs provided in appendix or supplemental material.
- Theorems and Lemmas that the proof relies upon should be properly referenced.

4. Experimental Result Reproducibility

Question: Does the paper fully disclose all the information needed to reproduce the main experimental results of the paper to the extent that it affects the main claims and/or conclusions of the paper (regardless of whether the code and data are provided or not)?

Answer: [Yes]

Justification: We introduced the implementation details in the paper.

Guidelines:

- The answer NA means that the paper does not include experiments.
- If the paper includes experiments, a No answer to this question will not be perceived well by the reviewers: Making the paper reproducible is important, regardless of whether the code and data are provided or not.
- If the contribution is a dataset and/or model, the authors should describe the steps taken to make their results reproducible or verifiable.
- Depending on the contribution, reproducibility can be accomplished in various ways. For example, if the contribution is a novel architecture, describing the architecture fully might suffice, or if the contribution is a specific model and empirical evaluation, it may be necessary to either make it possible for others to replicate the model with the same dataset, or provide access to the model. In general. releasing code and data is often one good way to accomplish this, but reproducibility can also be provided via detailed instructions for how to replicate the results, access to a hosted model (e.g., in the case of a large language model), releasing of a model checkpoint, or other means that are appropriate to the research performed.
- While NeurIPS does not require releasing code, the conference does require all submissions to provide some reasonable avenue for reproducibility, which may depend on the nature of the contribution. For example
- (a) If the contribution is primarily a new algorithm, the paper should make it clear how to reproduce that algorithm.
- (b) If the contribution is primarily a new model architecture, the paper should describe the architecture clearly and fully.
- (c) If the contribution is a new model (e.g., a large language model), then there should either be a way to access this model for reproducing the results or a way to reproduce the model (e.g., with an open-source dataset or instructions for how to construct the dataset).
- (d) We recognize that reproducibility may be tricky in some cases, in which case authors are welcome to describe the particular way they provide for reproducibility. In the case of closed-source models, it may be that access to the model is limited in some way (e.g., to registered users), but it should be possible for other researchers to have some path to reproducing or verifying the results.

5. Open access to data and code

Question: Does the paper provide open access to the data and code, with sufficient instructions to faithfully reproduce the main experimental results, as described in supplemental material?

Answer: [Yes]

Justification: We will provide open access to both data and source code with sufficient instructions.

Guidelines:

- The answer NA means that paper does not include experiments requiring code.
- Please see the NeurIPS code and data submission guidelines (https://nips.cc/ public/guides/CodeSubmissionPolicy) for more details.
- While we encourage the release of code and data, we understand that this might not be possible, so "No" is an acceptable answer. Papers cannot be rejected simply for not including code, unless this is central to the contribution (e.g., for a new open-source benchmark).
- The instructions should contain the exact command and environment needed to run to reproduce the results. See the NeurIPS code and data submission guidelines (https://nips.cc/public/guides/CodeSubmissionPolicy) for more details.
- The authors should provide instructions on data access and preparation, including how to access the raw data, preprocessed data, intermediate data, and generated data, etc.
- The authors should provide scripts to reproduce all experimental results for the new proposed method and baselines. If only a subset of experiments are reproducible, they should state which ones are omitted from the script and why.
- At submission time, to preserve anonymity, the authors should release anonymized versions (if applicable).
- Providing as much information as possible in supplemental material (appended to the paper) is recommended, but including URLs to data and code is permitted.

6. Experimental Setting/Details

Question: Does the paper specify all the training and test details (e.g., data splits, hyperparameters, how they were chosen, type of optimizer, etc.) necessary to understand the results?

Answer: [Yes]

Justification: The implementation detail is presented in the paper and the appendix.

Guidelines:

- The answer NA means that the paper does not include experiments.
- The experimental setting should be presented in the core of the paper to a level of detail that is necessary to appreciate the results and make sense of them.
- The full details can be provided either with the code, in appendix, or as supplemental material.

7. Experiment Statistical Significance

Question: Does the paper report error bars suitably and correctly defined or other appropriate information about the statistical significance of the experiments?

Answer: [NA]

Justification: We follow previous works to present the results.

- The answer NA means that the paper does not include experiments.
- The authors should answer "Yes" if the results are accompanied by error bars, confidence intervals, or statistical significance tests, at least for the experiments that support the main claims of the paper.
- The factors of variability that the error bars are capturing should be clearly stated (for example, train/test split, initialization, random drawing of some parameter, or overall run with given experimental conditions).
- The method for calculating the error bars should be explained (closed form formula, call to a library function, bootstrap, etc.)
- The assumptions made should be given (e.g., Normally distributed errors).

- It should be clear whether the error bar is the standard deviation or the standard error of the mean.
- It is OK to report 1-sigma error bars, but one should state it. The authors should preferably report a 2-sigma error bar than state that they have a 96% CI, if the hypothesis of Normality of errors is not verified.
- For asymmetric distributions, the authors should be careful not to show in tables or figures symmetric error bars that would yield results that are out of range (e.g. negative error rates).
- If error bars are reported in tables or plots, The authors should explain in the text how they were calculated and reference the corresponding figures or tables in the text.

8. Experiments Compute Resources

Question: For each experiment, does the paper provide sufficient information on the computer resources (type of compute workers, memory, time of execution) needed to reproduce the experiments?

Answer: [Yes]

Justification: It is mentioned in the implementation details.

Guidelines:

- The answer NA means that the paper does not include experiments.
- The paper should indicate the type of compute workers CPU or GPU, internal cluster, or cloud provider, including relevant memory and storage.
- The paper should provide the amount of compute required for each of the individual experimental runs as well as estimate the total compute.
- The paper should disclose whether the full research project required more compute than the experiments reported in the paper (e.g., preliminary or failed experiments that didn't make it into the paper).

9. Code Of Ethics

Question: Does the research conducted in the paper conform, in every respect, with the NeurIPS Code of Ethics https://neurips.cc/public/EthicsGuidelines?

Answer: [Yes]

Justification: We follow the guidelines of Code of Ethics.

Guidelines:

- The answer NA means that the authors have not reviewed the NeurIPS Code of Ethics.
- If the authors answer No, they should explain the special circumstances that require a deviation from the Code of Ethics.
- The authors should make sure to preserve anonymity (e.g., if there is a special consideration due to laws or regulations in their jurisdiction).

10. Broader Impacts

Question: Does the paper discuss both potential positive societal impacts and negative societal impacts of the work performed?

Answer: [Yes]

Justification: It is discussed in the appendix.

- The answer NA means that there is no societal impact of the work performed.
- If the authors answer NA or No, they should explain why their work has no societal impact or why the paper does not address societal impact.
- Examples of negative societal impacts include potential malicious or unintended uses (e.g., disinformation, generating fake profiles, surveillance), fairness considerations (e.g., deployment of technologies that could make decisions that unfairly impact specific groups), privacy considerations, and security considerations.

- The conference expects that many papers will be foundational research and not tied to particular applications, let alone deployments. However, if there is a direct path to any negative applications, the authors should point it out. For example, it is legitimate to point out that an improvement in the quality of generative models could be used to generate deepfakes for disinformation. On the other hand, it is not needed to point out that a generic algorithm for optimizing neural networks could enable people to train models that generate Deepfakes faster.
- The authors should consider possible harms that could arise when the technology is being used as intended and functioning correctly, harms that could arise when the technology is being used as intended but gives incorrect results, and harms following from (intentional or unintentional) misuse of the technology.
- If there are negative societal impacts, the authors could also discuss possible mitigation strategies (e.g., gated release of models, providing defenses in addition to attacks, mechanisms for monitoring misuse, mechanisms to monitor how a system learns from feedback over time, improving the efficiency and accessibility of ML).

11. Safeguards

Question: Does the paper describe safeguards that have been put in place for responsible release of data or models that have a high risk for misuse (e.g., pretrained language models, image generators, or scraped datasets)?

Answer: [NA]

Justification: Our model has little negative impact on society.

Guidelines:

- The answer NA means that the paper poses no such risks.
- Released models that have a high risk for misuse or dual-use should be released with necessary safeguards to allow for controlled use of the model, for example by requiring that users adhere to usage guidelines or restrictions to access the model or implementing safety filters.
- Datasets that have been scraped from the Internet could pose safety risks. The authors should describe how they avoided releasing unsafe images.
- We recognize that providing effective safeguards is challenging, and many papers do not require this, but we encourage authors to take this into account and make a best faith effort.

12. Licenses for existing assets

Question: Are the creators or original owners of assets (e.g., code, data, models), used in the paper, properly credited and are the license and terms of use explicitly mentioned and properly respected?

Answer: [Yes]

Justification: They are all public.

- The answer NA means that the paper does not use existing assets.
- The authors should cite the original paper that produced the code package or dataset.
- The authors should state which version of the asset is used and, if possible, include a URL.
- The name of the license (e.g., CC-BY 4.0) should be included for each asset.
- For scraped data from a particular source (e.g., website), the copyright and terms of service of that source should be provided.
- If assets are released, the license, copyright information, and terms of use in the package should be provided. For popular datasets, paperswithcode.com/datasets has curated licenses for some datasets. Their licensing guide can help determine the license of a dataset.
- For existing datasets that are re-packaged, both the original license and the license of the derived asset (if it has changed) should be provided.

- If this information is not available online, the authors are encouraged to reach out to the asset's creators.
- 13. New Assets

Question: Are new assets introduced in the paper well documented and is the documentation provided alongside the assets?

Answer: [Yes]

Justification: It is introduced in the paper.

Guidelines:

- The answer NA means that the paper does not release new assets.
- Researchers should communicate the details of the dataset/code/model as part of their submissions via structured templates. This includes details about training, license, limitations, etc.
- The paper should discuss whether and how consent was obtained from people whose asset is used.
- At submission time, remember to anonymize your assets (if applicable). You can either create an anonymized URL or include an anonymized zip file.

14. Crowdsourcing and Research with Human Subjects

Question: For crowdsourcing experiments and research with human subjects, does the paper include the full text of instructions given to participants and screenshots, if applicable, as well as details about compensation (if any)?

Answer: [NA]

Justification: No crowdsourcing is involved.

Guidelines:

- The answer NA means that the paper does not involve crowdsourcing nor research with human subjects.
- Including this information in the supplemental material is fine, but if the main contribution of the paper involves human subjects, then as much detail as possible should be included in the main paper.
- According to the NeurIPS Code of Ethics, workers involved in data collection, curation, or other labor should be paid at least the minimum wage in the country of the data collector.

15. Institutional Review Board (IRB) Approvals or Equivalent for Research with Human Subjects

Question: Does the paper describe potential risks incurred by study participants, whether such risks were disclosed to the subjects, and whether Institutional Review Board (IRB) approvals (or an equivalent approval/review based on the requirements of your country or institution) were obtained?

Answer: [NA]

Justification: None of them are involved.

- The answer NA means that the paper does not involve crowdsourcing nor research with human subjects.
- Depending on the country in which research is conducted, IRB approval (or equivalent) may be required for any human subjects research. If you obtained IRB approval, you should clearly state this in the paper.
- We recognize that the procedures for this may vary significantly between institutions and locations, and we expect authors to adhere to the NeurIPS Code of Ethics and the guidelines for their institution.
- For initial submissions, do not include any information that would break anonymity (if applicable), such as the institution conducting the review.