

Accelerated Deep Active Learning with Graph-based Sub-Sampling

Anonymous authors

Paper under double-blind review

Abstract

Past years have witnessed the fast and thorough development of active learning, a human-in-the-loop semi-supervised learning that helps reduce the burden of expensive data annotation. Diverse techniques have been proposed to improve the efficiency of label acquisition. However, the existing techniques are mostly intractable at scale on massive unlabeled instances. In particular, the query time and model retraining time of large scale image-data models is usually linear or even quadratic in the size of the unlabeled pool set and its dimension. The main reason for this intractability is the iterative need to scan the pool set at least once in order to select the best samples for label annotation.

To alleviate this computational burden we propose efficient Diffusion Graph Active Learning (DGAL). DGAL is used on a pre-computed Variational-Auto-Encoders (VAE) latent space to restrict the pool set to a much smaller candidates set. The sub-sample is then used in deep architectures, to reduce the query time, via an additional standard active learning baseline criterion. DGAL demonstrates a query time versus accuracy trade-off that is two or more orders of magnitude acceleration over state-of-the-art methods. Moreover, we demonstrate the important exploration-exploitation trade-off in DGAL that allows the restricted set to capture the most impactful samples for active learning at each iteration.

1 Introduction

Deep learning has provided unprecedented performance in various semi-supervised learning tasks ranging from speech recognition to computer vision and natural language processing. Deep Convolutional Neural Networks (CNN), in particular, have demonstrated object recognition that exceeds human’s performance. However, this success comes with the requirement for massive amounts of labeled data. While data collection at large scale has become easier, its annotation with labels has become a major bottleneck for execution in many real-life use cases. Active learning provides a plethora of techniques that allow to select a set of data points for labeling which optimally minimize the error probability under a fixed budget of a labeling effort (see Settles (2009) for review). As such it is a key technology for reducing the data annotation effort in training and developing semi-supervised models.

One of the key caveats in active learning, preventing it from being used on an industrial web-scale, is the computational burden of selecting the best samples for annotation at each step of active learning. This complexity is rooted in a variety of important criteria that need to be optimized in active learning. Referred to as the ‘two faces of active learning’ Dasgupta (2011), the most common selection mechanisms can be categorized into two parts: uncertainty (e.g. Lewis & Gale (1994)) and diversity sampling (e.g. Ash et al. (2019a); Sener & Savarese (2017a)). The intuition of the former is to select query points that improve the model as rapidly as possible. The latter exploits heterogeneity in the feature space, sometimes characterized by natural clusters, to avoid redundancy in sampling. The combination of the uncertainty and diversity criteria has been an important subject of recent works (Yuan et al., 2020; Zhu et al., 2008; Shen et al., 2004; Ducoffe & Precioso, 2018; Margatina et al., 2021; Sinha et al., 2019a; Gissin & Shalev-Shwartz, 2019; Parvaneh et al., 2022; Huijser & van Gemert, 2017; Zhang et al., 2020).

Optimizing for uncertainty or diversity (or both) may require scanning all data at least once, and sometimes even applying methodology with computational costs that scales quadratic or more in the unlabeled pool size (e.g. Bodó et al. (2011); Tong & Koller (2001); Sener & Savarese (2017a)). An active learning cycle repeats the time-consuming model (re-)training and query selection process multiple times. In many cases this cumbersome repetitions render active learning as impractical on real large scale data sets. In fact, even a single feed-forward process in a deep learning network for uncertainty calculation (e.g. Gal et al. (2017)) may impose a significant delay in query time. In fact, it may scale non-linearly in the dimension of the data (e.g. number of pixels) for each query candidate in many deep network architectures, where fully connected layers exists. To this end, only a few approaches have been suggested to overcome this bottleneck in the context of deep learning. Most notable is SEALS (Coleman et al., 2022a), which improves the computational efficiency of active learning and rare class search methods by restricting the candidate pool for labeling to the nearest neighbors of the currently labeled set instead of scanning over all of the unlabeled data. The restricted set is given as an input to the task classifier for a second selection step, and using a second basic uncertainty criterion a final query set is selected for annotation. We identified that for that SEALS criterion for selecting k -nearest neighbors to the restricted pool does not address the diversification criterion in query selection. In fact, it also does not capture the exploration-refinement transition which improves active learning tremendously. We therefore propose a different algorithm for selection of the restricted pool set based on a graph diffusion algorithm inspired by Kushnir (2014); Kushnir & Luca Venturi (2023). We refer to it as Diffusion Graph Active Learning (DGAL). In DGAL, the proximity graph is computed **only once** for a latent Variational Auto Encoder (VAE) Kingma & Welling (2013) representation space which is trained once prior to the annotation cycles. This graph representation is then used for a label diffusion process to select the most diversified and uncertain candidates in time that is linear in the data size. The graph, computed only once, allows faster linear query time in each diffusion process, unlike SEALS (Coleman et al., 2022a), whose query time keeps growing by a factor dependant linearly on k .

As seen in the overview of our method in figure 1, our method is comprised of two components: a representation component in which a VAE training is occurring once and used to generate a graph representation that is then shared in the iterative stage of the active learning component. The same graph is used throughout the active learning iterations, in the second component, to select a restricted and small set of candidates which is fed into the classification neural net for the final query selection (e.g. uncertainty sampling (Lewis & Gale, 1994), margin (Scheffer et al., 2001), etc.). As shown in our paper the restriction to a smaller set via our graph construction accelerate active learning which achieving state of the art or better accuracy.

The graph-based diffusion algorithm used in DGAL enhances important criterion in active learning referred to as the exploration-exploitation (or exploration-refinement criterion). Exploration addresses a stage in active learning in which data is sampled and annotated to first map decision boundaries in the data. On the other hand, exploitation takes the so far detected boundaries and samples points around it to better localize it. At early stages of AL an exploratory strategy typically yields better gains in accuracy over boundary refinement ones. However, once all boundaries are detected, typically a refinement stage provides better accuracy gains over further exploration. This important trade-off is not leveraged in standard simple AL criteria such as probabilistic uncertainty sampling or diversification per-se. In particular, a k -nearest neighbors to the training set (Coleman et al. (2022a)) also does not reflect this trade-off. We demonstrate in this paper that our combined graph methodology for pool set restriction improves AL query time, and scales it to large scale data sets. We summarize our contributions below:

- We propose DGAL, a two-step active learning algorithm, that starts with restricting the pool set to a smaller set using a graph-diffusion process, and then uses the restricted set to perform deep active learning efficiently.
- DGAL achieved orders of magnitude acceleration in query time compared to state-of-the-art (SOTA) active learning schemes, while maintaining most competitive accuracy.

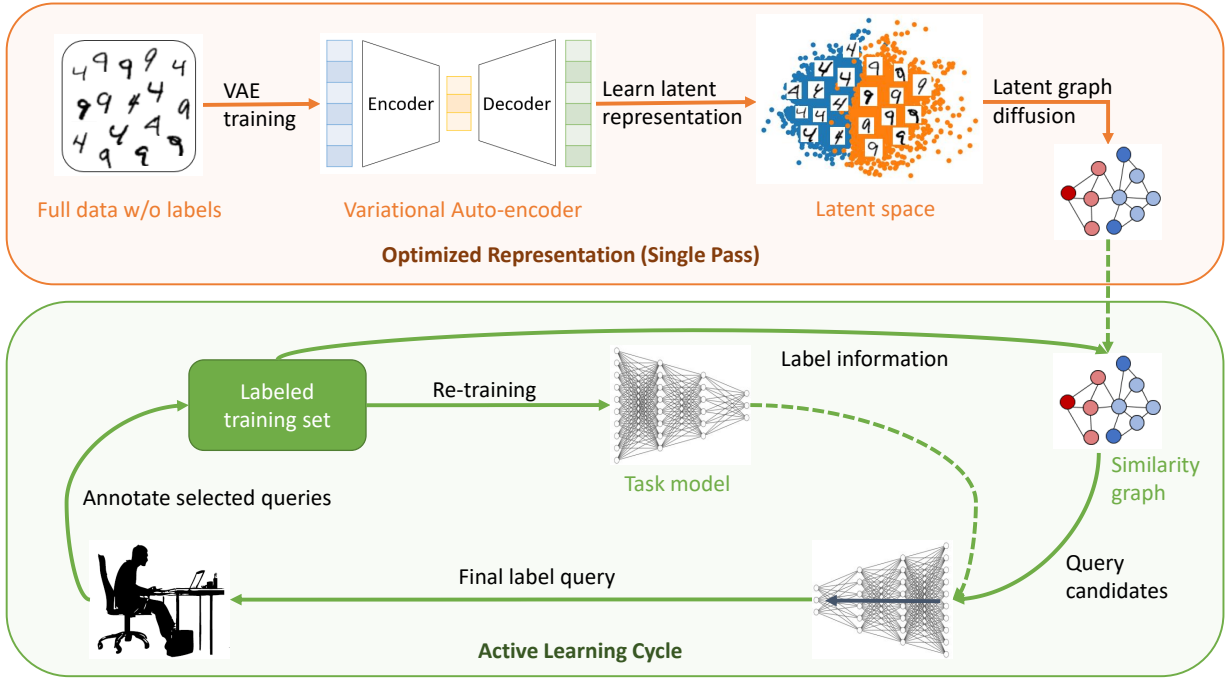


Figure 1: **Overview of our DGAL approach.** A Representation component that involving a single pass on the data for deriving a VAE-based latent graph representation. An Active Learning iterative component which uses the VAEs latent representation graph in conjunction with existing label information to select a restricted set of query candidates. The set of candidates is fed into a task neural net, where a second criterion is used to select the final label queries for annotation.

2 Related research

Efficient Active Learning. The application of active selection criteria on large pool sets and its computational costs has been an impediment for the application of active learning of industrial large scale data. This realization has motivated the development of more compact, efficient AL algorithms to cope with large-scale data sets/models .

In SEALS (Coleman et al., 2022a) the candidate pool is restricted to the k-Nearest Neighbours (KNN) of so-far-labeled instances, to avoid the computational burden of batch selection with large pool sets. However, the KNN set is typically very similar to the already labeled training data and therefore its information content for improving the classifier is low. This lack of diversification and exploration in SEALS yields sub-optimal accuracy. Moreover, the number of nearest neighbours being fed later to the tasks neural net is growing by a factor of k on each query step. This leads to an increasingly higher query time when the restricted pool is fed into the task network. Xie et al. (2021) propose knowledge clusters extracted from intermediate features over pre-trained models by a single pass. Ertekin et al. (2007); Doucette & Heywood (2008) proposed to actively subsample unlabeled candidates under imbalanced datasets in general learning schemes, different than deep learning. Generating informative samples (Mayer & Timofte, 2020; Huijser & van Gemert, 2017; Zhu & Bento, 2017) saves time from unlabeled data acquisition aspect. Small but well-trained auxiliary models have been used to select data in order to reduce the computational cost of extracting feature representation from the unlabeled pool (Yoo & Kweon, 2019; Coleman et al., 2019).

Graph-based Semi-Supervised Learning (GSSL) Semi-supervised learning (SSL) (Zhu, 2005) exploits the information of both the labeled and unlabeled datasets to learn a good classifier. As a form of SSL, active learning automates the process of data acquisition from a large pool of unlabeled dataset for annotation to achieve the maximal performance of the classifier (usually) under a limited budget. GSSL (Zhu, 2005; Song

et al., 2022; Zha et al., 2009) is a classic branch of the SSL that aims to represent the data in a graph such that the label information of the unlabeled set can be inferred using the labeled data. A classic and solid technique is the label propagation or Laplace learning (Zhu et al., 2003), which diffuses label information from labeled set to unlabeled instances. Notably, the computation complexity of typical label propagation algorithms is only linear in the size of the data, which renders them as an efficient choice for learning.

The success of label propagation hinges on an informative graph that retains similarity of the data points. Due to the volatile property of image pixels, i.e., unstable to noise, rotation, etc., feature transformations Lowe (1999); Bruna & Mallat (2013); Simonyan & Zisserman (2014) are usually applied to build good quality graphs. Past research Doersch (2016); Kingma et al. (2019); Mei et al. (2019); Miller et al. (2022); Calder et al. (2020) has shown that the VAE can generate high-quality latent representation of data for feature extraction and similarity graph construction. We utilize these properties in our DGAL framework.

Generative Models in Active Learning. Deep generative models have been used to learn the latent representation of data in both semi-supervised and unsupervised learning (Kingma et al., 2019; 2014). Except for constructing similarity graph in GSSL, they can also be exploited to generate adversarial data/models for more efficient and robust AL. For example, Sinha et al. (2019a) proposed a task-agnostic model that trains an adversarial network to select unlabeled instances that are distinct from the labeled set in the latent space of a Variational Auto-Encoder (VAE). The DAL (Gissin & Shalev-Shwartz, 2019) selects samples in a way to make the labeled and unlabeled set hard to be distinguished in a learned representation of the data. Miller et al. (2022) embeds the Synthetic Aperture Radar (SAR) data in a latent space of VAE and apply a GSSL method on constructed similarity graph in this feature space. Pourkamali-Anaraki & Wakin (2019) aims at finding a diverse coreset in a representative latent space using K-Means clustering.

3 Notation and problem setup

We consider a data set D in R^d of cardinality $[n]$. D can split into a labelled set D_l which represents a labeled subset of D , and an unlabeled subset D_u . C denotes the number of classes. Fixing a batch size of B , we seek for the most ‘informative’ subset D^* to be annotated from an unlabeled pool set given a limited budget for annotation.

Active Learning Problem Statement. Let f_θ be a classifier. Assume data are sampled *i.i.d.* over a space $\mathcal{D} \times [C]$, denoting $\{\mathbf{x}_i, \mathbf{y}_i\}_{i \in [n]} \sim \mathcal{P}_{\mathcal{Z}}$. We want to find a subset D^* such that

$$\min_{D': |D'| < B} \mathbb{E}_{\mathbf{x}, \mathbf{y} \in D'} [\mathbb{I}\{\arg \max_{c \in [C]} f_c(\mathbf{x}) \neq \mathbf{y}\}]$$

gives the minimum expected error. We consider the multi-step active learning in algorithm 1.

4 Methodology

Below we explain the various components of VAE-DGAL, and then connect them to provide the overall DGAL scheme. Active learning is used in DGAL in a similar scheme to what is proposed in algorithm 1. However, we are using an active criterion in two components: first, we use a very efficient graph-diffusion-based selection criterion Kushnir & Luca Venturi (2023) in the VAE latent space to restrict the pool set to a much smaller set of candidates. In the second component we use a second acquisition criterion to select from the set of query candidates the final query set for annotation. The second selection criterion may be computationally intensive due to its nature, but also because it requires a feed-forward transmission. However, when applied to a smaller, restricted set can be executed extremely fast. We provide the pseudo code of our method in Algorithm 2.

Algorithm 1 A general active learning algorithm

Input: Labeled data D_l , unlabeled pool D_u , budget size B , maximum round R , task model f_θ
Initialize D_l by random sampling and train f_θ on
for $i = 1$ **to** R **do**
 query $D' = \text{QueryStrategy}(D_l, D_u, B, f_\theta)$
 update $D_l = D_l \cup D'$, $D_u = D_u / D'$
 train model f_θ on new labeled pool D_l
end for

The VAE-representation space can be replaced by other representations. Its advantage is in being derived via an unsupervised method which requires no labels, and can be performed only once, prior to label acquisition. The underlying assumption is that the representation space bears structure that correlates with the class function, and therefore can be used to restrict the pool set to a smaller, yet, impactful set of candidates for annotation.

4.1 VAE-based data representation

Latent variable models such as the VAEs are well-acknowledged for learning representations of data, especially images. VAE is a generative neural network consisting of a probabilistic encoder $q(\mathbf{z}|\mathbf{x})$ and a generative model $p(\mathbf{x}|\mathbf{z})$. The generator models a distribution over the input data \mathbf{x} , conditioned on a latent variable \mathbf{z} with prior distribution $p_\theta(\mathbf{z})$. The encoder approximates the posterior distribution $p(\mathbf{z}|\mathbf{x})$ of the latent variables \mathbf{z} given input data \mathbf{x} and is trained along with the generative model by maximizing the evidence lower bound (ELBO):

$$ELBO(\mathbf{x}) = E_{q(\mathbf{z}|\mathbf{x})}[\log(p(\mathbf{x}|\mathbf{z}))] - KL(q(\mathbf{z}|\mathbf{x})||p(\mathbf{z}))$$

where KL is the Kullback–Libeler divergence and $\log(p(\mathbf{x})) \geq ELBO(\mathbf{x})$.

To get a representative latent space from data (without label information), we use a ResNet18 (He et al., 2016) based encoder for large datasets and a CNN-based VAE for all other datasets. In the first term, $E_{q(\mathbf{z}|\mathbf{x})}[\log(p(\mathbf{x}|\mathbf{z}))] = \frac{1}{n} \sum_i^n (\mathbf{x}_i - \mathbf{x}'_i)^2$ where \mathbf{x}'_i is the i -th (out of n) reconstructed image. We use the MSE loss for the first term, i.e. the reconstruction loss. Next, we construct a proximity graph from the latent representation to be used within a graph diffusion process and label acquisition.

Figure 2 visualizes a 2D projection of a CNN-VAE 5D representation of digits '4' and '9' from the MNIST dataset. To demonstrate the important semantics of this representation for active learning, we focus on the decision boundary between digits. we observe samples of '4's that are similar to samples from '9' class along the boundary.

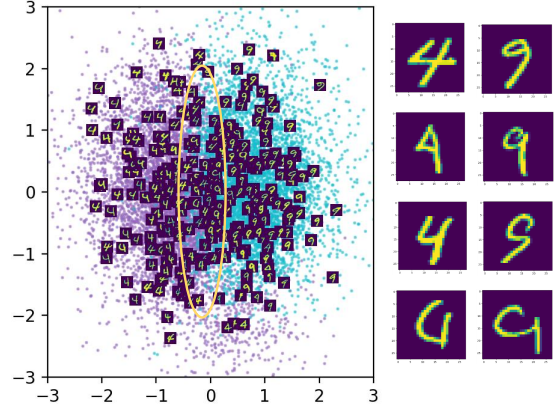


Figure 2: A VAE representation of digits '4' and '9' from MNIST.

4.2 Diffusion on graphs

We use the optimized latent representation $g(D) = Z$ to construct a KNN proximity graph $G = (V, E)$, where

$$W_{ij} = m \left(-\frac{\rho(\mathbf{z}_i, \mathbf{z}_j)}{\sigma_{ij}} \right) \mathbb{I}\{j \in N(i)\}$$

with m as a similarity metric, ρ as a distance metric, σ_{ij} as a local scaling factor, and $N(i)$ as the K -NN neighbourhood of node i in the latent space. We define a graph transition matrix by

$$M \doteq T^{-1}W, \tag{1}$$

where $T_{ii} = \sum_j W_{ij}$. M stands for the transition probabilities of a Markov random walk on G .

Label diffusion can be considered as a Markov process to propagate the label information of D_l to D_u . The transition probability of a single step between state i and j can be denoted as M_{ij} . Considering a binary classification, we associate the classification probability $P(\mathbf{y}(\mathbf{z}_i) = 1|\mathbf{z}_i)$ with a t -step random walk probability $P_t(\mathbf{y}(\mathbf{z}) = 1|i)$ from z_i to a training sample z with label 1. We assign '1' to z_i in Z_u based on $P_t(\mathbf{y}(\mathbf{z}) = 1|i)$.

Let $\mathcal{X}_i = 2P_t(y(z) = 1|i) - 1 \in [-1, 1]$ denote an approximation to the label function, where the entries of \mathcal{X} stands for the binary class. Denote

$$T = \begin{pmatrix} T_{ll} & 0 \\ 0 & T_{uu} \end{pmatrix}, W = \begin{pmatrix} W_{ll} & W_{lu} \\ W_{ul} & W_{uu} \end{pmatrix}$$

In matrix form

$$\mathcal{X}_u = [T_{uu}^{-1}W_{ul}|T_{uu}^{-1}W_{uu}] \begin{pmatrix} \mathcal{X}_l \\ \mathcal{X}_u \end{pmatrix}.$$

Let the graph laplacian $L = D - W$ in the system, then

$$L_{uu}\mathcal{X}_u = W_{ul}\mathcal{X}_l \iff L_{uu}\mathcal{X}_{uu} = -L_{ul}\mathbf{y}_l \quad (2)$$

Equation (2) above can be solved via the iteration (Chapelle et al., 2009):

$$\mathcal{X}_i^{(t+1)} = \frac{1}{L_{uu,ij}} \left(-(L_{ul}\mathbf{y}_l)_i - \sum_{j \neq i} L_{uu,ij} \mathcal{X}_j^{(t)} \right). \quad (3)$$

Equation (3) is transducing a label \mathcal{X}_i^{t+1} to \mathcal{X}_i as a weighted average of the labels of its neighbors with the transition weights. The diffusion process initializes with

$$\mathcal{X}_{ic}^{(0)} = \begin{cases} 1 & \text{if } \mathbf{z}_i \in Z_l \text{ and } c = \mathbf{y}_i \\ -1 & \text{if } \mathbf{z}_i \in Z_l \text{ and } c \neq \mathbf{y}_i \\ 0 & \text{if } \mathbf{z}_i \in Z_u. \end{cases}$$

The labels are propagated to \mathcal{X}_u gradually for t steps. At the t -th step,

$$\mathcal{X}_{ic}^{(t)} = \begin{cases} 1 & \text{if } \mathbf{z}_i \in Z_l \text{ and } c = \mathbf{y}_i \\ -1 & \text{if } \mathbf{z}_i \in Z_l \text{ and } c \neq \mathbf{y}_i \\ (M\mathcal{X}_{:,c}^{(t-1)})_i & \text{if } \mathbf{z}_i \in Z_u. \end{cases}$$

4.3 Query criterion

The matrix $\chi^{(T)}$ of propagated values can be interpreted as **uncertainties** measured by the absolute value $|\chi_{c,i}^{(T)}|$. Specifically, the absolute value magnitude represents a measure of uncertainty on whether vertex i belongs to class c . The magnitude can be used to select the new batch to query as

$$D'_{sub} = \{x_i : \arg \min_{\mathbf{z}_i \in \mathbf{Z}_u} \min_{c \in [C]} \|\chi_{c,i}^{(T)}\|\}, \quad (4)$$

where \min^B denotes the B smallest elements. The selection criterion in Equation (4) depends on the initialization strategy used. Above we considered a one-vs-all approach, in supplementary material other variants are suggested.

We demonstrate the exploration-refinement trade-off of (4) in Figure 3, with a subset of MNIST (LeCun et al., 1998) representation in a trained ResNet18 (He et al., 2016). Higher query rate is observed close to the decision boundary after the overall clusters have been explored (queried samples are in bold round points). We also demonstrate that the query selection along the boundary captures ‘4’s and ‘9’s that have similar shape, ‘leg’ size, and orientation. These samples whose similarity can be best learned via annotation are automatically selected by our criterion (4) for annotation.

In Figure 4 plot the latent representation of CIFAR10 (Krizhevsky et al., 2009). We mark the points selected by the first five rounds as dark, round dots and data selected by the next five rounds as rectangular, dark dots. Different color stands for different classes and data in lighter color are the latent representation of all the CIFAR10 data. Here a similar trend is captured showing the sample selection start with exploration and then tends to the refinement of decision boundaries between clusters of different classes.

Exploration and Refinement. Our query criterion coupled with the diffusion process allows to explore the data set at early stages of active learning and switch to refinement when exploration has saturated. To understand this mechanism we show in the following that the diffusion iterant χ^t converges to the second eigenvector ϕ_2 of the graph’s Laplacian as $t \rightarrow \infty$. As we show below, asymptotically ϕ_2 provides a relaxed solution to the minimal normalized cut problem, where the cut corresponds to the decision boundary between the two classes in $G(V, E, W)$.

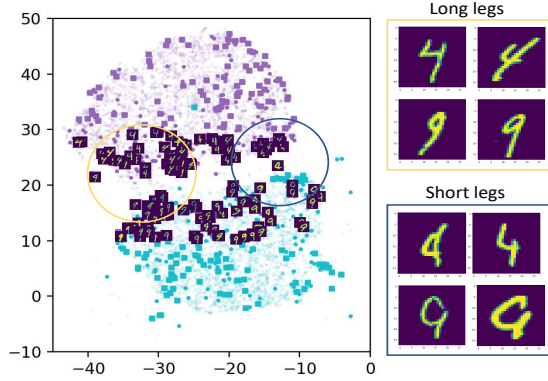


Figure 3: The DGMG selection of digits 4s and 9s (from MNIST) in an embedding space of ResNet18 well-trained with full data and labels.

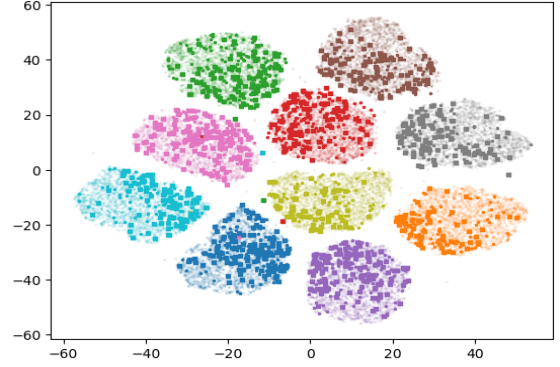


Figure 4: The DGMG selection of CIFAR10 in a ResNet18 embedding space. The dark dots are selected points by DGMG.

At early stages of label acquisition low magnitude entries in χ correspond to data points that are unreachable from the training set via diffusion and need to be explored. At later stages all unlabelled data points X_u are reachable via diffusion from the labelled set X_l . At this stage low magnitude entries correspond to the transition between the two classes -1 and 1. These nodes capture the eigenvector’s transition from negative to positive entries. Therefore, sampling these points corresponds to the refinement of the decision boundary. We provide the main theoretical result on the convergence of $\chi^{(t)}$ and refer for further details in Kushnir & Luca Venturi (2023).

Lemma 4.1. *Let $\lambda_1, \dots, \lambda_n, \phi_1, \dots, \phi_n$ be the solutions to the system: $L\phi = (1 - \lambda)D\phi$. Then $\chi^{(t)}$ converges to ϕ_2 via the iteration (3) with M , as $t \rightarrow \infty$.*

4.4 Deep active learning with the task classifier

At the last stage of the algorithm we input the restricted subset D'_{sub} into the task net and using a baseline active learning criterion we select the final set D^* to be sent for annotation. Clearly feeding pool data into the network poses a significant computational cost. However, since the restricted set D'_{sub} is significantly smaller than D_u we observe a significant speedup in the query time. In our experiments we used two simple baseline to demonstrate the speed of DGAL. However, any other deep active learning criterion can be used, including another diffusion-based criterion (Kushnir & Luca Venturi, 2023).

Least Confidence. Confidence sampling (Lewis, 1995): $x^* = \arg \max_x (1 - f_{\hat{c}}(x))$, where $f(x)$ is the prediction probability and $\hat{c} = \arg \max f(x)$. Denoted as **DGLC**. **Margin.** Margin sampling (Scheffer et al., 2001): $x^* = \arg \min_x (f_{\hat{c}_1}(x) - f_{\hat{c}_2}(x))$, where \hat{c}_1, \hat{c}_2 are the first and second most probable prediction labels respectively. Denoted as **DGMG**.

Algorithm 2 The DGAL strategy

Input: Labeled data D_l , unlabeled pool D_u , the initial VAE

model g , the task model f_θ , batch size B , round R , a query strategy Q

Train g with the full dataset (without label information)

Build the graph $G = (V, E, W)$ using the latent space $g(D) = Z$

for $r = 1$ **to** R **do**

 Initialize $\mathcal{X}^{(0)}$ based on D_l

for $t = 1$ **to** T **do**

$\mathcal{X}^{(t)} = M\mathcal{X}^{(t-1)}$

$\mathcal{X}^{(t)} = \mathcal{X}^{(t-1)} \cup D_l$

end for

Query a restricted set $D'_{sub} = \{x_q : \mathbf{z}_q = \arg \min_{i \in Z_u, c \in [C]} |\mathcal{X}_{i,c}^{(T)}|\}$

Active sub-sampling of batch B from D'_{sub} with criterion Q

and network f_θ : $D^* = Q(f_\theta, D'_{sub})$

Annotate D^*

Update $D_l = D_l \cup D^*$

Train f_θ with D_l

end for

4.5 The VAE-DGAL algorithm

We provide VAE-DGAL pseudo code in Algorithm 2. We note that the input to VAE-DGAL includes the labeled and unlabeled pool set, the VAE architecture, and the task classification network f_θ . After training the representation model g , we start the active learning cycles that entails diffusion based selection for restricting the pool set, feeding the restricted set to the task network f_θ and using a baseline active learning criterion to select the final set. After augmenting the training set with the final set, f_θ is trained again and the process repeats.

5 Experiments

As shown in this section, our experiments validate our goal achievement to reduce the query time while maintaining highest accuracy. We report DGAL improved query time vs. accuracy trade-off and compare it with pivotal SOTA baselines, including SEAL which aims, as well, to reduce query time. Additionally, we provide classical active learning empirical analysis results of the trade-off between the number of queried data points and accuracy, and we provide average query times, for all baselines and data sets. We also provide an ablation study with VAE-SEALS (see Algorithm 3) and with random versions of pool set restriction.

5.1 Benchmarks

- **Random:** selects samples uniformly at random for annotation.
- **Confidence based methods:** A set of conventional selection strategies includes Least-Confidence (LC) (Lewis, 1995), Margin (Scheffer et al., 2001; Luo et al., 2005) and Entropy (Holub et al., 2008). In LC, the instance whose prediction is least confident is selected; Margin selects data that has minimum difference between the prediction probability of the first and second most confident class labels. Entropy selects samples that are most uncertain over all class probabilities in average.
- **BADGE** (Ash et al., 2019a;b): A strategy that selects points based on their gradient magnitude and diversity.
- **CoreSet** (Sener & Savarese, 2017a;b): An algorithm that selects a core-set of points that λ -cover the pool set.
- **SEALS** (Coleman et al., 2022a;b): designated for efficient rare class search that restricts the candidate pool to the nearest neighbors of the currently labeled set to improve computational efficiency. We examine two versions of SEALS, one which updates the feature extractor, and another that sets it fixed using a VAE.
- **GANVAE** (Sinha et al., 2019a;b): A task-agnostic method that selects data points that are not well represented in the label pool using a VAE and an adversarial network. In the original paper, it is referred to as ‘VAAL’.

Data sets and setting. Experiments are conducted on multiple data sets to evaluate how DGAL performs in comparison to SOTA benchmarks. We also perform an ablation study. We experimented with benchmark data sets MNIST LeCun et al. (1998), EMNIST Cohen et al. (2017), SVHN Netzer et al. (2011), CIFAR10 Krizhevsky et al. (2009), CIFAR100 Krizhevsky et al. (2009), and Mini-ImageNet Ravi & Larochelle (2017) data sets. We include classic networks CNN LeCun et al. (1998), ResNet18 He et al. (2016), ResNet50 He et al. (2016), and ViT-Small Dosovitskiy et al. (2020). Data and architecture details are provided in table Table 1. We provide additional training details in the appendix.

5.2 DGMG vs. Benchmarks

Test accuracy vs. query time. In Figure 5 we report accuracy per total query time for a fixed number of queries. We observe for all data sets that DGMG’s accuracy per query time is by far higher than SOTA. Moreover, we also emphasize its ability to reach the highest accuracy vs. the random baseline, which is

Table 1: A summary of data and experimental settings that we used in our paper. Here ‘Pre_n’ is the size of restricted subset D'_{sub} in Algorithm 2. ‘Budget’ is the number of queried data points per round, i.e., the size of D^* . ‘Round’ stands for the total sampling rounds.

Dataset	Pool size	Label size	Input	Initial # of data	DimVAE	Pre_n/Budget/Round	Architectures	Pre-trained	Test size
MNIST	60,000	10	28x28	10	50	100/10/30	CNN	False	10,000
EMNIST letter	124,800	26	28x28	20	256	200/20/50	ResNet18	True	20,800
SVHN	73,257	10	32x32	100	100	500/50/50	ResNet50	False	26,032
CIFAR10	50,000	10	32x32	100	100	5k/200/20	ResNet50	True	10,000
CIFAR100	50,000	100	32x32	100	100	5k/200/20	ViT-Small	True	10,000
Mini-ImageNet	48,000	100	84x84	100	100	5k/200/20	ViT-Small	True	10,000

the fastest method with essentially close to zero query time (approx. 10^{-3} secs.). It can be seen that the acceleration of DGAL is of order of x1000 with respect to the lowest performing benchmark method and x100 with respect to the next best performing method. These results emphasize the advantage of DGALs graph diffusion approach in selecting more impactful samples for the pool set restriction. In particular, the advantage over using the nearest-neighbors to the existing training set, as proposed in SEALS. The KNN criterion does not select a diversified set or even focus on decision boundaries refinement in the restricted set. Consequently, its accuracy gain in each query step is lower. Additionally, the ever growing candidates size in SEALS (by factor of k) is increasing the total query time.

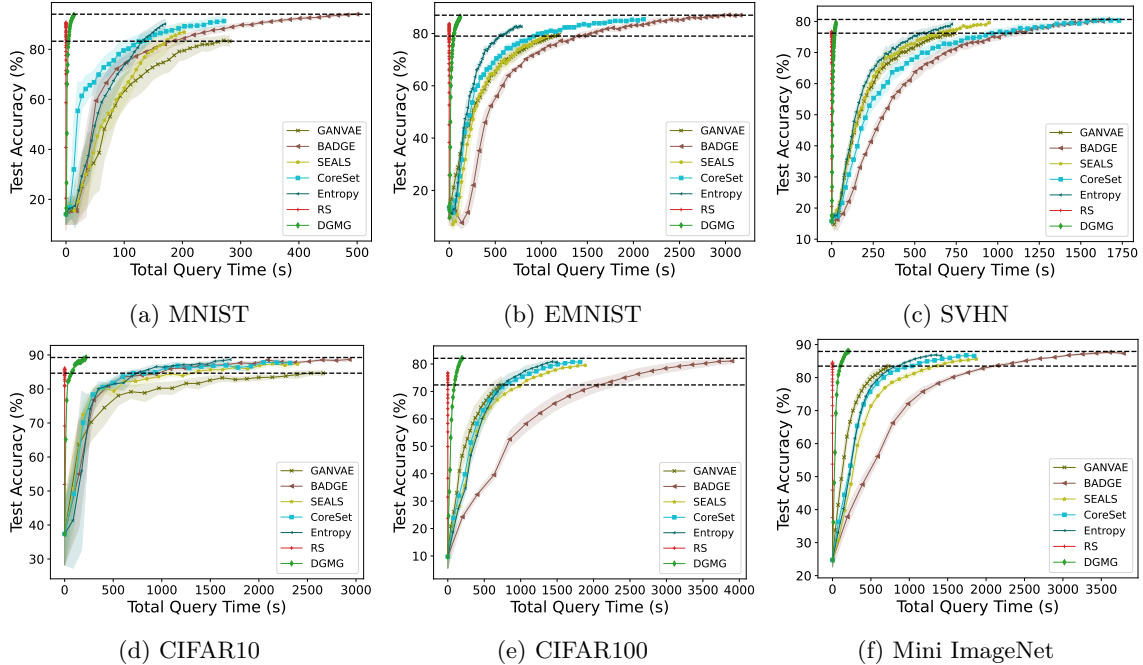


Figure 5: Plots of test accuracy vs. total query time for 6 datasets over 6 benchmarks. The horizontal lines capture the highest and lowest test accuracy among all methods.

We note that in our experiments for Figure 5, SEALS feature extractor is trained with labelled data prior to any acquisition cycles by using a part of the labelled data in order to implement the k -nearest neighbors (KNN) data structure. The remaining data serves for pool acquisition. Clearly, such an approach is not applicable to active learning where initial labels may not even exist, unless transferred from a pre-trained model, as suggested in Coleman et al. (2019). To provide a consistent benchmark, i.e. applying SEALS in the same way for all datasets, we adjust the algorithm by feeding the datasets into the trained task model to get an embedding representation as the feature extractor, which adds up query time. Below, we demonstrate another version of VAE-SEALS when using our unsupervised VAE for fixing the feature extractor to compute

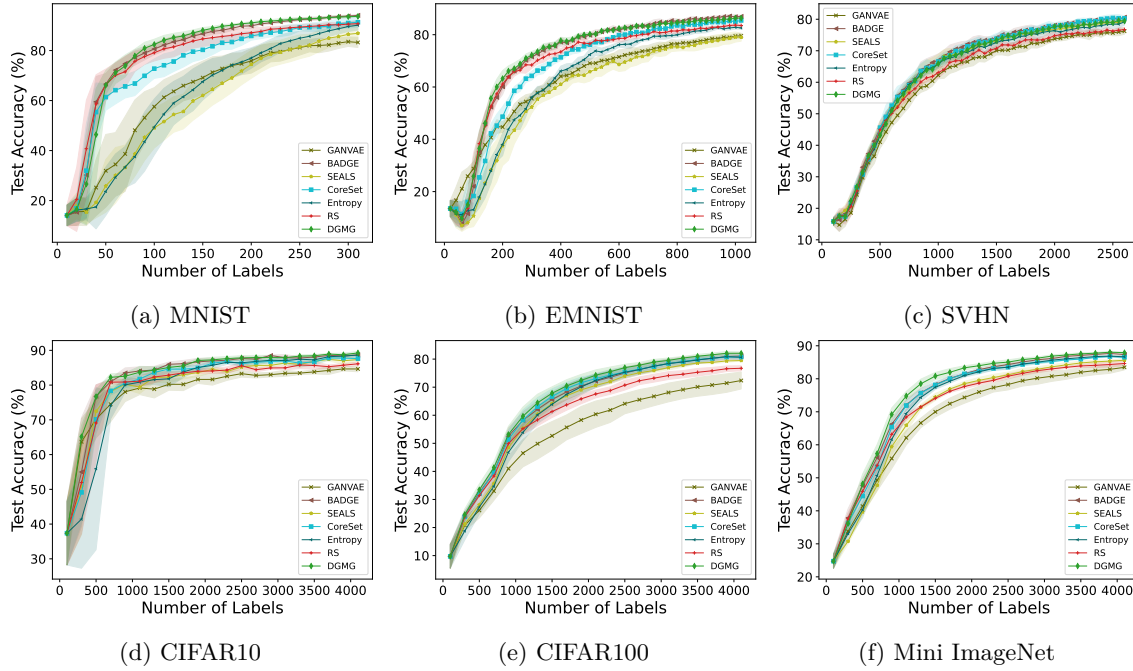


Figure 6: Plots of test accuracy vs. size of queried data. Each experiment is run at fixed query rounds for different methods and has been repeated 5 times.

the KNN graph only once, discarding the featurizer from the query time calculation. Even then SEALS is slower than DGAL in query time and worse in its query-vs-accuracy trade off.

Test accuracy vs. number of selected labels. In Figure 6, we report the classical active learning trade off between accuracy and training set size. DGAL is observed to be competitive with several SOTA benchmarks, in particular, BADGE of Ash et al. (2019a) and CoreSet of Sener & Savarese (2017a). SEALS on the other hand, is observed to be lagging in several data sets in early stage of the active learning because its selection criterion is relying on the nearest neighbors of the existing training set which does not diversify the restricted set enough. In fact, even its accuracy in the late stage of active learning does not get close to existing benchmarks because refinement is not occurring either in the nearest neighbor-based query criterion.

Average query time. In Figure 7 DGALs average query time is an order of magnitude lower than that of all benchmarks. Note that random (RS) baseline has an almost zero query time (at most 10^{-3} secs).

VAE and graph construction time. We provide running time for the VAE and graph construction in Table 2 in the appendix. As seen, even with the pre-processing time our method is still faster than other methods, in particular, faster than the SEALS algorithm **without** its additional pre-processing time. We note that the pre-processing time is a one-time procedure, while the query is repeated multitude times, depending on each case. Hence, total query time can increase significantly higher than the pre-processing time. Hence the advantage of reducing it even with the price of pre-processing time.

5.3 DGMG vs. VAE-SEALS in accuracy and query time

In this section, we compare DGMG and DGLC with VAE-SEALS (see Algorithm 3). In VAE-SEALS, instead of extracting the features of unlabeled data from the task model and re-computing its KNN graph at each round, we use the same VAE latent space as used in DGMG. We note that in the SEALS paper Coleman et al. (2019), the authors didn't specify the 'featurizer' or mention a specific representation space in the algorithm.

To some extent this is another ablation study to verify that our query component based on the diffusion is outperforming existing KNN criterion of SEALS, where the same representation is used. We provide Figure 8

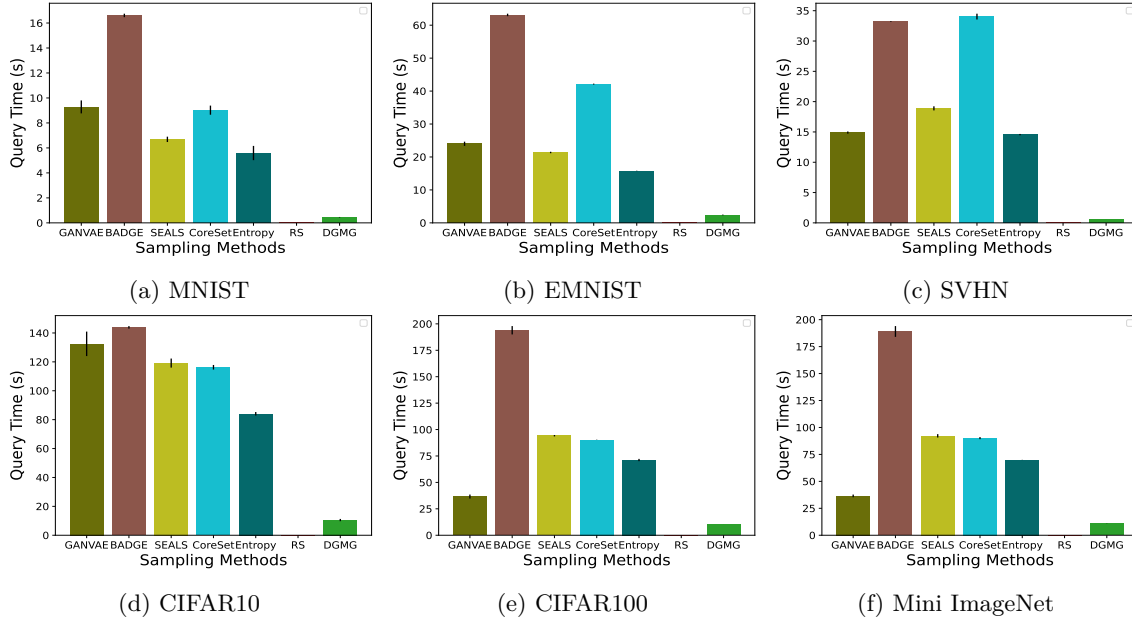


Figure 7: Query time for 6 benchmarks and DGMG, averaged over a fixed number of rounds for each method. The average time is averaged over 5 repetitions for each experiment.

below and figures 9 and 10 in the appendix. This study provides different experimentation on using a static pre-computed data representation with the KNN criterion, and its effect on the overall accuracy and query time of the methods. It also provides a view on the different versions of DGAL (DGMG and DGLC) and the advantage of the DGAL latent diffusion methodology over other restriction criteria. In particular, the comparison between VAE-SEALS and DGAL versions shows that DGAL is faster and achieve better accuracy. And, as seen in Figs. 8, DGMG has better accuracy than DGLC in most data sets.

In Figure 8, DGAL versions have an advantage over the VAE-SEALS. The VAE-SEALS can achieve similar accuracy with EMNIST, SVHN, CIFAR10 and Mini-ImageNet but uses more time than ours in these cases. It shows that the diffusion graph on latent space is more powerful than simply applying KNN on a latent space. On the other data sets SEALS doesn’t achieve the accuracy that DGAL achieves within the same range of queries.

Comparing DGLC with VAE-SEALS in Figure 9, we observe the importance of pre-selection. The pre-selection of SEALS lacks diversity at the first few rounds of data acquisition. Under the same sub-sampling method (the least confidence sampling) after pre-selection, DGLC has an obvious advantage over VAE-SEALS at the beginning of the active learning cycles, especially for MNIST, EMNIST, CIFAR10 and CIFAR100. Also we see in this experiment that DGMG outperforms DGLC in accuracy over most data-sets. Mostly due to Margin’s exploratory nature.

Algorithm 3 The VAE-SEALS strategy

Input: Labeled data D_l , unlabeled pool D_u , the initial VAE model g , the task model f_θ , batch size B , round R , a query strategy Q , label y
train g with the full dataset (without label information)
implement the k -nearest neighbors structure $\mathcal{N}(\cdot, \cdot)$ on the latent space $g(D) = Z$
initialize the limited unlabeled pool as $D_u = \cup_{(Z, y) \in D_l} \mathcal{N}(Z, k)$
for $r = 1$ **to** R **do**
 active sub-sampling of a batch B **from** D_u
 with
 criterion Q and network f_θ : $D^* = Q(f_\theta, D_u)$
 annotate D^*
 update $D_l = D_l \cup D^*$, $D_u = (D_u \setminus D^*) \cup \mathcal{N}(D^*, k)$
train f_θ with D_l
end for

In Figure 10, we observe that in most cases, our methods (DGMG, DGLC) win over the others in average query time. But still the overall difference is quite close. Due to the nature of the restriction process all methods reduce the query time due to a smaller pool set. Nevertheless, as we see in Figures 8 and 9, while VAE-SEALS average query time may be similar to DGAL’s, its accuracy trade-off with the query time is significantly worse than DGALs.

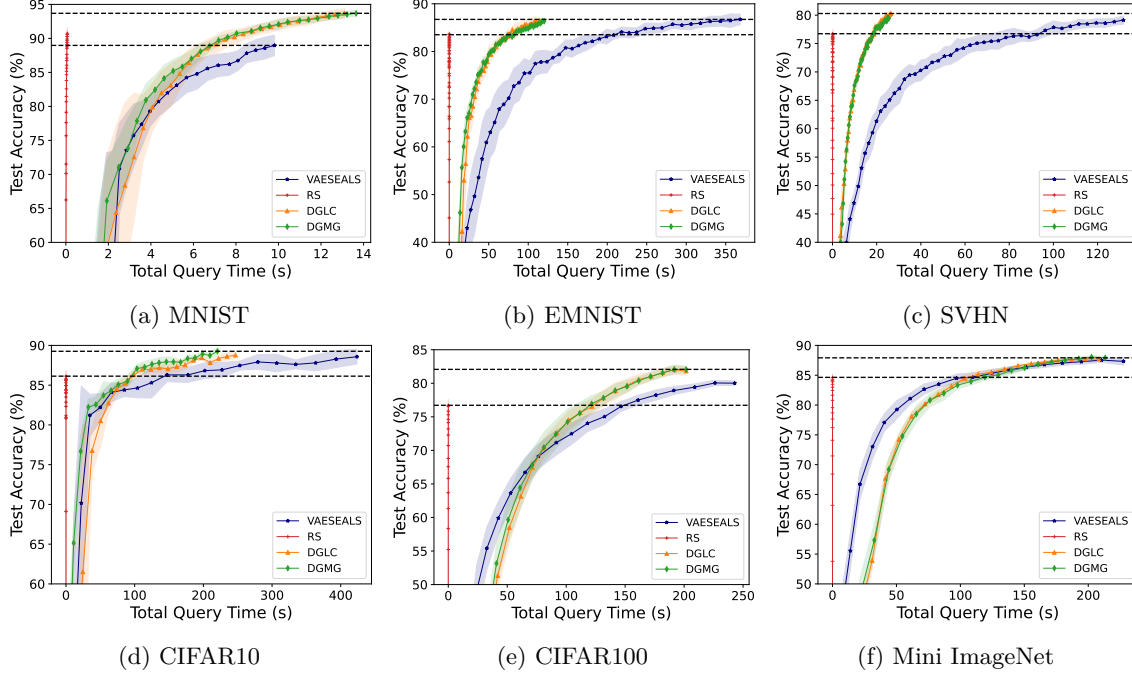


Figure 8: Test accuracy vs. total query time for VAE-SEALS, DGMG, DGLC, and Random (RS). The horizontal lines capture the highest and lowest test accuracy among all methods.

5.4 Ablation study

In the ablation study, we compare DGMG with RSMG, Margin and the baseline Random Sampling (RS). In RSMG, the pre-selection is random sampling while in DGMG it’s based on label diffusion. Due to space limitation we provide plotted results in the appendix.

In Figure 11 we plot the test accuracy vs. size of queried data, and observe DGMG’s advantage especially at the early stage of learning. For example, in Figure 11d, DGMG is above RSMG and RS from 100 to 700 at the total number of labels. Similar trend exists also in Figure 11b, Figure 11c, and Figure 11e. It shows the latent diffusion graph pre-selects better than random sampling. In Mini-ImageNet, DGMG is close to RSMG, perhaps because larger data sets require more exploration and the random baseline is a good explorer criterion. Margin sometimes achieves worse results at early learning. Yet it achieves similar accuracy as in DGMG at later stages of learning as it essentially uses a similar criterion but without the pre-selection. On the other hand, Margin’s query time is worse than DGMG and RSMG as seen consistently in Figure 12.

In Figure 12 we provide the average query time for each method. We observe advantage for DGMG and RSMG in query time in comparison with Margin, mostly due to the efficiency of the restriction method. DGMG uses about 1/8 time of Margin while achieving better test accuracy, as seen in Figure 12. While RSMG uses a small amount of query time, DGMG, in most cases, trades better additional time for better accuracy, as seen in Figure 11.

References

- Jordan T Ash, Chicheng Zhang, Akshay Krishnamurthy, John Langford, and Alekh Agarwal. Deep batch active learning by diverse, uncertain gradient lower bounds. *arXiv preprint arXiv:1906.03671*, 2019a.
- Jordan T Ash, Chicheng Zhang, Akshay Krishnamurthy, John Langford, and Alekh Agarwal. Project. <https://github.com/JordanAsh/badge>, 2019b.
- Zalán Bodó, Zsolt Minier, and Lehel Csató. Active learning with clustering. In *Active Learning and Experimental Design workshop In conjunction with AISTATS 2010*, volume 16 of *Proceedings of Machine Learning Research*, pp. 127–139, Sardinia, Italy, 16 May 2011.
- Joan Bruna and Stéphane Mallat. Invariant scattering convolution networks. *IEEE transactions on pattern analysis and machine intelligence*, 35(8):1872–1886, 2013.
- Jeff Calder, Brendan Cook, Matthew Thorpe, and Dejan Slepcev. Poisson learning: Graph based semi-supervised learning at very low label rates. In *International Conference on Machine Learning*, pp. 1306–1316. PMLR, 2020.
- Olivier Chapelle, Bernhard Scholkopf, and Alexander Zien. Semi-supervised learning (chapelle, o. et al., eds.; 2006)[book reviews]. *IEEE Transactions on Neural Networks*, 20(3):542–542, 2009.
- Gregory Cohen, Saeed Afshar, Jonathan Tapson, and Andre Van Schaik. Emnist: Extending mnist to handwritten letters. In *2017 international joint conference on neural networks (IJCNN)*, pp. 2921–2926. IEEE, 2017.
- Cody Coleman, Christopher Yeh, Stephen Mussmann, Baharan Mirzasoleiman, Peter Bailis, Percy Liang, Jure Leskovec, and Matei Zaharia. Selection via proxy: Efficient data selection for deep learning. *arXiv preprint arXiv:1906.11829*, 2019.
- Cody Coleman, Edward Chou, Julian Katz-Samuels, Sean Culatana, Peter Bailis, Alexander C Berg, Robert Nowak, Roshan Sumbaly, Matei Zaharia, and I Zeki Yalniz. Similarity search for efficient active learning and search of rare concepts. In *Proceedings of the AAAI Conference on Artificial Intelligence*, volume 36, pp. 6402–6410, 2022a.
- Cody Coleman, Edward Chou, Julian Katz-Samuels, Sean Culatana, Peter Bailis, Alexander C Berg, Robert Nowak, Roshan Sumbaly, Matei Zaharia, and I Zeki Yalniz. Project. <https://github.com/webis-de/small-text>, 2022b.
- Sanjoy Dasgupta. Two faces of active learning. *Theoretical computer science*, 412(19):1767–1781, 2011.
- Carl Doersch. Tutorial on variational autoencoders. *arXiv preprint arXiv:1606.05908*, 2016.
- Alexey Dosovitskiy, Lucas Beyer, Alexander Kolesnikov, Dirk Weissenborn, Xiaohua Zhai, Thomas Unterthiner, Mostafa Dehghani, Matthias Minderer, Georg Heigold, Sylvain Gelly, et al. An image is worth 16x16 words: Transformers for image recognition at scale. *arXiv preprint arXiv:2010.11929*, 2020.
- John Doucette and Malcolm I Heywood. Gp classification under imbalanced data sets: Active sub-sampling and auc approximation. In *Genetic Programming: 11th European Conference, EuroGP 2008, Naples, Italy, March 26-28, 2008. Proceedings 11*, pp. 266–277. Springer, 2008.
- Melanie Ducoffe and Frederic Precioso. Adversarial active learning for deep networks: a margin based approach. *arXiv preprint arXiv:1802.09841*, 2018.
- Seyda Ertekin, Jian Huang, Leon Bottou, and Lee Giles. Learning on the border: active learning in imbalanced data classification. In *Proceedings of the sixteenth ACM conference on Conference on information and knowledge management*, pp. 127–136, 2007.
- Yarin Gal, Riashat Islam, and Zoubin Ghahramani. Deep bayesian active learning with image data. In *International Conference on Machine Learning*, pp. 1183–1192. PMLR, 2017.

- Daniel Gissin and Shai Shalev-Shwartz. Discriminative active learning. *arXiv preprint arXiv:1907.06347*, 2019.
- Kaiming He, Xiangyu Zhang, Shaoqing Ren, and Jian Sun. Deep residual learning for image recognition. In *Proceedings of the IEEE conference on computer vision and pattern recognition*, pp. 770–778, 2016.
- Alex Holub, Pietro Perona, and Michael C Burl. Entropy-based active learning for object recognition. In *2008 IEEE Computer Society Conference on Computer Vision and Pattern Recognition Workshops*, pp. 1–8. IEEE, 2008.
- Miriam Huijser and Jan C van Gemert. Active decision boundary annotation with deep generative models. In *Proceedings of the IEEE international conference on computer vision*, pp. 5286–5295, 2017.
- Jack Kiefer and Jacob Wolfowitz. Stochastic estimation of the maximum of a regression function. *The Annals of Mathematical Statistics*, pp. 462–466, 1952.
- Diederik P Kingma and Jimmy Ba. Adam: A method for stochastic optimization. *arXiv preprint arXiv:1412.6980*, 2014.
- Diederik P Kingma and Max Welling. Auto-encoding variational bayes. *arXiv preprint arXiv:1312.6114*, 2013.
- Diederik P Kingma, Max Welling, et al. An introduction to variational autoencoders. *Foundations and Trends® in Machine Learning*, 12(4):307–392, 2019.
- Durk P Kingma, Shakir Mohamed, Danilo Jimenez Rezende, and Max Welling. Semi-supervised learning with deep generative models. *Advances in neural information processing systems*, 27, 2014.
- Alex Krizhevsky, Geoffrey Hinton, et al. Learning multiple layers of features from tiny images. 2009.
- Dan Kushnir. Active-transductive learning with label-adapted kernels. In *20th ACM SIGKDD international conference on Knowledge discovery and data mining*, volume 20, pp. 462–471, 2014.
- Dan Kushnir and luca Venturi. Diffusion-based sampling for deep active learning. In *Fourteenth International Conference on Sampling Theory and Applications*, 2023. URL <https://openreview.net/forum?id=j7QnDxW87FU>.
- Yann LeCun, Léon Bottou, Yoshua Bengio, and Patrick Haffner. Gradient-based learning applied to document recognition. *Proceedings of the IEEE*, 86(11):2278–2324, 1998.
- David D Lewis. A sequential algorithm for training text classifiers: Corrigendum and additional data. In *Acm Sigir Forum*, volume 29, pp. 13–19. ACM New York, NY, USA, 1995.
- David D. Lewis and William A. Gale. A sequential algorithm for training text classifiers. In *Proceedings of the 17th Annual International ACM SIGIR Conference on Research and Development in Information Retrieval*, SIGIR ’94, pp. 3–12, New York, NY, USA, 1994.
- David G Lowe. Object recognition from local scale-invariant features. In *Proceedings of the seventh IEEE international conference on computer vision*, volume 2, pp. 1150–1157. Ieee, 1999.
- Tong Luo, Kurt Kramer, Dmitry B Goldgof, Lawrence O Hall, Scott Samson, Andrew Remsen, Thomas Hopkins, and David Cohn. Active learning to recognize multiple types of plankton. *Journal of Machine Learning Research*, 6(4), 2005.
- Katerina Margatina, Giorgos Vernikos, Loïc Barrault, and Nikolaos Aletras. Active learning by acquiring contrastive examples. *arXiv preprint arXiv:2109.03764*, 2021.
- Christoph Mayer and Radu Timofte. Adversarial sampling for active learning. In *Proceedings of the IEEE/CVF Winter Conference on Applications of Computer Vision*, pp. 3071–3079, 2020.

- Shaohui Mei, Jingyu Ji, Yunhao Geng, Zhi Zhang, Xu Li, and Qian Du. Unsupervised spatial-spectral feature learning by 3d convolutional autoencoder for hyperspectral classification. *IEEE Transactions on Geoscience and Remote Sensing*, 57(9):6808–6820, 2019.
- Kevin Miller, Jack Mauro, Jason Setiadi, Xoaquin Baca, Zhan Shi, Jeff Calder, and Andrea L Bertozzi. Graph-based active learning for semi-supervised classification of sar data. In *Algorithms for Synthetic Aperture Radar Imagery XXIX*, volume 12095, pp. 126–139. SPIE, 2022.
- Yuval Netzer, Tao Wang, Adam Coates, Alessandro Bissacco, Bo Wu, and Andrew Y Ng. Reading digits in natural images with unsupervised feature learning. 2011.
- Amin Parvaneh, Ehsan Abbasnejad, Damien Teney, Gholamreza Reza Haffari, Anton van den Hengel, and Javen Qinfeng Shi. Active learning by feature mixing. In *Proceedings of the IEEE/CVF Conference on Computer Vision and Pattern Recognition*, pp. 12237–12246, 2022.
- Farhad Pourkamali-Anaraki and Michael B Wakin. The effectiveness of variational autoencoders for active learning. *arXiv preprint arXiv:1911.07716*, 2019.
- Sachin Ravi and Hugo Larochelle. Optimization as a model for few-shot learning. In *International conference on learning representations*, 2017.
- Tobias Scheffer, Christian Decomain, and Stefan Wrobel. Active hidden markov models for information extraction. In *International Symposium on Intelligent Data Analysis*, pp. 309–318. Springer, 2001.
- Ozan Sener and Silvio Savarese. Active learning for convolutional neural networks: A core-set approach. *arXiv preprint arXiv:1708.00489*, 2017a.
- Ozan Sener and Silvio Savarese. Project. https://github.com/ozansener/active_learning_coreset, 2017b.
- Burr Settles. Active learning literature survey. 2009.
- Dan Shen, Jie Zhang, Jian Su, Guodong Zhou, and Chew Lim Tan. Multi-criteria-based active learning for named entity recognition. In *Proceedings of the 42nd annual meeting of the Association for Computational Linguistics (ACL-04)*, pp. 589–596, 2004.
- Karen Simonyan and Andrew Zisserman. Very deep convolutional networks for large-scale image recognition. *arXiv preprint arXiv:1409.1556*, 2014.
- Samarth Sinha, Sayna Ebrahimi, and Trevor Darrell. Variational adversarial active learning. In *Proceedings of the IEEE/CVF International Conference on Computer Vision*, pp. 5972–5981, 2019a.
- Samarth Sinha, Sayna Ebrahimi, and Trevor Darrell. Project. <https://github.com/sinhasam/vaal>, 2019b.
- Zixing Song, Xiangli Yang, Zenglin Xu, and Irwin King. Graph-based semi-supervised learning: A comprehensive review. *IEEE Transactions on Neural Networks and Learning Systems*, 2022.
- Ilya Sutskever, James Martens, George Dahl, and Geoffrey Hinton. On the importance of initialization and momentum in deep learning. In *International conference on machine learning*, pp. 1139–1147. PMLR, 2013.
- Simon Tong and Daphne Koller. Support vector machine active learning with applications to text classification. 2:45–66, 2001. URL <http://dblp.uni-trier.de/db/journals/jmlr/jmlr2.html#TongK01>.
- Yichen Xie, Masayoshi Tomizuka, and Wei Zhan. Towards general and efficient active learning. *arXiv preprint arXiv:2112.07963*, 2021.
- Donggeun Yoo and In So Kweon. Learning loss for active learning. In *Proceedings of the IEEE/CVF conference on computer vision and pattern recognition*, pp. 93–102, 2019.

- Michelle Yuan, Hsuan-Tien Lin, and Jordan Boyd-Graber. Cold-start active learning through self-supervised language modeling. *arXiv preprint arXiv:2010.09535*, 2020.
- Zheng-Jun Zha, Tao Mei, Jingdong Wang, Zengfu Wang, and Xian-Sheng Hua. Graph-based semi-supervised learning with multiple labels. *Journal of Visual Communication and Image Representation*, 20(2):97–103, 2009.
- Beichen Zhang, Liang Li, Shijie Yang, Shuhui Wang, Zheng-Jun Zha, and Qingming Huang. State-relabeling adversarial active learning. In *Proceedings of the IEEE/CVF conference on computer vision and pattern recognition*, pp. 8756–8765, 2020.
- Jia-Jie Zhu and José Bento. Generative adversarial active learning. *arXiv preprint arXiv:1702.07956*, 2017.
- Jingbo Zhu, Huizhen Wang, Tianshun Yao, and Benjamin K Tsou. Active learning with sampling by uncertainty and density for word sense disambiguation and text classification. In *Proceedings of the 22nd International Conference on Computational Linguistics (Coling 2008)*, pp. 1137–1144, 2008.
- Xiaojin Zhu, Zoubin Ghahramani, and John D Lafferty. Semi-supervised learning using gaussian fields and harmonic functions. In *Proceedings of the 20th International conference on Machine learning (ICML-03)*, pp. 912–919, 2003.
- Xiaojin Jerry Zhu. Semi-supervised learning literature survey. Technical report, University of Wisconsin-Madison Department of Computer Sciences, 2005.

A Experimental settings

In the choice of network architectures, we employed different deep neural architectures: CNN, ResNet18, and small vision transformers (ViTs), as presented in Table 1. If not specifically mentioned otherwise, we optimized the network for the cross-entropy loss with SGD Kiefer & Wolfowitz (1952); Sutskever et al. (2013) optimizer at the learning rate 1e-3, momentum 0.9, weight decay 5e-4 for non-pre-trained models. The Adam Kingma & Ba (2014) optimizer with learning rate 1e-3 is used for pre-trained models. For methods that include VAE training, we use Adam optimizer with 5e-4 learning rate by default. For all experiments we adopted an early stopping criterion for epochs iterations with patience 10. For all the methods that need a data embedding feature space (i.e. CoreSet, SEALS and BADGE) from the task model at each round, we added a linear layer at each network architecture of size 50 before the output layer, which are extracted by Pytorch Hooks. All the experiments were carried out on a NVIDIA RTX A6000. All the datasets and neural network information in the appendix follows the same details as showed in Table 1 in the main text.

Latent space generation. To get a representative latent space from data, we use a ResNet18 based encoder for CIFAR100 and MiniImageNet and a CNN-based VAE for the rest of the datasets. We use an Adam optimizer with learning rate 5e-4 and epoch 300. An early stopping criterion is used with patience 20. For the training of GANVAE, we use the same VAE and discriminator with learning rate 1e-4, total epochs 100 and no early stopping.

B Variants of multi-class extension

We propose in the following other possible formulations to extend the diffusion-based active learning criterion to the multi-class setting..

One-vs-all approach In the one-vs-all setting described the batch is queried according to

$$\hat{X} = \arg \min_{i \in X_u}^B q\left(\chi_{:,i}^{(T)}\right)$$

for some chosen function q which measures a notion of uncertainty at point x_i , given the matrix $\chi^{(T)}$. In Section ??, we chose q to be

$$q\left(\chi_{:,i}^{(T)}\right) = \min_{c \in [C]} \left| \chi_{c,i}^{(T)} \right|, \text{ or } q\left(\chi_{:,i}^{(T)}\right) = \left\| \chi_{:,i}^{(T)} \right\|_p$$

for some $p \in [1, \infty]$.

Multivariate diffusion approach Moving from the one-vs-all approach, we can performs the query as follows, using the property that M is a stochastic matrix. For each data point x_i , we propagate a probability vector $\chi_i^{(t)} \in \Delta_C$. This vector can be initialized as

$$\chi_{i,c}^{(0)} = \begin{cases} 1 & \text{if } i \in \mathcal{X}_\ell \text{ and } c = y_i \\ 0 & \text{if } i \in \mathcal{X}_\ell \text{ and } c \neq y_i \\ \frac{1}{C} & \text{otherwise} \end{cases}$$

We can therefore diffuse the matrix aggregating the signal for all the points, $\chi^{(t)} \in \mathbb{R}^{N \times C}$, and diffuse it as in the binary case:

$$\chi^{(t)} = M \chi^{(t-1)}, \quad \chi^{(t)}|_{\mathcal{X}_\ell} = \chi^{(0)}|_{\mathcal{X}_\ell}$$

Since M is stochastic, it holds that $\chi^{(t)} \in \Delta_C$ at each iteration t . Therefore we can interpret each vector $\chi_i^{(t)}$ as a probability vector of the data point x_i belonging to different classes, obtained by the diffusion above. It therefore makes sense to choose the points to query as

$$\hat{X} = \arg \min_{k \in \mathcal{X}_u}^B q\left(\chi_k^{(T)}\right)$$

where $q : \Delta_C \rightarrow \mathbb{R}$ is some measure of uncertainty. Possible choices include:

- Uncertainty: $q(p) = p_{c^*}$, where $c^* = \arg \max_c p_c$;
- Margin: $q(p) = p_{c^*} - p_{c_2^*}$, where c^* is defined as above and $c_2^* = \arg \max_{c \in [C] \setminus \{c^*\}} p_c$;
- Negative entropy: $q(p) = \sum_{c \in [C]} p_c \log p_c$.

C VAE training and graph building time

Here we provide the total training time for VAE and graph construction time with latent variables.

Table 2: A summary of the VAE training time and graph building time for DGAL (measured in seconds).

Dataset	VAE training	Graph construction
MNIST	182	139
EMNIST letter	478	731
SVHN	276	207
CIFAR10	208	108
CIFAR100	1134	125
MiniImageNet	864	133

D Supplementary results

D.0.1 DGMG vs. VAE-SEALS in accuracy and query time

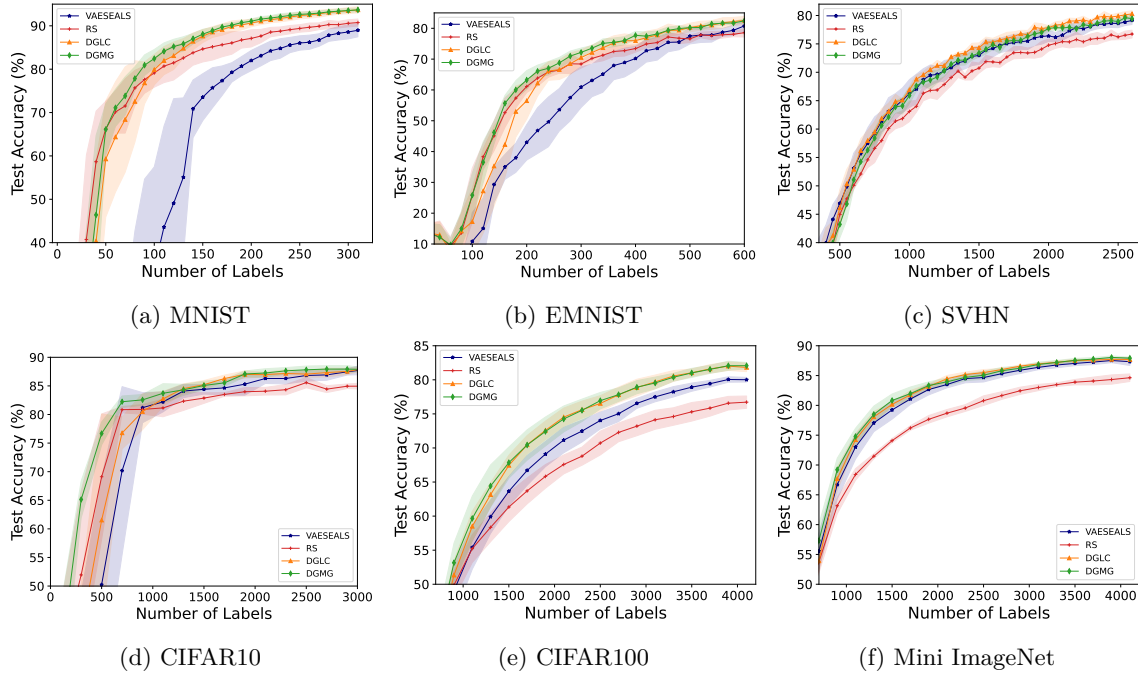


Figure 9: Test accuracy vs. size of queried data for VAE-SEALS, DGMG, DGLC, and Random Sampling (RS) over limited total number of labels. Each experiment is run at fixed query rounds for different methods and repeated 5 times.

D.0.2 Ablation study

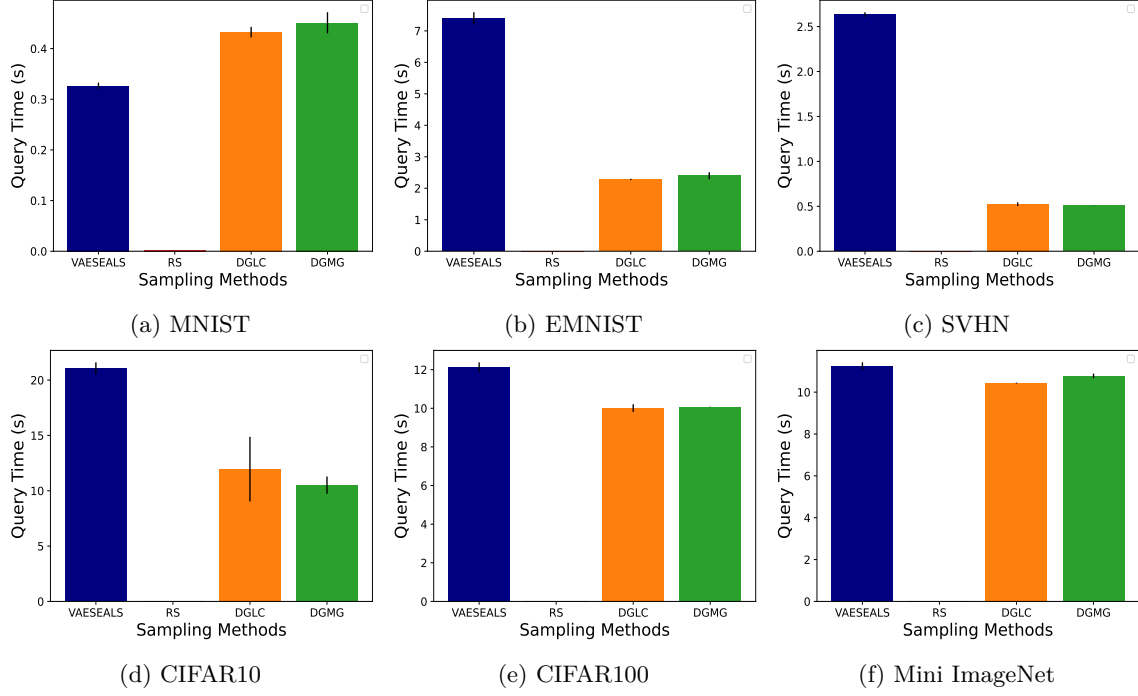


Figure 10: Query time for DGAL methods, VAE-SEALS and Random Sampling (RS), averaged over a fixed number of rounds for each method. The average time is averaged over 5 repetitions for each experiment.

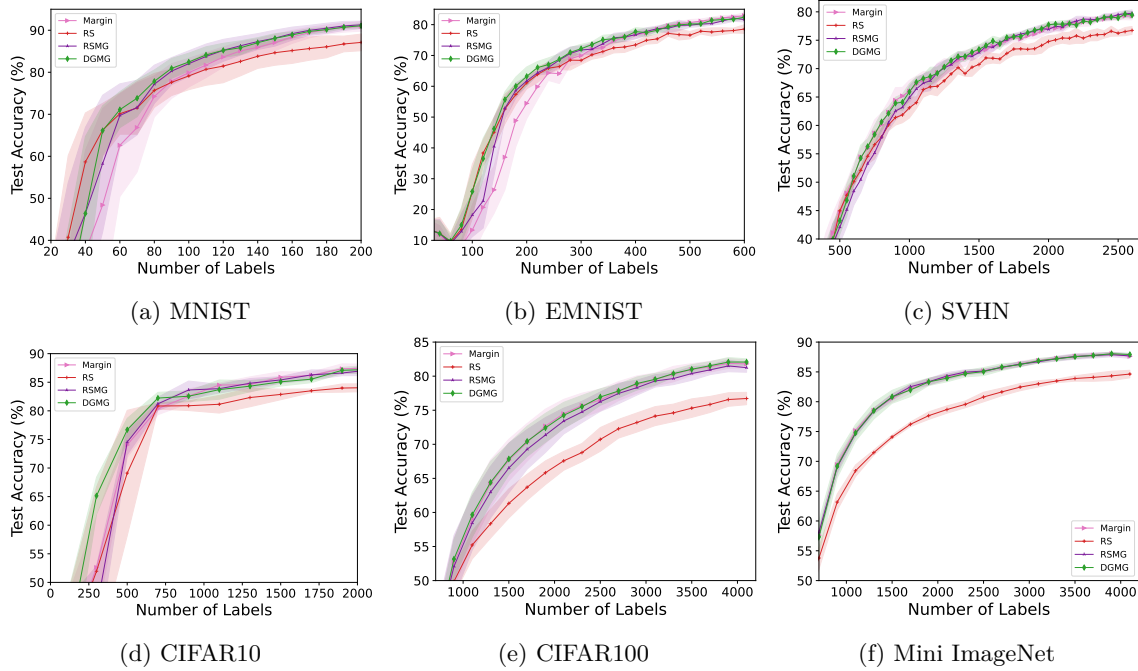


Figure 11: Test accuracy vs. size of queried data for 3 baselines and DGMG. Each experiment is run at fixed query rounds for different methods and has been repeated 5 times.

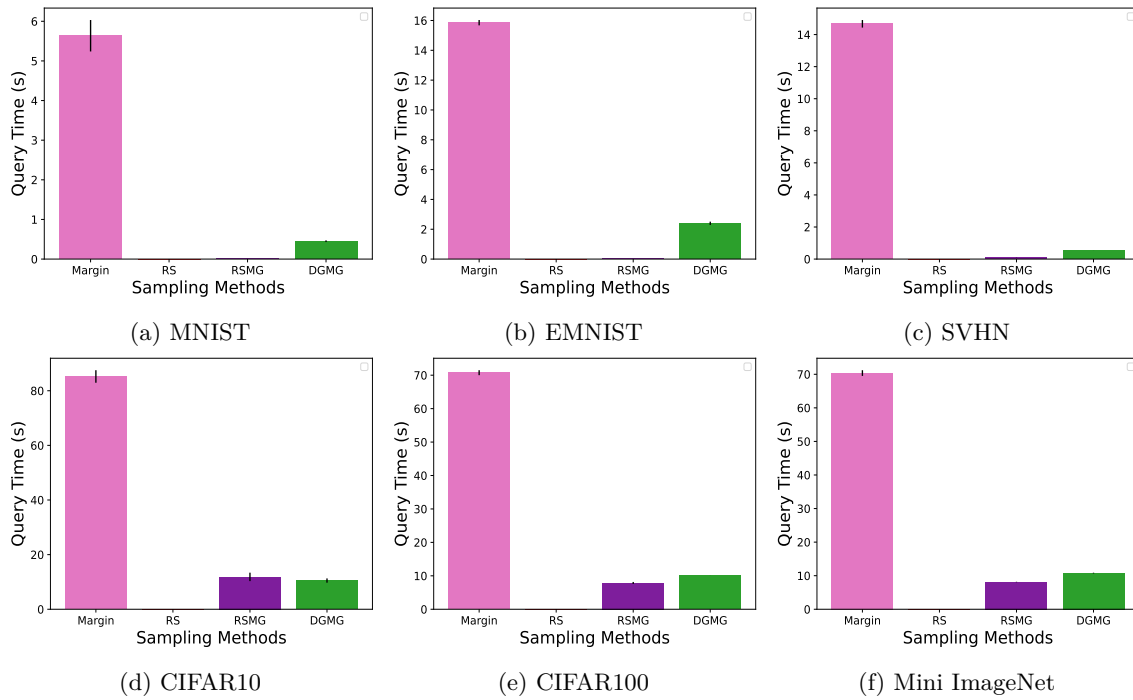


Figure 12: Query time for 3 baselines and DGMG, averaged over fixed rounds for each method. The average time is averaged over 5 repetitions for each experiment.