

AT4TS : Autotune for Time Series Foundation Models

Anonymous authors

Paper under double-blind review

Abstract

Foundation models have been successfully adapted to the task of time series forecasting due to their ability to capture long-range dependencies, as demonstrated in the field of Natural Language Processing (NLP). However, effectiveness of applying these pre-trained time series foundation models (TSFMs) in the target domain is limited due to the need for hyperparameter optimization to match the characteristics of the target domain. To address this limitation, we propose a novel algorithm AT4TS: Autotune for Time Series Foundation Models that aims to efficiently automate the process of selective fine-tuning of pre-trained TSFMs for a given target domain. Our approach helps remove the tedious task of accurately configuring the tunable hyperparameters required to selectively update parameters to enhance predictive performance on unseen out-of-domain target datasets. AT4TS has been validated through diverse pre-trained models like Chronos and Tiny Time Mixers (TTM), fine-tuning strategies like Low Rank Adaptation (LoRA) and custom fine-tuning and state-of-the-art hyperparameter optimization (HPO) methods. Extensive experimental results on real-world benchmark datasets demonstrate that AT4TS efficiently identifies the optimal configuration of tunable hyperparameters for autotuning TSFMs. We show improvements as high as 20.55% and 45.34% for one of the out-of-domain datasets compared to zero-shot pre-trained models for Chronos and TTM respectively.

1 Introduction

Time series forecasting has always been critical for decision-making across various domains including retail, smart grids, healthcare, finance, weather, traffic control among others Peterson (2017) Hernandez et al. (2014). The remarkable success of LLMs in broad domains like Computer Vision (CV) and Natural Language Processing (NLP) Vaswani et al. (2017) Wen et al. (2022a) has prompted researchers to adapt these models to the task of time series forecasting Wu et al. (2022); Garza & Mergenthaler-Canseco (2023); Gruver et al. (2024b) given their ability to capture long range dependencies present in time series data. These models are pre-trained on vast amounts of data spanning a multitude of domains leveraging the general purpose representations learnt in the process. However, to excel on the domain specific downstream task it becomes important to fine-tune these models on datasets from the target domain Wen et al. (2022b). Such adaptation is generally achieved via fine-tuning, which involves updating all the parameters of the pre-trained model Jin et al. (2023); Bommasani et al. (2021); Lv et al. (2023). Given the large number of parameters that are originally trained, full fine-tuning becomes an operational challenge if we wish to adapt these models to the target domain.

Recent studies have shown that the computational burden and inefficiencies associated with full fine-tuning can be mitigated by adapting only a small percentage of the parameters in addition to the pre-trained model for each task which greatly enhances the operational efficiency of these models Hu et al. (2021b). This helps in learning the specific characteristics of the target-domain while also retaining the broad understanding of general time series data acquired during the pre-training phase. These techniques are termed as Parameter-Efficient Fine-Tuning (PEFT). One of the popular PEFT techniques, LoRA (Low Rank Adaptation) Hu et al. (2021b) trains only selective dense layers in a neural network while keeping the pre-trained weights frozen. This approach has been widely applied to various domains such as medical imaging, video text generation and speech synthesis Balne et al. (2024) to name a few. However, its application to time series is under explored.

AutoML, which involves automating the process of composing and parameterizing ML algorithms to maximize a specific metric such as model accuracy on a given dataset has been widely used to improve the accuracy of traditional machine learning and deep learning models He et al. (2021). Leveraging this knowledge, auto-tuning of pre-trained foundation models for a given target domain can potentially lead to improvement in the accuracy of these models compared to traditional fine-tuning with fixed hyperparameters of the fine-tuning algorithms.

To this end, we propose a novel algorithm called AT4TS : Autotune for Time Series Foundation Models, which achieves efficient fine-tuning of pre-trained TSFMs through the integration of parameter-efficient fine-tuning techniques along with hyperparameter optimization of the fine-tuners to improve the performance of time series foundation models in the target domain. We illustrate our algorithm using two different categories of TSFMs: Chronos, a Transformer-based architecture and TTM, a lightweight non Transformer-based model. In particular, to achieve an efficient implementation of autotuning, we adopt the classical Limited Discrepancy Search (LDS) algorithm introduced by Harvey & Ginsberg (1995) to optimize the hyperparameter selection process. This algorithm is essentially a depth-first search strategy that identifies new set of solutions by iteratively increasing the number of discrepancy values where the discrepancy refers to the number of variables in the current configuration that differ from their values in the initial configuration. We further establish the robustness of AT4TS by using it with other hyperparameter optimization methods, namely, Hyperopt Bergstra et al. (2015) and Bayesian Optimization and Hyperband (BOHB) Falkner et al. (2018). The novel contributions of this paper include:

- Automated fine-tuning exploring tunable hyperparameter configurations for fine-tuners of pre-trained time series foundation models to find the optimal hyperparameters for the target domain. To the best of our knowledge, this is the first paper to explore the potential of autotuning TSFMs.
- Generalized applicability of AT4TS algorithm across disparate pre-trained models (transformer based and non-transformer based), fine-tuning strategies (LoRA and custom fine-tuning) and HPO methods (LDS, Hyperopt and BOHB).
- Extensive tests across a suite of out-of-domain real-world benchmark datasets to compare the performance of autotuned TSFMs, traditional fine-tuning strategies, and zero-shot pre-trained models.

2 Related Work

With the recent success of foundation models in the domains of NLP and CV, there has been growing research for leveraging their potential for time series analysis particularly for long-term forecasting. To this end, TSFMs aim to accomplish the zero-shot generalization capabilities across a diverse spectrum of downstream tasks, thereby, minimizing the need for explicit task-specific model development. Furthermore, TSFMs hold the promise of attaining superior performance through domain specific fine-tuning catering to a wide range of applications. Authors in Liang et al. (2024), propose a comprehensive taxonomy offering a thorough understanding of the rapidly evolving landscape of TSFMs. Based on their methodological categorization, most of the popular TSFMs are: Transformer-based, non Transformer-based and diffusion-based models. We briefly discuss the first two categories of TSFMs in this section as we illustrate our approach using one model from each category.

Transformer-based TSFMs: In the first category, authors in Zhou et al. (2021) Wu et al. (2021) Zhou et al. (2022) employ transformer-based architectures to capture long-term dependencies in time series data. They further handle the challenges of quadratic time complexity and high memory usage through self-attention and auto-correlation mechanisms. PatchTST Nie et al. (2022) on the other hand, introduced two key components : segmentation of time series into patches serving as input tokens to the transformer along with channel-independence overcoming the challenge of high memory usage of attention maps. Yet another pioneering work in this area is Lag-Llama Rasul et al. (2023) inspired by the LLaMA Touvron et al. (2023) LLM which utilizes a simple decoder-only transformer architecture for time series forecasting by using lagged features as covariates. Another line of work, LLMTIME Gruver et al. (2024a), uses time series as strings with careful pre-processing specific to the given LLMs’ tokenizer. Likewise, Chronos Ansari et al. (2024) employs

the encoder-decoder transformer architecture from the T5 Raffel et al. (2020) LLM family requiring minimal modifications i.e, tokenization through scaling and quantization.

Non Transformer-based TSFMs: Non-Transformer based models use diverse architectures to efficiently process temporal patterns. One groundbreaking contribution in this category is a relatively smaller model (1-5 million parameters) called Tiny Time Mixers (TTM) Ekambaram et al. (2024). Build upon TSMixer architecture, it uses light-weight MLP Mixer blocks interleaved with simple gated attention outperforming many foundation models with significantly larger model parameter sizes.

Parameter Efficient Fine Tuning (PEFT): In order to make TSFMs more accessible and adaptable to facilitate their wider application to real-world downstream tasks, they can be directly deployed to leverage the general temporal knowledge acquired in the pre-training phase. However, in operational deployments, domain specific target data is used to fine-tune these models to further enhance their zero-shot performance. Most commonly, PEFT techniques have been proposed in NLP and CV for fine-tuning a subset of parameters in various downstream tasks. One of them is LoRA Hu et al. (2021a) which adds trainable low-rank matrices into transformer layers to approximate the weight updates while keeping the existing weights frozen. The application of LoRA in the domain of fine-tuning TSFMs remains largely unexplored due to the rapidly evolving nature of this field and hence, motivates this work. The authors in Gupta et al. (2024) investigate the impact of LoRA based fine-tuning across popular TSFMs which relates to our work, however, they do not attempt autotuning TSFMs using different parameter efficient fine-tuning techniques which makes our contribution novel.

Hyperparameter Optimization (HPO): Hyperparameter optimization (HPO) can potentially act as an important component in searching for optimal hyperparameters for selectively fine-tuning the pre-trained models. Bayesian optimization (BO) has been the state-of-the-art method for optimizing hyperparameters for neural networks Eggenberger et al. (2013) Feurer et al. (2015). It relies on probabilistic modeling of the objective function given the observed data points. Other methods include Hyperband Li et al. (2022) which is a bandit based method that adaptively allocates different budgets b and utilizing successive halving to find the best out of a set of randomly sampled configurations. BOHB leverages the benefits of both BO and HB to achieve faster convergence to the most optimal configurations. Hyperopt is based on bayesian optimization that uses Tree-of-Parzen-Estimators (TPE) Bergstra et al. (2011) algorithm for carrying out hyperparameter optimization for ML algorithms.

3 Methodology

In this section, we first define the problem statement and then present a detailed description of the AT4TS design approach we adopted using selective fine-tuning: LoRA and custom fine-tuning coupled with LDS as the search algorithm.

Problem Statement Given a multivariate time series $X \in \mathbb{R}^{c \times n}$ of length n , number of channels/variables c and context length cl where $1 < cl < n$, the forecasting task is to predict future values $Y \in \mathbb{R}^{c' \times h}$ where c' denotes the number of channels being forecasted and h is the forecast horizon.

To solve the forecasting task described above while also demonstrating the contribution of this work through their application, we employ two TSFMs: Chronos Ansari et al. (2024), a transformer-based model which handles univariate datasets and TTM Ekambaram et al. (2024), a non-transformer-based model built for mutivariate data setting. These models have been pre-trained on a large collection of publicly available time series datasets from varied domains. However, since these models are trained on a broad spectrum of time series data, their performance on a specific task which in our case is the unseen target dataset may not always be optimal.

Chronos with PEFT: We implement AT4TS using Chronos with PEFT. LoRA Hu et al. (2021a), a prevalent PEFT technique helps in integrating domain specific knowledge to the pre-trained model by fine-tuning a minimal number of weights. This is achieved in a storage and compute-efficient manner by constraining the

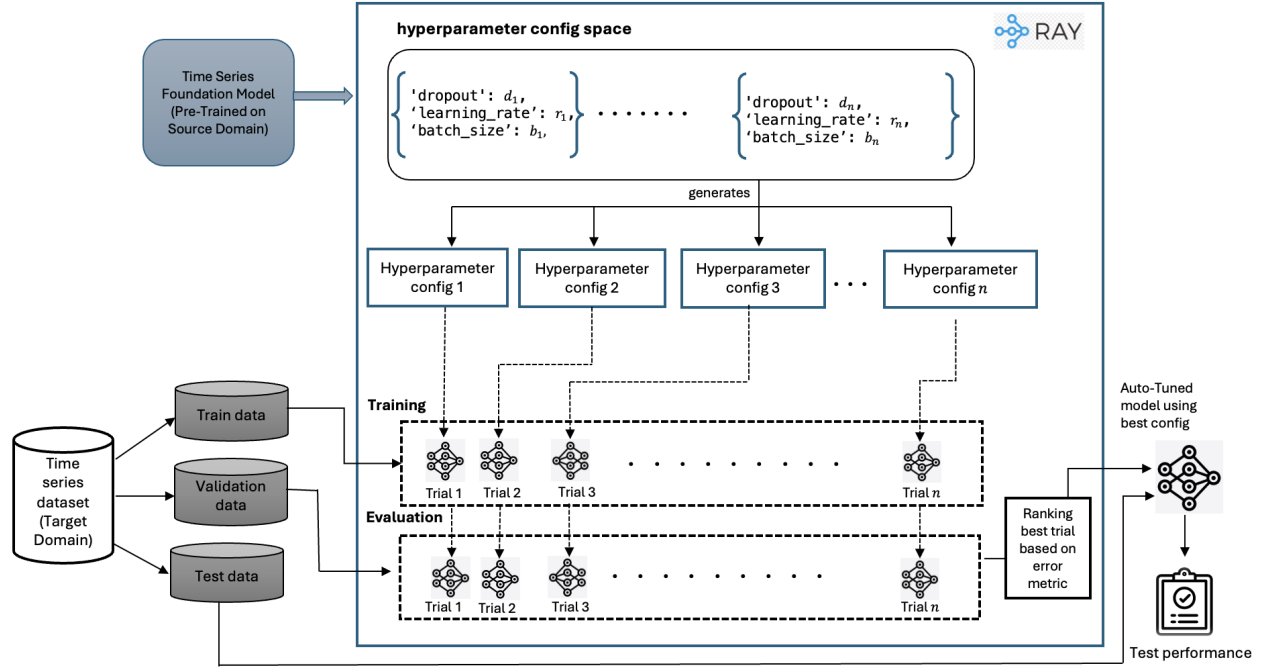


Figure 1: Architecture diagram showing the workflow of our algorithm, AT4TS using Hyperparameter Optimization and Ray Tune for parallelization of the tune trials.

update (ΔW) to the pre-trained weight matrix $W_0 \in \mathbb{R}^{d \times k}$ by representing it with a low-rank decomposition,

$$W_0 + \Delta W = W_0 + BA$$

where $B \in \mathbb{R}^{d \times r}$, $A \in \mathbb{R}^{r \times k}$, and the rank $r \leq \min(d, k)$. During fine-tuning, W_0 is frozen, while the weights of A and B are updated. We adapt the weight matrices corresponding to the self-attention module and the feed-forward layer modules of the transformer architecture.

TTM with custom fine-tuning: In the case of TTM, we adopt the fine-tuning technique as described in Ekambaram et al. (2024) wherein the backbone of the model is frozen while only updating the weights of the TTM forecast head. This is because of the following three reasons: (1) this is the fine-tuning strategy used by TTM developers and therefore, makes it a credible comparison; (2) the size of these models is much smaller and so LoRA is not as efficient as shown by preliminary experiments we conducted; and (3) we want to demonstrate that AT4TS can be applied across different fine-tuning strategies.

AT4TS using parameter efficient fine-tuning and LDS: We design a novel algorithm to perform automated fine-tuning of time series foundation models described above using LoRA and custom fine-tuning methods in conjunction with LDS. This fine-tuning is achieved by using a distributed Ray-based framework¹. Figure 1 shows the architecture diagram of our approach wherein we take a pre-trained model and specify a minimal subset of weights to be trained to adapt the model on the target dataset. The *hyperparameter config space* block corresponds to the hyperparameter search space which is defined as the domain of values that are explored and evaluated during the process of hyperparameter tuning. For instance, LoRA hyperparameters include learning rate, batch size, rank, scaling factor etc as shown in Table 2. The *hyperparameter config blocks 1 to n* correspond to trials which are executed concurrently in a distributed cluster. Each trial represents a model fine-tuned and evaluated on the train and validation split of the target dataset respectively.

¹<https://www.ray.io/>

Algorithm 1 AT4TS algorithm using selective fine-tuning and LDS

Input: Pre-trained Model M , target dataset X split into X_{train} , X_{val} and X_{test} , search space $\mathbf{Y} = \{Y_1, \dots, Y_n\}$, SEARCH with maximum discrepancy δ

Output: Optimally tuned hyperparameters Y_{opt} and Autotuned Model $M_{Y_{\text{opt}}}$

```

1: Define hyperparameter search space  $\mathbf{Y} = \{Y_1, \dots, Y_n\}$ 
2: Execute SEARCH : Initialize  $\mathbf{y}^0$  to default hyperparameters and let  $\mathbf{y}^* \leftarrow \mathbf{y}^0$ 
3: for all  $\theta = 1, \dots, \delta$  do
4:   SEARCH( $\mathbf{y}^*$ ,  $\mathbf{Y}$ ,  $\theta$ , 1)
5: end for
6: return  $\mathbf{y}^*$ ,  $M^*$ 
7: procedure SEARCH( $\mathbf{y}$ ,  $\mathbf{Y}$ ,  $\theta$ ,  $i$ )
8:   if  $\theta == 0$  or  $i > |\mathbf{Y}|$  then
9:      $Y_{\text{opt}}, M_{Y_{\text{opt}}} \leftarrow$ 
       SCORE( $\mathbf{y}$ ,  $X_{\text{train}}$ ,  $X_{\text{val}}$ ,  $M$ )
10:    return  $Y_{\text{opt}}, M_{Y_{\text{opt}}}$ 
11:   else
12:     for all values  $y \in D(\mathbf{Y}[i])$  do
13:       if  $\mathbf{y}[i] == y$  then
14:          $z \leftarrow$  SEARCH( $\mathbf{y}$ ,  $\mathbf{Y}$ ,  $i + 1, \theta$ )
15:       else
16:          $\mathbf{y}' \leftarrow \mathbf{y}$ ;  $\mathbf{y}'[i] \leftarrow y$ 
17:          $z \leftarrow$  SEARCH( $\mathbf{y}'$ ,  $\mathbf{Y}$ ,  $i + 1, \theta - 1$ )
18:       end if
19:     return  $z$ 
20:   end for
21: end if
22: end procedure
23: procedure SCORE( $\mathbf{y}$ ,  $X_{\text{train}}$ ,  $X_{\text{val}}$ ,  $M$ )
24:    $M \leftarrow$  TrainModel( $\mathbf{y}^*$ ,  $X_{\text{train}}$ )
25:   score  $\leftarrow$  EvaluateModel( $M$ ,  $X_{\text{val}}$ )
26:   if score  $>$  best_score then
27:      $M_{Y_{\text{opt}}} \leftarrow M$ 
28:      $Y_{\text{opt}} \leftarrow \mathbf{y}^*$ 
29:     best_score  $\leftarrow$  score
30:   end if
31:   return  $Y_{\text{opt}}, M_{Y_{\text{opt}}}$ 
32: end procedure

```

The most promising hyperparameter configuration is obtained by ranking the trials based on the chosen error or performance metric on the validation split. In the end, the fine-tuned model corresponding to the best-found hyperparameter configuration (also called the autotuned model) is evaluated on the test split of the target dataset.

Algorithm 1 outlines the steps involved in AT4TS. The algorithm starts with initialising the hyperparameter search space. We use Limited Discrepancy Search or LDS Harvey & Ginsberg (1995) to traverse this space effectively starting from an initial configuration of default hyperparameters. It should be noted that AT4TS provides the flexibility of using any other search algorithm and is not limited by LDS. Specifically, LDS takes as input a vector of variables $\mathbf{Y} = \{Y_1, \dots, Y_n\}$ corresponding to the hyperparameters together with their domains of values $\mathbf{D} = \{D(Y_1), \dots, D(Y_n)\}$ representing the hyperparameter search space to be explored and the maximum discrepancy value δ which limits the number of allowed variable-value assignment changes from the initial solution $\mathbf{y}^0 = (y_1^0, \dots, y_n^0)$ where $y_i^0 \in D(Y_i)$ is a value in variable's Y_i domain and outputs the next solution \mathbf{y}^* based on the discrepancy value. Notice that LDS requires the variables to have finite domains of values, and therefore any continuous hyperparameter needs to be discretized. In addition, LDS is required

to look for a reasonably good solution which is typically given by the default hyperparameter configuration here, hence, we set \mathbf{y}^0 to the default LoRA configuration for Chronos and default fine-tuning parameters in case of TTM. We begin with a discrepancy value θ of 1 and conduct an iterative search that allows to change the values of at most θ hyperparameters in the initial solution \mathbf{y}^0 . We then increment θ until θ exceeds the maximum discrepancy value. Function SEARCH defined in line 7 performs the actual exploration of the hyperparameter search space limited by discrepancy θ . This assists in incrementally searching around the default configuration compared to random exploration. For each configuration \mathbf{y}' returned by LDS, we fine-tune the model in line 24 and evaluate it on the validation split to compute the error metric as outlined in the SCORE function in the algorithm. At the end, we get the best configuration \mathbf{y}^* corresponding to the lowest error and the autotuned model M^* in line 6 which is then evaluated on the held out test split.

For illustration, Figure 2 shows the search space explored by LDS with discrepancy value 1 (denoted by LDS(1)) for 3 dummy variables [A, B, C] with domain values $\{a_1, a_2\}$, $\{b_1, b_2\}$ and $\{c_1, c_2\}$, respectively. In this case, LDS(1) starts from the initial assignment of $\{a_1, b_1, c_1\}$ which corresponds to the leftmost blue leaf node and traverses the search space in a depth-first manner visiting only the blue leaf nodes.

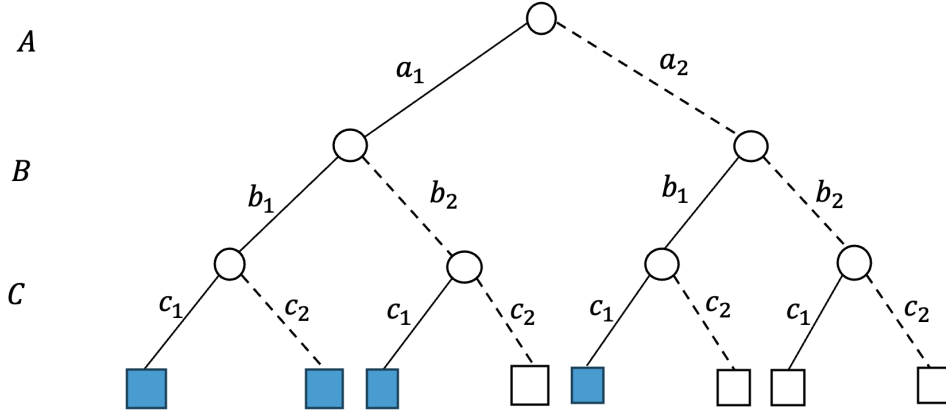


Figure 2: Example of the search space traversed by LDS with maximum discrepancy value = 1.

The algorithm described above is then implemented in a distributed manner using Ray Tune Liaw et al. (2018) which provides an open source framework for distributed model training and selection. Each configuration returned by LDS corresponds to the trials executed concurrently in a cluster. We use the default Ray tune scheduler which is first-in-first-out (FIFO) passing through the trial configurations without performing any early stopping.

4 Experimental Setup

In this section, we present the datasets used in the fine-tuning experiments along with the implementation details of the proposed AT4TS framework.

Datasets For our experiments, we use 10 univariate datasets from the Monash Time Series Forecasting Repository Godahewa et al. (2021) for autotuning Chronos models. These datasets are part of the Benchmark II datasets in Ansari et al. (2024) used for zero-shot evaluation. Table 1 provides the details of the datasets used for the experiments. Each dataset is a collection of series where each series is split into train, validation and test instances. The * in the series length represents average length of the time series for 3 datasets, Weather, Australian Electricity and M5 which consists of variable length time series. The number of instances in validation and test label depend on the prediction horizon which is specific for each dataset. We use the GluonTS library to split the datasets using the same strategy as used in Ansari et al. (2024). For each dataset, the train split includes all the data points from the beginning of the time series up until the last two prediction horizon lengths, which are held out for validation and testing respectively. We use these datasets

Table 1: Univariate Datasets used for the Chronos experiments.

Dataset	Domain	Freq.	Num. Series	Series Length	Prediction Length (H)
Traffic	Transport	1H	862	17544	24
Weather	Nature	1D	3010	14296*	30
ETT (Hourly)	Energy	1H	14	17420	24
ERCOT Load	Energy	1H	8	154854	24
Australian Electricity	Energy	30min	5	231052*	48
Exchange Rate	Finance	1B	8	7588	30
FRED-MD	Economics	1M	107	728	12
NN5 (Daily)	Finance	1D	111	791	56
M5	Retail	1D	30490	1562*	28
ETT (15 min.)	Energy	15min	14	69680	24

Table 2: Chronos: LoRa Hyperparameter Search Space.

Parameter Name	Range of values
alpha	{4, 8, 16, 32, 64}
dropout	{0.0, 0.05, 0.1}
rank	{2, 4, 8, 16, 32}
bias	{"none", "all", "lora_only"}
learning_rate	{0.0001, 0.001, 0.01}
batch_size	{4, 8, 16}
grad_accumulation_steps	{1, 4, 8}

as they have not been used in the pre-training phase of the Chronos T5 models. Similarly, Table 3 lists the datasets used for TTM in our experiments. All the datasets except MORE were used in Ekambaram et al. (2024) for zero-shot/few-shot evaluation with no overlap with the pre-training datasets. These are multivariate benchmark datasets which do not contain any exogenous variables. To further validate the efficacy of our approach in an unseen target domain, we use a real-world wind energy dataset called MORE² data containing exogenous channels. This dataset uses wind park data for 18 months from 11 wind turbines (WT2 to WT11) in a wind park. The dataset consists of SCADA data from the sensors on the wind turbines combined with weather data. In our experiments, we only utilize a sample of this dataset with 9500 points. Since TTM can capture cross-channel correlations and exogenous variables, MORE data is an ideal fit for the autotuning application scenario targeted by our approach.

Models We used Chronos T5 models as the Transformer-based architecture for demonstrating our approach, AT4TS. These models, trained from scratch on time series data, are widely adopted open-source transformers that have achieved state-of-the-art (SOTA) performance in time series analysis. Chronos T5 models have been pre-trained and released in 5 sizes ranging from Tiny (16M), Mini (20M), Small (46M), Base (200M) and Large (710M) with number of model parameters in brackets. In our experiments, we focus on univariate time series forecasting as Chronos models are pre-trained for the univariate setting. We use the lightweight version of the models i.e. Mini in order to utilize minimal computational resources for demonstrating the applicability of our approach. We also used TTM which is a significantly smaller (1-5M) pre-trained model for effective zero/few-shot multivariate forecasting. TTM is composed of TSMixer architecture, based on MLP blocks and has 4 key components namely, TTM backbone, TTM decoder, Forecast head and the optional exogenous mixer known for capturing cross channel relationships and exogenous variables. They have been released as 3 variants: TTM-Base (1M), TTM-Enhanced (4M) and TTM-Advanced (5M) trained with context length, 512, 1024 and 1536 respectively. We specifically used the lightweight

²<https://github.com/MORE-EU/OpenData>

Table 3: Multivariate Datasets used for the TTM experiments.

Dataset	Freq.	Series Length	Total Channels	Target variables	Exogenous variables
MORE	1H	9500	13	1	12
ETTh1	1H	17420			
ETTh2	1H	17420	7	7	
ETTM1	15min	69680			N/A
ETTM2	15min	69680			
Weather	10min	52696	21	21	
Electricity	1H	26304	321	321	

Table 4: TTM: Custom Fine-Tuning Hyperparameter Search Space.

Parameter Name	Range of values
head_dropout	{0.1, 0.4, 0.7}
batch_size	{8, 16, 32, 64}
learning_rate	{0.001, 0.0001}

TTM-Base in our experiments. Our experiments validate that AT4TS is model agnostic and can be flexibly adapted to use both transformer and non-transformer based TSFMs.

Table 5: Mean MASE scores obtained using Chronos T5 mini model in Zero Shot, Default LoRA Fine-Tuning and our approach, AT4TS with LDS.

Dataset	Zero Shot	Default LoRA Fine Tuning	AT4TS(LDS)
Traffic	0.853 (± 0.0012)	0.776 (± 0.0015)	0.747 (± 0.0157)
Weather	0.859 (± 0.0032)	0.848 (± 0.0039)	0.822 (± 0.0043)
ETT (Hourly)	0.795 (± 0.0111)	0.830 (± 0.0179)	0.797 (± 0.0235)
ERCOT Load	0.582 (± 0.0107)	0.566 (± 0.0341)	0.566 (± 0.0341)
Australian Electricity	0.965 (± 0.0406)	1.151 (± 0.0300)	0.832 (± 0.0827)
Exchange Rate	2.054 (± 0.1561)	1.871 (± 0.0527)	1.632 (± 0.1756)
FRED-MD	0.473 (± 0.0105)	0.508 (± 0.0100)	0.511 (± 0.0092)
NN5 (Daily)	0.648 (± 0.0059)	0.605 (± 0.0012)	0.620 (± 0.0138)
M5	0.942 (± 0.0004)	0.926 (± 0.0003)	0.925 (± 0.0005)
ETT (15 min.)	0.709 (± 0.0269)	0.712 (± 0.0172)	0.727 (± 0.0378)

Implementation Details AT4TS has been implemented using Ray Tune Liaw et al. (2018) and Transformers³ libraries. It supports both Transformer and non-Transformer TSFMs as well as parameter efficient fine-tuning (backed by the PEFT⁴ Library). The number and range of tunable hyperparameters are set based on the fine-tuning strategy being used. Tables 2 and 4 show the search space for LoRA hyperparameters and custom fine-tuning hyperparameters used in autotuning Chronos and TTM models respectively. We execute multiple trials selected using LDS for each dataset to find the best hyperparameter configuration and output the autotuned model corresponding to it. We limit the number of trials to 10 in case of Chronos and 15 for TTM to demonstrate the robustness of our approach in a resource-constrained environment. We used the maximum discrepancy value based on the number of hyperparameters to be tuned. In our case, we set this to 8 for Chronos and 2 for TTM. A lower value of maximum discrepancy involves a more focused

³<https://huggingface.co/docs/transformers>

⁴<https://huggingface.co/docs/peft>

Table 6: Mean MASE scores obtained with Chronos T5 mini model using different HPO techniques in AT4TS.

Dataset	AT4TS		
	BOHB	HyperOpt	LDS
Traffic	0.768 (± 0.0041)	0.779 (± 0.0495)	0.747 (± 0.0157)
Weather	0.818 (± 0.0037)	0.824 (± 0.0028)	0.822 (± 0.0043)
ETT (Hourly)	0.798 (± 0.0231)	0.794 (± 0.0036)	0.797 (± 0.0235)
ERCOT Load	0.617 (± 0.0301)	0.602 (± 0.0456)	0.566 (± 0.0341)
Australian Electricity	0.738 (± 0.0699)	0.829 (± 0.0257)	0.832 (± 0.0827)
Exchange Rate	2.262 (± 0.0568)	2.143 (± 0.5007)	1.632 (± 0.1756)
FRED-MD	0.540 (± 0.0560)	0.554 (± 0.0288)	0.511 (± 0.0076)
NN5 (Daily)	0.601 (± 0.0116)	0.597 (± 0.0090)	0.620 (± 0.0138)
M5	0.923 (± 0.0005)	0.922 (± 0.0011)	0.925 (± 0.0005)
ETT (15 min.)	0.694 (± 0.0295)	0.694 (± 0.0121)	0.727 (± 0.0378)

search while higher values allow more broader exploration of the potential hyperparameter search space. To ensure a comprehensive evaluation across different fine-tuning settings in the case of Chronos, we use mean absolute squared error (MASE) as the evaluation metric. Since the model produces probabilistic forecasts, the forecasted value for each datapoint is calculated as the median (0.5-quantile) of 20 samples, which is then used to calculate the metrics similar to Ansari et al. (2024). The MASE scores are averaged across 5 runs. For TTM, we use mean squared error (MSE) as the standard error metric and report average MSE scores across five forecast lengths, $FLs \in \{24, 48, 60, 96, 192\}$ similar to Ekambaram et al. (2024). The hyperparameters for default fine-tuning of TTM for ETTh/ETTm/weather/electricity are configured to the same values as used in Ekambaram et al. (2024). For MORE dataset, we set the default values as follows: *learning rate*=0.001, *head dropout*=0.4 and *batch size*=64. The experiments were performed on a multi-node cluster environment using a combination of CPUs and A100 GPUs. In order to compare the performance of LDS search algorithm with other state-of-the-art HPO methods, we run AT4TS by plugging in Hyperopt and BOHB as the search algorithm. The detailed analysis of the results obtained are discussed in the next section.

Table 7: Mean MSE scores obtained using TTM-Base model in Zero Shot, Default Fine-Tuning and our approach, AT4TS.

Dataset	Zero Shot	Default Fine Tuning	AT4TS
MORE	0.247 (± 0.1129)	0.213 (± 0.1044)	0.135 (± 0.0122)
ETTh1	0.348 (± 0.0281)	0.348 (± 0.0303)	0.343 (± 0.0329)
ETTh2	0.245 (± 0.0614)	0.246 (± 0.0639)	0.241 (± 0.0635)
ETTm1	0.286 (± 0.0534)	0.279 (± 0.0513)	0.259 (± 0.0445)
ETTm2	0.152 (± 0.0471)	0.150 (± 0.0464)	0.144 (± 0.0436)
Weather	0.133 (± 0.0353)	0.133 (± 0.0359)	0.130 (± 0.0347)
Electricity	0.145 (± 0.0305)	0.137 (± 0.0292)	0.120 (± 0.0179)

5 Results

We present comparative results of our approach for Chronos in Table 5 which shows the performance of mini T5 Chronos model variant in zero-shot setting along with different fine-tuning settings. We report MASE averaged over 5 runs for both zero-shot and default fine-tuning setting. For AT4TS, we run 10 trials and report MASE corresponding to the best LoRA configuration, which is also averaged over 5 runs. We observe that the performance of our approach is better than zero-shot and default LoRA fine-tuning for most of the datasets except for datasets such as FRED-MD and NN5 where zero-shot and default LoRA fine-tuning

Table 8: Mean MSE scores obtained with TTM using different HPO techniques in AT4TS.

Dataset	AT4TS		
	BOHB	HyperOpt	LDS
MORE	0.136 (± 0.0129)	0.137 (± 0.0144)	0.135 (± 0.0122)
ETTh1	0.343 (± 0.0329)	0.343 (± 0.0334)	0.343 (± 0.0329)
ETTh2	0.246 (± 0.0681)	0.244 (± 0.0663)	0.241 (± 0.0635)
ETTm1	0.260 (± 0.0449)	0.259 (± 0.0445)	0.259 (± 0.0445)
ETTm2	0.144 (± 0.0434)	0.144 (± 0.0436)	0.144 (± 0.0436)
Weather	0.135 (± 0.0365)	0.130 (± 0.0348)	0.130 (± 0.0347)
Electricity	0.120 (± 0.0179)	0.120 (± 0.0178)	0.120 (± 0.0179)

overtake by a slight margin respectively. This can be attributed to the fact that the pre-trained Chronos T5 model has seen datasets from the aforementioned domains during the pre-training phase as mentioned in Ansari et al. (2024).

However, for target domain datasets such as Exchange Rate and Australian Electricity which do not share any similarity with the pre-training source datasets, our approach outperforms with a significant margin. This also validates that LoRA achieves superior performance while significantly reducing the number of trained parameters for out-of-domain target datasets. In Figure 3, left plot visualizes the average MASE improvement percentage achieved by our approach compared to zero-shot model across 10 datasets. On an average, there is a 4.91% improvement denoted by the red dotted line in the plot. We can see that the autotuned model outperforms the zero-shot model for most datasets. Moreover, it exhibits particularly strong performance on datasets that are out-of-domain for the original pre-trained model such as exchange rate with a significant MASE improvement of 20.55%.

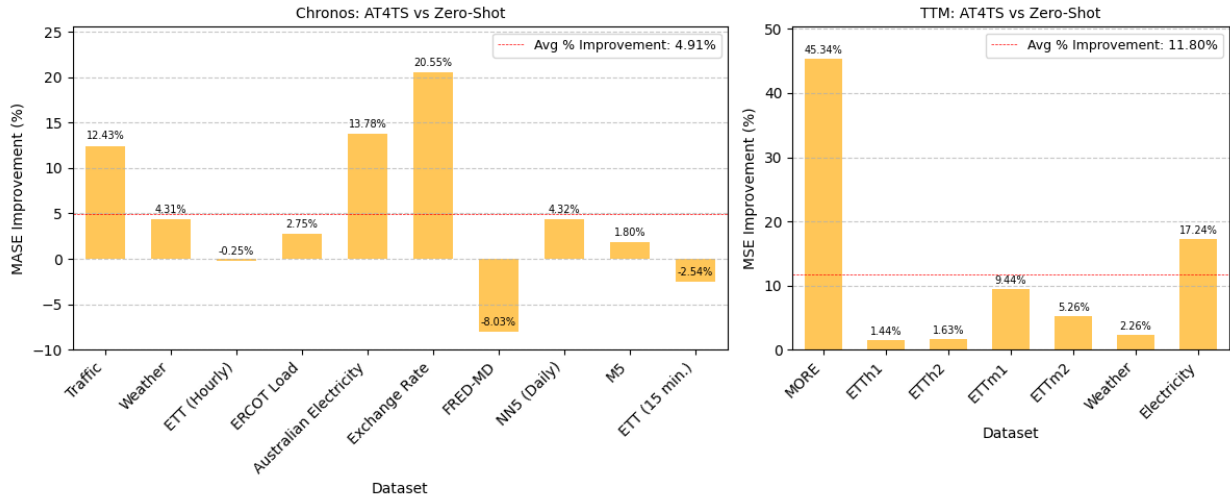


Figure 3: Average % improvement achieved by AT4TS over zero-shot across datasets for Chronos and TTM.

Figure 4 illustrates the predictive performance of the various chronos models on the target domain datasets : Monash Australian Electricity and Exchange Rate respectively. Here, we compare the forecasts obtained on the test split by our autotuned model with zero-shot models, clearly highlighting the improved prediction accuracy obtained using our approach. In summary, our findings demonstrate that AT4TS can efficiently autotune time series foundation models enhancing their downstream performance in the target domain.

Table 6 further demonstrates the effectiveness of LDS in comparison to other state-of-the-art HPO techniques, namely BOHB and Hyperopt. LDS clearly outperforms by a significant margin in 4 out of 10 datasets. Moreover, for datasets, ETT(Hourly) and M5, Hyperopt is only marginally better than LDS. This demonstrates that LDS performs at par with BOHB and Hyperopt. It is noteworthy that we only run 10 trials in our experiments for Chronos to demonstrate the robustness of AT4TS in a resource constraint environment and achieve strong performance in comparison to zero-shot and default LoRA fine tuning. However, in the presence of more computational and time resources, AT4TS can easily scale well to explore a much larger hyperparameter search space.

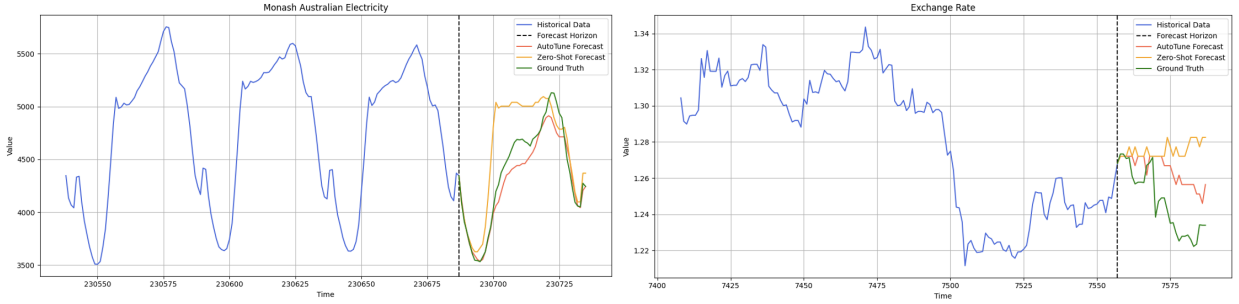


Figure 4: Performance comparison for Zero-shot and Autotuned models for Monash Australian Electricity and Exchange Rate datasets.

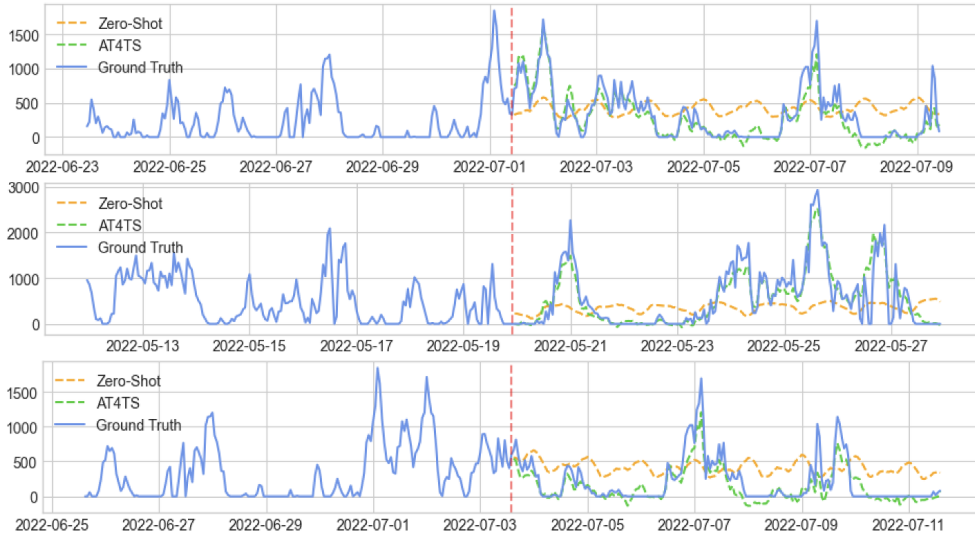


Figure 5: Performance comparison for Zero-shot TTM and autotuned TTM using AT4TS for MORE data.

Next, we present the results obtained on using TTM-Base model with AT4TS, zero-shot and default fine-tuning approaches for 7 datasets. For default fine-tuning setting, we fix the parameters such as batch size and head dropout based on the target dataset similar to Ekambaram et al. (2024). The most striking results are observed with the MORE dataset. As shown in Table 7, we observe that the autotuned model using our approach, AT4TS, outperforms both zero-shot and default fine-tuning approaches for all datasets. The predictive performance of autotuned model using AT4TS is better than zero-shot by 45.34% for MORE data as shown in the right plot of Figure 3. The same is illustrated in Figure 5 where we observe significant improvement in the prediction accuracy. Our approach also demonstrates superior performance compared to default fine-tuning, achieving an average MSE of 0.135 with a 5.48% overall improvement across forecast

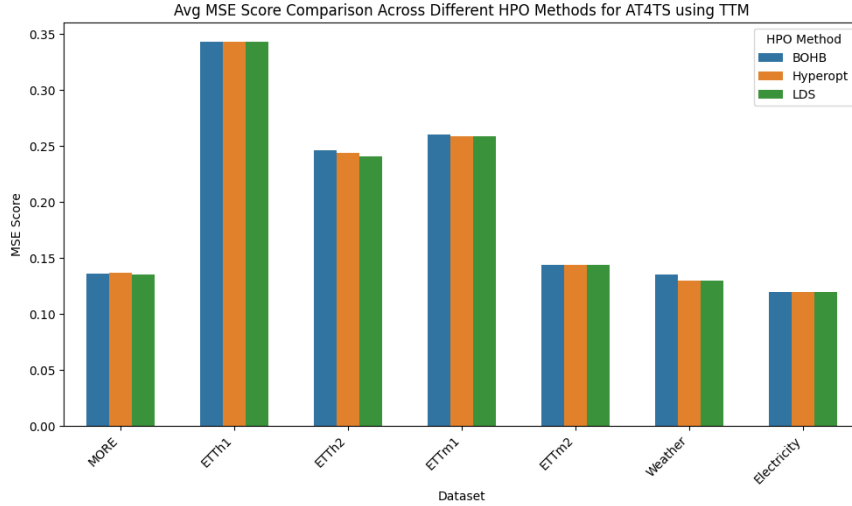


Figure 6: Avg MSE score comparison across different HPO Methods for AT4TS using TTM.

lengths and up to 13% improvement for longer forecast horizons. This echoes our claim that AT4TS specifically performs better when the target dataset is not just unseen in the pre-training phase but belongs to a different target domain. However, for zero-shot evaluation datasets from Ekambaram et al. (2024) coming from domains like electricity and weather with some matching properties with the pre-training domains, AT4TS achieves performance that is comparable to, surpassing with a slight margin, that of the default fine-tuning configuration.

Similar to Chronos, Table 8 shows the comparison of LDS to other state-of-the-art HPO techniques, namely BOHB and Hyperopt. The findings are particularly interesting as we can observe from the bar plot in Figure 6 that all HPO methods converge to the lowest MSE corresponding to the best hyperparameter configuration except for datasets, MORE and ETTh2 where LDS is marginally better than other HPO methods. This behaviour can be attributed to the following reasons, *first*, TTM-Base is a much smaller (1M) model in comparison to Chronos-mini (16M) model which implies fewer parameters to fine-tune. *Second*, in the custom fine-tuning approach for TTM, the model backbone is frozen and only the model head is updated. And, *Third*, we run 15 trials tuning a much smaller hyperparameter search space in comparison to Chronos which results in faster convergence to the optimal configuration.

6 Conclusion and Future Work

Time series foundation models efficiently capture long-range patterns and dependencies, improving the model’s ability to predict complex temporal relationships. However, their successful application to specific downstream tasks needs adaptation to the target domain datasets which can be achieved via fine-tuning. In this work, we propose AT4TS, Autotune for time series foundation models using parameter efficient fine-tuning methods along with LDS as the search strategy. We also compare LDS with other SOTA HPO methods namely BOHB and Hyperopt and show its strong competence. Our approach outperforms traditional fine-tuning strategies specifically for out-of-domain datasets not seen during the model pre-training phase. In addition, we show that AT4TS can be easily applied to both transformer and non transformer-based architectures making it highly scalable yielding competitive results for out-of-domain datasets. In the future, we aim to extend AT4TS for more complex TSFMs and hybrid fine-tuning approaches as we witness continued research in the rapidly evolving TSFM space.

References

- Abdul Fatir Ansari, Lorenzo Stella, Caner Turkmen, Xiyuan Zhang, Pedro Mercado, Huibin Shen, Oleksandr Shchur, Syama Sundar Rangapuram, Sebastian Pineda Arango, Shubham Kapoor, et al. Chronos: Learning the language of time series. *arXiv preprint arXiv:2403.07815*, 2024.
- Charith Chandra Sai Balne, Sreyoshi Bhaduri, Tamoghna Roy, Vinija Jain, and Aman Chadha. Parameter efficient fine tuning: A comprehensive analysis across applications. *arXiv preprint arXiv:2404.13506*, 2024.
- James Bergstra, Rémi Bardenet, Yoshua Bengio, and Balázs Kégl. Algorithms for hyper-parameter optimization. *Advances in neural information processing systems*, 24, 2011.
- James Bergstra, Brent Komer, Chris Eliasmith, Dan Yamins, and David D Cox. Hyperopt: a python library for model selection and hyperparameter optimization. *Computational Science & Discovery*, 8(1):014008, 2015.
- Rishi Bommasani, Drew A Hudson, Ehsan Adeli, Russ Altman, Simran Arora, Sydney von Arx, Michael S Bernstein, Jeannette Bohg, Antoine Bosselut, Emma Brunskill, et al. On the opportunities and risks of foundation models. *arXiv preprint arXiv:2108.07258*, 2021.
- Katharina Eggenberger, Matthias Feurer, Frank Hutter, James Bergstra, Jasper Snoek, Holger Hoos, Kevin Leyton-Brown, et al. Towards an empirical foundation for assessing bayesian optimization of hyperparameters. In *NIPS workshop on Bayesian Optimization in Theory and Practice*, volume 10, pp. 1–5, 2013.
- Vijay Ekambaram, Arindam Jati, Nam H Nguyen, Pankaj Dayama, Chandra Reddy, Wesley M Gifford, and Jayant Kalagnanam. Ttms: Fast multi-level tiny time mixers for improved zero-shot and few-shot forecasting of multivariate time series. *arXiv preprint arXiv:2401.03955*, 2024.
- Stefan Falkner, Aaron Klein, and Frank Hutter. Bohb: Robust and efficient hyperparameter optimization at scale. In *International conference on machine learning*, pp. 1437–1446. PMLR, 2018.
- Matthias Feurer, Jost Springenberg, and Frank Hutter. Initializing bayesian hyperparameter optimization via meta-learning. In *Proceedings of the AAAI conference on artificial intelligence*, volume 29, 2015.
- Azul Garza and Max Mergenthaler-Canseco. Timegpt-1. *arXiv preprint arXiv:2310.03589*, 2023.
- Rakshitha Godahewa, Christoph Bergmeir, Geoffrey I Webb, Rob J Hyndman, and Pablo Montero-Manso. Monash time series forecasting archive. *arXiv preprint arXiv:2105.06643*, 2021.
- Nate Gruver, Marc Finzi, Shikai Qiu, and Andrew G Wilson. Large language models are zero-shot time series forecasters. *Advances in Neural Information Processing Systems*, 36, 2024a.
- Nate Gruver, Marc Finzi, Shikai Qiu, and Andrew G Wilson. Large language models are zero-shot time series forecasters. *Advances in Neural Information Processing Systems*, 36, 2024b.
- Divij Gupta, Anubhav Bhatti, Suraj Parmar, Chen Dan, Yuwei Liu, Bingjie Shen, and San Lee. Low-rank adaptation of time series foundational models for out-of-domain modality forecasting. In *Proceedings of the 26th International Conference on Multimodal Interaction*, pp. 382–386, 2024.
- William D Harvey and Matthew L Ginsberg. Limited discrepancy search. In *IJCAI (1)*, pp. 607–615, 1995.
- Xin He, Kaiyong Zhao, and Xiaowen Chu. Automl: A survey of the state-of-the-art. *Knowledge-based systems*, 212:106622, 2021.
- Luis Hernandez, Carlos Baladron, Javier M Aguiar, Belén Carro, Antonio J Sanchez-Esguevillas, Jaime Lloret, and Joaquim Massana. A survey on electric power demand forecasting: future trends in smart grids, microgrids and smart buildings. *IEEE Communications Surveys & Tutorials*, 16(3):1460–1495, 2014.

- Edward J Hu, Yelong Shen, Phillip Wallis, Zeyuan Allen-Zhu, Yuezhi Li, Shean Wang, Lu Wang, and Weizhu Chen. Lora: Low-rank adaptation of large language models. *arXiv preprint arXiv:2106.09685*, 2021a.
- Edward J Hu, Yelong Shen, Phillip Wallis, Zeyuan Allen-Zhu, Yuezhi Li, Shean Wang, Lu Wang, and Weizhu Chen. Lora: Low-rank adaptation of large language models. *arXiv preprint arXiv:2106.09685*, 2021b.
- Ming Jin, Qingsong Wen, Yuxuan Liang, Chaoli Zhang, Siqiao Xue, Xue Wang, James Zhang, Yi Wang, Haifeng Chen, Xiaoli Li, et al. Large models for time series and spatio-temporal data: A survey and outlook. *arXiv preprint arXiv:2310.10196*, 2023.
- Lisha Li, Kevin Jamieson, Giulia DeSalvo, Afshin Rostamizadeh, and Ameet Talwalkar. Hyperband: Bandit-based configuration evaluation for hyperparameter optimization. In *International Conference on Learning Representations*, 2022.
- Yuxuan Liang, Haomin Wen, Yuqi Nie, Yushan Jiang, Ming Jin, Dongjin Song, Shirui Pan, and Qingsong Wen. Foundation models for time series analysis: A tutorial and survey. In *Proceedings of the 30th ACM SIGKDD Conference on Knowledge Discovery and Data Mining*, pp. 6555–6565, 2024.
- Richard Liaw, Eric Liang, Robert Nishihara, Philipp Moritz, Joseph E Gonzalez, and Ion Stoica. Tune: A research platform for distributed model selection and training. *arXiv preprint arXiv:1807.05118*, 2018.
- Kai Lv, Yuqing Yang, Tengxiao Liu, Qinghui Gao, Qipeng Guo, and Xipeng Qiu. Full parameter fine-tuning for large language models with limited resources. *arXiv preprint arXiv:2306.09782*, 2023.
- Yuqi Nie, Nam H Nguyen, Phanwadee Sinthong, and Jayant Kalagnanam. A time series is worth 64 words: Long-term forecasting with transformers. *arXiv preprint arXiv:2211.14730*, 2022.
- Martin Peterson. *An Introduction to Decision Theory*. Cambridge Introductions to Philosophy. Cambridge University Press, 2 edition, 2017.
- Colin Raffel, Noam Shazeer, Adam Roberts, Katherine Lee, Sharan Narang, Michael Matena, Yanqi Zhou, Wei Li, and Peter J Liu. Exploring the limits of transfer learning with a unified text-to-text transformer. *Journal of machine learning research*, 21(140):1–67, 2020.
- Kashif Rasul, Arjun Ashok, Andrew Robert Williams, Arian Khorasani, George Adamopoulos, Rishika Bhagwatkar, Marin Biloš, Hena Ghonia, Nadhir Vincent Hassen, Anderson Schneider, et al. Lag-llama: Towards foundation models for time series forecasting. *arXiv preprint arXiv:2310.08278*, 2023.
- Hugo Touvron, Thibaut Lavril, Gautier Izacard, Xavier Martinet, Marie-Anne Lachaux, Timothée Lacroix, Baptiste Rozière, Naman Goyal, Eric Hambro, Faisal Azhar, et al. Llama: Open and efficient foundation language models. *arXiv preprint arXiv:2302.13971*, 2023.
- Ashish Vaswani, Noam Shazeer, Niki Parmar, Jakob Uszkoreit, Llion Jones, Aidan N. Gomez, Lukasz Kaiser, and Illia Polosukhin. Attention is all you need. *CoRR*, abs/1706.03762, 2017. URL <http://arxiv.org/abs/1706.03762>.
- Qingsong Wen, Tian Zhou, Chaoli Zhang, Weiqi Chen, Ziqing Ma, Junchi Yan, and Liang Sun. Transformers in time series: A survey. *arXiv preprint arXiv:2202.07125*, 2022a.
- Qingsong Wen, Tian Zhou, Chaoli Zhang, Weiqi Chen, Ziqing Ma, Junchi Yan, and Liang Sun. Transformers in time series: A survey. *arXiv preprint arXiv:2202.07125*, 2022b.
- Haixu Wu, Jiehui Xu, Jianmin Wang, and Mingsheng Long. Autoformer: Decomposition transformers with auto-correlation for long-term series forecasting. *Advances in neural information processing systems*, 34: 22419–22430, 2021.
- Haixu Wu, Tengge Hu, Yong Liu, Hang Zhou, Jianmin Wang, and Mingsheng Long. Timesnet: Temporal 2d-variation modeling for general time series analysis. *arXiv preprint arXiv:2210.02186*, 2022.

Haoyi Zhou, Shanghang Zhang, Jieqi Peng, Shuai Zhang, Jianxin Li, Hui Xiong, and Wancai Zhang. Informer: Beyond efficient transformer for long sequence time-series forecasting. In *Proceedings of the AAAI conference on artificial intelligence*, volume 35, pp. 11106–11115, 2021.

Tian Zhou, Ziqing Ma, Qingsong Wen, Xue Wang, Liang Sun, and Rong Jin. Fedformer: Frequency enhanced decomposed transformer for long-term series forecasting. In *International conference on machine learning*, pp. 27268–27286. PMLR, 2022.