# Large-Scale and Multi-Perspective Opinion Summarization with Diverse Review Subsets

# Han Jiang, Rui Wang, Zhihua Wei, Yu Li, Xinpeng Wang

Department of Computer Science and Technology, Tongji University, Shanghai, China {2230780, rwang, zhihua\_wei, 2331891, wangxinpeng}@tongji.edu.cn

#### **Abstract**

Opinion summarization is expected to digest larger review sets and provide summaries from different perspectives. However, most existing solutions are deficient in epitomizing extensive reviews and offering opinion summaries from various angles due to the lack of designs for information selection. To this end, we propose SUBSUMM, a supervised summarization framework for large-scale multi-perspective opinion summarization. SUBSUMM consists of a review sampling strategy set and a two-stage training scheme. The sampling strategies take sentiment orientation and contrastive information value into consideration, with which the review subsets from different perspectives and quality levels can be selected. Subsequently, the summarizer is encouraged to learn from the sub-optimal and optimal subsets successively in order to capitalize on the massive input. Experimental results on AmaSum and Rotten Tomatoes datasets demonstrate that SUB-SUMM is adept at generating pros, cons, and verdict summaries from hundreds of input reviews. Furthermore, our in-depth analysis verifies that the advanced selection of review subsets and the two-stage training scheme are vital to boosting the summarization performance.

## 1 Introduction

A plethora of online resources has been appealing for techniques of automatic information mining. Opinion summarization, as a task of generalizing views from a group of documents (e.g., reviews, posts, and discussions) related to an entity and presenting them in text form, has received considerable attention. The summarization of user opinions is of great advantage to public opinion research, marketing analysis, and decision-making (Im et al., 2021). While circumventing the tedious document-by-document browsing, it also offers more significant details compared to a single sentiment rating (Wang and Wan, 2021).

Due to the burgeoning amount of online reviews and user needs, opinion summarization is expected to (1) process larger sets of documents and (2) provide summaries from different perspectives. One mainstream solution models the cross-document relations with sentence or document representations, using mean function (Chu and Liu, 2019; Bražinskas et al., 2020b; Li et al., 2020), convex combination (Iso et al., 2021), and graph (Erkan and Radev, 2004; Ganesan et al., 2010) as well as other hierarchical structures (Isonuma et al., 2021; Amplayo et al., 2021a). These approaches are proven to achieve remarkable results with a moderate amount of reviews, usually within 10 (Shapira and Levy, 2020); however, they perform unsatisfactorily when the number of reviews further increases, as they focus on the fusion rather than the selection of the information. Another solution concatenates the reviews for long-range language models (Beltagy et al., 2020; Zaheer et al., 2020; Mao et al., 2022; Pang et al., 2023) and Large Language Models (LLMs; OpenAI, 2023), which converts multi-document summarization into singledocument summarization (Bražinskas et al., 2020a; Oved and Levy, 2021; Ke et al., 2022; Brazinskas et al., 2022; Bhaskar et al., 2023). Despite the benefit brought by the LLMs, these methods struggle to handle the overlong combined reviews, missing a step to select from them either. Bražinskas et al. (2021) first proposes to select smaller subsets of input reviews and provides verdict, pros, and cons summaries, yet differentiated treatments of different perspectives are not reflected in their method. Limited by data, there are seldom works targeting large-scale and multi-perspective opinion summarization.

To address the problems, we propose SUB-SUMM, a supervised summarization framework for large-scale and multi-perspective opinion summarization. SUBSUMM comprises a review sampling strategy set and a two-stage training scheme. The

<sup>\*</sup>Corresponding author

review sampling strategies are formulated with sentiment analysis and contrastive information valuation. With different strategies, the review subsets from different angles and quality levels can be selected. Then, the two-stage training method enables the summarization model to learn from the sub-optimal and optimal review subsets successively to fully utilize the input reviews within the model capacity. During the training stage II, a contrastive loss term is incorporated to further boost the performance of the summarizer.

By coupling with SUBSUMM, the Pre-trained Language Model (PLM) outperforms previous state-of-the-art models and LLMs under zeroshot settings on the AmaSum and Rotten Tomatoes datasets in our experiments, which demonstrates the superiority of the proposal. Further analysis also proves the effectiveness of the two modules in SUBSUMM.

The contributions of this paper are as follows.

- We propose a large-scale opinion summarization framework<sup>1</sup> to address the challenge of summarizing large review sets and providing opinions from different perspectives by selecting valuable review subsets.
- We present (1) a review sampling strategy set based on sentiment analysis and contrastive information valuation and (2) a two-stage training scheme promoting the digestion and absorption of the massive input.
- We substantiate the effectiveness of the proposed opinion summarization framework SUBSUMM with sufficient experiments and indepth analysis on two opinion summarization datasets from different domains.

## 2 Related Work

**Opinion Summarization** As high-quality annotation for the large opinion corpora is expensive to obtain (Ge et al., 2023), most works of opinion summarization are unsupervised, summarizing a limited number of reviews. Among the abstractive approaches, VAE-based and synthetic-dataset-based models have the upper hand.

The VAE-based models (Chu and Liu, 2019; Bražinskas et al., 2020b; Li et al., 2020; Iso et al.,

2021; Isonuma et al., 2021) summarize through the aggregation of the latent representations of the reviews. COOP (Iso et al., 2021) considers the convex combination of input review representations. These methods work well with fewer reviews, while they suffer a performance drop when processing numerous reviews.

The synthetic-dataset-based methods (Amplayo and Lapata, 2020; Bražinskas et al., 2020a; Oved and Levy, 2021; Wang and Wan, 2021; Amplayo et al., 2021b; Ke et al., 2022; Brazinskas et al., 2022) transform the unsupervised task into a supervised task by constructing review-summary pairs from original data. PASS (Oved and Levy, 2021) applies systematic perturbations to the input reviews for more candidate summaries and trains a classifier to rank the candidates. CONSISTSUM (Ke et al., 2022) measures the distances between reviews from aspect, sentiment, and semantics to create highly relevant review-summary pairs. ADA-SUM (Brazinskas et al., 2022) first fine-tunes the PLM with a synthetic dataset, then performs finetuning in a few-shot manner. The idea of making full use of the original text is embodied thoroughly in these methods.

Benefiting from the growth of annotated data for opinion summarization, there are some emergent studies on supervised methods. Bražinskas et al. (2021) provide a large-scale opinion summarization dataset enabling supervised training. They formulate the task as jointly learning to select informative reviews and summarize the opinions, and their solution SELSUM is based on reinforcement learning (REINFORCE; Williams, 1992). Aiming at avoiding the challenges brought by reinforcement learning, we decouple the process of selection and summarization in this work.

Contrastive Learning Contrastive learning in automatic summarization (Cao and Wang, 2021; Xu et al., 2021; Sun and Li, 2021; Liu and Liu, 2021; Liu et al., 2022) also gives us much inspiration. CLIFF (Cao and Wang, 2021) creates negative samples with automatically generated erroneous summaries. SIMCLS (Liu and Liu, 2021) trains an extra model with contrastive learning to evaluate and rank the candidate summaries. BRIO (Liu et al., 2022) introduces contrastive learning to assign a dual role to the model, alleviating inference performance degradation. In this work, we explore contrastive learning for multi-document summarization rather than single-document sum-

<sup>&</sup>lt;sup>1</sup>The code is available at https://github.com/Salomeeeee/SubSumm.

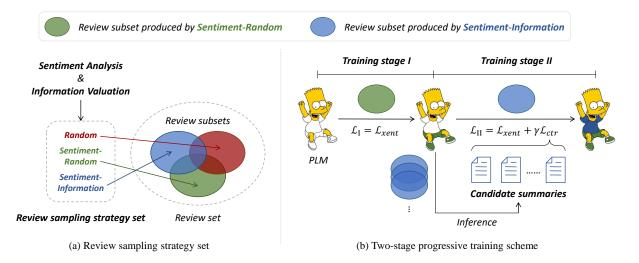


Figure 1: The framework of SUBSUMM. (a) The review sampling strategy set based on sentiment analysis and information valuation. The three strategies, *Random Sampling*, *Sentiment-Random Sampling*, and *Sentiment-Information Ranking* are abbreviated as *Random*, *Sentiment-Random*, and *Sentiment-Infomation*. (b) The two-stage training scheme, under which the PLM (BART (Lewis et al., 2020) in this work) learns to summarize sub-optimal and optimal subsets successively.

marization, and a PLM is fine-tuned contrastively for the information valuation.

# 3 Methodology

We introduce SUBSUMM, a supervised framework for large-scale and multi-perspective opinion summarization, as illustrated in Fig. 1. SUBSUMM is composed of a review sampling strategy set regarding sentiment orientation and information value, as elucidated in Sec. 3.1; and a two-stage training scheme, where contrastive learning with candidate summaries is extra performed, see Sec. 3.2.

Given the entity set and the corresponding sample set, for every sample  $\{R_{1:N}, S\}$ , the goal of opinion summarization is to learn a function f that takes the review set as input and outputs a summary as close as possible to the reference:

$$S \leftarrow f(R_{1:N}) \tag{1}$$

where  $R_{1:N}$  is the original review set, and S is the reference opinion summary. This paper mainly discusses the situation where  $R_{1:N}$  is too large to be processed with most language models. For review set  $R_{1:N}$ , let  $R_{1:K}$  be the review subset where  $K \ll N$ .

## 3.1 Review Sampling Strategy Set

**Sentiment Analysis** We leverage sentiment analysis to filter the reviews roughly. It is supposed that the reviews with similar sentiment orientations are less likely to conflict in content than those with

contrary sentiment orientations. On the other hand, the sentiment tendency of the summary can be controlled by adjusting the proportion of input reviews with different sentiments; in this way, multiple angles are formed.

We formulate sentiment analysis as a text classification task. The sentiment tags of reviews in  $R_{1:N}$  are computed as:

$$p_i^{sen} = SLM(R_i) \tag{2}$$

$$Sen_i = \arg\max_{j} p_i^{sen}(j) \tag{3}$$

where  $SLM(\cdot)$  is a PLM with a linear classification head, and  $p_i^{sen}$  refers to the probability distribution over the sentiment classes of the review  $R_i$ . The class with the highest probability is taken as the sentiment tag  $Sen_i$ . We use the rating of each review in the dataset as the sentiment label and apply a negative log likelihood loss w.r.t. the sentiment distribution  $p_i^{sen}$ . After fine-tuning, the sentiment tags of all the reviews can be obtained.

Contrastive Information Valuation Information valuation has finer granularity than sentiment analysis. Intuitively, once a subset of reviews is selected for summarization, the closer the generation is to the reference, the more valuable the information in the subset may be.

Given the reference summary, the information value of an input review is tied to its similarity with the reference; ROUGE (Lin, 2004) is an appropriate metric to estimate such similarity. Thus we fit the ROUGE score of a review

 $R_i = \{r_i^{(1)},...,r_i^{(|R_i|)}\}$  by modeling the correlation between the review and the whole review set:

$$h_i^{(1)},...,h_i^{(|R_i|)} = Enc(r_i^{(1)},...,r_i^{(|R_i|)}) \tag{4}$$

$$h_i = \frac{1}{|R_i|} \sum_{k=1}^{|R_i|} h_i^{(k)} \tag{5}$$

$$Corr_i = \frac{1}{N-1} \sum_{1 \le j \le N, j \ne i} h_i h_j \quad (6)$$

where  $Enc(\cdot)$  is a transformer (Vaswani et al., 2017) encoder, and  $h_i^{(k)}$  denotes the last hidden state of token  $r_i^{(k)}$ . The review representation  $h_i$  is computed by averaging the last hidden states of the tokens in  $R_i$ .  $Corr_i$  is the correlation score between  $R_i$  and the review set  $R_{1:N}$ . We refer to the leave-one-out setting in unsupervised opinion summarization, computing  $Corr_i$  by the dot product of  $h_i$  and the mean representation of the others.

Mindful of the volume of the original review set, it is unfeasible to fit the distribution of the ROUGE score directly or employ list-wise loss. Therefore, we resort to a contrastive margin loss:

$$\mathcal{L} = \sum_{i=1}^{N} \sum_{r(j) > r(i)} \max(0, Corr_j - Corr_i + \lambda_{ij})$$
(7)

where r(i) accounts for the ranking of  $R_i$  when sorted by  $\mathrm{ROUGE}(R_i, S)$  in descending order, and  $\lambda_{ij} = \lambda(r(j) - r(i))$  is a margin varying with the rankings, defined following Zhong et al. (2020); Liu and Liu (2021); Liu et al. (2022). The pairwise loss allows the model to learn the ROUGE rankings of a large review set. After fine-tuning, we can get the estimated information values of all the reviews.

Multi-level Review Sampling Strategies Drawing support from the sentiment analysis and the contrastive information valuation, diverse review sampling strategies can be formed to select  $R_{1:K}$  out of  $R_{1:N}$ . We find that it is not ideal to accomplish the task with a single optimal subset, which will be explained in Sec. 4.3. To tackle the problem, we introduce stochastic factors to develop sampling strategies of multiple quality levels.

The sampling strategy set consists of the following three strategies:

• **Random Sampling**: Randomly sample K reviews from the original review set  $R_{1:N}$  as the subset  $R_{1:K}$ .

Sentiment-Random Sampling: Firstly, divide all reviews into positive and negative types according to their sentiment tags Sen<sub>i</sub>. Secondly, the number of reviews of each type in R<sub>1:K</sub> is determined by the type of the reference summary:

$$(K^+, K^-) = \begin{cases} (K, 0), & pros \\ (0, K), & cons \\ (\frac{KN^+}{N}, \frac{KN^-}{N}), & verdict \end{cases}$$
(8

where  $(K^+, K^-)$ ,  $(N^+, N^-)$  stands for the numbers of positive and negative reviews in  $R_{1:K}$ ,  $R_{1:N}$ ;  $K^+ + K^- = K$ ,  $N^+ + N^- = N$ . Finally, randomly sample  $K^+$ ,  $K^-$  reviews from the positive and negative types respectively for  $R_{1:K}$ .

• Sentiment-Information Ranking: Firstly, compute  $(K^+, K^-)$  likewise. Secondly, sort the reviews in descending order by the estimated information value  $Corr_i$  in two types separately. Finally, take the top- $K^+$  positive reviews and the top- $K^-$  negative reviews for  $R_{1:K}$ .

The quality of the corresponding review subsets should improve in sequence.

# 3.2 Two-Stage Training for Large-Scale Opinion Summarization

SUBSUMM embodies a two-stage training scheme encouraging the summarizer to learn from the suboptimal and optimal review subsets successively.

In stage I, we choose the sub-optimal strategy, *Sentiment-Random Sampling* to re-sample the review subset  $\dot{R}_{1:K}$  at each training epoch and train the model with standard maximum likelihood estimation (MLE):

$$\theta^* = \arg\max_{\theta} \sum_{i} \log p_{\theta}(S|\dot{R}_{1:K}^{(i)}) \qquad (9)$$

where  $\theta$  denotes the parameters of the abstract model, and  $p_{\theta}$  represents the probability derived by the parameters. The cross entropy loss is defined over the reference sequence of length l as:

$$\mathcal{L}_{I} = \mathcal{L}_{xent} = -\sum_{i=1}^{l} \sum_{s \in \mathcal{V}} p^{*}(s|\dot{R}_{1:K}, S_{< i}) \log p_{\theta}(s|\dot{R}_{1:K}, S_{< i})$$
(10)

where s can be any token in the vocabulary  $\mathcal{V}$ , and  $p^*$  refers to an one-hot distribution.  $S_{< i}$  stands for a pre-defined start token and the first i-1 tokens of the reference summary. However, Standard MLE is prone to *exposure bias* since it heavily relies on the ground-truth sequence (Zhang et al., 2019). Meanwhile, whichever strategy is adopted, the reviews sampled are only a part of the original review set, where the information can be further exploited.

In stage II, we take a cue from the practice of assigning probability mass to candidate summaries during training (Liu et al., 2022). Theoretically, assigning probability mass to a summary means an opportunity for the summary to pass on knowledge to the model through backpropagation. Hence the range of probability mass allocation is essentially the range of model learning, and better candidate summaries ought to compete for more probability mass. We plan to reuse the original review set via the candidate summaries.

To start with, we slightly modify the optimal strategy (i.e., *Sentiment-Information Ranking*), as some perturbations are required to obtain various candidate summaries for contrastive learning:

• Sentiment-Information Ranking (modified): After computing  $(K^+, K^-)$  in Eq. 8, take the estimated information value  $Corr_i$  of each review as weight to sample  $K^+, K^-$  reviews from the positive and negative types severally.

Next, the modified optimal strategy is repeatedly conducted to get M review subsets, with which M candidate summaries  $\hat{S}_1, \hat{S}_2, ..., \hat{S}_M$  are generated by the model from stage I. The review subset produced by the original optimal strategy, denoted by  $\ddot{R}_{1:K}$ , will be the training input. We again calculate the ROUGE scores of the reviews in  $\ddot{R}_{1:K}$  with the reference summary S to derive the rankings and apply a contrastive loss term similar to Eq. 7:

$$\mathcal{L}_{ctr} = \sum_{i=1}^{M} \sum_{r(j) > r(i)} \max(0, Lh_j - Lh_i + \lambda_{ij})$$
(11)

where  $Lh_i$  is the length-normalized likelihood of the candidate summary  $\hat{S}_i$ , which is defined following Liu et al. (2022):

$$Lh(S) = \frac{\sum_{i=1}^{|S|} \log p_{\theta}(s_i | \ddot{R}_{1:K}, S_{< i})}{|S|^{\alpha}}$$
 (12)

Here  $\alpha$  is a length penalty hyperparameter. This term enforces the model to assign more probability mass to better candidate summaries.

Finally, to maintain the generation ability of the pre-trained model, we follow Edunov et al. (2018) to use the multi-task loss:

$$\mathcal{L}_{II} = \mathcal{L}_{xent} + \gamma \mathcal{L}_{ctr} \tag{13}$$

where  $\gamma$  is the weight of the contrastive loss term. By involving the candidate summaries in training, stage II raises the utilization rate of the original review set and alleviates the problem of *exposure bias*; it acts as a complement to stage I considering the addition of the review subsets with higher quality and the contrastive loss term.

During inference, given a review set  $R_{1:N}$ , SUB-SUMM predicts the sentiment tag and information value of each review with the fine-tuned PLMs in Sec. 3.1, then selects the optimal review subset  $R_{1:K}$  according to the *Sentiment-Information Ranking* strategy and summarizes the subset using the summarization model from stage II.

## 4 Experiments

## 4.1 Experimental Settings

**Datasets** We choose two opinion summarization datasets with large review sets as our testbed. The statistics are shown in Appendix A.

AmaSum<sup>2</sup> (Bražinskas et al., 2021) is a product review dataset where each sample contains a large number of reviews and reference summaries written by professional reviewers. Unlike other datasets, AmaSum provides reference summaries from three perspectives, namely *verdict*, which is equivalent to general opinion summary; *pros* and *cons*, which summarize the most important positive and negative details. As shown in Table 6, with 4.2k tokens on average, the combined reviews in AMASUM are too long to summarize with most summarizers. We refer to the preprocessing in SEL-SUM but split the dataset into three partitions with different targets.

Rotten Tomatoes<sup>3</sup> (RT; Wang and Ling, 2016) is a large-scale movie review dataset. For each movie, a one-sentence critic consensus is constructed by an editor to summarize the opinions in professional critics, which is treated as the reference summary. We follow Amplayo et al. (2021b) to preprocess the dataset; the data in RT and the *verdict* partition of AmaSum are equally treated in our experiments.

https://github.com/abrazinskas/SelSum
https://web.eecs.umich.edu/~wangluxy/
data.html

		Pros			Cons		,	Verdic	t
Method	R-1	R-2	R-L	R-1	R-2	R-L	R-1	R-2	R-L
Unsupervised									
MeanSum <sup>†</sup>	10.44	0.63	9.55	5.95	0.45	5.29	13.78	0.93	11.70
$LexRank^{\dagger}$	14.12	1.50	12.81	8.28	0.82	7.24	15.12	1.84	12.60
$COPYCAT^\dagger$	15.12	1.48	13.85	6.81	0.82	5.89	17.05	1.78	14.50
ExtSum <sup>†</sup>	19.06	2.47	17.49	11.63	1.19	10.44	18.74	3.01	15.74
Supervised									
SELSUM <sup>†</sup>	21.29	4.00	19.39	14.96	2.60	13.07	24.33	5.29	18.84
Longformer	22.40	4.71	15.36	14.68	2.53	11.62	22.56	4.83	17.08
SELSUM*	23.17	4.77	21.13	15.12	2.83	13.07	22.87	4.85	18.05
BRIO	<u>25.48</u>	4.58	23.50	16.65	<u>2.94</u>	14.60	<u>24.93</u>	4.78	19.44
SUBSUMM	26.25	4.96	24.18	16.72	3.00	14.80	25.36	<u>5.04</u>	<u>19.58</u>
Zero-Shot									
QG	18.40	2.21	16.02	13.27	1.39	11.61	14.75	1.23	12.06
СнатGРТ	18.53	2.37	14.68	13.92	1.78	11.93	22.88	3.50	19.79

Table 1: Automatic evaluation results on AmaSum dataset. Best models are shown in bold and 2nd best models are underlined; † means that the results are copied from Bražinskas et al. (2021). We retrained SELSUM\* on *pros*, *cons*, and *verdict* separately for a fair comparison.

Method	R-1	R-2	R-L
Unsupervised			
W2VCENT <sup>†</sup>	13.93	2.10	10.81
$LexRank^{\dagger}$	14.88	1.94	10.50
Opinosis†	14.98	3.07	12.19
$MeanSum^{\dagger}$	15.79	1.94	12.26
$SNCent^\dagger$	15.90	2.01	11.74
$BERTCENT^\dagger$	17.65	2.78	12.78
DenoiseSum <sup>†</sup>	21.26	4.61	16.27
Weakly Supervi	sed		
PlanSum <sup>†</sup>	21.77	6.18	16.98
Supervised			
BRIO	23.72	5.16	18.05
Longformer	24.96	6.34	<u>18.40</u>
SUBSUMM	24.96	6.66	19.08
Zero-Shot			
QG	18.14	2.34	14.28
СнатGРТ	<u>22.73</u>	4.21	17.52

Table 2: Automatic evaluation results on RT dataset. Best models are shown in bold and 2nd best models are underlined; † means that the results are copied from Amplayo et al. (2021b).

**Baselines** Concerning the baselines, we select a series of competitive models for the two datasets.

On AmaSum dataset, the baselines include (1)

unsupervised extractive models Lexrank (Erkan and Radev, 2004) and Extsum (Bražinskas et al., 2021); (2) unsupervised abstractive models Meansum (Chu and Liu, 2019) and CopyCat (Bražinskas et al., 2020b); (3) supervised abstractive models Selsum, Longformer (Beltagy et al., 2020), and Brio; and (4) zero-shot solutions related to LLMs, including GPT-3.5-turbo (Chatgpt) as well as QG (Bhaskar et al., 2023) based on QFsumm (Ahuja et al., 2022) and GPT-3 (Brown et al., 2020).

On RT dataset, the extra baselines are (1) unsupervised extractive models W2VCENT (Rossiello et al., 2017), SNCENT (Amplayo and Lapata, 2020), and BERTCENT (Amplayo et al., 2021b); (2) unsupervised abstractive models OPINOSIS (Ganesan et al., 2010) and DENOISESUM (Amplayo and Lapata, 2020); (3) weakly supervised model PLANSUM (Amplayo et al., 2021b). We classify PLANSUM as a weakly-supervised summarizer since it uses additional information other than review text.

A detailed introduction to the baselines is in Appendix B.

**Implementation Details** We used RoBERTa-base (Liu et al., 2019) for the sentiment analysis, a BART-base (Lewis et al., 2020) encoder for the contrastive information valuation, and BART-base

	Pros				Cons			Verdict		
Summary		Coh↑	N-R↑	Info↑	Coh↑	N-R↑	Info↑	Coh↑	N-R↑	
GOLD	19.7	5.7	6.4	0	0	4	6.9	5.2	10.2	
SELSUM	-20.2	2.9	11.8	-6.3	-0.6	-0.9	-7.2	6.5	0.6	
BRIO	-7.5	-25.6	-23.5	-5.1	-7.3	-10.7	-8.4	-17.2	-14.7	
SUBSUMM	8	17	5.3	11.4	7.9	7.6	8.6	5.5	3.9	

Table 3: Human evaluation results on AmaSum. Info, Coh, and N-R are abbreviations of *Informativeness*, *Coherence*, and *Non-Redundancy*.

Method	Pros	Cons	Verdict	RT
SUBSUMM	0.66	0.67	0.89	0.70
СнатGРТ	0.34	0.33	0.11	0.30

Table 4: Win rates of SUBSUMM and CHATGPT in the pair-wise comparisons.

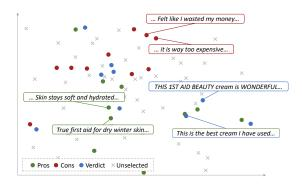


Figure 2: A t-SNE (van der Maaten and Hinton, 2008) plot of the embeddings of most reviews from a product in AmaSum, where the dots of different colors represent the reviews selected for different perspectives. A few outliers are omitted.

as the backbone of our summarizer and its variants. In all of the review sampling strategies, we selected K=10 reviews for every subset, which is explained in Appendix D. All the following experiments were conducted on 2 Geforce RTX 3090 GPUs. For the hyperparameters and more details, please refer to Appendix C.

#### 4.2 Results

Automatic Evaluation We used ROUGE-1/2/L as the evaluation metrics and reported the F-1 scores. For AmaSum, we evaluated *pros*, *cons*, and *verdict* separately. As shown in Table 1 and Table 2, SUBSUMM significantly outperforms other methods on both datasets. Specifically, there are

two observations:

- (1) SUBSUMM excels in generating summary with obvious emotion tendency, i.e., pros and cons. We notice that the three targets in AmaSum are equally treated by all the baselines, indicating the lack of exploration into the difference between the perspectives. SUBSUMM samples only positive/negative reviews for pros/cons summary. As depicted in Fig. 2, the reviews sampled for pros and cons are distributed in different zones of the semantic space, with the reviews for verdict evenly scattered between them. It not only reduces inconsistencies, but also adds valuable information to the input, since positive reviews always point out more advantages of the product, and vice versa.
- (2) The supervised methods score generally higher than the LLM-related methods, and SUB-SUMM has an edge over the congener supervised systems. Although LLMs possess strong versatility in text generation, fine-tuning standard PLMs on annotated data seems non-trivial for opinion summarization. Compared with the other supervised methods, SUBSUMM reuses the reference summaries through contrastive learning in both information valuation and the training stage II, thus comprehensively utilizing the annotations. Especially, LONGFORMER's sparse attention mechanism plays an implicit selection role, while the review sampling strategies of SUBSUMM consider the sentiment tendency and information value, which is more sophisticated and task-specific.

**Human Evaluation** As a supplement to automatic evaluation, we conducted a user study using Best-Worst Scaling (BWS; Louviere et al., 2015) detailed in Appendix E. The four evaluated summaries were GOLD (reference) summary and summaries generated by SELSUM, BRIO, and SUBSUMM. The three criteria were *Informativeness*, *Coherence*, and *Non-Redundancy*.

Results in Table 3 demonstrate the considerable

		Pros			Cons			Verdic	t
Method	R-1	R-2	R-L	R-1	R-2	R-L	R-1	R-2	R-L
Sampling Strategy									
RAND	21.83	4.28	19.91	14.06	2.55	12.35	22.67	4.66	17.81
SENTI-RAND	22.33	4.41	20.45	14.92	2.75	13.13	23.06	4.79	17.98
SENTI-INFO	22.82	4.60	20.80	14.42	2.48	12.59	23.51	5.03	18.16
SENTI-RAND-INFO	23.01	4.76	21.02	15.46	2.92	13.60	23.51	5.04	18.32
Training Scheme									
SUBSUMM	26.25	4.96	24.18	16.72	3.00	14.80	25.36	5.04	19.58
w/o Stage I	25.48	4.58	23.50	16.65	2.94	14.60	24.93	4.78	19.44
w/o Stage II	23.01	4.76	21.02	15.46	2.92	13.60	23.51	5.04	18.32
RAND in Stage I	26.03	4.93	23.96	16.66	2.97	14.78	24.71	4.93	19.43
RAND in Stage II	25.95	4.95	24.02	16.50	2.77	14.54	24.60	4.96	19.45

Table 5: Results of analysis experiments on AmaSum. R-1/2/L are the ROUGE-1/2/L F-1 scores, and the highest scores in both blocks are shown in bold.

practical value of our model. Regarding *Informativeness*, summaries from SUBSUMM display comparable, even more information than GOLD summaries. As for *Coherence*, SUBSUMM leaves the users the best reading experience with correct grammar and straightforward expression. In terms of *Non-Redundancy*, SUBSUMM does not present the most succinct summaries, but considering the first two criteria, the redundancy is still acceptable.

We further compared our model with the LLM via 50 head-to-head tests between SUBSUMM and CHATGPT. The test cases were randomly sampled from the two datasets (15 samples from each partition in AmaSum's test set and 5 samples from RT's test set), and the annotators were asked to make pair-wise comparisons without the reference summaries. The results are shown in Table 4. It seems that the users prefer the summaries generated by SUBSUMM. An obvious issue of CHATGPT is that it cannot control the output length within a few calls when the input is overlong. Consequently, most of the summaries generated are either excessively long or abruptly truncated with the maximum length argument fixed. In addition, though CHATGPT is qualified to produce fluent text, it suffers from more severe hallucination than our model, which may compromise its ROUGE scores. In Table 10 are some supporting cases.

## 4.3 Analysis

With the purpose of deeper insights into our proposal, we carried out some in-depth analysis exper-

iments on AmaSum, using the same metrics as in automatic evaluation. We also reported the results on RT in Appendix F.

Comparison between Sampling Strategies As aforementioned, the quality of the three strategies in the review sampling strategy set would elevate sequentially. To confirm, we compare summarizers from the training stage I with different sampling strategies in the upper block of Table 5. RAND, SENTI-RAND, and SENTI-INFO apply Random Sampling, Sentiment-Random Sampling, and Sentiment-Information Ranking in training and inference respectively; SENTI-RAND-INFO is trained with Sentiment-Random Sampling but infers on review subsets produced by Sentiment-Information Ranking.

By comparing RAND with SENTI-RAND, it can be seen that with the aid of sentiment analysis, the review subsets sampled appear more useful for the summaries with emotion tendencies. There is no clear improvement from SENTI-RAND to SENTI-INFO, so we add SENTI-RAND-INFO to ascertain the reason. SENTI-RAND-INFO and SENTI-RAND only differ in the test input, while the former wins with a clear margin, suggesting Sentiment-Information Ranking produces better review subsets. SENTI-RAND-INFO shares the same test input with SENTI-INFO but results in higher ROUGE scores, possibly because the stochastic factor prevents the potential over-fitting problem. It also drops a hint that employing diverse review subsets might promote the model performance.

**Insight into Two-Stage Training Scheme** We investigate the gains from the two-stage training scheme through an ablation study. The variants in the bottom block of Table 5 share the same test input with SUBSUMM.

Our experiments evidence that both stage I and stage II are significant to model performance, while the latter plays a greater role. We suppose that the two stages are complementary to each other: the standard MLE training in stage I functions as task-specific initialization, and the multi-task learning in stage II passes on more knowledge to the model, mitigating the *exposure bias* problem.

Moreover, we explore how the two-stage training scheme contributes to the summary quality by replacing the sub-optimal and optimal strategies in the two training stages with *Random Sampling*. It leads to observable performance decreases, yet they are slighter than those when stage I or II is directly removed. It can be inferred that besides the complementary training objectives and additional training steps, the sensible selection of the review subsets is also conducive to model training.

#### 5 Conclusion

In this paper, we put forward a supervised summarization framework for large-scale and multiperspective opinion summarization, SUBSUMM. SUBSUMM supports a two-stage training scheme based on a set of review sampling strategies of multiple quality levels. Our model surpasses the state-of-the-art models and LLM-related systems on AmaSum and RT, manifesting its superiority in dealing with plentiful reviews and displaying various points of view. The analysis experiments verify that both components of SUBSUMM help the summarizer achieve better results.

In the future, we are planning to (1) explore more review sampling strategies to fully learn the aspect information and (2) combine the proposed framework with LLMs and generalize it to other large-scale multi-input tasks.

## Limitations

There are also some limitations in SUBSUMM. In Table 1, the *verdict* partition, the ROUGE-2 F1-score of our model does not outweigh that of SELSUM; the ROUGE-L F1-score of our model is slightly lower than that of CHATGPT.

Firstly, since ROUGE-2 reflects 2-gram recall, we suspect that this is due to the absence of explicit

designs for aspect learning in SUBSUMM, which causes the model to miss more 2-gram aspect terms than SELSUM (We noticed that SELSUM emphasizes aspect learning). Secondly, ROUGE-L is computed based on the longest common subsequence, which has something to do with the fluency of the generation. We find that there are some errors, like repetitions and incomplete first words in the summaries from SUBSUMM. Compared to the LLMs with extensive parameters, our proposal still has room for improvement in language modeling.

#### **Ethics Statement**

We used only publicly available datasets, artifacts, and figures. Nevertheless, we realize that the proposed framework may produce fabricated and potentially harmful contents, for the PLMs used are pre-trained on heterogeneous web corpora. Therefore, we recommend that the users cautiously apply the proposal and its by-products.

## Acknowledgements

The work is partially supported by the National Nature Science Foundation of China (No. 61976160, 61906137, 61976158, 62076184, 62076182) and Shanghai Science and Technology Plan Project (No. 21DZ1204800) and Technology Research Plan Project of Ministry of Public and Security (Grant No. 2020JSYJD01).

## References

Ojas Ahuja, Jiacheng Xu, Akshay Gupta, Kevin Horecka, and Greg Durrett. 2022. ASPECTNEWS: Aspect-oriented summarization of news documents. In *Proceedings of the 60th Annual Meeting of the Association for Computational Linguistics (Volume 1: Long Papers)*, pages 6494–6506, Dublin, Ireland. Association for Computational Linguistics.

Reinald Kim Amplayo, Stefanos Angelidis, and Mirella Lapata. 2021a. Aspect-controllable opinion summarization. In *Proceedings of the 2021 Conference on Empirical Methods in Natural Language Processing*, pages 6578–6593, Online and Punta Cana, Dominican Republic. Association for Computational Linguistics.

Reinald Kim Amplayo, Stefanos Angelidis, and Mirella Lapata. 2021b. Unsupervised opinion summarization with content planning. In *Proceedings of the AAAI Conference on Artificial Intelligence*, volume 35, pages 12489–12497.

Reinald Kim Amplayo and Mirella Lapata. 2020. Unsupervised opinion summarization with noising and

- denoising. In *Proceedings of the 58th Annual Meeting of the Association for Computational Linguistics*, pages 1934–1945, Online. Association for Computational Linguistics.
- Iz Beltagy, Matthew E. Peters, and Arman Cohan. 2020. Longformer: The long-document transformer.
- Adithya Bhaskar, Alexander R. Fabbri, and Greg Durrett. 2023. Prompted opinion summarization with gpt-3.5.
- Arthur Bražinskas, Mirella Lapata, and Ivan Titov. 2020a. Few-shot learning for opinion summarization. In *Proceedings of the 2020 Conference on Empirical Methods in Natural Language Processing (EMNLP)*, pages 4119–4135, Online. Association for Computational Linguistics.
- Arthur Bražinskas, Mirella Lapata, and Ivan Titov. 2020b. Unsupervised opinion summarization as copycat-review generation. In *Proceedings of the 58th Annual Meeting of the Association for Computational Linguistics*, pages 5151–5169, Online. Association for Computational Linguistics.
- Arthur Bražinskas, Mirella Lapata, and Ivan Titov. 2021. Learning opinion summarizers by selecting informative reviews. In *Proceedings of the 2021 Conference on Empirical Methods in Natural Language Processing*, pages 9424–9442, Online and Punta Cana, Dominican Republic. Association for Computational Linguistics.
- Arthur Brazinskas, Ramesh Nallapati, Mohit Bansal, and Markus Dreyer. 2022. Efficient few-shot fine-tuning for opinion summarization. In *Findings of the Association for Computational Linguistics: NAACL 2022*, pages 1509–1523, Seattle, United States. Association for Computational Linguistics.
- Tom Brown, Benjamin Mann, Nick Ryder, Melanie Subbiah, Jared D Kaplan, Prafulla Dhariwal, Arvind Neelakantan, Pranav Shyam, Girish Sastry, Amanda Askell, Sandhini Agarwal, Ariel Herbert-Voss, Gretchen Krueger, Tom Henighan, Rewon Child, Aditya Ramesh, Daniel Ziegler, Jeffrey Wu, Clemens Winter, Chris Hesse, Mark Chen, Eric Sigler, Mateusz Litwin, Scott Gray, Benjamin Chess, Jack Clark, Christopher Berner, Sam McCandlish, Alec Radford, Ilya Sutskever, and Dario Amodei. 2020. Language models are few-shot learners. In Advances in Neural Information Processing Systems, volume 33, pages 1877–1901. Curran Associates, Inc.
- Shuyang Cao and Lu Wang. 2021. CLIFF: Contrastive learning for improving faithfulness and factuality in abstractive summarization. In *Proceedings of the 2021 Conference on Empirical Methods in Natural Language Processing*, pages 6633–6649, Online and Punta Cana, Dominican Republic. Association for Computational Linguistics.

- Eric Chu and Peter Liu. 2019. MeanSum: A neural model for unsupervised multi-document abstractive summarization. In *Proceedings of the 36th International Conference on Machine Learning*, volume 97 of *Proceedings of Machine Learning Research*, pages 1223–1232. PMLR.
- Jacob Devlin, Ming-Wei Chang, Kenton Lee, and Kristina Toutanova. 2019. BERT: Pre-training of deep bidirectional transformers for language understanding. In Proceedings of the 2019 Conference of the North American Chapter of the Association for Computational Linguistics: Human Language Technologies, Volume 1 (Long and Short Papers), pages 4171–4186, Minneapolis, Minnesota. Association for Computational Linguistics.
- Sergey Edunov, Myle Ott, Michael Auli, David Grangier, and Marc'Aurelio Ranzato. 2018. Classical structured prediction losses for sequence to sequence learning. In *Proceedings of the 2018 Conference of the North American Chapter of the Association for Computational Linguistics: Human Language Technologies, Volume 1 (Long Papers)*, pages 355–364, New Orleans, Louisiana. Association for Computational Linguistics.
- Günes Erkan and Dragomir R. Radev. 2004. Lexrank: Graph-based lexical centrality as salience in text summarization. *J. Artif. Int. Res.*, 22(1):457–479.
- Kavita Ganesan, ChengXiang Zhai, and Jiawei Han. 2010. Opinosis: A graph based approach to abstractive summarization of highly redundant opinions. In *Proceedings of the 23rd International Conference on Computational Linguistics (Coling 2010)*, pages 340–348, Beijing, China. Coling 2010 Organizing Committee.
- Suyu Ge, Jiaxin Huang, Yu Meng, and Jiawei Han. 2023. Finesum: Target-oriented, fine-grained opinion summarization. In *Proceedings of the Sixteenth ACM International Conference on Web Search and Data Mining*, WSDM '23, page 1093–1101, New York, NY, USA. Association for Computing Machinery.
- Jinbae Im, Moonki Kim, Hoyeop Lee, Hyunsouk Cho, and Sehee Chung. 2021. Self-supervised multimodal opinion summarization. In *Proceedings of the 59th Annual Meeting of the Association for Computational Linguistics and the 11th International Joint Conference on Natural Language Processing (Volume 1: Long Papers)*, pages 388–403, Online. Association for Computational Linguistics.
- Hayate Iso, Xiaolan Wang, Yoshihiko Suhara, Stefanos Angelidis, and Wang-Chiew Tan. 2021. Convex Aggregation for Opinion Summarization. In *Findings of the Association for Computational Linguistics: EMNLP 2021*, pages 3885–3903, Punta Cana, Dominican Republic. Association for Computational Linguistics.
- Masaru Isonuma, Junichiro Mori, Danushka Bollegala, and Ichiro Sakata. 2021. Unsupervised abstractive

- opinion summarization by generating sentences with tree-structured topic guidance. *Transactions of the Association for Computational Linguistics*, 9:945–961.
- Wenjun Ke, Jinhua Gao, Huawei Shen, and Xueqi Cheng. 2022. Consistsum: Unsupervised opinion summarization with the consistency of aspect, sentiment and semantic. In *Proceedings of the Fifteenth ACM International Conference on Web Search and Data Mining*, WSDM '22, page 467–475, New York, NY, USA. Association for Computing Machinery.
- Diederik P. Kingma and Jimmy Ba. 2015. Adam: A method for stochastic optimization. In 3rd International Conference for Learning Representations, ICLR 2015, San Diego, CA, USA, May 7-9, 2015, Conference Track Proceedings.
- Svetlana Kiritchenko and Saif Mohammad. 2017. Bestworst scaling more reliable than rating scales: A case study on sentiment intensity annotation. In *Proceedings of the 55th Annual Meeting of the Association for Computational Linguistics (Volume 2: Short Papers)*, pages 465–470, Vancouver, Canada. Association for Computational Linguistics.
- Mike Lewis, Yinhan Liu, Naman Goyal, Marjan Ghazvininejad, Abdelrahman Mohamed, Omer Levy, Veselin Stoyanov, and Luke Zettlemoyer. 2020. BART: Denoising sequence-to-sequence pre-training for natural language generation, translation, and comprehension. In *Proceedings of the 58th Annual Meeting of the Association for Computational Linguistics*, pages 7871–7880, Online. Association for Computational Linguistics.
- Chunyuan Li, Xiang Gao, Yuan Li, Baolin Peng, Xiujun Li, Yizhe Zhang, and Jianfeng Gao. 2020. Optimus: Organizing sentences via pre-trained modeling of a latent space. In *Proceedings of the 2020 Conference on Empirical Methods in Natural Language Processing (EMNLP)*, pages 4678–4699, Online. Association for Computational Linguistics.
- Chin-Yew Lin. 2004. ROUGE: A package for automatic evaluation of summaries. In *Text Summarization Branches Out*, pages 74–81, Barcelona, Spain. Association for Computational Linguistics.
- Yang Liu and Mirella Lapata. 2019. Text summarization with pretrained encoders. In *Proceedings of the 2019 Conference on Empirical Methods in Natural Language Processing and the 9th International Joint Conference on Natural Language Processing (EMNLP-IJCNLP)*, pages 3730–3740, Hong Kong, China. Association for Computational Linguistics.
- Yinhan Liu, Myle Ott, Naman Goyal, Jingfei Du, Mandar Joshi, Danqi Chen, Omer Levy, Mike Lewis, Luke Zettlemoyer, and Veselin Stoyanov. 2019. Roberta: A robustly optimized BERT pretraining approach. *CoRR*, abs/1907.11692.

- Yixin Liu and Pengfei Liu. 2021. SimCLS: A simple framework for contrastive learning of abstractive summarization. In *Proceedings of the 59th Annual Meeting of the Association for Computational Linguistics and the 11th International Joint Conference on Natural Language Processing (Volume 2: Short Papers)*, pages 1065–1072, Online. Association for Computational Linguistics.
- Yixin Liu, Pengfei Liu, Dragomir Radev, and Graham Neubig. 2022. BRIO: Bringing order to abstractive summarization. In *Proceedings of the 60th Annual Meeting of the Association for Computational Linguistics (Volume 1: Long Papers)*, pages 2890–2903, Dublin, Ireland. Association for Computational Linguistics.
- Ilya Loshchilov and Frank Hutter. 2017. Sgdr: Stochastic gradient descent with restarts. In 5th International Conference for Learning Representations, ICLR 2017, Palais des Congrès Neptune, Toulon, France, 2017, Conference Track Proceedings.
- Jordan Louviere, Terry Flynn, and A. A. J. Marley. 2015. *Best-Worst Scaling: Theory, Methods and Applications*. Cambridge University Press.
- Ziming Mao, Chen Henry Wu, Ansong Ni, Yusen Zhang, Rui Zhang, Tao Yu, Budhaditya Deb, Chenguang Zhu, Ahmed Awadallah, and Dragomir Radev. 2022. DYLE: Dynamic latent extraction for abstractive long-input summarization. In *Proceedings of the 60th Annual Meeting of the Association for Computational Linguistics (Volume 1: Long Papers)*, pages 1687–1698, Dublin, Ireland. Association for Computational Linguistics.
- Tomas Mikolov, Ilya Sutskever, Kai Chen, Greg S Corrado, and Jeff Dean. 2013. Distributed representations of words and phrases and their compositionality. In *Advances in Neural Information Processing Systems*, volume 26. Curran Associates, Inc.
- OpenAI. 2023. Gpt-4 technical report.
- Myle Ott, Sergey Edunov, Alexei Baevski, Angela Fan, Sam Gross, Nathan Ng, David Grangier, and Michael Auli. 2019. fairseq: A fast, extensible toolkit for sequence modeling. In *Proceedings of NAACL-HLT 2019: Demonstrations*.
- Nadav Oved and Ran Levy. 2021. PASS: Perturb-andselect summarizer for product reviews. In *Proceed*ings of the 59th Annual Meeting of the Association for Computational Linguistics and the 11th International Joint Conference on Natural Language Processing (Volume 1: Long Papers), pages 351–365, Online. Association for Computational Linguistics.
- Bo Pang, Erik Nijkamp, Wojciech Kryscinski, Silvio Savarese, Yingbo Zhou, and Caiming Xiong. 2023. Long document summarization with top-down and bottom-up inference. In *Findings of the Association for Computational Linguistics: EACL 2023*, pages 1267–1284, Dubrovnik, Croatia. Association for Computational Linguistics.

- Romain Paulus, Caiming Xiong, and Richard Socher. 2017. A deep reinforced model for abstractive summarization. *CoRR*, abs/1705.04304.
- Ofir Press and Lior Wolf. 2017. Using the output embedding to improve language models. In *Proceedings* of the 15th Conference of the European Chapter of the Association for Computational Linguistics: Volume 2, Short Papers, pages 157–163, Valencia, Spain. Association for Computational Linguistics.
- Alec Radford, Rafal Józefowicz, and Ilya Sutskever. 2017. Learning to generate reviews and discovering sentiment. *CoRR*, abs/1704.01444.
- Gaetano Rossiello, Pierpaolo Basile, and Giovanni Semeraro. 2017. Centroid-based text summarization through compositionality of word embeddings. In Proceedings of the MultiLing 2017 Workshop on Summarization and Summary Evaluation Across Source Types and Genres, pages 12–21, Valencia, Spain. Association for Computational Linguistics.
- Ori Shapira and Ran Levy. 2020. Massive multidocument summarization of product reviews with weak supervision.
- Shichao Sun and Wenjie Li. 2021. Alleviating exposure bias via contrastive learning for abstractive text summarization. *CoRR*, abs/2108.11846.
- Laurens van der Maaten and Geoffrey E. Hinton. 2008. Visualizing high-dimensional data using t-sne. *Journal of Machine Learning Research*, 9:2579–2605.
- Ashish Vaswani, Noam Shazeer, Niki Parmar, Jakob Uszkoreit, Llion Jones, Aidan N Gomez, Ł ukasz Kaiser, and Illia Polosukhin. 2017. Attention is all you need. In *Advances in Neural Information Processing Systems*, volume 30. Curran Associates, Inc.
- Ke Wang and Xiaojun Wan. 2021. TransSum: Translating aspect and sentiment embeddings for self-supervised opinion summarization. In *Findings of the Association for Computational Linguistics: ACL-IJCNLP 2021*, pages 729–742, Online. Association for Computational Linguistics.
- Lu Wang and Wang Ling. 2016. Neural network-based abstract generation for opinions and arguments. In Proceedings of the 2016 Conference of the North American Chapter of the Association for Computational Linguistics: Human Language Technologies, pages 47–57, San Diego, California. Association for Computational Linguistics.
- Ronald J. Williams. 1992. Simple statistical gradient-following algorithms for connectionist reinforcement learning. *Machine Learning*, 8(3):229–256.
- Shusheng Xu, Xingxing Zhang, Yi Wu, and Furu Wei. 2021. Sequence level contrastive learning for text summarization. *CoRR*, abs/2109.03481.

- Manzil Zaheer, Guru Guruganesh, Avinava Dubey, Joshua Ainslie, Chris Alberti, Santiago Ontanon, Philip Pham, Anirudh Ravula, Qifan Wang, Li Yang, and Amr Ahmed. 2020. Big bird: Transformers for longer sequences. In *Proceedings of the 34th International Conference on Neural Information Processing Systems*, NIPS'20, Red Hook, NY, USA. Curran Associates Inc.
- Wen Zhang, Yang Feng, Fandong Meng, Di You, and Qun Liu. 2019. Bridging the gap between training and inference for neural machine translation. In *Proceedings of the 57th Annual Meeting of the Association for Computational Linguistics*, pages 4334–4343, Florence, Italy. Association for Computational Linguistics.
- Ming Zhong, Pengfei Liu, Yiran Chen, Danqing Wang, Xipeng Qiu, and Xuanjing Huang. 2020. Extractive summarization as text matching. In *Proceedings of the 58th Annual Meeting of the Association for Computational Linguistics*, pages 6197–6208, Online. Association for Computational Linguistics.

AmaSum	Train	Dev	Test
Entity	26,660	3,302	3,362
Reviews per Ent.	77.78	77.76	76.80
Tokens per Rev.	53.98	54.13	53.97
Tokens per Sum.			
- Pros	39.13	39.21	38.81
- Cons	18.34	18.31	17.81
- Verdict	21.72	21.97	21.59
<b>Rotten Tomatoes</b>	Train	Dev	Test
Entity	2,453	536	737
Reviews per Ent.	74.39	74.85	73.26
Tokens per Rev.	26.52	26.32	26.41
Tokens per Sum.	23.80	23.59	23.82

Table 6: Statistics of the preprocessed datasets. The average numbers are taken except for "Entity".

## **A** Dataset Statistics

The statistics of the datasets after preprocessing are shown in Table 6. The average numbers are taken except for "Entity".

#### **B** Baselines

On AmaSum dataset, the baselines are unsupervised extractive models (a) LEXRANK (Erkan and Radev, 2004), a PageRank-like algorithm that extracts sentences based on graph centrality, (b) EXTSUM (Bražinskas et al., 2021), which uses the same ROUGE greedy heuristic as in Liu and Lapata (2019); unsupervised abstractive models (c) MEANSUM (Chu and Liu, 2019), which generates opinion summary by reconstructing the mean of review embeddings, (d) COPYCAT (Bražinskas et al., 2020b), a VAE summarizer with hierarchical continuous latent representations to model products and individual reviews; supervised abstractive models (e) SELSUM, a model jointly learns to select informative subsets of reviews and summarizing the opinions, (f) LONGFORMER, a long-range model with an attention mechanism that scales linearly with sequence length, (g) BRIO, the state-of-theart model of general abstractive summarization; and LLM-related solutions (h) GPT-3.5-turbo, (i) QG (Bhaskar et al., 2023), a pipeline where reviews are summarized by QFSumm (Ahuja et al., 2022) and GPT-3 (Brown et al., 2020), specifically the text-curie-001 model successively.

On RT dataset are some other baselines: unsupervised extractive models (j) W2VCENT (Rossiello et al., 2017), (k) SNCENT (Amplayo and Lapata,

		AmaSum				
Hyperparameter	Pros	Cons	Verdict	RT		
bsz I	16	16	16	8		
bsz II	16	16	16	16		
warmup I	5,000	5,000	5,000	500		
$warmup  ext{ II}$	3,000	3,000	3,000	300		
$\gamma$ (Eq. 13)	0.1	1.0	0.1	0.1		
lenpen	0.5	0.5	1.0	1.0		
minlen	35	25	25	30		

Table 7: Hyperparameter setting. bsz I, II denote the batch sizes in the two training stages. minlen stands for the minimum generation length in the beam search algorithm.

2020), and (l) BERTCENT (Amplayo et al., 2021b), which take encodings from word2vec (Mikolov et al., 2013), LSTM-based model (Radford et al., 2017), and BERT (Devlin et al., 2019) as the input representations; unsupervised abstractive models (m) OPINOSIS (Ganesan et al., 2010), a graph-based model that leverages token-level redundancy to summarize text, (n) DENOISESUM (Amplayo and Lapata, 2020), which re-formulates the summarization task as a denoising task; and a weakly supervised model (o) PLANSUM (Amplayo et al., 2021b), which constructs the synthetic dataset with a Dirichlet distribution parametrized by a content planner.

## **C** Implementation Details

The codes we used for fine-tuning the PLMs in sentiment analysis, contrastive information valuation, and the training stage I were implemented with Fairseq (Ott et al., 2019) library. For sentiment analysis, we set the learning rate to 1e-05 and updated the model parameters with the Adam optimizer. For contrastive information valuation, the margin  $\lambda$  in Eq. 7 was 1e-02. We set the learning rate to 3e-05 and adopted the Adam optimizer with the cosine learning rate scheduler (Loshchilov and Hutter, 2017). The minimum and maximum learning rates were 1e-08 and 3e-05.

During the training stage I, the input reviews were independently encoded, and the concatenated hidden states of the reviews were attended by the decoder to predict the summary. Following Press and Wolf (2017), the token embeddings were shared across the encoder and decoder for regularization. We used the learning rate of 3e-05 and

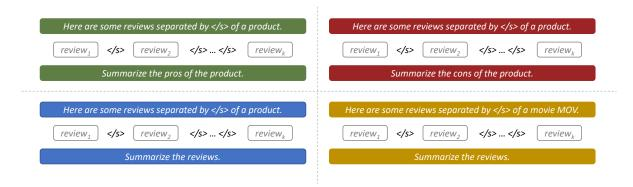


Figure 3: Prompts for LLMs in our experiments. The four prompts were used for *pros*, *cons*, and *verdict* in AmaSum and Rotten Tomatoes in order.

the Adam optimizer (Kingma and Ba, 2015) with 5,000 warmup steps for model optimization. The decoding strategy was beam search with a beam size of 5 and trigram blocking (Paulus et al., 2017).

In the training stage II, the reviews in the subset were joined with the separator <s> before being fed to the model, and M=16 candidate summaries were collected for every training sample. We used the Adam optimizer with the same learning rate scheduler as BRIO and changed the maximum learning rate to 1e-03. We used the margin  $\lambda$  of 1e-03 in Eq. 11 for all experiments. For summary generation, we used beam search of size 5. Particularly, We distinguished between the length penalty hyperparameter  $\alpha$  in Eq. 12 and lenpen in the beam search algorithm: the former was fixed at 2.0, and the latter differed across the targets. Other detailed hyperparameters are listed in Table 7.

For the baselines, we adapted BRIO to the task of large-scale opinion summarization. Concretely, while preparing the input, we always sampled  $R_{1:K}$  out of  $R_{1:N}$  and joined the K reviews with the separator <s>. The input of BRIO and CHATGPT was the optimal review subset as in Sec. 3.2 due to the maximum input length of 4096; LONGFORMER (LED-base-16384) and QG received the original review set as input. The prompts for the LLMs are presented in Fig. 3.

# **D** Hyperparameter Selection

The hyperparameter K has a significant impact on the performance of SUBSUMM. In this paper, we followed the setting of the baseline model SELSUM and inherited K=10 on AmaSum dataset for comparability. Before working on RT dataset, we had conducted experiments with varying K and random review subsets to explore the best value.

Value	R-1	R-2	R-L
K = 6	21.36	4.30	15.87
K = 8	22.16	4.89	16.62
K = 10	23.20	5.56	17.28
K = 12	22.54	5.40	16.58

Table 8: Results of the experiments with varying K and random review subsets on RT dataset. The highest scores are shown in bold.

From the results in Table 8, it can be inferred that a too-small value of K can cause information deficiency, and a too-large one may introduce the sparsity problem even after the review selection, so we didn't change the value of K.

## **E** Human Evaluation

BWS is known to produce more reliable results than raking scales (Kiritchenko and Mohammad, 2017) and is widely used in opinion summarization studies. We randomly selected 30 samples from the *pros*, *cons*, and *verdict* partition of AmaSum's test set severally and recruited 6 volunteers. The volunteers were asked to choose one best and one worst summary from four summaries for three criteria and report the confidence of their choices. For each volunteer's response, the best model received +1, the worst model received -1, and the rest of the models received 0 scores. Taking the confidence as weight, the scores of 6 volunteers were weighted and summed to get the final scores.

About the criteria, *Informativeness* tells if the summary presents opinions about specific aspects of the entity in the round, *Coherence* measures how easy the summary is to read and reflects if the summary follows a natural ordering of facts,

Method	R-1	R-2	R-L
Method	K-1	K-2	K-L
Sampling Strategy			
RAND	22.73	5.27	16.80
SENTI-RAND	22.76	5.36	16.81
SENTI-INFO	23.44	5.84	17.25
SENTI-RAND-INFO	23.99	6.09	17.54
Training Scheme			
SUBSUMM	24.96	6.66	19.08
w/o Stage I	23.72	5.16	18.05
w/o Stage II	23.99	6.09	17.54
RAND in Stage I	25.40	6.74	19.13
RAND in Stage II	25.46	<b>6.77</b>	18.90

Table 9: Results of analysis experiments on RT. R-1/2/L are the ROUGE-1/2/L F-1 scores, and the highest scores in both blocks are shown in bold.

and *Non-Redundancy* measures the repetitions and unnecessary contents in the summary.

# **F** Experiment Results

The results of the analysis experiments on RT are reported in Table 9. We list a set of example summaries from SUBSUMM and other baselines on the AmaSum dataset in Table 10.

Method	Pros	Cons	Verdict
GOLD	A quality pumice stone crafted from 100% pure volcanic lava. Has a good shape, making it easy to hold and apply pressure to hard skin. Use the handy rope loop to hang the stone out to dry after use.	Some users find the coarseness rough and takes time to get used to.	Comfortable to hold and use, this all natural volcanic pumice stone works hard on calluses and tough skin.
SELSUM	Made of natural materials that are easy to clean. Comes with a rope attached to hang in the shower for easy use.	Some users find it difficult to remove dead skin while it's in use. May not remove all dead skin on the feet, but it's a good choice for those with dry skin.	A good choice if you're looking for a natural pumice stone that's easy to hold and use.
BRIO	A before and after, it was a bit embarrassing, and my feet were a few deep cracks for a few scrubs my feet are gone and a couple of scrubs	Users report that the pumice stone is not as smooth as they would like. Some reports of the stone breaking.	Pumice stone is the real deal and I appreciate that. using it for the first time is a great experience.
СнатGРТ	Pumice Valley's natural pumice stone is effective in removing dead skin, comes with a handy rope for easy use, and has a fine grain that doesn't rip	The stone is not sharp or rough enough to remove dry skin, it may be chipped or in poor shape, it can	The pumice stone is effective in removing dead skin and smoothing heels, but may not work well on existing calluses.
SUBSUMM	Natural lava stone that's easy to use and easy to clean. Comes with a rope for hanging in the shower. Comes in a variety of sizes. Made from lava.	May be too rough for some users. Some users find it difficult to remove the calluses from the stone. May not remove all calluses.	You're looking for a pumice stone that's easy to use and clean, this is the one to buy.

Table 10: Example summaries from SUBSUMM and other baselines on AmaSum. Contents that coincide with the reference summaries or appear erroneous for opinion summarization are highlighted.