

# Multi-dimensional concept discovery (MCD): A unifying framework with completeness guarantees

Anonymous authors

Paper under double-blind review

## Abstract

The completeness axiom renders the explanation of a post-hoc XAI method only locally faithful to the model, i.e. for a single decision. For the trustworthy application of XAI, in particular for high-stake decisions, a more global model understanding is required. Recently, concept-based methods have been proposed, which are however not guaranteed to be bound to the actual model reasoning. To circumvent this problem, we propose Multi-dimensional Concept Discovery (MCD) as an extension of previous approaches that fulfills a completeness relation on the level of concepts. Our method starts from general linear subspaces as concepts and does neither require reinforcing concept interpretability nor re-training of model parts. We propose sparse subspace clustering to discover improved concepts and fully leverage the potential of multi-dimensional subspaces. MCD offers two complementary analysis tools for concepts in input space: (1) concept activation maps, that show where a concept is expressed within a sample, allowing for concept characterization through prototypical samples, and (2) concept relevance heatmaps, that decompose the model decision into concept contributions. Both tools together enable a detailed understanding of the model reasoning, which is guaranteed to relate to the model via a completeness relation. This paves the way towards more trustworthy concept-based XAI. We empirically demonstrate the superiority of MCD against more constrained concept definitions.

## 1 Introduction

Explainable AI (XAI) allows to peek insight the black box of inherently complex deep learning models. *Local* interpretability methods are particular valuable, as they measure attributions for an individual instance, which are easily comprehensible for any kind of end-users, see (Covert et al., 2021; Lundberg & Lee, 2017; Montavon et al., 2018; Samek et al., 2021) for reviews. For example, local methods make a prediction interpretable on the level of single images or individual bank customers for an image or credit risk classifier, respectively. Importantly, the commonly employed *completeness axiom* (attributions sum up to the model prediction) ensures a meaningful interpretation of attributions (Lundberg & Lee, 2017; Sundararajan et al., 2017). However, to actually comprehend the model reasoning we require a *global* model understanding, which reliably explains the model behavior across multiple instances (e.g. a group of female vs. male bank customers). We stress that it is not viable to require an end-user to aggregate local attributions into common model features (concepts). Such a procedure is prone to human confirmation bias and it is not clear how the imagined concepts align with the actual model reasoning. This urges for novel *local* and *concept-based* interpretability methods, which allow to understand shared model structures (used across multiple samples) for an individual instance. This idea was first formalized by Kim et al. (2018) and further developed by ACE (Ghorbani et al., 2019) and its successors (Yeh et al., 2020; Zhang et al., 2021). Crucially, our work (1) re-introduces *completeness* within the context of concept-based explanations. Thereby, concepts obtained within our multi-dimensional concept discovery (MCD) scheme are *locally* and *globally* interpretable in terms of a well-defined completeness decomposition. We outline the benefits of MCD in the following paragraphs.

**Novel concepts as multi-dimensional subspaces** Indisputably, concept discovery in neural networks is inherently linked to structures in intermediate feature layers. In Figure 1, we illustrate different approaches to decompose the hidden feature space into meaningful concepts, which are mathematically formalized as

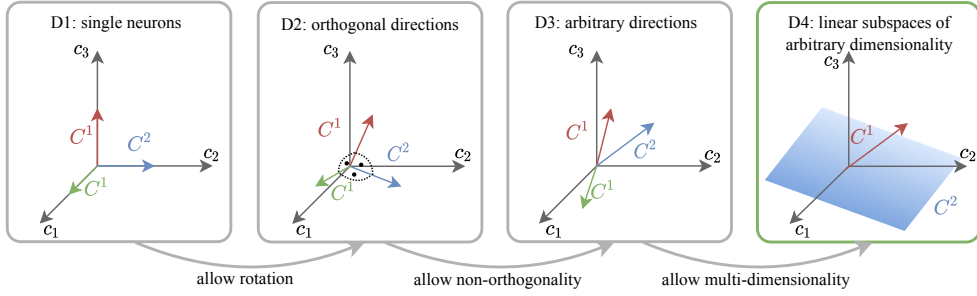


Figure 1: We strive for the most general decomposition of the hidden feature space, spanned by the neurons  $\mathbf{c}_1, \mathbf{c}_2, \mathbf{c}_3$ , into linear structures that form the concepts  $C^i$ . The most constrained approach is to identify concepts with single neurons (D1), i.e. directions in feature space aligned with the neuron axes. If one allows for an arbitrary rotations of the concept directions, one arrives at D2. Leaving aside the orthogonality constraint, D3 allows concepts to form arbitrary directions in feature space. Finally, allowing concepts to form multi-dimensional subspaces, we arrive at the most general approach D4. Previous concept-based methods are based on D1, D2 and D3. We choose the most general approach D3, to discover concepts that are *true-to-the-model*.

linear structures. The most constrained definition (left most panel, D1) is to directly identify concepts with a neural directions (Bau et al., 2017). This means that a concept is a one-dimensional subspace which aligns with the unit axes in feature space. A slightly more general definition is to use an arbitrary rotated orthogonal one-dimensional decomposition of the feature space (D2). Such a concept decomposition can be obtained via a principal component analysis (PCA) of the feature space (Zhang et al., 2021). Going one step further, we disregard the orthogonality constraint and allow arbitrary directions in feature space (D3) (Ghorbani et al., 2019; Kim et al., 2018; Yeh et al., 2020; Zhang et al., 2021). Thereby, we can characterize related concepts which are linearly independent but not orthogonal (for example different parts of an animal). Allowing for arbitrary multi-dimensional subspaces unfolds the most general definition of a linear decomposition. Thus, this general approach enables *true-to-the-model* concepts as it allows to capture any meaningful linear structure within the hidden feature layer (*benefit 1*).

**Multi-dimensionality ensures concise explanations** Concepts strive to organize the information about the model reasoning in a concise and accessible manner. As previously outlined, aggregating many different explanations into a comprehensive model understanding is a challenge for humans. Thus, it is desirable to grasp the actual model reasoning with a limited number of concepts. Phrased differently, we want to cover the relevant feature space with only a few concepts and avoid fragmentation into a large number of low/one-dimensional subspaces. We formalize the relevant feature subspace based on its impact on the model prediction. Via this intuition we can define a *concept completeness score* in Section 2.3, which measures the fraction of model prediction jointly covered by all concepts. Intuitively, multi-dimensional concept subspaces reach a certain level of completeness with a smaller number of concepts than one-dimensional concepts and thus deliver more concise explanations (*benefit 2*).

**Sparse subspace clustering for better concept discovery** The principles of MCD do not rely on any particular (clustering) algorithm for concept discovery. We argue in favor of clustering approaches that place the fewest restrictions on the discovery process, in order to fully realize the promise of multi-dimensional concepts. A clustering algorithm that fits the above objective extremely well is sparse subspace clustering (SSC) (Elhamifar & Vidal, 2013), as it is tailored to discover otherwise unconstrained linear subspaces. Thus, there is no need for additional measures to reinforce the interpretability of concepts. In contrast, previous methods use techniques like superpixels in input space (Ghorbani et al., 2019) or regularizers to enforce concept dissimilarity (Yeh et al., 2020) for this purpose. This potentially breaks the connection between discovered concepts and the actual reasoning structures in feature space.

**Concept decomposition** To present the discovered concepts in a human-comprehensible form, it is custom to visualize regions in input space in which the concept is activated. We assume that the activations in a

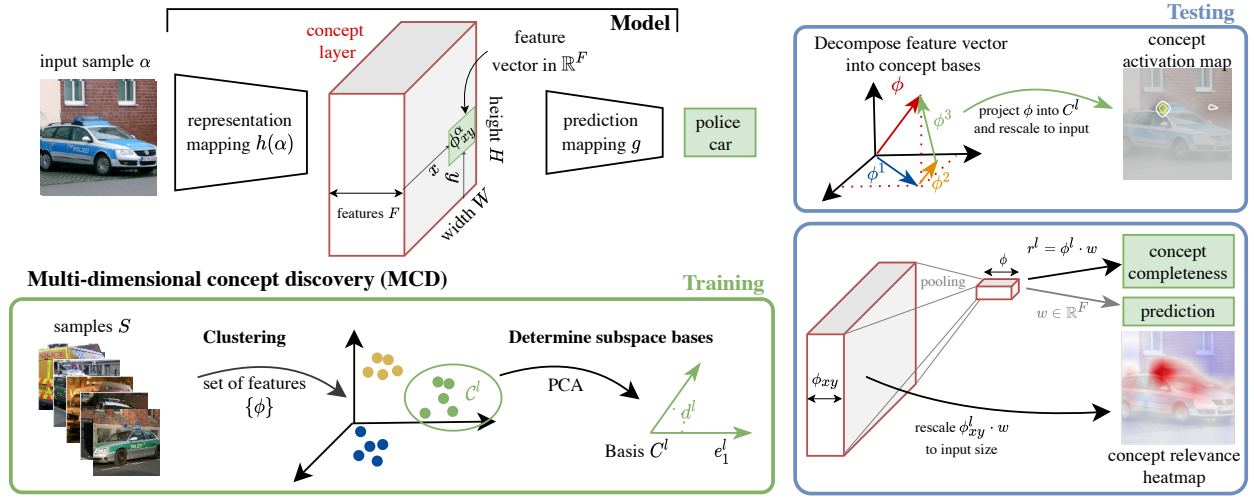


Figure 2: Schematic illustration of the MCD framework for concept discovery. The **lower left panel** illustrates how the model is split into a representation and prediction mapping. Feature vectors are extracted from the representation mapping of a sample. The **upper left panel** illustrates concept discovery methodology of MCD (Section 2.2). First, randomly choose and cluster a set of feature vectors  $\{\phi\}$  from a selection of samples (using any clustering algorithm). Second, construct subspace bases for all clusters  $C^l$  via PCA (intrinsic dimension  $d^l$ ). The **upper right panel** corresponds to the construction of *concept activation maps* and the **lower right panel** shows the construction of *concept relevance heatmaps*, both laid out in Section 2.3.

hidden layer form a spatially resolved map of feature vectors (given e.g. for convolutional or transformer models with skip-connections). We uniquely decompose each hidden feature vector into its concept parts and measure the length of these parts to assess whether a particular concept is activated. Upsampling these concept activations from hidden to input layer finally creates comprehensible *concept activation maps* in input space. We now restrict to a high-level feature layer which is only succeeded by linear operations (e.g. a linear classification head with global pooling). This enables to also uniquely decompose the model prediction into concept parts and thereby define a *concept relevance heatmap*. Then, the relevances follow a completeness relation (*benefit 3*), i.e. summing up the relevance from all concepts is guaranteed to equal the final prediction. Concept relevance heatmaps show a spatially resolved decomposition of the model prediction into concepts and show how indicative a particular concept instantiation is for the predicted class. We stress, that the concept relevance heatmaps follow directly from the decomposition into concept parts and do not invoke any additional XAI method nor retraining model parts. Thus, MCD can completely capture the model reasoning solely in terms of linear operations on concept subspaces.

In summary, MCD is a consistent framework to discover *true-to-the-model* concepts, which are guaranteed to rely on the actual model reasoning via the completeness relation. Visualizing activation maps and relevance heatmaps for prototype samples offers the possibility to characterize concepts more closely. Thus, we see its main utility of MCD in the domain of model understanding and certification. Concepts provide insights into model behavior that generalize across samples and are therefore a valuable tool for systematic investigations of spurious correlations (model biases) (Lapuschkin et al., 2019; Palatnik de Sousa et al., 2021; Weber et al., 2021), as well as for scientific discovery (Blücher et al., 2020; Hägele et al., 2020; McGrath et al., 2021; Šarčević et al., 2022), where the model serves as proxy for the unknown relationships in the data.

## 2 Multi-dimensional Concept Discovery (MCD)

We organize this methodological section into three parts: First, we introduce our novel concept definition. Second, we describe practical concept discovery procedures that align with this definition. Most prominently, we introduce SSC but also elaborate on possible alternatives. Third, we introduce a concept decomposition

and discuss how to construct local and global concept importance that fulfill a concept completeness relation. Figure 2 presents a schematic summary of our MCD framework.

## 2.1 Concept definition

Concepts are inherently tied to the hidden representations of intermediate feature layers. In Figure 1, we illustrate the structures that concepts could possibly form in hidden feature space: from single directions (D1-D3) to linear subspaces (D4). MCD opts for the most general structure, i.e., arbitrarily orientated multi-dimensional linear subspaces. Note, that exploring even more general structures, such as concepts as sub-manifolds in feature space, is an interesting idea. However, these do not allow for a decomposition of the feature vector and hence do not lead to a completeness property, which is central to the definition of *concept relevance maps* (see Section 2.3).

We start out with a user-specified set of samples  $S$  for which we aim to discover concepts. The sample selection  $S$  is unrestricted: the user can decide for class-specific samples/concepts or use all training samples to obtain completely class-unspecific concepts. Next, we split the model  $f$  into two parts,  $f = g \circ h$ , where  $h$  is the mapping to a hidden feature layer, which is mapped to the prediction by  $g$ . Our definition then relies on all hidden representations  $h(\alpha) \in \mathbb{R}^{H \times W \times F}$  of the input samples  $\alpha \in S$  (height  $H$ , width  $W$  and number of features  $F$ , see upper left panel in Figure 2). We spatially deconstruct the feature maps  $h(\alpha)$  and obtain a feature vector<sup>1</sup>  $\phi_{xy}^\alpha \in \mathbb{R}^F$  for each location  $(x, y) \in \{1, \dots, H\} \times \{1, \dots, W\}$ . We now strive to identify concepts as (linear) structures in this  $F$ -dimensional feature space and pose no additional restrictions (one-dimensionality and/or orthogonality) on the structure to the subspaces.

**Definition 1.** We define a concept  $C^l$  as a  $d^l$  dimensional linear subspace in the  $F$ -dimensional feature space, spanned by the basis vectors  $\mathbf{c}_j^l$ ,

$$C^l = \text{span}(\{\mathbf{c}_j^l | j = 1, \dots, d^l\}) . \quad (1)$$

In particular, the dimensionality  $d^l$  can vary among the concepts  $l = 1, \dots, n_c$ . We denote the number of concepts as  $n_c$  and assume without loss of generality that their subspaces are pairwise disjoint.<sup>2</sup> In particular, our concept definition does not require orthogonal subspaces. Further, we do not require the  $n_c$  concepts  $C^l$  to cover the whole feature space. However, for the decomposition in Section 2.3, we need a set of all  $\mathbf{c}_j^l$ s that spans the entire feature space. For this purpose, we define  $C^{n_c+1}$  to be the orthogonal complement of the subspace spanned by all concepts, i.e.,  $C^{n_c+1} = \text{span}(C^1, \dots, C^{n_c})^\perp$ .

## 2.2 Concept Discovery

Typically, concept discovery, i.e., obtaining concepts as defined by Equation (1), can be subdivided into two steps: First, cluster a user-defined set of feature vectors  $\{\phi_{x,y}^\alpha\}$  (usually sourced from the initial samples  $S$ ) and second, identify a representative basis for each concept cluster (lower left panel in Figure 2).

**Clustering feature vectors** In principle, any clustering method can be considered to discover concept clusters in feature space. This includes well-established baselines such as k-means clustering or PCA. Both have previously been proposed in (Zhang et al., 2021) to identify one-dimensional subspaces. However, k-means does not incorporate any information about the final objective to identify linear subspaces as opposed to general clusters and PCA is restricted to orthogonal, one-dimensional subspaces.

We therefore propose a dedicated approach for this particular purpose and draw on the rich body of literature on *sparse subspace clustering* (SSC) (You et al., 2016a; Soltanolkotabi & Candes, 2012; You et al., 2016b; Elhamifar & Vidal, 2013). As nicely laid out in (Elhamifar & Vidal, 2013), SSC is ideally suited to identify clusters of linear subspaces and provides a number of advantages over standard clustering algorithms, which are directly applied to the data: SSC does not take advantage of the spatial proximity of the data, it can be implemented robustly against noise and outliers and does not require specifying the cluster dimensionalities in advance.

<sup>1</sup>Vectors are denoted lower-case bold ( $\phi \in \mathbb{R}^F$ ).

<sup>2</sup>This assumption was never violated in our experiments, but it could be enforced by removing the intersection between the subspaces from both and considering it as a separate concept.

The various clustering algorithm mentioned above give rise to different MCD flavors:

- *MCD-SSC* For SSC, the concept discovery can be divided into two phases: Identifying a concept-determining self-representation and applying spectral clustering. We provide technical details on the particular subspace algorithm in Appendix A.
- *MCD-kmeans* As a simple baseline, we consider k-means clustering directly applied to the features. Like SSC, it leads to multi-dimensional and in general non-orthogonal subspaces. However, the clustering algorithm does not include any information about the linear subspaces as desired clustering target.
- *MCD-PCA* Finally, we consider PCA applied to the features directly. This corresponds to the concept discovery algorithm considered by ICE (Zhang et al., 2021). Note, that this approach already encompasses the basis identification step and directly leads to one-dimensional, orthogonal subspaces by construction.

**Constructing concept bases** Irrespective of the chosen clustering algorithm, we have now identified clusters  $\mathcal{C}^1, \dots, \mathcal{C}^{n_c}$ , which contain all feature vectors  $\phi_{x,y}^\alpha$  from the training set. Next, we strive to characterize each concept via a subspace basis rather than its cluster members. To this end, we aim to identify a basis  $\mathcal{C}^l$  that robustly covers all samples in  $\mathcal{C}^l$ . Here, we apply principal component analysis (PCA) and determine the intrinsic dimension  $d^l$  of the subspace using a heuristic proposed by Fukunaga & Olsen (1971) and implemented by Bac et al. (2021). The PCA components up to the intrinsic dimension  $d^l$  then serve as a basis vectors  $\mathbf{c}_i^l$  for the subspace  $\mathcal{C}^l$ .

Even though this leads to a slightly simpler interpretation, we will not assume that two different subspaces  $\mathcal{C}^l$  and  $\mathcal{C}^m$  are orthogonal, as general subspace clustering algorithms do not enforce this. This could be enforced through the use of dedicated orthogonal subspace clustering methods (Rahmani & Atia, 2017a), however, at the potential cost of slightly sub-optimal subspace clusters (Rahmani & Atia, 2017b). Alternatively, this could be implemented by sequentially rotating each identified subspace into the orthogonal complement of its predecessors. The latter leads to the last MCD flavor:

- *MCD-SSC-orth* Here, we devise a post-hoc adaptation of the MCD-SSC approach to explore the impact of orthogonal subspaces. We construct these subspaces in an iterative fashion. Starting with an empty set, we explore the effect of adding one of the subspaces discovered by MCD-SSC by considering adding the subspace rotated into the orthogonal complement of the span of the subspaces in the set so far. Then, we select the candidate subspace that leads to the largest increase in completeness, as defined in the following paragraph.

### 2.3 Concept decomposition

Now, we discuss how new features vectors  $\{\phi_{x,y}^\alpha\}$  (obtained from a test set sample  $\alpha$ ) and the weights of the final linear classifier layer can be analyzed via a decomposition in terms of previously discovered concepts  $\mathcal{C}^l$ . To this end, we propose *concept activation maps*, *concept relevance heatmaps* and a *global concept relevance score*.

**Concept activation maps** quantify the activation of a chosen concept at a certain spatial location in the input space of a sample  $\alpha$ . For this purpose, we decompose the feature vectors  $\{\phi_{x,y}^\alpha\}$  into its concept contributions.

Since the union of all concepts (including the orthogonal complement) forms a basis for the entire feature space, we can uniquely decompose any feature vector  $\phi$  as

$$\phi = \sum_{l=1}^{n_c+1} \sum_{i=1}^{d^l} \phi_i^l \mathbf{c}_i^l \equiv \sum_{l=1}^{n_c+1} \phi^l. \quad (2)$$

For a fixed sample  $\alpha$ , we normalize  $\phi$  such that the maximum length across all elements of the feature layer is 1, i.e.,  $\max_{x,y} |\phi_{x,y}^\alpha|$ . Now, one can interpret  $|\phi^l|$  as a measure for the extent to which a certain concept is expressed in the given feature vector. Performing this step for every feature vector  $\phi_{x,y}^\alpha$  within a sample  $\alpha$  leads to a *concept activation map* whose spatial dimensions match those of the feature layer. For CNNs, we follow the example of Selvaraju et al. (2020) and compute the corresponding concept activation map in input space by bilinear upsampling in the spatial dimensions. Our concept activation maps extend the concept visualization of Zhang et al. (2021) to multi-dimensional concepts (upper right panel in Figure 2). For the final explanation, we also use them to characterize a concept in terms of prototypical examples. Here, we sort test set samples by  $\max_{x,y} |\phi_{x,y}^\alpha|$  and choose the top- $k$  samples as *concept prototypes*.

We stress, that our methodology is applicable beyond CNNs. In particular, one can decompose feature representations of any model based on MCD. However, the prerequisite for showing concept (activation) maps in input space is the locality of the trained model, i.e., the ability to associate locations in feature and input space. Whereas this locality is built in as an inductive bias into convolutional architectures, it also emerges for vision transformer models during training, as manifested for example in localized attention maps (Caron et al., 2021). To the best of our knowledge, we show the first concept-based explanations for a vision transformer model in Section 4, where we modify the upsampling to account for the model’s tokenization procedure.

**Concept relevance heatmaps and completeness relation** As a general requirement, any concept-based XAI method should quantify the *relevance* of a concept in terms of its impact on the classification decision. To this end, we specialize to the last hidden layer, which is only followed by linear operations (e.g. mean pooling and a linear classification head). We discuss the broad class of models to which this applies in the last paragraph of this section and empirically in Section 4. Now, for a given class, the weight vector  $\mathbf{w} \in \mathbb{R}^F$  linearly connects the final  $F$ -dimensional feature space with the scalar class-prediction. As before,  $\phi \in \mathbb{R}^F$  corresponds to a (potentially spatially pooled) feature vector in this very layer (see Figure 2 lower right panel).

First, we are interested *local* (per-sample) concept relevance. For this, we can decompose the class logit under consideration,  $\phi \cdot \mathbf{w} + b$ , up to the bias term  $b$ , as

$$\phi \cdot \mathbf{w} = \sum_{l=1}^{n_c+1} \phi^l \cdot \mathbf{w} \equiv \sum_{l=1}^{n_c+1} r^l. \quad (3)$$

We start by discussing the case where the class logit for sample  $\alpha$  is obtained as  $\frac{1}{WH} \sum_{x,y} \phi_{xy}^\alpha \cdot \mathbf{w}$ , i.e. after global average pooling. First, we use the feature vector  $\phi^\alpha \in \mathbb{R}^F$  after pooling. Then, the decomposition above defines a *local concept relevance*  $r^l = \phi^l \cdot \mathbf{w}$ . Aggregating relevances  $r^l$  from all concepts recovers the class logit prediction (up to the bias term), and thus, Equation (3) defines a *completeness relation*.<sup>3</sup>

<sup>4</sup> Second, we apply Equation (3) to the feature vectors  $\phi_{xy}^\alpha$  before pooling. This leads to a relevance heatmap  $r_{xy}^l$  that has the same spatial dimension as the feature layer. Importantly,  $r_{xy}^l$  reduces to  $r^l$  after spatial pooling. As for the concept activation maps, we use spatial upsampling to map  $r_{xy}^l$  back to the input space and obtain *concept relevance heatmaps*. Since upsampling preserves the completeness relation, these decompose the *local relevance maps*  $r_{x,z} = \frac{1}{WH} \phi_{xy}^\alpha \cdot \mathbf{w}$  used by Zhou et al. (2016) (commonly referred to as class activation maps (CAMs)) into concept contributions.

**Global relevance and completeness score** Next, we establish a *global* (model-wide) concept relevance score. Recall, that all  $\phi_j^l$  defined above represent a basis for the feature space  $\mathbb{R}^F$ . Hence, we can directly

<sup>3</sup>In the special case of one-dimensional concepts,  $r^l$  reduces to the local concept relevance in (Zhang et al., 2021).

<sup>4</sup>We briefly comment on the remaining commonly desired Shapley axioms Lundberg & Lee (2017). The local concept relevance trivially fulfills them, since it is built on a linear additive model. Formally, the hidden activation  $\phi_\alpha$  of a given sample  $\alpha$  are segmented into concept contributions/unique features  $\phi_\alpha^l$ . Thus, the value function corresponding to the underlying Shapley values is given by  $v_\alpha(S) = \sum_{l \in S} \phi_\alpha^l \cdot \mathbf{w}$  (linear in  $\phi^l$ ) for  $S \subseteq \{1, \dots, n_c + 1\}$ .

decompose the weight vector  $\mathbf{w}$  into (analogously to Equation (2))

$$\mathbf{w} = \sum_{l=1}^{n_c+1} \sum_{i=1}^{d^l} w_i^l \mathbf{c}_i^l \equiv \sum_{l=1}^{n_c+1} \mathbf{w}^l, \quad (4)$$

where  $\mathbf{w}^l = \sum_{i=1}^{d^l} w_i^l \mathbf{c}_i^l$  and by construction,  $\mathbf{w}^l \cdot \mathbf{w}^{n_c+1} = 0$  for  $l = 1, \dots, n_c$ . In this case, we have

$$|\mathbf{w}|^2 = |\mathbf{w}^{n_c+1}|^2 + \left| \sum_{l=1}^{n_c} \mathbf{w}^l \right|^2 = \sum_{l=1}^{n_c+1} |\mathbf{w}^l|^2 + \sum_{l,k=1, l \neq k}^{n_c} |\mathbf{w}^l| |\mathbf{w}^k| \cos(\angle(\mathbf{w}^l, \mathbf{w}^k)) \quad (5)$$

The first equality allows us to define

$$\eta(\{C^l\}) = 1 - |\mathbf{w}^{n_c+1}|^2 / |\mathbf{w}|^2 \quad (6)$$

as a *completeness score* (fraction of  $\mathbf{w}$  which is explained by all concepts  $\{C^1, \dots, C^{n_c}\}$  with respect to a given class. To the best of our knowledge, we are the first to introduce a concept completeness score directly based on model parameters. Previous work (Yeh et al., 2020) defined a related measure based on model accuracy. Note, that for an orthonormal basis the second term in Equation (5) (cosine) disappears. Then  $|\mathbf{w}^l|/|\mathbf{w}|$  can be directly interpreted as (global) concept relevances, which sum up to the previous completeness score over all concepts. Further, the angles in Equation (5) are lower- and upper-bounded by the corresponding minimal or maximal principal angles<sup>5</sup> between the two corresponding subspaces, i.e.,  $\theta_{\min}^{kl} \equiv \min_m \theta_m^{kl} \leq \angle(\mathbf{w}^k, \mathbf{w}^l) \leq \max_m \theta_m^{kl} \equiv \theta_{\max}^{kl}$ . This means we can lower- and upper-bound  $|\mathbf{w}|^2$  by

$$\sum_l^{n_c+1} |\mathbf{w}^l|^2 + \sum_{l,k=1, l \neq k}^{n_c} |\mathbf{w}^l| |\mathbf{w}^k| \cos(\theta_{\max}^{lk}) \leq |\mathbf{w}|^2 \leq \sum_l^{n_c+1} |\mathbf{w}^l|^2 + \sum_{l,k=1, l \neq k}^{n_c} |\mathbf{w}^l| |\mathbf{w}^k| \cos(\theta_{\min}^{lk}). \quad (7)$$

Obviously, lower and upper bound coincide in the case of orthogonal subspaces. This implies, that the  $|\mathbf{w}^l|$  are also informative in the non-orthogonal case, provided the principal angles between the different subspaces are given. This highlights the intricate connection between (global) relevances and the geometry in feature space, i.e., the relative orientation of the concept spaces (specified via principal angles between pairs).

Finally, we briefly comment on the applicability of our approach for local and global concept relevances via Equation (3) and Equation (4). In the form described above it can be used for any model with a linear layer as final layer, potentially preceded by a global pooling layer, if one aims to spatially resolve the relevances instead of considering only pooled feature vectors. This latter category covers a broad range of modern CNN architectures such as ResNets, Inception-based model but also vision transformers, that do not base their prediction on a CLS token, such as Swin transformers (Liu et al., 2021). We envision, that our approach is even applicable, in approximate form, to other feature layers apart from the final hidden layer if one locally approximates the remainder of the model by a linear model, similarly as it is done by Ribeiro et al. (2016) or by Selvaraju et al. (2020) to generalize (Zhou et al., 2016).

### 3 Related Work

ACE (Ghorbani et al., 2019) uses a superpixel segmentation algorithm and k-means clustering to identify class-specific concept candidates for TCAV (Kim et al., 2018). The concept discovery scheme of ACE has several shortcomings: The segmentation into candidate concept patches is model-independent and thus, segments are not necessarily meaningful as perceived by the model. To enable clustering of intermediate CNN activations, segments are resized and mean padded to the original input shape. This leads to artificial, off-manifold samples with potentially distorted aspect ratios and discards the overall scale information. Finally, ACE relies on multiple heuristics to discard segments/clusters both before and after k-means clustering. In contrast, MCD is coherently based on hidden model representations without relying on additional pre- or

<sup>5</sup>A formal definition of principal angles is given in Appendix B.

post-processing. Similar limitations apply to methods that rely on ACE-discovered labeled concepts, like (Li et al., 2021), which uses Shapley values for concept importance, and (Wu et al., 2020), which occludes particular neurons for neuron-wise relevances and transforms them into concept importances via concept classification. Recently, Crabbé & van der Schaar (2022) proposed a generalization of TCAV by invoking the kernel trick, which generalizes the concept definition towards non-linear structures. However, unlike MCD, it does not allow quantifying the relevance of a concept towards the model prediction and can only verify predefined concepts instead of discovering them.

ICE (Zhang et al., 2021) defines concepts as directions in feature space. Technically, this is achieved via dimensionality reduction techniques applied to concatenated flattened feature maps. ICE measures the importance of its class-wise concepts using TCAV. Interestingly, ICE introduces the notion of a concept weight, which is analogous to our concept relevances on the logit layer. However, they do not consider spatially resolved concept relevance heatmaps and only address the special case of single-dimensional subspaces. Given these restrictions, ICE can be seen as a special realization of the MCD framework, which uses dimensionality reduction methods like PCA as clustering algorithms. Other methods learn concept vectors and a mapping to feature space either for all classes simultaneously (ConceptSHAP (Yeh et al., 2020)) or for each class separately (MACE (Kumar et al., 2021), PACE (Kamakshi et al., 2021)). ConceptShap, MACE and PACE all use additional regularizers to enforce concept dissimilarity. In contrast, MCD restricts the concept discovery process as little as possible. Importantly, each method above defines a custom measure for concept importance, which is based on approximations of the original model. In contrast, the local and global concept relevance within MCD are solely based on the original model parameters. Other approaches (Chormai et al., 2022) use a concept definition similar to ours, but use information from external attribution methods as well as orthogonality constraints to restrict the discovered concepts, whereas MCD works without such restrictions.

There is a complementary line of work of frameworks that try to identify concepts associated with particular neurons in hidden CNN representations, in conjunction with (Bau et al., 2017) or without (Achtibat et al., 2022) special concept-annotated datasets. Network Dissection (Bau et al., 2017) investigates the alignment of human-understandable concepts and particular single hidden features (neurons). Net2vec (Fong & Vedaldi, 2018) extended this by allowing concepts to be represented by combinations of neurons.

Lastly, there is a line of research that constructs inherently interpretable concept models by design with (Koh et al., 2020; Radenovic et al., 2022) or without relying on concept annotations (Chen et al., 2019). Our approach is best comparable with (Chen et al., 2019), as both can be reduced to a linear model operating on concepts that can be characterized via prototypes. We stress the essential difference, that our approach does not require retraining (with special training objectives) but is an interpretable reformulation of the original model.

## 4 Results

We carry out our experiments on ImageNet (Deng et al., 2009). As model architectures, we consider ResNet models (He et al., 2016) using original weights as provided by *torchvision* and updated weights as provided by *timm* (Wightman, 2019) with an improved training procedure (Wightman et al., 2021). We also present results for a swin vision transformer (Liu et al., 2021), again using weights provided by *timm* (SwinS3base224). In the following, we will refer to these models as ResNet50, ResNet50v2 and, Swin-T, respectively. We base most of our experiments on images from a diverse selection of ten ImageNet classes, which roughly align with CIFAR10 classes<sup>6</sup>

### 4.1 Completeness arithmetic

First, we provide a concrete example for an MCD explanation and showcase its completeness relation introduced in Section 2.3 (*benefit 3*). To this end, Figure 3 shows an MCD-SSC explanation of a ResNet50v2 prediction for a sample of the police van class in ImageNet. The number of concepts was chosen such that the

<sup>6</sup>namely (airliner, beach wagon, hummingbird, siamese cat, ox, golden retriever, tailed frog, zebra, container ship, police van)



Table 1: Summary of concept discovery methods considered in this work.

Method	Multi-dim.	Arbitrary orientation
MCD-SSC	✓	✓
MCD-SSC-ortho	✓	✗
MCD-kmeans	✓	✓
ICE/MCD-PCA (Zhang et al., 2021)	✗	✗
ACE (Ghorbani et al., 2019)	✗	✓

completeness measure in Equation (6) reaches  $\eta = 0.5$ . The three information components of the explanation all provide complementary information:

(1) *Concept relevance heatmaps* decompose the local relevance maps into a sum of concept-specific relevance heatmaps according to the completeness relation Equation (3). They show the alignment of a feature vector component  $\phi^l$  associated with concept  $C^l$  and the weight vector of a specific class. Roughly speaking, this alignment indicates how typical the network perceives the particular instantiation of the concept for the class under consideration. Applying mean pooling leads to a corresponding decomposition of the class logit under consideration (up to the bias term) into contributions corresponding to different concepts. The completeness relation on the level of concept relevance heatmaps as well on the level of logits represents a unique feature of the MCD framework. Interestingly, for the explanation in Figure 3, only the orthogonal complement concept contributes negatively to the class logit. The contributions of the first two concepts clearly dominate the class logit.

(2) *Concept activation maps* stem from a decomposition of the feature vectors into a sum of vectors coming from different, distinct concept subspaces, see Equation (2). Their non-negative score show how much a particular feature vector aligns with a specific concept subspace. These maps help to identify input regions where the concept is highly expressed. We color-code concept activation maps as a transparent overlay over the image where transparent regions indicate high activation. To guide the eye, we also include a yellow(white) contour line at a threshold value of 0.5(0.4).

As a sanity check, we compute the Pearson correlation coefficient between the positive part of each concept relevance map and each concept activation map for MCD-SSC and ResNet50v2. Among all test set samples, we find a mean correlation of 0.45 for the concepts of the CIFAR10 classes. This confirms that concept relevance is high in sample areas where the respective concept is strongly activated.

(3) *Concept prototypes* allow characterizing a concept subspace through examples. Here, we display the concept activation maps of three test set samples that show the highest activation with the given concept. In many cases, an intuitive meaning of a concept can be inferred most easily from these samples and numerous previous approaches present concepts in this way (Zhang et al., 2021; Achibat et al., 2022; Yeh et al., 2020). In case of the explanation in Figure 3, this could be windows/livery, livery, blue lights, building, tires (and the orthogonal complement covering mainly the background). In addition, we also indicate the global concept relevances for the different concepts according to Equation (4).

In summary, the sample in Figure 3, is classified as a police van mainly due to its windows/livery, which are perceived as typical for the class by the network and are also the most relevant concept for the class globally. Further, all other concepts are expressed in the sample and contribute positively, except for the orthogonal complement.

## 4.2 Empirical evaluation

We compare the the MCD flavors and previous methods listed in Table 1 in terms of (1) true-to-the-modelness (*benefit 1*) and (2) conciseness (*benefit 2*) of the explanations. We base our evaluation on the CIFAR10 classes mentioned above, and work with the ResNet50v2 model, for which we extract concepts from the last hidden layer. For all methods within the MCD framework, we fix the number of concepts in a class-dependent way such that we reach a completeness score of  $\eta = 0.5$ .

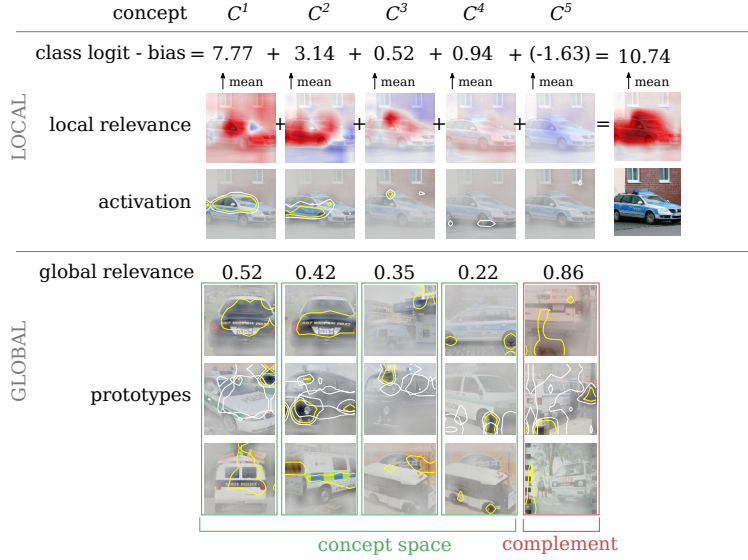


Figure 3: Completeness relation for the police van class in ImageNet. Concepts are discovered via MCD-SSC for ResNet50v2. The number of concepts is chosen such that the completeness score reaches  $\eta = 0.5$ . We distinguish between local (sample-specific) and global properties (characterizing a set of samples). Locally, we consider *concept relevance maps*, which quantify the spatially resolved contribution of a concept to the prediction. These satisfy a *completeness relation*, as explicitly shown in the first line. *Concept activation maps* provide complementary information and indicate how much a concept is activated depending on the spatial location in the sample. Globally, the overall relevance of a particular concept is quantified by the *global relevance* scores. Finally, we also present concept prototypes (concept activation maps of the most strongly activated samples) to characterize a particular concept.

#### 4.2.1 Comparing true-to-the-modelness via concept flipping

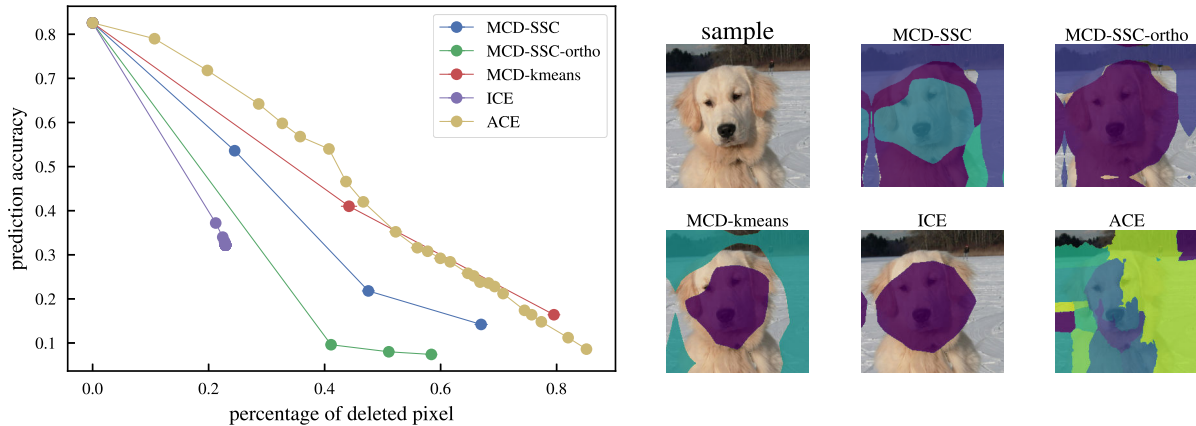


Figure 4: Left: Concepts are flipped one at a time in descending order of local concept importance/TCAV score, respectively. We measure the decline in model accuracy and show the mean accuracy across CIFAR10 classes against the fraction of deleted pixels. Meaningful concept discovery and quantification methods are supposed to show a sharp decline in this figure, but the decline should not happen after flipping only a single concept (i.e. the whole object). Right: Qualitative comparison between hard concept assignments.

In order to compare the methods in Table 1 in terms of true-to-the-modelness, we invoke the Smallest Destroying Concepts (SDC) benchmark as proposed in (Ghorbani et al., 2019) and (Wu et al., 2020). For concepts that reflect the model’s actual reasoning structure in feature space and *true-to-the-model* concept

relevance scores, SDC should show a sharp decline of the model accuracy with the number of flipped concepts. Here, we already mention the trivial solution for the sharpest decline, which is assigning the whole object to a single concept and provides little insight into the model behavior.

We obtain concept masks, i.e. hard concept assignments, in input space by taking the argmax of the corresponding concept activation maps over all concepts including the orthogonal complement. After the argmax operation, we disregard the orthogonal complement, i.e., we do not remove it during the SDC experiments. For each concept mask we obtain local relevance scores by pooling the corresponding concept relevance heatmaps over the respective regions. This provides concept masks in input space which are ordered according to their importance. ACE does not provide a measure of per-sample concept relevance. Therefore, we revert to the order of their (global) TCAV scores after discarding concepts where statistical testing in comparison to random input samples fails to stay below  $p = 0.05$ . To provide a qualitative impression of the concept relevance heatmaps across methods, we show them together with concept activation maps for selected samples in Figures 6 to 8.

To evaluate SDC, we subsequently remove concepts, as represented by the corresponding segments, in order of their sample-wise (local) relevance starting from high to low. To inpaint the removed segments, we use a classical imputation algorithm (Bertalmio et al., 2001), which leads to comparably realistic imputed images. Thus, the model is evaluated on-manifold in contrast to imputing with gray patches as often done in the literature. For similar reasons, we avoid the Smallest Sufficient Concepts (SSC) benchmark, which would require high-quality imputation algorithms to avoid evaluating the model far from the data manifold.

In the left panel of Figure 4, we show the results of the SDC experiment. In contrast to previous studies (Ghorbani et al., 2019; Wu et al., 2020), we report the model performance depending on the fraction of occluded pixels, which is essential for comparability since the segment size varies between different approaches. In order to show a meaningful average of the samples across all classes we flip only as many concepts as are present for the class with minimum number of concepts  $n_c$ . As mentioned above, a meaningful concept discovery and quantification method should show a sharp decline in this figure, but the full decline of the score should not happen after flipping only a single concept (covering the whole object). We observe the latter for ICE/MCD-PCA and MCD-SSC-ortho, both of which rely on orthogonal concepts. We hypothesize that this behavior relates to the greedy way these orthogonal subspaces are constructed. In particular, ICE/MCD-PCA only detects a single relevant and expressive concept, as the accuracy curve stagnates after flipping the first concept. Among the remaining algorithms, MCD-SSC shows the strongest decline as compared to MCD-kmeans and ACE. In Figure 4 (right panel), we also show hard concept assignments for an example image of the golden retriever class, which form the basis of the concept flipping experiment described above. These visually support the findings of the concept flipping experiment. Most approaches only discover a single concept for the dog (apart from a potential genuine background concept). MCD-SSC shows the most finegrained decomposition. This trend is also supported by the average subspace dimension  $d^l$  as stated in Table 2.

To summarize the results of the concept flipping experiment, our general MCD definition leads to concepts that are most true-to-the-model, as the two unconstrained MCD flavors (MCD-SSC and MCD-kmeans), show the steepest descent among all methods without reverting to the non-informative solution of a single relevant concept.

#### 4.2.2 Conciseness of explanations

In Section 1, we describe why it is desirable, to explain the model reasoning with as few meaningful concepts as completely as possible, i.e. to deliver concise concept explanations. Similarly to the above section, there is a trivial solution to extremely concise concepts for the ImageNet classification task, which is to relate a major part of feature space to a single concept of high dimensionality. Therefore, we characterize the conciseness of concept explanations not only by the number of concepts  $n_c$  that is required to reach a certain completeness score, but also by average subspace dimension  $d_l$ . Additionally, we evaluate the mean (scaled) Grassmann distance  $\Delta_c^{kl}$ , as defined in Equation (10), between all concept pairs  $(k, l)$  within one class  $c$  to

Table 2: Summary of concept discovery methods considered in this work in comparison to prior work from Zhang et al. (2021) (ICE/MCD-PCA) and Ghorbani et al. (2019) (ACE). We measure average subspace dimension  $d^l$  and the number of concepts  $n_c$  that is required to reach a completeness score of  $\eta = 0.5$  for ResNet50v2 on the CIFAR10 classes. A small number of relevant concepts  $n_c$  is desirable, since this summarizes the complete model into an accessible and meaningful format. Here, multi-dimensional concepts have an advantage. Additionally, we evaluate the mean (scaled) Grassmann distance  $\Delta_c^{kl}$ , see Equation (10), between all concept pairs  $(k, l)$  within one class  $c$  to quantify the distinctness between concepts. The visual inspection is based on prototypes of the basketball, golden retriever and airliner class concepts in Figures 9 to 11. Medium broad and distinct concepts are the most informative.

Method	mean( $d^l$ )	mean( $n_c$ )	mean( $\Delta_c^{kl}$ )	Visual inspection
MCD-SSC	44.2	4.8	1.19	medium broad
MCD-SSC-ortho	44.2	4.8	1.57	only one broad (rest narrow)
MCD-kmeans	74.7	2.7	0.83	very broad
ICE/MCD-PCA	1	146.7	1.57	only one broad (rest narrow)
ACE	1	n.a.	n.a.	medium broad

quantify how dissimilar two concepts are.<sup>7</sup> In summary, we argue that concepts should be concise (small  $n_c$ ), but dissect the feature space into meaningful building blocks of model reasoning. While the latter is difficult to quantify, we argue that there is a trade-off between (1) covering feature space with very few concepts of high dimensionality and potentially small distance vs. (2) dissecting it into a high number of concepts with small dimensionality (extreme case: one-dimensional). To support this reasoning, we also inspect the visual impression of concepts for a selection of classes.

We list the number of concepts  $n_c$  that is required to reach a completeness score of  $\eta = 0.5$  for ResNet50v2 on the CIFAR10 classes and  $d_l$  in Table 2. To provide a visual comparison of the concepts discovered by these methods, we show concept activation maps of prototypes for basketball, golden retriever and airliner class in ImageNet in Figures 9 to 11 and judge how broad they appear in input space. MCD-kmeans discovers the smallest number of concepts with the highest mean concept dimensionality of 74.7 and the smallest inter-concept distance (mean( $\Delta_c^{kl}$ ) = 0.83) among all methods. We argue that this is reflected in the visual appearance of the concept prototypes, which are visually broad and difficult to distinguish. MCD-SSC discovers on average 4.8 concepts with a smaller mean concept dimensionality of 44.2. Visually, concepts seem medium broad and are easier to distinguish in input space than for MCD-kmeans, which is reflected in a higher inter-concept distance. When requiring orthogonality mean( $\Delta_c^{kl}$ ) =  $\pi/2$  = 1.57, like for MCD-SSC-ortho and ICE, we see that only one concept appears medium broad in input space while all others are almost not activated. We argue, that the orthogonality constraint hinders the concepts to reflect a natural similarity between certain concepts. This aligns with the conclusions drawn from the SDC benchmark. Most notably, to achieve a comparable model faithfulness (completeness score of  $\eta = 0.5$ ) 30 times more one-dimensional ICE concepts than multi-dimensional MCD concepts are required, meaning this method delivers concept explanations that are not concise. Intuitively, a single concept is split up into several concepts, which is also reflected in their weak activation on test set samples. Lastly, the visual impression of ACE concepts is fixed by the choice of the superpixel algorithm. While ACE concepts are all one-dimensional, they do not provide a mechanism to quantify how complete they are, thus we cannot quantify  $n_c$  required to reach a completeness of 50%. As an overall summary, MCD-SSC is superior in dissecting the feature space into enclosed and meaningful concepts.

<sup>7</sup>We use a scaled version of the original Grassmann distance that aggregates the principle angles (in radian) between two subspaces, for which  $0 \leq \Delta_c^{kl} \leq \pi$ . Two special cases are  $\Delta_c^{kl} = 0$  meaning subspace bases vectors are perfectly aligned, and  $\Delta_c^{kl} = \pi/2$ , meaning they are orthogonal.

### 4.3 Use case: MCD concepts reveal differences in classification strategies between model architectures and training procedures

Finally, we showcase how MCD can unravel different classification strategies depending on the model architecture (ResNet50 vs. Swin-T) and the training strategies (ResNet50 vs. ResNet50v2). The test accuracies for the subset of CIFAR10-classes are 0.80 (ResNet50), 0.84 (ResNet50v2) and 0.86 (Swin-T). Here, we focus on MCD-SSC and, as before, restrict ourselves to concepts in the last hidden feature layer. First, we compare the discovered concepts between the models by the activation maps of concept prototypes for the beach wagon class of ImageNet in Figure 5. We fix the number of concepts to  $n_c = 5$ . For Swin-T, we only apply a spatial upsampling of the concept activation maps from the feature to the input space to  $14 \times 14$  in order to account for the  $16 \times 16$  patch tokenization. We find that ResNet50 concepts, which could roughly be identified as (car body, windows, car roof, wheels, street), are more narrow than the expression of Swin-T and ResNet50v2 concepts. The latter are related to broader views of the car, such as concepts (1, 2, 4) for ResNet50v2 and concepts (1, 3) for Swin-T. Interestingly, ResNet50v2 concepts reach a much lower completeness score of  $\eta = 0.49$  than ResNet50 ( $\eta = 0.89$ ) and Swin-T ( $\eta = 0.84$ ) for fixed  $n_c = 5$ . In Figure 5 we show the relation between the total concept space dimensionality, the number of concepts  $n_c$  and the completeness score  $\eta$  across the CIFAR10-classes. Even for  $n_c = 30$ , the ResNet50v2 concepts have a lower  $\eta$  than those of the ResNet50 for  $n_c = 3$ , although the former covers already a much larger part of the concept space. These observations support the statement that feature space of the ResNet50v2 exhibits comparably richer structure than Resnet50. This is an interesting difference in the character of the feature space as a consequence of two different training procedures for the same architecture, revealed by MCD-SSC concepts. Interestingly, the dependence of  $\eta$  on  $n_c$  for the concepts between two models with different architectures, ResNet50 and Swin-T, is quite similar. This also aligns with the visual appearance of the concepts. To summarize, Swin-T and ResNet50 build on broader and more versatile concepts. In comparison, ResNet50v2 builds more narrow and thus specific concepts for its classification strategy. These broad concepts are not unexpected for a transformer architecture like Swin-T with coarse self-attention windows, but a rather surprising finding for ResNet50 in comparison to ResNet50v2.

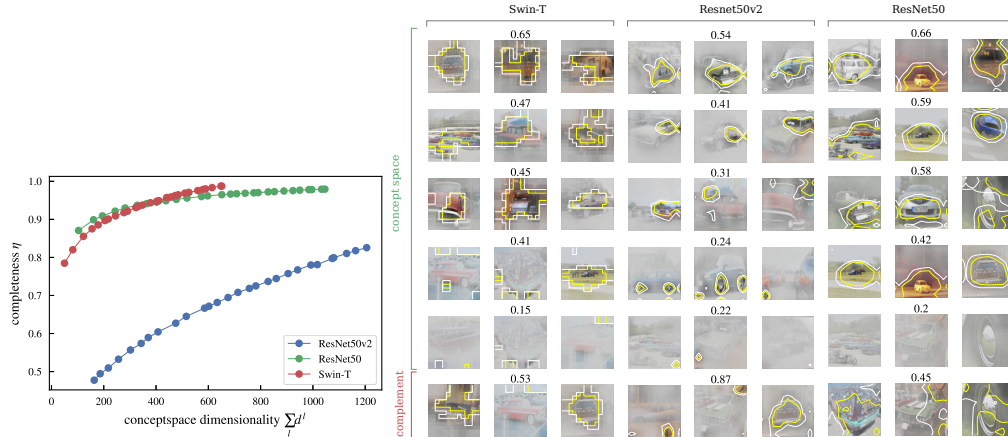


Figure 5: Left: Mean concept space completeness score  $\nu$  for the CIFAR10 classes across architectures against the dimensionality of the union of all concept subspaces  $\sum_l d^l$ . The number of concepts can be inferred from the points on the line where the first point on each line corresponds to  $n_c = 3$  and the last one to  $n_c = 30$ . ResNet50v2 shows a much lower completeness score at roughly the same  $n_c$  and  $\sum_l d^l$  as ResNet50. The feature space dimensionality is  $F = 2048$  for ResNet50(v2) and  $F = 768$  for Swin-T. Right: We show MCD-SSC concept activation maps for concept prototypes for ResNet50, ResNet50v2 and Swin-T and the beach wagon class in ImageNet. We fixed the number of concepts to  $n_c = 5$ . In this way, ResNet50v2 reaches  $\eta = 0.49$ , ResNet50  $\eta = 0.89$  and Swin-T  $\eta = 0.84$ . Each row shows a single concept and is titled by its global concept importance. The last row shows the orthogonal complement of the concept space.

## 5 Summary and Discussion

In this work, we put forward MCD, a general framework for concept discovery based on the hidden representation of a trained deep neural network. Unlike prior work in the field, we propose a general concept definition (incorporating previous approaches) as multi-dimensional linear subspaces without restricting to single directions or enforcing orthogonality between subspaces. We use concept activation maps to visualize concepts in input space. Considering the final hidden layer representation, we can reformulate the original model as a linear classifier acting on linear concept subspaces without the need to retrain with a special objective. This leads to a completeness relation, i.e., a natural decomposition of class logits into contributions corresponding to specific concepts and allows to resolve their spatial importance in terms of concept relevance heatmaps. As a particularly suited realization of our framework, we put forward MCD-SCC, which relies on sparse subspace clustering for concept discovery. Based on qualitative and quantitative insights, we show the superiority of MCD-SCC over other MCD flavors that build on traditional clustering algorithms.

We showcase the ability of MCD via discriminating between hidden representations obtained from different model architectures and training strategies. This paves the way towards further novel use-cases for MCD concepts such as gaining insights in the natural sciences, e.g., identifying sub-classes of cancerous cells in histopathology or summarizing model behavior beyond single examples and thereby systematically discover model biases. Code to reproduce our experiments is publicly available at <https://anonymous.4open.science/r/MCD-XAI>.

## References

- Reduan Achtibat, Maximilian Dreyer, Ilona Eisenbraun, Sebastian Bosse, Thomas Wiegand, Wojciech Samek, and Sebastian Lapuschkin. From "where" to "what": Towards human-understandable explanations through concept relevance propagation. *arXiv preprint 2206.03208*, 2022.
- Bac, Evgeny M. Mirkes, Alexander N. Gorban, Ivan Tyukin, and Andrei Zinovyev. Scikit-dimension: a python package for intrinsic dimension estimation. *arXiv preprint 2109.02596*, 2021.
- David Bau, Bolei Zhou, Aditya Khosla, Aude Oliva, and Antonio Torralba. Network dissection: Quantifying interpretability of deep visual representations. In *Proceedings of the IEEE Conference on Computer Vision and Pattern Recognition*, pp. 6541–6549, 2017.
- Marcelo Bertalmio, Andrea L Bertozzi, and Guillermo Sapiro. Navier-stokes, fluid dynamics, and image and video inpainting. In *Proceedings of the IEEE Conference on Computer Vision and Pattern Recognition*, volume 1, pp. I-I. IEEE, 2001.
- Stefan Blücher, Lukas Kades, Jan M Pawłowski, Nils Strodthoff, and Julian M Urban. Towards novel insights in lattice field theory with explainable machine learning. *Physical Review D*, 101(9):094507, 2020.
- Mathilde Caron, Hugo Touvron, Ishan Misra, Hervé Jégou, Julien Mairal, Piotr Bojanowski, and Armand Joulin. Emerging properties in self-supervised vision transformers. In *International Conference on Computer Vision*, pp. 9630–9640, 2021.
- Chaofan Chen, Oscar Li, Daniel Tao, Alina Barnett, Cynthia Rudin, and Jonathan K Su. This looks like that: deep learning for interpretable image recognition. *Advances in neural information processing systems*, 32, 2019.
- Pattarawat Chormai, Jan Herrmann, Klaus-Robert Müller, and Grégoire Montavon. Disentangled explanations of neural network predictions by finding relevant subspaces. *arXiv preprint 2212.14855*, 2022.
- Ian Covert, Scott Lundberg, and Su-In Lee. Explaining by removing: A unified framework for model explanation. *Journal of Machine Learning Research*, 22(209):1–90, 2021.
- Jonathan Crabbé and Mihaela van der Schaar. Concept activation regions: A generalized framework for concept-based explanations. In *Advances in Neural Information Processing Systems*. Curran Associates, Inc., 2022.

- Jia Deng, Wei Dong, Richard Socher, Li-Jia Li, Kai Li, and Li Fei-Fei. Imagenet: A large-scale hierarchical image database. In *2009 IEEE Conference on Computer Vision and Pattern Recognition*, pp. 248–255, 2009.
- Ehsan Elhamifar and René Vidal. Sparse subspace clustering: Algorithm, theory, and applications. *IEEE Transactions on Pattern Analysis and Machine Intelligence*, 35(11):2765–2781, 2013.
- Ruth Fong and Andrea Vedaldi. Net2vec: Quantifying and explaining how concepts are encoded by filters in deep neural networks. In *Proceedings of the IEEE Conference on Computer Vision and Pattern Recognition*, pp. 8730–8738, 2018.
- Keinosuke Fukunaga and David R Olsen. An algorithm for finding intrinsic dimensionality of data. *IEEE Transactions on Computers*, 100(2):176–183, 1971.
- Amirata Ghorbani, James Wexler, James Y Zou, and Been Kim. Towards automatic concept-based explanations. *Advances in Neural Information Processing Systems*, 32:9277–9286, 2019.
- Miriam Hägele, Philipp Seegerer, Sebastian Lapuschkin, Michael Bockmayr, Wojciech Samek, Frederick Klauschen, Klaus-Robert Müller, and Alexander Binder. Resolving challenges in deep learning-based analyses of histopathological images using explanation methods. *Scientific Reports*, 10:6423, 2020. doi: 10.1038/s41598-020-62724-2.
- Jihun Hamm. *Subspace-based learning with Grassmann kernels*. PhD thesis, University of Pennsylvania, 2008.
- Kaiming He, Xiangyu Zhang, Shaoqing Ren, and Jian Sun. Deep residual learning for image recognition. In *Proceedings of the IEEE Conference on Computer Vision and Pattern Recognition*, pp. 770–778, 2016.
- Camille Jordan. Essai sur la géométrie à  $n$  dimensions. *Bulletin de la Société Mathématique de France*, 3: 103–174, 1875. doi: 10.24033/bsmf.90.
- Vidhya Kamakshi, Uday Gupta, and Narayanan C Krishnan. Pace: Posthoc architecture-agnostic concept extractor for explaining cnns. In *2021 International Joint Conference on Neural Networks*, pp. 1–8, 2021. doi: 10.1109/IJCNN52387.2021.9534369.
- Been Kim, Martin Wattenberg, Justin Gilmer, Carrie Cai, James Wexler, Fernanda Viegas, et al. Interpretability beyond feature attribution: Quantitative testing with concept activation vectors (tcav). In *International conference on machine learning*, pp. 2668–2677. PMLR, 2018.
- Pang Wei Koh, Thao Nguyen, Yew Siang Tang, Stephen Mussmann, Emma Pierson, Been Kim, and Percy Liang. Concept bottleneck models. In Hal Daum’e III and Aarti Singh (eds.), *Proceedings of the 37th International Conference on Machine Learning*, volume 119 of *Proceedings of Machine Learning Research*, pp. 5338–5348. PMLR, 13–18 Jul 2020.
- Ashish Kumar, Karan Sehgal, Prerna Garg, Vidhya Kamakshi, and Narayanan Chatapuramkrishnan. Mace: Model agnostic concept extractor for explaining image classification networks. *IEEE Transactions on Artificial Intelligence*, 2(6):574–583, 2021. doi: 10.1109/TAI.2021.3111138.
- Sebastian Lapuschkin, Stephan Wäldchen, Alexander Binder, Grégoire Montavon, Wojciech Samek, and Klaus-Robert Müller. Unmasking clever hans predictors and assessing what machines really learn. *Nature communications*, 10(1):1096, 2019.
- Jiahui Li, Kun Kuang, Lin Li, Long Chen, Songyang Zhang, Jian Shao, and Jun Xiao. Instance-wise or class-wise? a tale of neighbor shapley for concept-based explanation. In *Proceedings of the 29th ACM International Conference on Multimedia*, MM ’21, pp. 3664–3672, 2021.
- Ze Liu, Yutong Lin, Yue Cao, Han Hu, Yixuan Wei, Zheng Zhang, Stephen Lin, and Baining Guo. Swin transformer: Hierarchical vision transformer using shifted windows. In *Proceedings of the IEEE International Conference on Computer Vision*, 2021.

- Scott M Lundberg and Su-In Lee. A unified approach to interpreting model predictions. In *Advances in Neural Information Processing Systems*, pp. 4765–4774, 2017.
- Thomas McGrath, Andrei Kapishnikov, Nenad Tomašev, Adam Pearce, Demis Hassabis, Been Kim, Ulrich Paquet, and Vladimir Kramnik. Acquisition of chess knowledge in alphazero. *arXiv preprint arXiv:2111.09259*, 2021.
- Grégoire Montavon, Wojciech Samek, and Klaus-Robert Müller. Methods for interpreting and understanding deep neural networks. *Digital Signal Processing*, 73:1–15, 2018.
- Iam Palatnik de Sousa, Marley MBR Vellasco, and Eduardo Costa da Silva. Explainable artificial intelligence for bias detection in covid ct-scan classifiers. *Sensors*, 21(16):5657, 2021.
- Filip Radenovic, Abhimanyu Dubey, and Dhruv Mahajan. Neural basis models for interpretability. In *Advances in Neural Information Processing Systems*, 2022. to appear.
- Mostafa Rahmani and George Atia. Innovation pursuit: A new approach to the subspace clustering problem. In *Proceedings of the 34th International Conference on Machine Learning*, volume 70, pp. 2874–2882, 06–11 Aug 2017a.
- Mostafa Rahmani and George K. Atia. Subspace clustering via optimal direction search. *IEEE Signal Processing Letters*, 24(12):1793–1797, December 2017b.
- Marco Tulio Ribeiro, Sameer Singh, and Carlos Guestrin. "why should I trust you?": Explaining the predictions of any classifier. In *Proceedings of the 22nd ACM SIGKDD International Conference on Knowledge Discovery and Data Mining*, pp. 1135–1144, 2016.
- Wojciech Samek, Grégoire Montavon, Sebastian Lapuschkin, Christopher J. Anders, and Klaus-Robert Müller. Explaining deep neural networks and beyond: A review of methods and applications. *Proceedings of the IEEE*, 109(3):247–278, 2021. doi: 10.1109/JPROC.2021.3060483.
- Ana Šarčević, Damir Pintar, Mihaela Vranić, and Agneza Krajna. Cybersecurity knowledge extraction using xai. *Applied Sciences*, 12(17):8669, 2022.
- Ramprasaath R Selvaraju, Michael Cogswell, Abhishek Das, Ramakrishna Vedantam, Devi Parikh, and Dhruv Batra. Grad-cam: Visual explanations from deep networks via gradient-based localization. *International Journal of Computer Vision*, 128(2):336–359, 2020.
- Mahdi Soltanolkotabi and Emmanuel J Candes. A geometric analysis of subspace clustering with outliers. *The Annals of Statistics*, 40(4):2195–2238, 2012.
- Mukund Sundararajan, Ankur Taly, and Qiqi Yan. Axiomatic attribution for deep networks. In *International Conference on Machine Learning*, volume 70, pp. 3319–3328. JMLR, 2017.
- Ulrike Von Luxburg. A tutorial on spectral clustering. *Statistics and computing*, 17(4):395–416, 2007.
- Manuel Weber, David Kersting, Lale Umutlu, Michael Schäfers, Christoph Rischpler, Wolfgang P Fendler, Irène Buvat, Ken Herrmann, and Robert Seifert. Just another “clever hans”? neural networks and fdg pet-ct to predict the outcome of patients with breast cancer. *European journal of nuclear medicine and molecular imaging*, 48(10):3141–3150, 2021.
- Ross Wightman. Pytorch image models. <https://github.com/rwightman/pytorch-image-models>, 2019.
- Ross Wightman, Hugo Touvron, and Hervé Jégou. Resnet strikes back: An improved training procedure in timm. *arXiv preprint 2110.00476*, 2021.
- Weibin Wu, Yuxin Su, Xixian Chen, Shenglin Zhao, Irwin King, Michael R. Lyu, and Yu-Wing Tai. Towards global explanations of convolutional neural networks with concept attribution. In *Proceedings of the IEEE Conference on Computer Vision and Pattern Recognition*, pp. 8649–8658, June 2020.



- Chih-Kuan Yeh, Been Kim, Sercan Arik, Chun-Liang Li, Tomas Pfister, and Pradeep Ravikumar. On completeness-aware concept-based explanations in deep neural networks. In *Advances in Neural Information Processing Systems*, volume 33, pp. 20554–20565, 2020.
- Chong You, Chun-Guang Li, Daniel P Robinson, and René Vidal. Oracle based active set algorithm for scalable elastic net subspace clustering. In *Proceedings of the IEEE Conference on Computer Vision and Pattern Recognition*, pp. 3928–3937, 2016a.
- Chong You, Daniel Robinson, and René Vidal. Scalable sparse subspace clustering by orthogonal matching pursuit. In *Proceedings of the IEEE Conference on Computer Vision and Pattern Recognition*, pp. 3918–3927, 2016b.
- Ruihan Zhang, Prashan Madumal, Tim Miller, Krista A Ehinger, and Benjamin IP Rubinstein. Invertible concept-based explanations for cnn models with non-negative concept activation vectors. In *Proceedings of the AAAI Conference on Artificial Intelligence*, volume 35, pp. 11682–11690, 2021.
- Bolei Zhou, Aditya Khosla, Agata Lapedriza, Aude Oliva, and Antonio Torralba. Learning deep features for discriminative localization. In *Proceedings of the IEEE conference on computer vision and pattern recognition*, pp. 2921–2929, 2016.

## A SSC Algorithmic Details

**Concept-determining self-representation** We compute sparse self-representations  $R$  for a random sub-collection of  $n \leq N \cdot H \cdot W$  feature vectors  $\{\phi_{xy}^\alpha\}$  sampled from  $S$ . Here, the term self-representation refers to a coefficient matrix that expresses each sample as a linear combination of all other samples. More specifically, using the notation from (Elhamifar & Vidal, 2013), given the feature vectors  $\Phi = [\phi_1, \dots, \phi_n] \in \mathbb{R}^{F \times n}$ , we identify a sparse coefficient matrix  $R = [r_1, \dots, r_n] \in \mathbb{R}^{n \times n}$  such that

$$\phi_j = \Phi r_j \text{ where } r_{ii} = 0. \quad (8)$$

The particular kind of sparsity constraints that are imposed on Equation (8) and how it is optimized depends on the chosen SSC algorithm. Here, we use elastic net subspace clustering (You et al., 2016a), which is robust against noise and scales well for large sample sizes. In all our experiments, we fix the hyperparameter  $\gamma$ , which balances sparsity vs. robustness, to  $\gamma = 10$ . We confirmed that the results are not sensitive to variation of this parameter over a range of values from 5 to 50. As computation time for SSC is dependent on this parameter, we chose  $\gamma$  such that this is minimized.

We remove outliers based on the  $\ell_1$ -norm as in (Soltanolkotabi & Candes, 2012), where we empirically fix the percentile threshold to 0.75 and re-fit the sparse self-representation for the remaining elements.

Another scalable alternative to the elastic net clustering is orthogonal matching pursuit (OMP)(You et al., 2016b), which is, however, not robust against noise and does not allow for outlier removal via thresholding. Finally, the original sparse subspace clustering method from (Elhamifar & Vidal, 2013) is robust against noise and outliers but does not scale to large datasets. The particular robustness and scalability properties make elastic net subspace clustering (with thresholding) an ideal choice for the first step of our concept discovery method.

**Spectral clustering** In a second step, we perform spectral clustering with the affinity matrix  $W = |R| + |R^T|$ , which encodes the similarity of two feature vectors according to their self-representations. We determine the number of clusters  $n_c$  either via the largest gap in the spectrum of the Laplacian (Von Luxburg, 2007) or use a predetermined value. This step assigns every input feature  $\phi_i$  to a particular cluster  $\mathcal{C}_1, \dots, \mathcal{C}_{n_c}$  or to the set of outliers.

## B Characterizing relation between subspaces by principal angles

In this section, we briefly review the definition of principal angles, which can be used to characterize the relation between two linear subspaces. The principal angles  $\theta_i^{AB}$  (Jordan, 1875) ( $i = 1, \dots, \min(\dim A, \dim B)$ )

between two linear subspaces  $A, B$ , are defined recursively via

$$\cos \theta_i^{AB} = \max_{\mathbf{a} \in A, \mathbf{b} \in B} \frac{\mathbf{a}^T \mathbf{b}}{\|\mathbf{a}\| \|\mathbf{b}\|} =: \frac{\mathbf{a}_i^T \mathbf{b}_i}{\|\mathbf{a}_i\| \|\mathbf{b}_i\|}, \quad (9)$$

where the maximum is taken subject to the orthogonality constraints  $\mathbf{a}^T \mathbf{a}_j = 0$  and  $\mathbf{b}^T \mathbf{b}_j = 0$  for  $j = 1, \dots, i-1$ .

To quantify the similarity between two subspaces  $\mathcal{A}$  and  $\mathcal{B}$ , we use a scaled version of their Grassmann distance Hamm (2008), which is defined as,

$$\Delta^{AB} = 1/\sqrt{\min(\dim A, \dim B)} \sqrt{(\theta_1^{AB})^2 + \dots + (\theta_{\min(\dim A, \dim B)}^{AB})^2}. \quad (10)$$

This allows comparing the similarity of concepts within a given class or across classes regardless of the concept subspaces' dimensionality.

## C Qualitative results

For a qualitative comparison between the concept activation maps and relevance heatmaps between the methods in Section 4.2, we provide results for selected samples in Figures 6 to 8. In Figures 9 to 11 we show the respective concept prototypes for all concept discovery approaches.




Figure 6: Concept heatmaps and activation maps for ResNet50v2 and a randomly chosen sample from the basketball class in ImageNet. The number of concepts is chosen such that the completeness score reaches  $\eta = 0.5$ . Concepts are ordered from left to right according to global concept relevance. Concept heatmaps are titled by the pooled local concept relevance that sums to the prediction logit minus the bias. For ICE, we only show the first six out of 105 and for ACE the first six out of 25 concepts.

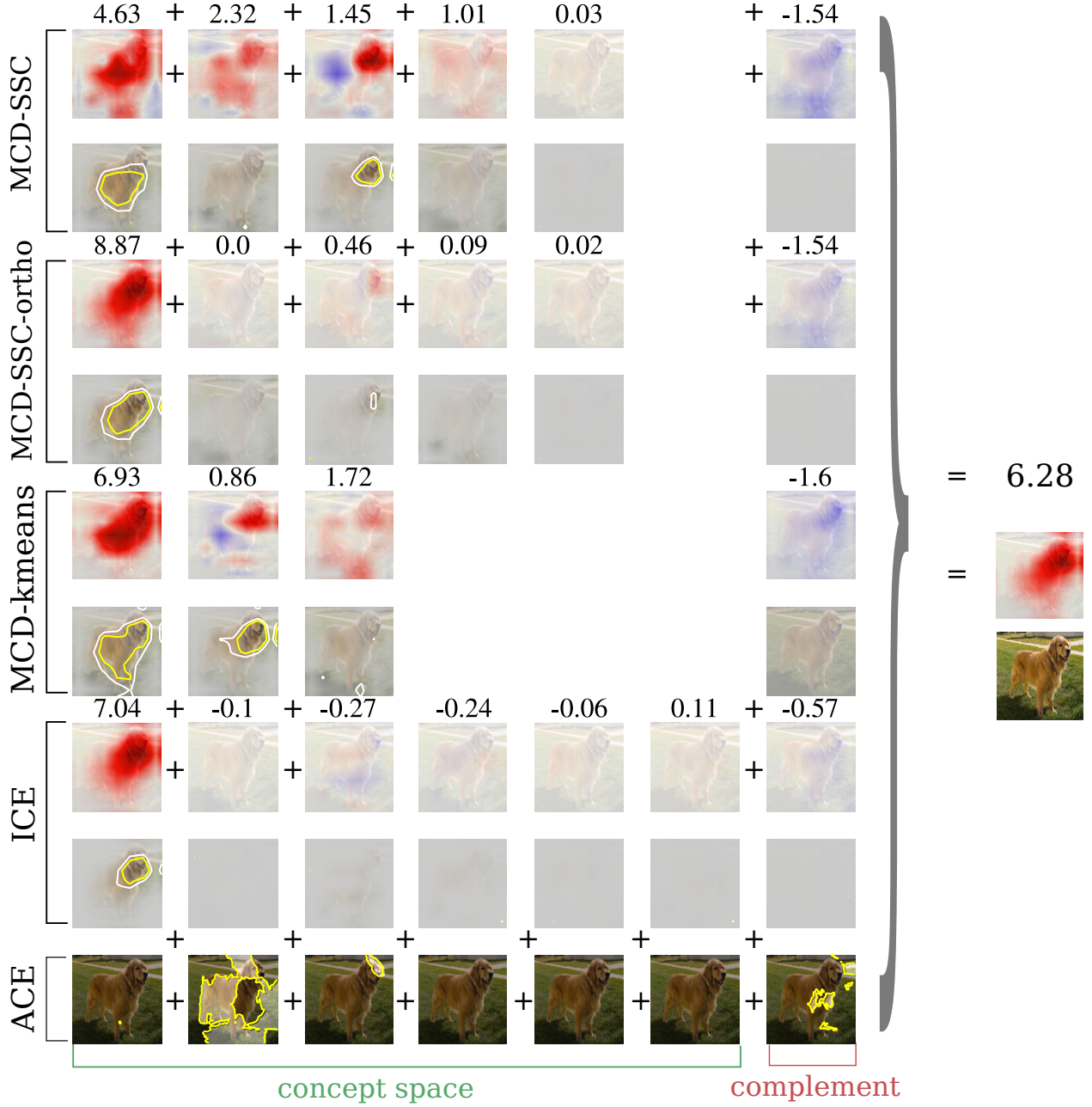


Figure 7: Concept heatmaps and activation maps for ResNet50v2 and a randomly chosen sample from the golden retriever class in ImageNet. The number of concepts is chosen such that the completeness score reaches  $\eta = 0.5$ . Concepts are ordered from left to right according to global concept relevance. Concept heatmaps are titled by the pooled local concept relevance that sums to the prediction logit minus the bias. For ICE, we only show the first six out of 142 and for ACE the first six out of 25 concepts.




Figure 8: Concept heatmaps and activation maps for ResNet50v2 and a randomly chosen sample from the airliner class in ImageNet. The number of concepts is chosen such that the completeness score reaches  $\eta = 0.5$ . Concepts are ordered from left to right according to global concept relevance. Concept heatmaps are titled by the pooled local concept relevance that sums to the prediction logit minus the bias. For ICE, we only show the first seven out of 141 and for ACE the first seven out of 25 concepts.




Figure 9: Concept activation maps for concept prototypes for basketball class of ImageNet. The last row shows prototype for the complement, except for ACE, where no complement exists. For ICE, we only show the first six out of 105 and for ACE the first six out of 25 concepts.






Figure 10: Concept activation maps for concept prototypes for golden retriever class of ImageNet. The last row shows prototype for the complement, except for ACE, where no complement exists. For ICE, we only show the first six out of 142 and for ACE the first six out of 25 concepts.




Figure 11: Concept activation maps for concept prototypes for airliner class of ImageNet. The last row shows prototype for the complement, except for ACE, where no complement exists. For ICE, we only show the first seven out of 141 and for ACE the first seven out of 25 concepts.