

Detecting incidental correlation in multimodal learning via latent variable modeling

Anonymous authors

Paper under double-blind review

Abstract

Multimodal neural networks often fail to utilize all modalities. They subsequently generalize worse than their unimodal counterparts, or make predictions that only depend on a subset of modalities. We refer to this problem as *modality underutilization*. Existing work has addressed this issue by ensuring that there are no systematic biases in dataset creation, or that our neural network architectures and optimization algorithms are capable of learning modality interactions. We demonstrate that even when these favorable conditions are met, modality underutilization can still occur in the small data regime. To explain this phenomenon, we put forth a concept that we call *incidental correlation*. It is a spurious correlation that emerges in small datasets, despite not being a part of the underlying data generating process (DGP). We develop our argument using a DGP under which multimodal neural networks must utilize all modalities, since all paths between the inputs and target are causal. This represents an idealized scenario that often fails to materialize. Instead, due to incidental correlation, small datasets sampled from this DGP have higher likelihood under an alternative DGP with spurious paths between the inputs and target. Multimodal neural networks that use these spurious paths for prediction fail to utilize all modalities. Given its harmful effects, we propose to detect incidental correlation via latent variable modeling. We specify an identifiable variational autoencoder such that the latent posterior encodes the spurious correlations between the inputs and target. This allows us to interpret the Kullback-Leibler divergence between the latent posterior and prior as the severity of incidental correlation. We use an ablation study to show that identifiability is important in our context, since we derive our conclusions from the latent posterior. Using experiments with synthetic data, as well as with VQA v2.0, we demonstrate that incidental correlation emerges in the small data regime, and leads to modality underutilization. Practitioners of multimodal learning can use our method to detect whether incidental correlation is present in their datasets, and determine whether they should collect additional data.

1 Introduction

Multimodal learning refers to jointly modeling data from different modalities, such as images, speech, and text (Ngiam et al., 2011; Baltrusaitis et al., 2019; Liang et al., 2022). While the goal is to learn modality interactions that are useful for downstream tasks, multimodal neural networks often generalize worse than their unimodal counterparts (Jabri et al., 2016; Poliak et al., 2018; Jean & Cho, 2019; Wang et al., 2020a; Wu et al., 2020; 2022), or make predictions that only depend on a subset of modalities (Agrawal et al., 2016; Goyal et al., 2017; Agrawal et al., 2018; Cadène et al., 2019; Hessel & Lee, 2020). Since these are both symptoms of multimodal neural networks failing to utilize all modalities, we treat them as the same problem, and refer to it as *modality underutilization*.

Existing work has addressed this issue by ensuring that there are no systematic biases in dataset creation (Goyal et al., 2017; Poliak et al., 2018; Suhr et al., 2019; Hudson & Manning, 2019), or that our neural network architectures and optimization algorithms are able to learn modality interactions (Hazirbas et al., 2017; Zeng et al., 2019; Song et al., 2020; Valada et al., 2020; Wang et al., 2020a;b; Wu et al., 2022). We demonstrate that even under these favorable conditions, modality underutilization can still occur in the small

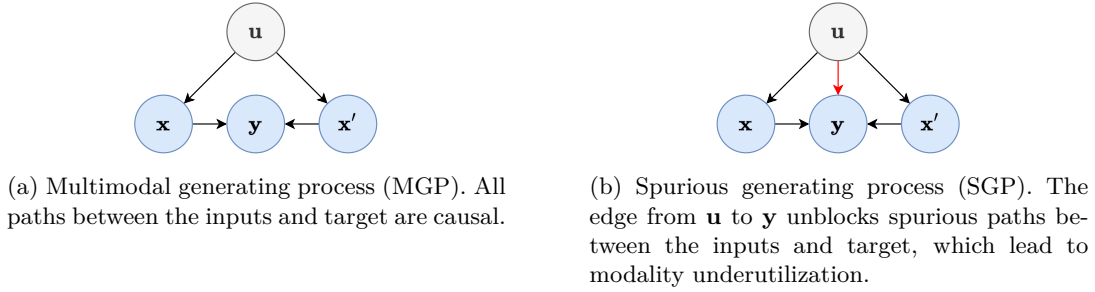


Figure 1

data regime. This has important implications for practitioners of multimodal learning. Even if they carefully design their data collection procedure to be free of biases, and use proven neural network architectures and optimization methods, they are still vulnerable to modality underutilization if they do not collect enough data.

We explain this phenomenon using a concept that we call *incidental correlation*. Incidental correlation is a spurious correlation that emerges in small datasets, despite not being a part of the underlying data generating process (DGP). For example, suppose the ground-truth DGP consists of two independent Bernoulli random variables. If we sample a small dataset from this DGP and compute the correlation between the variables, it is likely to be significantly different from zero. In other words, the dataset has higher likelihood under the alternative DGP than under the ground-truth DGP that it was sampled from.

To connect this idea to modality underutilization, we put forth an idealized DGP under which modality underutilization cannot occur. We then explain how this ideal scenario breaks down in the small data regime. The DGP is a causal graphical model (Pearl, 2009), since we consider the causal relationships between the variables. There is an unobserved variable \mathbf{u} that gives rise to two observable input modalities \mathbf{x} and \mathbf{x}' . These input modalities then cause the target \mathbf{y} . We refer to this DGP as the *multimodal generating process* (MGP), and show its graph in Fig. 1a. Under the MGP, we have

$$p(\mathbf{y} \mid do(\mathbf{x}), do(\mathbf{x}')) = p(\mathbf{y} \mid \mathbf{x}, \mathbf{x}'). \quad (1)$$

In causal language, $p(\mathbf{y} \mid do(\mathbf{x}), do(\mathbf{x}'))$ is identifiable, meaning that it is obtainable by estimating $p(\mathbf{y} \mid \mathbf{x}, \mathbf{x}')$ from observational data. Therefore, if we estimate $p(\mathbf{y} \mid \mathbf{x}, \mathbf{x}')$ and use it to predict the target given the inputs, the prediction is purely based on the causal paths $\mathbf{x} \rightarrow \mathbf{y}$ and $\mathbf{x}' \rightarrow \mathbf{y}$. Such a model successfully utilizes all modalities.

We argue that modality underutilization occurs when this ideal scenario fails to materialize. Suppose we sample a small dataset from the MGP, where \mathbf{u} and \mathbf{y} are conditionally independent given the inputs. Due to incidental correlation, our dataset can have higher likelihood under an alternative DGP with an edge from \mathbf{u} to \mathbf{y} . This additional edge makes which makes \mathbf{u} and \mathbf{y} conditionally dependent given the inputs. We call this alternative DGP the *spurious generating process* (SGP), and show its graph in Fig. 1b. The edge from \mathbf{u} to \mathbf{y} unblocks the spurious paths $\mathbf{x} \leftarrow \mathbf{u} \rightarrow \mathbf{y}$ and $\mathbf{x}' \leftarrow \mathbf{u} \rightarrow \mathbf{y}$, and prevents Eq. 1 from holding. Consequently, if we estimate $p(\mathbf{y} \mid \mathbf{x}, \mathbf{x}')$ and use it to predict the target given the inputs, we can no longer tell whether the predictions are based on the causal paths, or the spurious ones. This ambiguity can lead to modality underutilization. For example, a model can rely solely on the spurious path $\mathbf{x} \leftarrow \mathbf{u} \rightarrow \mathbf{y}$ for prediction, thus failing to utilize the \mathbf{x}' modality.

It is beneficial to detect incidental correlation, given that it leads to modality underutilization. The main challenge in doing so is that it involves the unobserved variable \mathbf{u} . We circumvent this difficulty by using latent variable modeling. We specify an identifiable variational autoencoder (VAE) (Kingma & Welling, 2014) such that the relationship between the latent variable \mathbf{z} and the inputs captures the incidental correlation between \mathbf{u} and the target. This allows us to interpret the Kullback-Leibler (KL) divergence between the latent posterior and prior as the severity of incidental correlation. We elaborate on this procedure in Sec. 4. Since we derive our conclusions from the latent posterior, it is important to prevent learning an arbitrary latent space.

We therefore use a VAE with a mixture prior and a piecewise affine decoder to achieve identifiability (Kivva et al., 2022). In order to assess its importance, we compare these results to those derived using a vanilla VAE (Kingma & Welling, 2014), which is unidentifiable. Our ablation study demonstrates that identifiability is beneficial for drawing correct conclusions.

We conduct experiments to empirically verify our main claim, which is that even if the underlying DGP is free of systematic biases, incidental correlation emerges in the small data regime, and leads to modality underutilization. Our experiments consist of a toy problem with synthetic data and small neural networks, as well as a realistic setting with VQA v2.0 (Goyal et al., 2017) and a state-of-the-art model called FIBER (Dou et al., 2022) with approximately 250 million parameters. In both cases, our experiments consist of two stages.

The first stage shows that even when incidental correlation is absent in the large data regime, it emerges as we reduce the size of our datasets. We do this by training a VAE, and showing that the KL divergence between the latent posterior and prior is approximately zero for large datasets, and increases as the datasets become smaller. This occurs because the latent variable encodes spurious correlations between the inputs and target that are present in small datasets, and lead the latent posterior to diverge from the prior.

The second stage demonstrates that the emergence of incidental correlation leads to modality underutilization. To show this, we train a multimodal neural network and an ensemble of unimodal neural networks, and use their generalization gap as a proxy for modality underutilization. The multimodal neural network generalizes better than the unimodal ensemble in the large data regime, but this difference erodes as the datasets become smaller. We attribute this to spurious paths between the inputs and target that fail to generalize.

Practitioners of multimodal learning can use our method to detect whether incidental correlation is present in their datasets, and determine whether they should collect more data. This is useful in realistic situations, when practitioners encounter modality underutilization in data-constrained settings. While our experiments involve a large dataset, this was for the purpose of experimental control. We showed that even when incidental correlation is absent in the large data regime, it emerges when we reduce the size of our datasets. Data is less abundant in many real-world applications, and this is where our method provides value.

2 Related work

2.1 Modality underutilization

Modality underutilization is a long-standing open problem, and existing work has generally addressed it from two different directions. The first direction is to ensure that there are no systematic bias in dataset creation. This is motivated by the fact that many benchmark datasets intended to require multimodal reasoning could unwittingly be solved with a subset of modalities. Poliak et al. (2018) showed in natural language inference that tasks designed to require the use of a hypothesis and a context could be solved with hypothesis-only baselines. A similar problem occurs in visual question answering (VQA) (Antol et al., 2015). Instead of answering a question about a specific image, VQA models often predict the same answer for a given question across a wide variety of images (Agrawal et al., 2016; Jabri et al., 2016; Agrawal et al., 2018; Cadène et al., 2019). To counter this problem, many multimodal benchmark datasets have been proposed that are carefully constructed to be free of systematic biases (Goyal et al., 2017; Hudson & Manning, 2019). We show that this precaution is not enough, and that incidental correlation can be detected in such datasets in the small data regime.

The second direction is to ensure that our neural network architectures and optimization algorithms are capable of learning modality interactions. In terms of neural network architectures, the majority take into account the idiosyncrasies of the specific modalities and prediction tasks (Hazirbas et al., 2017; Zeng et al., 2019; Song et al., 2020; Valada et al., 2020; Wang et al., 2020b), but generic approaches also exist (Jean & Cho, 2019; Baeviski et al., 2022). Regarding optimization algorithms, Wang et al. (2020a) proposed to mitigate modality underutilization by averaging gradients across modalities, while Wu et al. (2022); Sun et al. (2021) took the approach of balancing the modality-specific learning rates. Meanwhile, Gat et al.

(2020) introduced a regularization term based on functional entropy to balance the contributions of each modality.

2.2 Modeling unobserved confounding

Our work is related to causal inference approaches that address unobserved confounding between multiple treatments and a single outcome (Wang et al., 2017; Frot et al., 2018; Tran & Blei, 2018; Heckerman, 2018; Janzing & Schölkopf, 2018; Wang & Blei, 2019; Ranganath & Perotte, 2018; D’Amour, 2019; Cévid et al., 2020; Puli et al., 2020; Agrawal et al., 2021; Wang & Blei, 2021). These studies leveraged the correlations among the multiple treatments as observable signatures for inferring the shared unobserved confounder. We also draw inspiration from Makino et al. (2022), who adjusted for unobserved confounding in the context of multitask learning, where there is a single input and multiple targets.

2.3 Identifiable latent variable modeling

Informally, a latent variable model is identifiable if the true joint distribution over the observed and latent variables can be learned from data. The precise definition is context-dependent, and we provide ours in the appendix. Identifiability is important in the context of this work, we derive our conclusions from the latent posterior. The theory originated in nonlinear ICA (Hyvärinen & Morioka, 2016; 2017; Hyvärinen et al., 2019), which was extended to VAEs by Khemakhem et al. (2020). These works assumed there is an observed auxiliary variable that the latent prior factorizes over, such as a timestamp or a class label. Since auxiliary variables are not always available, there have been efforts to relax this requirement. Wang et al. (2021) achieved this with Brenier maps and input convex neural networks, and Moran et al. (2022) did so using a sparse model in which each dimension of the observed data depends on a small subset of the latent variables. There also exist approaches based on the principle of independent mechanisms from causality (Gresele et al., 2021; Lachapelle et al., 2022). We adopt the assumptions of Kivva et al. (2022), who achieve identifiability without auxiliary information via a mixture prior and a piecewise affine decoder. This approach is appealing to us because it is consistent with conventional modeling choices that scale to high-dimensional data (Jiang et al., 2017; Falck et al., 2021). It has also been shown to perform well in terms of various empirical measures of identifiability (Willettts & Paige, 2021). The topic of identifiability is also related to disentanglement, which can be thought of as identifiability up to permutation and scaling (Higgins et al., 2017; Locatello et al., 2019; Bengio et al., 2020; Lachapelle et al., 2022). Our work also joins a direction of research that demonstrates the practical utility of identifiability. While this topic has been relatively unexplored (Hyvärinen et al., 2023), Lopez et al. (2023) demonstrated its importance for modeling single-cell genomics data.

3 Incidental correlation

We explain modality underutilization using a concept that we call incidental correlation. We define this as a spurious correlation that emerges in the small data regime, despite not being a part of the underlying DGP. Small datasets that are sampled from the MGP, where \mathbf{u} and \mathbf{y} are conditionally independent given the inputs, can have higher likelihood under the SGP, where this independence does not hold. In the SGP, the correlation between the inputs and targets flow through the causal paths $\mathbf{x} \rightarrow \mathbf{y}$ and $\mathbf{x}' \rightarrow \mathbf{y}$, as well as the spurious paths $\mathbf{x} \leftarrow \mathbf{u} \rightarrow \mathbf{y}$ and $\mathbf{x}' \leftarrow \mathbf{u} \rightarrow \mathbf{y}$. As we discussed in Sec. 1, these spurious paths contribute to modality underutilization.

The severity of this effect depends on the degree to which \mathbf{u} and \mathbf{y} are conditionally dependent given the inputs. In order to explain this, let us define \mathbf{y} in the SGP as

$$\mathbf{y} := f_{\mathbf{y}}(\mathbf{x}, \mathbf{x}', g(\mathbf{u}), \epsilon_{\mathbf{y}}), \quad (2)$$

where $\epsilon_{\mathbf{y}}$ is exogenous noise, and $g(\mathbf{u})$ is a function that determines the amount of information that passes from \mathbf{u} to \mathbf{y} given the inputs. On one extreme, if $g(\mathbf{u})$ is a constant function, \mathbf{u} and \mathbf{y} are conditionally independent given the inputs. This makes the SGP equivalent to the MGP. On the other extreme, if $g(\mathbf{u}) = \mathbf{y}$, \mathbf{u} and \mathbf{y} are perfectly dependent given the inputs. In this case, \mathbf{u} and \mathbf{y} collapse into a single variable, which we refer to as \mathbf{y} . In the corresponding graph shown in Fig. 2a, the edges between the inputs and target are

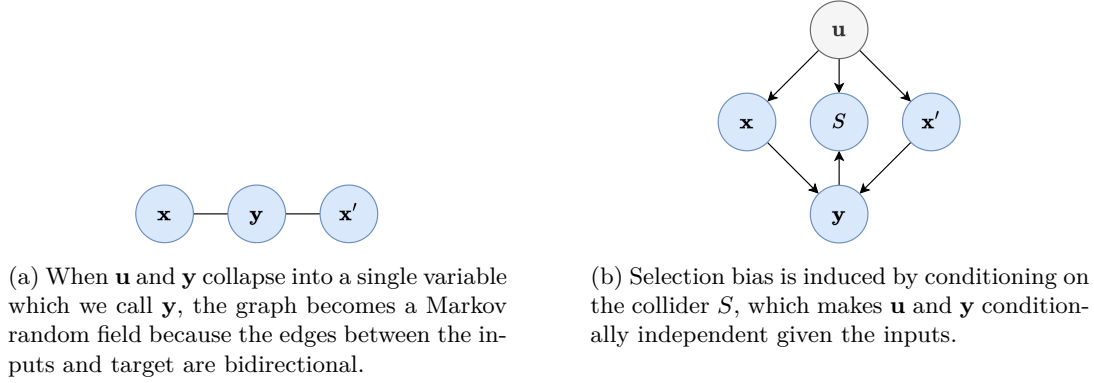


Figure 2

bidirectional, forming a Markov random field. The data distribution is given by

$$p(\mathbf{x}, \mathbf{x}', \mathbf{y}) \propto \exp(\phi_{\mathbf{x}}(\mathbf{x}) + \phi_{\mathbf{x}'}(\mathbf{x}') + \phi_{\mathbf{y}}(\mathbf{y}) + \phi_{\mathbf{x}, \mathbf{y}}(\mathbf{x}, \mathbf{y}) + \phi_{\mathbf{x}', \mathbf{y}}(\mathbf{x}', \mathbf{y})),$$

where the ϕ 's are potential functions. Under this distribution, the prediction for \mathbf{y} is given by

$$\arg \max_{\mathbf{y}} \phi_{\mathbf{y}}(\mathbf{y}) + \phi_{\mathbf{x}, \mathbf{y}}(\mathbf{x}, \mathbf{y}) + \phi_{\mathbf{x}', \mathbf{y}}(\mathbf{x}', \mathbf{y}).$$

If $\phi_{\mathbf{y}}(\mathbf{y})$ is uniform, and thus constant with respect to \mathbf{y} , this corresponds to an ensemble of the two unimodal neural networks $\phi_{\mathbf{x}, \mathbf{y}}(\mathbf{x}, \mathbf{y})$ and $\phi_{\mathbf{x}', \mathbf{y}}(\mathbf{x}', \mathbf{y})$. In other words, multimodal learning is equivalent to unimodal ensembling in this particularly degenerate case of the SGP. In practice, the severity of incidental correlation is likely to fall somewhere between these two extremes.

Incidental correlation is not the only way that \mathbf{u} and \mathbf{y} can become conditionally dependent given the inputs. Another way this can occur is due to selection bias, where there is an additional node $S \in \{0, 1\}$ that represents a selection criteria (Bareinboim & Pearl, 2012). We show the corresponding graph in Fig. 2b. Data is sampled from a DGP, and is included in the dataset when $S = 1$. Since S is a child of \mathbf{u} and \mathbf{y} , this induces a collider bias and makes \mathbf{u} and \mathbf{y} conditionally dependent given the inputs. Selection bias is an example of a systematic bias, so we do not consider it in this work. While systematic biases are indeed problematic, the purpose of our work is to show that even under favorable conditions where there are no systematic biases, modality underutilization can occur in the small data regime due to incidental correlation.

4 Detecting incidental correlation

Suppose we have a multimodal dataset $\mathcal{D} = \{\mathbf{x}^{(n)}, \mathbf{x}'^{(n)}, \mathbf{y}^{(n)}\}_{n=1}^N$, where N is the size of the dataset. It is beneficial to be able to detect whether incidental correlation is present in \mathcal{D} , since if it is, spurious correlations between the inputs and target can lead to modality underutilization. We propose to detect incidental correlation using latent variable modeling.

Our method is based on the following high-level idea, which we elaborate on in the following paragraphs. If there is no incidental correlation in \mathcal{D} , then it has highest likelihood under the MGP, and $\{\mathbf{x}, \mathbf{x}'\}$ is sufficient for predicting the target. In contrast, if incidental correlation is present, \mathcal{D} has higher likelihood under the SGP, and $\{\mathbf{x}, \mathbf{x}'\}$ is no longer sufficient for predicting the target. We therefore introduce a latent variable \mathbf{z} , and predict the target based on $\{\mathbf{x}, \mathbf{x}', \mathbf{z}\}$. \mathbf{z} encodes any additional information that is useful for predicting the target, given the inputs. This additional information corresponds to the spurious correlations between the inputs and target.

To achieve this, we specify a conditional VAE (Kingma & Welling, 2014; Kingma et al., 2014; Sohn et al., 2015) with an encoder $q(\mathbf{z} | \mathbf{x}, \mathbf{x}', \mathbf{y})$ and a decoder $p(\mathbf{y} | \mathbf{x}, \mathbf{x}', \mathbf{z})$, and maximize the lower bound of $\log p(\mathbf{y} |$

\mathbf{x}, \mathbf{x}'), which is

$$\mathbb{E}_{q(\mathbf{z}|\mathbf{x}, \mathbf{x}', \mathbf{z})}[\log p(\mathbf{y} | \mathbf{x}, \mathbf{x}', \mathbf{y})] - D_{KL}(q(\mathbf{z} | \mathbf{x}, \mathbf{x}', \mathbf{y}) \parallel p(\mathbf{z})). \quad (3)$$

This is called the evidence lower-bound (ELBO), and is derived in the appendix. The KL term in the ELBO acts as a regularizer, and discourages putting information in \mathbf{z} unless necessary. This means that if there are no spurious correlations between the inputs and targets, the encoder does not need to do anything, and the KL term is driven to zero. However, if incidental correlation is present in \mathcal{D} , then the spurious correlations between the inputs and target are represented by \mathbf{z} , and the KL term increases. We can therefore interpret the KL divergence between the latent posterior and prior as the severity of incidental correlation. Another way to interpret this is as a conditional independence test. We are using the KL term to determine whether \mathbf{u} and \mathbf{y} are conditionally independent given the inputs.

If the KL divergence between the latent posterior and prior is close to zero, this leads us to conclude that incidental correlation is absent from \mathcal{D} . In order to prevent false negatives, we need to take precautions to avoid a common failure mode of VAEs called posterior collapse. Posterior collapse refers to the latent posterior being independent of the data, and equaling the prior. This has often been attributed to optimization issues specific to VAEs (Dieng et al., 2019; Lucas et al., 2019; Razavi et al., 2019), but was linked to latent variable identifiability by Wang et al. (2021). In the latter work, the authors argued that posterior collapse can be avoided by achieving identifiability. Towards this end, we adopt the assumptions of Kivva et al. (2022), which is that the latent prior is a Gaussian mixture, and that the decoder is piecewise affine. This makes the latent variable identifiable up to affine transformation. The latent prior is given by

$$p(\mathbf{z}) = \sum_{k=1}^K P(C = k) \mathcal{N}(\mathbf{z}; \mu_c, \Sigma_c),$$

where K is the number of components, and C is a categorical variable. The corresponding graph is shown in Fig. 3.

To summarize, we train an identifiable VAE in order to detect incidental correlation, where the latent posterior encodes the spurious correlations between the inputs and target. This allows us to interpret the KL divergence between the latent posterior and prior as the severity of incidental correlation. This value should be zero when datasets have higher likelihood under the MGP relative to the SGP, since the inputs are sufficient for modeling the target. However, this value will be greater than zero if, due to incidental correlation, there is additional spurious information that is predictive of the target.

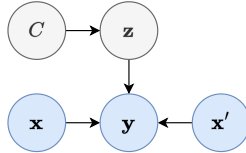


Figure 3: Our VAE has a mixture prior over \mathbf{z} , where C is the mixture component.

5 Experiments

5.1 A toy problem

We begin by verifying our claims with a toy problem with synthetic data. Our toy problem is designed so that in the large data regime, multimodal learning successfully utilizes all modalities. We then reduce the size of the dataset, while keeping everything else the same. This gradually induces incidental correlation, which subsequently leads to modality underutilization.

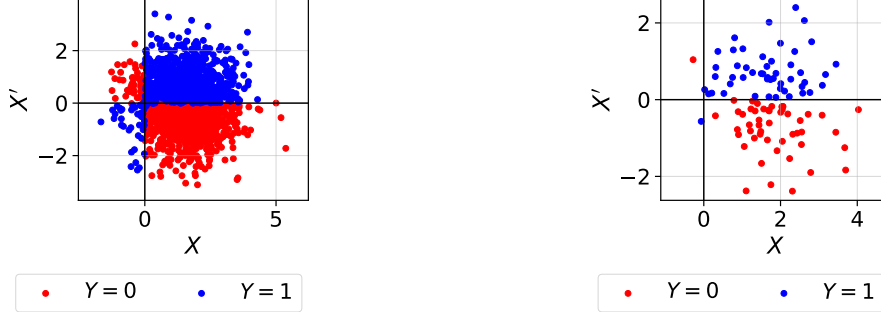
The prediction task is inspired by the exclusive or (XOR) operation. XOR is a logical connective that outputs true if exactly one of two input conditions is true. It is relevant from the perspective of comparing multimodal

and unimodal learning, because knowing only one of the two input conditions bears no information on the output value. The DGP is

$$\begin{aligned}\mathbf{u} &\sim \mathcal{N}(\mathbf{0}, I), \\ \mathbf{x} &\sim \mathcal{N}(\mathbf{u}_J + 1.5 \cdot \mathbf{1}, 0.1^2 I), \\ \mathbf{x}' &\sim \mathcal{N}(\mathbf{u}_{-J}, 0.1^2 I), \\ Y &:= \text{Ber}(\sigma(100\mathbf{x}^\top \mathbf{x}')), \end{aligned}$$

where $\mathbf{u} \in \mathbb{R}^{2D}$, $\mathbf{x}, \mathbf{x}' \in \mathbb{R}^D$, and $Y \in \{0, 1\}$. The mean of \mathbf{x} is a random subset of \mathbf{u} that is offset by $1.5 \cdot \mathbf{1}$. This offset serves an important purpose, which we elaborate on in the next paragraph. The set of indices J are a randomly sampled half of the full set of indices $\{1, \dots, 2D\}$. We denote the remaining half of indices as $-J = \{1, \dots, 2D\} \setminus J$. This DGP is an MGP, since the target is defined without involving \mathbf{u} . Since its definition includes an interaction between all modalities, classifying the target requires using all modalities. However, as we will show, a spurious solution emerges in the small data regime due to the randomness of sampling.

In order to explain this visually, we illustrate the prediction task in Fig. 4 in the simplest setting with scalar inputs, i.e. $D = 1$. As seen in Fig. 4a, in the large data regime, a multimodal neural network can learn to predict $Y = 1$ when the inputs have the same sign, and $Y = 0$ otherwise. In contrast, a unimodal ensemble cannot express this decision rule because it considers each input separately. Therefore, multimodal learning generalizes better than unimodal learning in the large data regime. Fig. 4b shows that the situation changes in the small data regime. Since we offset the mean of X by 1.5, a unimodal neural network can classify Y reasonably well by only looking at X' . Therefore, the predictive advantage of multimodal learning over unimodal learning deteriorates in the small data regime.



(a) In the large data regime, both modalities are required in order to classify the target.

(b) In the small data regime, the target can be classified using a single modality.

Figure 4: Toy problem with scalar inputs.

In the following experiments, we sample several datasets from the DGP that vary only in the number of examples $N \in \{100, 400, 1600, 6400, 25600\}$. We then randomly select 60% as the training set, 20% as the validation set, and the remaining 20% as the test set. We train for a certain number of epochs M that depends on N , and early stop when the validation loss does not improve for $[0.1 \cdot M]$ epochs. A table with the values of M and N is in the appendix. We use a batch size of 128 for all experiments. We show the results for $D = 1$ here, and those for $D = 16$ in the appendix. For each N , we train ten models starting from different randomly-initialized parameters, and report the mean and standard deviation.

5.1.1 Detecting incidental correlation with \mathbf{u} observed

We detect incidental correlation in two ways: using a simple heuristic with \mathbf{u} observed, and with our VAE-based detection method described in Sec. 4, where \mathbf{u} is unobserved. In both cases, we show that incidental correlation emerges in the small data regime. The following heuristic with \mathbf{u} observed serves as a sanity

check, since if we cannot detect incidental correlation with \mathbf{u} observed, we should not be able to detect it when it is unobserved. We define an alternative DGP where Y is redefined as

$$Y := \text{Ber}(\sigma(\tau \mathbf{x}^\top \mathbf{x}' + \alpha^\top \mathbf{u})).$$

This alternative DGP is a SGP, since there is an edge from \mathbf{u} to Y . We then compute

$$\arg \max_{\alpha} \sum_{n=1}^N \log P(y^{(n)} | \mathbf{x}^{(n)}, \mathbf{x}'^{(n)}, \alpha^\top \mathbf{u}^{(n)})$$

on the training set, and report the value of $\|\alpha\|$ corresponding to the maximum log-likelihood on the validation set. The only trainable parameter is $\alpha \in \mathbb{R}^{2D}$, which we optimize using the Adam optimizer (Kingma & Ba, 2015) with a learning rate of 10^{-3} .

Since \mathcal{D} was sampled from an MGP, where \mathbf{u} and Y are conditionally independent given the inputs, $\alpha^\top \mathbf{u}$ should play no part in maximizing the likelihood. Therefore, we can interpret $\|\alpha\|$ as the degree of incidental correlation. The results are shown in Fig. 5a. As expected, $\|\alpha\|$ is centered near zero in the large data regime, and increases as the dataset becomes smaller. This confirms that incidental correlation emerges in the small data regime.

5.1.2 Detecting incidental correlation with \mathbf{u} unobserved

Given the success of our sanity check with \mathbf{u} observed, we move on to detecting incidental correlation with our VAE-based method, where \mathbf{u} is unobserved. Our VAE consists of an encoder and a decoder, which are both implemented using MLPs with two hidden layers with 128 neurons each, and ReLU nonlinearities. This choice of activation function in the decoder satisfies an assumption for achieving identifiability (Kivva et al., 2022). We additionally train a vanilla VAE (Kingma & Welling, 2014) using the same hyperparameters, and refer to it as the unidentifiable VAE. This ablation study allows us to check whether identifiability helps us draw correct conclusions based on the latent posterior.

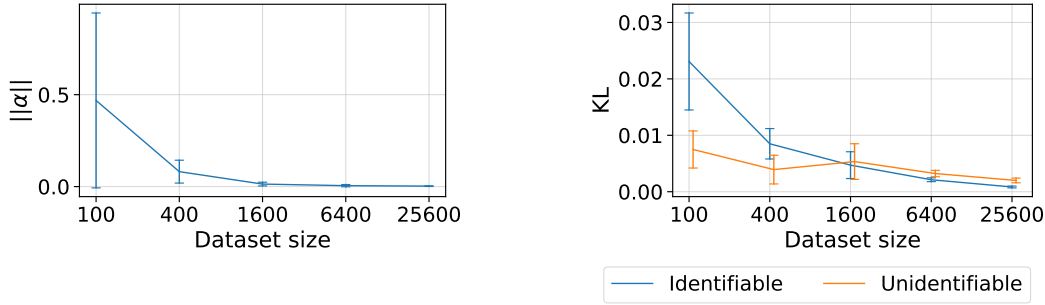
The two VAEs have the same encoder and decoder, but differ in their prior over the latent variable $\mathbf{z} \in \mathbb{R}^{16}$. For the encoder, two MLPs each take as input the concatenation of $\{\mathbf{x}, \mathbf{x}', \mathbf{y}\}$ and return the mean and covariance parameters of the multivariate Gaussian distribution $q(\mathbf{z} | \mathbf{x}, \mathbf{x}', \mathbf{y})$. For the decoder, an MLP takes as input the concatenation of $\{\mathbf{x}, \mathbf{x}', \mathbf{z}\}$ and outputs the values of the categorical distribution $p(\mathbf{y} | \mathbf{x}, \mathbf{x}', \mathbf{z})$. As for the prior, in our identifiable VAE, we use a Gaussian mixture prior to satisfy an assumption from Kivva et al. (2022). There are 16 mixture components, where each component is Gaussian initialized with zero mean and unit covariance. The prior in our unidentifiable VAE is Gaussian with zero mean and unit covariance. The parameters of the prior are updated during training for the identifiable VAE, but not for the unidentifiable VAE. Both VAEs are trained with the Adam optimizer (Kingma & Ba, 2015) with a learning rate of 10^{-4} .

Our results in Fig. 5b show that for the identifiable VAE, the KL divergence between the latent posterior and prior is centered near zero in the large data regime, but increases as the dataset becomes smaller. This means that incidental correlation emerges in the small data regime, as we expected. This relationship does not hold for the unidentifiable VAE, which confirms the importance of achieving identifiability.

5.1.3 Comparing multimodal and unimodal learning

Having detected incidental correlation, we move on to comparing multimodal and unimodal learning in its presence. Our multimodal neural network is implemented using an MLP which takes as input the concatenation of $\{\mathbf{x}, \mathbf{x}'\}$, and outputs the values of the Bernoulli distribution $p(\mathbf{y} | \mathbf{x}, \mathbf{x}')$. The ensemble of unimodal neural networks consists of two MLPs. The MLPs separately take as input \mathbf{x} and \mathbf{x}' , and output the values of $p(\mathbf{y} | \mathbf{x})$ and $p(\mathbf{y} | \mathbf{x}')$. These unimodal predictions are averaged to form the ensemble prediction. All of these MLPs have two hidden layers with 128 neurons each, and ReLU nonlinearities. They are trained with the Adam optimizer (Kingma & Ba, 2015) with a learning rate of 10^{-3} .

We interpret the difference in log-probability of the target given the inputs between the multimodal neural network and the unimodal ensemble as a proxy for modality underutilization. We refer to this difference



(a) With \mathbf{u} observed, the norm of the optimal α increases as we reduce the size of the dataset.

(b) With \mathbf{u} unobserved, the KL divergence between the latent posterior and prior increases as we reduce the size of the dataset. This pattern is more discernible with the identifiable VAE.

Figure 5: Detecting incidental correlation on the toy problem with $D = 1$. Reducing the size of the dataset makes incidental correlation emerge, both when \mathbf{u} is observed and unobserved.

as the generalization gap, and use it as the vertical axis in our results in Fig. 6. Our results show that the multimodal neural network generalizes better than the unimodal ensemble in the large data regime, but this difference erodes when datasets become smaller. This serves as strong evidence that incidental correlation contributes to modality underutilization.

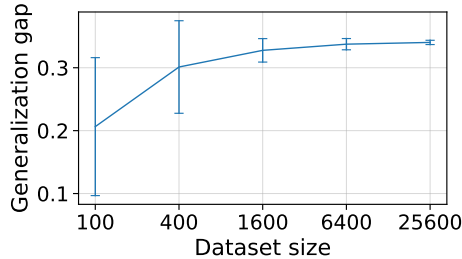


Figure 6: Comparing multimodal and unimodal learning on the toy problem with $D = 1$. Multimodal learning generalizes better than unimodal learning in the large data regime, but the difference narrows as we reduce the size of the dataset.

5.2 VQA v2.0

Having verified our claims on the toy problem, we move on to a more realistic setting with a standard VQA benchmark dataset and a state-of-the-art neural network architecture. Once again, our experiments consist of two stages, where we first detect the presence of incidental correlation, and then compare the generalization gap between multimodal and unimodal learning.

We use the VQA v2.0 dataset (Goyal et al., 2017), which is a revised version of the VQA v1.0 dataset (Antol et al., 2015) that is constructed to be free of systematic biases. Models trained on VQA v1.0 were frequently observed to ignore the image when answering a question. This is thought to occur because the dataset exhibits strong correlations between the questions and answers. To remedy this, the authors of VQA v2.0 ensured that each question in the dataset is associated with a pair of similar images that result in two different answers.

The dataset consists of images and questions as the inputs, and answers as the target. Each target is a vector representing the 3.129 most common answers in the training and validation sets. Each element of this vector represents an answer, and the values are in $[0, 1]$ to reflect the labelers’ uncertainty. The log-probability of the target is the sum of log-probabilities of the individual answers. This reflects standard practice when working with this dataset. We construct several versions of the dataset that vary only in their number of examples. To do so, we first merge the training and validation set to use as the full set of examples. The creators of the dataset indexed these examples in terms of unique images, where each image is associated with a variable-sized set of questions and answers. To sample a dataset, we randomly sample $N \in \{500, 2000, 8000, 32000, 128000\}$ unique images from the full set, and split them into training, validation, and test sets, using a 60%, 20%, and 20% split. Thus, the dataset sampling procedure is consistent across all choices of N . Similarly to the toy problem, in the following experiments we train for a certain number of epochs M for a given N , whose value are provided in the appendix. In all cases, we early stop when the validation loss stops improving for 20 epochs. We use a batch size of 512 for all experiments. For each N , we train five models from different random initializations, and report the mean and standard deviation.

Instead of processing the raw image and text inputs, we instead use the embeddings produced by a state-of-the-art neural network called FIBER (Dou et al., 2022) that was pretrained on a diverse set of datasets and tasks. We use a version of the model that was released by the authors that uses a Swin Transformer as the image backbone (Liu et al., 2021), and RoBERTa as the text backbone (Liu et al., 2019). The image and text embeddings are both in \mathbb{R}^{768} , and we denote them as \mathbf{x} and \mathbf{x}' . During training, we freeze the weights of the image and text backbones that produce the embeddings.

5.2.1 Detecting incidental correlation

In order to detect incidental correlation, we train identifiable and unidentifiable VAEs, and report the KL divergence between the latent posterior and prior on the test set, using the weights that minimize the validation loss. The VAEs have encoders and decoders that are both implemented using MLPs with two hidden layers with 512 neurons each, and ReLU nonlinearities. For both VAEs, the latent variable \mathbf{z} is in \mathbb{R}^{512} . The identifiable VAE has a mixture prior with 128 components, where each component is Gaussian with mean zero and unit covariance. The prior for the unidentifiable VAE is Gaussian with mean zero and unit covariance. The parameters of the prior are updated during training for the identifiable VAE, but not for the unidentifiable VAE. Both VAEs are optimized with the Adam optimizer (Kingma & Ba, 2015) with a learning rate of 10^{-4} .

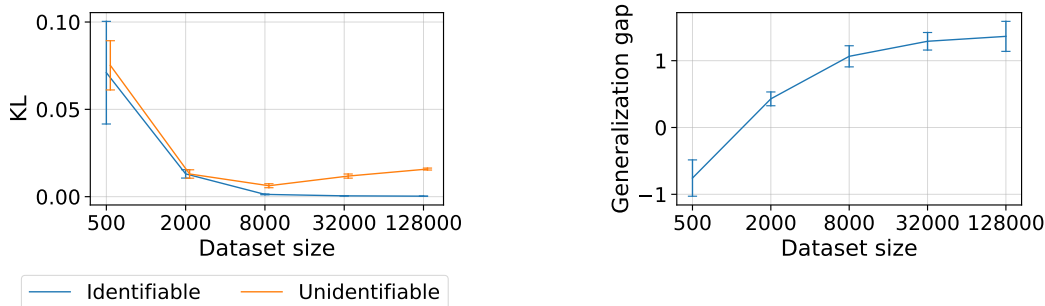
In Fig. 7a, we show our results for detecting incidental correlation in VQA v2.0. The conclusions are similar to what we saw for the toy problem. With the identifiable VAE, the KL divergence between the latent posterior and prior is close to zero in the large data regime. This implies that the dataset is consistent with the MGP, where there are no spurious paths between the inputs and targets. However, the KL term increases as we reduce the size of the dataset. This is because small datasets have higher likelihood under the SGP, where there are spurious paths between the inputs and target. These spurious correlations are encoded into the latent posterior, making it diverge from the prior. When the VAE is unidentifiable, the KL term does not monotonically decrease as we make the dataset larger. This makes it more difficult to draw correct conclusions regarding incidental correlation, and highlights the importance of identifiability.

5.2.2 Comparing multimodal and unimodal learning

We now compare how a multimodal neural network generalizes relative to a unimodal ensemble. This generalization gap is a proxy for modality underutilization. The multimodal neural network is implemented as an MLP that takes in the concatenation of $\{\mathbf{x}, \mathbf{x}'\}$ and outputs $\log p(\mathbf{y} \mid \mathbf{x}, \mathbf{x}')$. The unimodal ensemble consists of two MLPs that separately take in \mathbf{x} and \mathbf{x}' , and output $p(\mathbf{y} \mid \mathbf{x})$ and $p(\mathbf{y} \mid \mathbf{x}')$. The ensemble output is the log of the average of the unimodal outputs. All three MLPs have two hidden layers with 512 units each, and ReLU nonlinearities. All neural networks are trained with the Adam optimizer (Kingma & Ba, 2015) with a learning rate of 10^{-4} .

Our results in Fig. 7b show that the multimodal neural network generalizes better than the unimodal ensemble in the large data regime. This represents the ideal setting where multimodal learning works as intended.

However, as datasets become smaller, multimodal learning no longer generalizes better than the unimodal ensemble. This is because incidental correlation makes the inputs and target spuriously correlated, and the multimodal neural network learns to predict the target using these spurious paths.



(a) Incidental correlation emerges in the small data regime, and this pattern is more discernible with the identifiable VAE.

(b) The generalization gap between multimodal and unimodal learning narrows in the small data regime.

Figure 7: Results on VQA v2.0 for (a) detecting incidental correlation, and (b) comparing multimodal and unimodal learning.

6 Conclusion

We have demonstrated using both synthetic and real data that incidental correlation emerges in the small data regime, and leads to modality underutilization. The most important takeaway is that when pursuing multimodal learning, it is not enough to just worry about systematic dataset biases, or neural network architectures and optimization algorithms. Our results show that even in an ideal setting where these concerns are met, and multimodal neural networks should successfully utilize all modalities, they fail to do so in the small data regime. In addition to the existing concerns, we must also acquire a sufficient amount of data in order for multimodal learning to be successful. When data is scarce, it may be futile to try to improve multimodal learning without resolving the issue of incidental correlation. Our proposed method enables practitioners to check whether incidental correlation is present in their datasets, and determine whether they need to collect more data.

So far, we have reported the issue of incidental correlation, and shown that it is problematic for multimodal learning. However, we have not yet proposed a way to mitigate it. We believe this is a promising direction for future work, since this can improve the efficacy of multimodal learning in data-scarce settings.

References

- Aishwarya Agrawal, Dhruv Batra, and Devi Parikh. Analyzing the behavior of visual question answering models. In *EMNLP*, 2016.
- Aishwarya Agrawal, Dhruv Batra, Devi Parikh, and Aniruddha Kembhavi. Don’t just assume; look and answer: Overcoming priors for visual question answering. In *CVPR*, 2018.
- Raj Agrawal, Chandler Squires, Neha Prasad, and Caroline Uhler. The decamfounder: Non-linear causal discovery in the presence of hidden variables. *arXiv*, 2021.
- Stanislaw Antol, Aishwarya Agrawal, Jiasen Lu, Margaret Mitchell, Dhruv Batra, C. Lawrence Zitnick, and Devi Parikh. VQA: visual question answering. In *ICCV*, 2015.
- Alexei Baevski, Wei-Ning Hsu, Qiantong Xu, Arun Babu, Jiatao Gu, and Michael Auli. data2vec: A general framework for self-supervised learning in speech, vision and language. In *ICML*, 2022.

- Tadas Baltrusaitis, Chaitanya Ahuja, and Louis-Philippe Morency. Multimodal machine learning: A survey and taxonomy. *IEEE Trans. Pattern Anal. Mach. Intell.*, 2019.
- Elias Bareinboim and Judea Pearl. Controlling selection bias in causal inference. In *AISTATS*, 2012.
- Yoshua Bengio, Tristan Deleu, Nasim Rahaman, Nan Rosemary Ke, Sébastien Lachapelle, Olexa Bilaniuk, Anirudh Goyal, and Christopher J. Pal. A meta-transfer objective for learning to disentangle causal mechanisms. In *ICLR*, 2020.
- Rémi Cadène, Corentin Dancette, Hédi Ben-Younes, Matthieu Cord, and Devi Parikh. Rubi: Reducing unimodal biases in visual question answering. In *NeurIPS*, 2019.
- Domagoj Čevič, Peter Bühlmann, and Nicolai Meinshausen. Spectral deconfounding via perturbed sparse linear models. *The Journal of Machine Learning Research*, 2020.
- Alexander D’Amour. On multi-cause approaches to causal inference with unobserved confounding: Two cautionary failure cases and A promising alternative. In *AISTATS*, 2019.
- Adji B Dieng, Yoon Kim, Alexander M Rush, and David M Blei. Avoiding latent variable collapse with generative skip models. In *The 22nd International Conference on Artificial Intelligence and Statistics*, 2019.
- Zi-Yi Dou, Aishwarya Kamath, Zhe Gan, Pengchuan Zhang, Jianfeng Wang, Linjie Li, Zicheng Liu, Ce Liu, Yann LeCun, Nanyun Peng, Jianfeng Gao, and Lijuan Wang. Coarse-to-fine vision-language pre-training with fusion in the backbone. In *NeurIPS*, 2022.
- Fabian Falck, Haoting Zhang, Matthew Willetts, George Nicholson, Christopher Yau, and Chris C. Holmes. Multi-facet clustering variational autoencoders. In *NeurIPS*, 2021.
- Benjamin Frot, Preetam Nandy, and Marloes H Maathuis. Learning directed acyclic graphs with hidden variables via latent gaussian graphical model selection. *arXiv*, 2018.
- Itai Gat, Idan Schwartz, Alexander G. Schwin, and Tamir Hazan. Removing bias in multi-modal classifiers: Regularization by maximizing functional entropies. In *NeurIPS*, 2020.
- Yash Goyal, Tejas Khot, Douglas Summers-Stay, Dhruv Batra, and Devi Parikh. Making the V in VQA matter: Elevating the role of image understanding in visual question answering. In *CVPR*, 2017.
- Luigi Gresele, Julius von Kügelgen, Vincent Stimper, Bernhard Schölkopf, and Michel Besserve. Independent mechanism analysis, a new concept? In *NeurIPS*, 2021.
- Caner Hazirbas, Lingni Ma, Csaba Domokos, and Daniel Cremers. Fusetnet: Incorporating depth into semantic segmentation via fusion-based cnn architecture. In *ACCV*, 2017.
- David Heckerman. Accounting for hidden common causes when inferring cause and effect from observational data. *arXiv*, 2018.
- Jack Hessel and Lillian Lee. Does my multimodal model learn cross-modal interactions? it’s harder to tell than you might think! In *EMNLP*, 2020.
- Irina Higgins, Loïc Matthey, Arka Pal, Christopher P. Burgess, Xavier Glorot, Matthew M. Botvinick, Shakir Mohamed, and Alexander Lerchner. beta-vae: Learning basic visual concepts with a constrained variational framework. In *ICLR*, 2017.
- Drew A. Hudson and Christopher D. Manning. GQA: A new dataset for real-world visual reasoning and compositional question answering. In *CVPR*, 2019.
- Aapo Hyvärinen and Hiroshi Morioka. Unsupervised feature extraction by time-contrastive learning and nonlinear ICA. In *NIPS*, 2016.

- Aapo Hyvärinen and Hiroshi Morioka. Nonlinear ICA of temporally dependent stationary sources. In *AISTATS*, 2017.
- Aapo Hyvärinen, Hiroaki Sasaki, and Richard E. Turner. Nonlinear ICA using auxiliary variables and generalized contrastive learning. In *AISTATS*, 2019.
- Aapo Hyvärinen, Ilyes Khemakhem, and Ricardo Pio Monti. Identifiability of latent-variable and structural-equation models: from linear to nonlinear. *arXiv*, 2023.
- Allan Jabri, Armand Joulin, and Laurens van der Maaten. Revisiting visual question answering baselines. In *ECCV*, 2016.
- Dominik Janzing and Bernhard Schölkopf. Detecting confounding in multivariate linear models via spectral analysis. *Journal of Causal Inference*, 2018.
- Sébastien Jean and Kyunghyun Cho. Context-aware learning for neural machine translation. *arXiv*, 2019.
- Zhuxi Jiang, Yin Zheng, Huachun Tan, Bangsheng Tang, and Hanning Zhou. Variational deep embedding: An unsupervised and generative approach to clustering. In *IJCAI*, 2017.
- Ilyes Khemakhem, Diederik P. Kingma, Ricardo Pio Monti, and Aapo Hyvärinen. Variational autoencoders and nonlinear ICA: A unifying framework. In *AISTATS*, 2020.
- Diederik P. Kingma and Jimmy Ba. Adam: A method for stochastic optimization. In *ICLR*, 2015.
- Diederik P Kingma and Max Welling. Auto-encoding variational bayes. In *ICLR*, 2014.
- Diederik P. Kingma, Shakir Mohamed, Danilo Jimenez Rezende, and Max Welling. Semi-supervised learning with deep generative models. In *NIPS*, 2014.
- Bohdan Kivva, Goutham Rajendran, Pradeep Ravikumar, and Bryon Aragam. Identifiability of deep generative models under mixture priors without auxiliary information. In *NeurIPS*, 2022.
- Sébastien Lachapelle, Pau Rodríguez, Yash Sharma, Katie Everett, Rémi Le Priol, Alexandre Lacoste, and Simon Lacoste-Julien. Disentanglement via mechanism sparsity regularization: A new principle for nonlinear ICA. In *CLeaR*, 2022.
- Paul Pu Liang, Amir Zadeh, and Louis-Philippe Morency. Foundations and recent trends in multimodal machine learning: Principles, challenges, and open questions. *arXiv*, 2022.
- Yinhan Liu, Myle Ott, Naman Goyal, Jingfei Du, Mandar Joshi, Danqi Chen, Omer Levy, Mike Lewis, Luke Zettlemoyer, and Veselin Stoyanov. Roberta: A robustly optimized BERT pretraining approach. *arXiv*, 2019.
- Ze Liu, Yutong Lin, Yue Cao, Han Hu, Yixuan Wei, Zheng Zhang, Stephen Lin, and Baining Guo. Swin transformer: Hierarchical vision transformer using shifted windows. In *ICCV*, 2021.
- Francesco Locatello, Stefan Bauer, Mario Lucic, Gunnar Rätsch, Sylvain Gelly, Bernhard Schölkopf, and Olivier Bachem. Challenging common assumptions in the unsupervised learning of disentangled representations. In *ICML*, 2019.
- Romain Lopez, Natasa Tagasovska, Stephen Ra, Kyunghyun Cho, Jonathan K. Pritchard, and Aviv Regev. Learning causal representations of single cells via sparse mechanism shift modeling. In *CLeaR*, 2023.
- James Lucas, George Tucker, Roger B Grosse, and Mohammad Norouzi. Don’t blame the elbo! a linear vae perspective on posterior collapse. In *NeurIPS*, 2019.
- Taro Makino, Krzysztof J. Geras, and Kyunghyun Cho. Generative multitask learning mitigates target-causing confounding. In *NeurIPS*, 2022.
- Gemma E Moran, Dhanya Sridhar, Yixin Wang, and David M Blei. Identifiable deep generative models via sparse decoding. In *TMLR*, 2022.

- Jiquan Ngiam, Aditya Khosla, Mingyu Kim, Juhan Nam, Honglak Lee, and Andrew Y. Ng. Multimodal deep learning. In *ICML*, 2011.
- Judea Pearl. *Causality*. Cambridge university press, 2009.
- Adam Poliak, Jason Naradowsky, Aparajita Haldar, Rachel Rudinger, and Benjamin Van Durme. Hypothesis only baselines in natural language inference. In *NAACL-HLT*, 2018.
- Aahlad Manas Puli, Adler J. Perotte, and Rajesh Ranganath. Causal estimation with functional confounders. In *NeurIPS*, 2020.
- Rajesh Ranganath and Adler J. Perotte. Multiple causal inference with latent confounding. *arXiv*, 2018.
- Ali Razavi, Aäron van den Oord, Ben Poole, and Oriol Vinyals. Preventing posterior collapse with delta-vaes. In *ICLR*, 2019.
- Kihyuk Sohn, Honglak Lee, and Xinchun Yan. Learning structured output representation using deep conditional generative models. In *NIPS*, 2015.
- Sijie Song, Jiaying Liu, Yanghao Li, and Zongming Guo. Modality compensation network: Cross-modal adaptation for action recognition. *IEEE Trans. Image Process.*, 2020.
- Alane Suhr, Stephanie Zhou, Ally Zhang, Iris Zhang, Huajun Bai, and Yoav Artzi. A corpus for reasoning about natural language grounded in photographs. In *ACL*, 2019.
- Ya Sun, Sijie Mai, and Haifeng Hu. Learning to balance the learning rates between various modalities via adaptive tracking factor. *IEEE Signal Process. Lett.*, 2021.
- Dustin Tran and David M. Blei. Implicit causal models for genome-wide association studies. In *ICLR*, 2018.
- Abhinav Valada, Rohit Mohan, and Wolfram Burgard. Self-supervised model adaptation for multimodal semantic segmentation. *Int. J. Comput. Vis.*, 2020.
- Jingshu Wang, Qingyuan Zhao, Trevor Hastie, and Art B Owen. Confounder adjustment in multiple hypothesis testing. *Annals of statistics*, 2017.
- Weiyao Wang, Du Tran, and Matt Feiszli. What makes training multi-modal classification networks hard? In *CVPR*, 2020a.
- Yikai Wang, Wenbing Huang, Fuchun Sun, Tingyang Xu, Yu Rong, and Junzhou Huang. Deep multimodal fusion by channel exchanging. In *NeurIPS*, 2020b.
- Yixin Wang and David M Blei. The blessings of multiple causes. *Journal of the American Statistical Association*, 2019.
- Yixin Wang and David M. Blei. A proxy variable view of shared confounding. In *ICML*, 2021.
- Yixin Wang, David M. Blei, and John P. Cunningham. Posterior collapse and latent variable non-identifiability. In *NeurIPS*, 2021.
- Matthew Willetts and Brooks Paige. I don’t need u: Identifiable non-linear ica without side information. *arXiv*, 2021.
- Nan Wu, Stanislaw Jastrzebski, Jungkyu Park, Linda Moy, Kyunghyun Cho, and Krzysztof J. Geras. Improving the ability of deep neural networks to use information from multiple views in breast cancer screening. In *MIDL*, 2020.
- Nan Wu, Stanislaw Jastrzebski, Kyunghyun Cho, and Krzysztof J. Geras. Characterizing and overcoming the greedy nature of learning in multi-modal deep neural networks. In *ICML*, 2022.
- Jin Zeng, Yanfeng Tong, Yunmu Huang, Qiong Yan, Wenxiu Sun, Jing Chen, and Yongtian Wang. Deep surface normal estimation with hierarchical RGB-D fusion. In *CVPR*, 2019.

A Appendix

A.1 Definitions

We adopt the following definition of identifiability from Kivva et al. (2022). Let $f_{\#}P$ denote the pushforward measure of P by f . Let \mathcal{P} be a family of probability distributions on \mathbb{R}^m and \mathcal{F} be a family of functions $f : \mathbb{R}^m \rightarrow \mathbb{R}^n$.

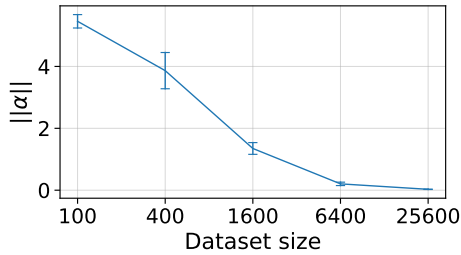
1. For $(P, f) \in \mathcal{P} \times \mathcal{F}$ we say that the prior P is *identifiable (from $f_{\#}P$) up to an affine transformation* if for any $(P', f') \in \mathcal{P} \times \mathcal{F}$ such that $f_{\#}P \equiv f'_{\#}P'$ there exists an invertible affine map $h : \mathbb{R}^m \rightarrow \mathbb{R}^m$ such that $P' = h_{\#}P$ (i.e., P' is the pushforward measure of P by h).
2. For $(P, f) \in \mathcal{P} \times \mathcal{F}$ we say that the pair (P, f) is *identifiable (from $f_{\#}P$) up to an affine transformation* if for any $(P', f') \in \mathcal{P} \times \mathcal{F}$ such that $f_{\#}P \equiv f'_{\#}P'$ there exists an invertible affine map $h : \mathbb{R}^m \rightarrow \mathbb{R}^m$ such that $f' = f \circ h^{-1}$ and $P' = h_{\#}P$.

A.2 Derivations

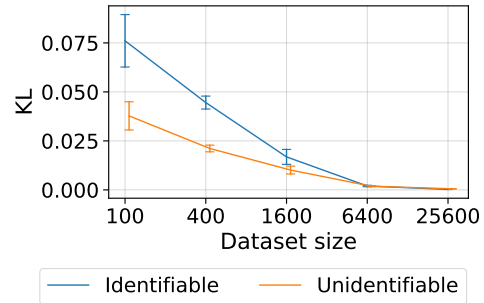
The ELBO is

$$\begin{aligned}
 \log p(\mathbf{y} \mid \mathbf{x}, \mathbf{x}') &= \log \int_{\mathbf{z}} p(\mathbf{y}, \mathbf{z} \mid \mathbf{x}, \mathbf{x}') d\mathbf{z} \\
 &= \log E_{q(\mathbf{z} \mid \mathbf{x}, \mathbf{x}', \mathbf{y})} \left[\frac{p(\mathbf{y}, \mathbf{z} \mid \mathbf{x}, \mathbf{x}')}{q(\mathbf{z} \mid \mathbf{x}, \mathbf{x}', \mathbf{y})} \right] \\
 &\geq E_{q(\mathbf{z} \mid \mathbf{x}, \mathbf{x}', \mathbf{y})} \left[\log \frac{p(\mathbf{y} \mid \mathbf{x}, \mathbf{x}', \mathbf{z}) p(\mathbf{z} \mid \mathbf{x}, \mathbf{x}')}{q(\mathbf{z} \mid \mathbf{x}, \mathbf{x}', \mathbf{y})} \right] \\
 &= E_{q(\mathbf{z} \mid \mathbf{x}, \mathbf{x}', \mathbf{y})} [\log p(\mathbf{y} \mid \mathbf{x}, \mathbf{x}', \mathbf{z})] - D_{KL}(q(\mathbf{z} \mid \mathbf{x}, \mathbf{x}', \mathbf{y}) \parallel p(\mathbf{z})).
 \end{aligned}$$

A.3 Additional results



(a) With \mathbf{u} observed, the norm of the optimal α increases as we reduce the size of the dataset.



(b) With \mathbf{u} unobserved, the KL divergence between the latent posterior and prior increases as we reduce the size of the dataset.

Figure 8: Detecting incidental correlation on the toy problem with $D = 16$. Reducing the size of the dataset makes incidental correlation emerge, both when \mathbf{u} is observed and unobserved.

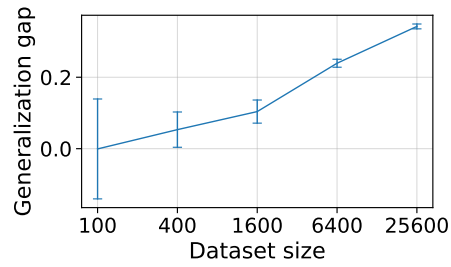


Figure 9: Comparing multimodal and unimodal learning on the toy problem with $D = 16$. Multimodal learning generalizes better than unimodal learning in the large data regime, but this difference narrows as we reduce the size of the dataset.

A.4 Implementation details

In our experiments, we trained for a certain number of epochs M that depends on the size of the dataset N . Here are the values of M and N for the toy problem, as well as with VQA v2.0.

Table 1: Toy problem

N	M
100	1,000
400	1,000
1,600	500
6,400	200
25,600	100

Table 2: VQA v2.0

N	M
500	1,000
2,000	1,000
8,000	500
32,000	200
128,000	100