Stylized Dialogue Generation with Multi-Pass Dual Learning

Jinpeng Li¹, Yingce Xia², Rui Yan^{3,5}*, Hongda Sun³, Dongyan Zhao^{1,4}*, Tie-Yan Liu²

¹Wangxuan Institute of Computer Technology, Peking University, Beijing, China ²Microsoft Research Asia, Beijing, China

³Gaoling School of Artificial Intelligence, Renmin University of China, Beijing, China

⁴Institute for Artificial Intelligence, Peking University, Beijing, China

⁵Beijing Academy of Artificial Intelligence, Beijing, China

lijinpeng@stu.pku.edu.cn, {yingce.xia, tyliu}@microsoft.com,

{ruiyan, sunhongda98}@ruc.edu.cn, zhaody@pku.edu.cn

Abstract

Stylized dialogue generation, which aims to generate a given-style response for an input context, plays a vital role in intelligent dialogue systems. Considering there is no parallel data between the contexts and the responses of target style S_1 , existing works mainly use back translation to generate stylized synthetic data for training, where the data about context, target style S_1 and an intermediate style S_0 is used. However, the interaction among these texts is not fully exploited, and the pseudo contexts are not adequately modeled. To overcome the above difficulties, we propose multi-pass dual learning (MPDL), which leverages the duality among the context, response of style S_1 and response of style S_0 . MPDL builds mappings among the above three domains, where the context should be reconstructed by the MPDL framework, and the reconstruction error is used as the training signal. To evaluate the quality of synthetic data, we also introduce discriminators that effectively measure how a pseudo sequence matches the specific domain, and the evaluation result is used as the weight for that data. Evaluation results indicate that our method obtains significant improvement over previous baselines.

1 Introduction

In recent years, dialogue systems have attracted a surge of research interest and achieved great success [1, 2, 3, 4]. The dialogue generation task can be formulated as a sequence-to-sequence learning problem [5, 6], where the source sequence is the given context, and the target sequence is the response. Stylized dialogue generation, which automatically generates response following the desired style, obtains significant progress in open-domain dialogue systems. The styles could be formal/informal, modern/Shakespearean, serious/humor, etc.

A core challenge of this task is the lack of parallel training data between the contexts and responses of desired styles (denoted as style S_1), which limits the performance of models. A natural solution is to establish the pseudo pairs between contexts and responses of style S_1 using unsupervised or semi-supervised learning. The parallel data between contexts and responses of style S_0 (denoted as style S_0) is leveraged. Note the conversations corpus (context, style S_0) are relatively easy to obtain. After that, the stylized dialogue model can be trained on the synthetic data. Specifically, Su et al. [7] propose a diversifying dialogue generation model based on iterative back translation [8]. Zheng et al. [9] propose a style routing approach with a joint training process, where an inverse model with style embeddings is used to generate pseudo pairs and train the stylized dialogue generation model.

^{*}corresponding authors: Rui Yan (ruiyan@ruc.edu.cn) and Dongyan Zhao (zhaody@pku.edu.cn).

³⁵th Conference on Neural Information Processing Systems (NeurIPS 2021).

Although the above methods achieved success in the stylized dialogue generation, there still exists lots of room to improve. First, the interaction between context, style S_0 and style S_1 is not fully exploited. An example is that a pseudo context can be explicitly obtained by a two-hop process, $S_1 \rightarrow S_0 \rightarrow$ pseudo context instead of using style embedding only. Second, in the aforementioned methods, the quality of the pseudo contexts generated through back translation is not properly modeled. By manually checking the generated data, we find that there are quite a few pseudo contexts that contain irrelevant contents of the response. Several common patterns in the pseudo contexts and responses include "I don't know", "I'm so happy", etc. In previous methods, each pseudo data is treated equally regardless of their quality, which introduces bias to the training set and hurts the performances of model.

In this paper, we propose a new framework, multi-pass dual learning (MPDL), for stylized dialogue generation. Inspired by dual learning [10] that can automatically extract information through two dual tasks in an unsupervised manner, we extend it to a multi-pass version. In MPDL, there are three dual tasks in total, including context \leftrightarrow style S_1 , context \leftrightarrow style S_0 and style $S_0 \leftrightarrow$ style S_1 . The unlabeled texts in style S_1 and contexts are leveraged. We also introduce two discriminators to evaluate the quality of the generated data. The discriminators are used to measure the similarity of generated data to the corresponding domains. The similarity is used as the weight of the synthetic data for training, by which we can adaptively use the unlabeled data. We conduct experiments with benchmarks of stylized response generation in formal English and Shakespearean English. We achieved state-of-the-art results in terms of both automatic evaluation and manual judgment.

Our contributions are summarized as follows:

(1) We propose multi-pass dual learning (MPDL) framework for stylized dialogue response generation, that can effectively leverage the unlabeled data; (2) Compared with standard dual learning, we introduce two discriminators to evaluate the quality of the pseudo parallel data. This is a new attempt for the general dual learning framework; (3) We provide a new dataset for this task and set several benchmarks using our method; (4) We empirically verify the effectiveness of MPDL on two datasets with formal and Shakespearean response generation.

2 Related work

Text style transfer aims to re-write a sentence with given stylistic properties. Some early works try supervised approaches, where a work is the transfer between modern English and Shakespearean style sentences [11, 12]. Nevertheless, more and more recent research begins to pay attention to the unsupervised approach due to the lack of parallel corpora [13, 14]. In general, there are three typical approaches. The first is to learn disentangled representations of content and style. Shen et al. [15] learned a shared representation of context across different styles and then leveraged the refined alignment of latent representations for style transfer. Fu et al. [16] utilize a multi-decoder with a style embedding model to learn separate content representations, where style representations are obtained via adversarial networks. Another is to generate stylized texts with back translation [17, 18], which produces pseudo parallel data to jointly train the forward and backward model. The third is based on the template, which tries to replace original stylistic words with the target stylistic words [19, 14].

Stylized dialogue generation refers to generate a response in the target style. Zhou et al. [20] propose an Emotional Chatting Machine (ECM) model for the emotional response. An intuitive solution generates a response with a pre-trained style language model [21], which builds a response generation model STYLEDGPT on top of a pre-trained language model DialoGPT [22] and devise both a word-level loss and a sentence-level loss to fine-tune the DialoGPT towards the target style. Niu and Bansal [23] propose three weakly supervised models that can generate diverse, polite (or rude) dialogue responses without parallel data. Some work bridge conversation modeling and non-parallel style transfer by sharing a structured latent space [24]. Recently, some work iteratively tuned to find the optimal mapping relation between conversational context and non-conversational utterances via iterative back translation [7, 9]. These works have achieved good performance, but we have achieved better diversity and efficiency through an auxiliary domain.

Back translation is to train a target-to-source seq2seq model for producing source sentences, and then construct pseudo parallel datasets. This approach is widely used in machine translation [8, 25], text style transfer [26, 27] and dialogue generation [7, 9]. Similar concurrent work is **Dual learning** [10], which is first proposed for neural machine translation, involves two tasks with an immediate reward.

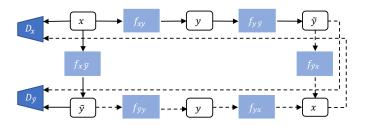


Figure 1: The framework multi-pass dual learning. f denotes the encoder and decoder model constructed by GPT-2. x, y and \tilde{y} denote context, style S_0 and style S_1 respectively. D_x and $D_{\tilde{y}}$ are discriminators.

Dual learning has proved to be very effective in neural machine translation and image translation [28]. Our work is also based on the idea of them. However, most of the recent works have focused on two domain mapping. We employ dual learning to work on a three-domain text related problem, then the contents of non-conversational text can be effectively utilized to enrich the dialogue generation.

3 Method

Let \mathcal{C} , \mathbb{S}_0 , \mathbb{S}_1 denote the domains of context, response in style S_0 and response in style S_1 respectively. Our task is to learn a mapping, that can map a sequence from context domain \mathcal{C} to a stylized response domain \mathbb{S}_1 . A core challenge is that there is no parallel data between \mathcal{C} and \mathbb{S}_1 , but there are some related parallel corpora: (i) A dialogue dataset $\mathcal{D}_{dia} = \{(x_i, y_i)\}_{i=1}^n$ where $x_i \in \mathcal{C}$ and $y_i \in \mathbb{S}_0$; (ii) A style transfer dataset $\mathcal{D}_{tra} = \{(y_i, \tilde{y}_i)\}_{i=1}^m$, where $y_i \in \mathbb{S}_0$ and $\tilde{y}_i \in \mathbb{S}_1$. The corpus sizes of the above two datasets are n and m. The sequences in style S_0 are not the same between \mathcal{D}_{dia} and \mathcal{D}_{tra} , i.e., $\{y|(x, y) \in \mathcal{D}_{dia}\} \cap \{y|(y, \tilde{y}) \in \mathcal{D}_{tra}\} = \emptyset$. In addition to parallel data, there is another unlabeled stylized corpus $\mathcal{D}_{sty} = \{\tilde{y}_i\}_{i=1}^l$ with size l, where $\tilde{y}_i \in \mathbb{S}_1$.

3.1 Multi-pass dual learning framework

To fully utilize the parallel and unlabeled data, we propose multi-pass dual learning (briefly, MPDL), which is illustrated in Figure 1. There are three pairs of dual tasks involved in our framework: (i) Dialogue generation and the inversed task, $f_{xy} : \mathcal{C} \mapsto \mathbb{S}_0$, $f_{yx} : \mathbb{S}_0 \mapsto \mathcal{C}$; (ii) Style transfer between \mathbb{S}_0 and \mathbb{S}_1 , $f_{y\bar{y}} : \mathbb{S}_0 \mapsto \mathbb{S}_1$, $f_{\bar{y}y} : \mathbb{S}_1 \mapsto \mathbb{S}_0$; (iii) Stylized dialogue response generation and the inversed task, $f_{x\bar{y}} : \mathcal{C} \mapsto \mathbb{S}_1$, $f_{\bar{y}x} : \mathbb{S}_1 \mapsto \mathcal{C}$.

Our ultimate goal is to obtain the stylized dialogue response generation model $f_{x\tilde{y}}$, while the remaining tasks are all auxiliary tasks. For multi-pass dual learning, given any $\tilde{y} \in \mathcal{D}_{sty}$, we could obtain reconstruction $\tilde{y}' = f_{x\tilde{y}}(f_{yx}(f_{\tilde{y}y}(\tilde{y})))$ by sequentially applying $f_{\tilde{y}y}, f_{yx}$ and $f_{x\tilde{y}}$. The reconstruction error between \tilde{y}' and \tilde{y} determines the ability of model reconstruction. That is, we want to maximize the logarithmic probability:

$$\log P(\tilde{y}' = \tilde{y}|\tilde{y}; f_{\tilde{y}y}, f_{yx}, f_{x\tilde{y}}).$$

$$\tag{1}$$

Directly optimization the above probability is difficult since there are three models to be updated. Consequently, we derive a relaxed version of the above probability. We have that:

$$\log P(\tilde{y}' = \tilde{y}|\tilde{y}; f_{\tilde{y}y}, f_{yx}, f_{x\tilde{y}}) = \log \sum_{x \in \mathcal{C}} \sum_{y \in \mathbb{S}_0} P(\tilde{y}', y, x|\tilde{y}; f_{\tilde{y}y}, f_{yx}, f_{x\tilde{y}})$$

$$= \log \sum_{x \in \mathcal{C}} \sum_{y \in \mathbb{S}_0} P(\tilde{y}'|y, x, \tilde{y}; f_{\tilde{y}y}, f_{yx}, f_{x\tilde{y}}) P(y, x|\tilde{y}; f_{\tilde{y}y}, f_{yx}, f_{x\tilde{y}}).$$

(2)

Considering that \tilde{y}' is only related to x and $f_{x\tilde{y}}$, we have that: $P(\tilde{y}'|y, x, \tilde{y}; f_{\tilde{y}y}, f_{yx}, f_{x\tilde{y}}) = P(\tilde{y}'|x, f_{x\tilde{y}})$. Due to the concavity of $\log(\ldots)$, we can convert the Eqn.(2) to:

$$\log P(\tilde{y}' = \tilde{y}|\tilde{y}; f_{\tilde{y}y}, f_{yx}, f_{x\tilde{y}}) \ge \sum_{x \in \mathcal{C}} \sum_{y \in \mathbb{S}_0} P(y, x|\tilde{y}; f_{\tilde{y}y}, f_{yx}, f_{x\tilde{y}}) \log P(\tilde{y}'|x, f_{x\tilde{y}})$$

$$= \sum_{x \in \mathcal{C}} \sum_{y \in \mathbb{S}_0} P(x|y; f_{yx}) P(y|\tilde{y}; f_{\tilde{y}y}) \log P(\tilde{y}'|x, f_{x\tilde{y}}),$$
(3)

where the last equation is obtained by the fact that x is only related to y and f_{yx} , and y is only related to \tilde{y} and $f_{\tilde{y}y}$.

Instead of maximizing $\log P(\tilde{y}' = \tilde{y}|\cdots)$ directly, we maximize a lower bound as Eqn.(3) suggests. We use a sampling-based method to solve this problem: (i) Given a \tilde{y} , we sample a y according to $P(\cdot|\tilde{y}; f_{\tilde{y}y})$; (ii) Based on y, we sample a x' according to $P(\cdot|y; f_{yx})$; (iii) We maximize $\log P(\tilde{y}|x'; f_{x\tilde{y}})$. We can use either beam search or random sampling to get the intermediate sequences. On the other hand, we can pick an x from the set $\{x|x \in \mathcal{D}_{dia}\}$, sequentially use two sampling steps $y \sim P(\cdot|x; f_{xy})$ and $\tilde{y}' \sim P(\cdot|y; f_{y\tilde{y}})$ and then maximize $\log P(x|\tilde{y}'; f_{\tilde{y}x})$. In addition to the loss for unlabeled data, we propose loss functions on the parallel data. Therefore, there are four loss functions in total:

$$\mathcal{L}_{\text{dia}} = \underbrace{\mathbb{E}}_{(x,y)\sim\mathcal{D}_{\text{dia}}} - (\log P(y|x; f_{xy}) + \log P(x|y; f_{yx})),$$

$$\mathcal{L}_{\text{tra}} = \underbrace{\mathbb{E}}_{(y,\tilde{y})\sim\mathcal{D}_{\text{tra}}} - (\log P(\tilde{y}|y; f_{y\tilde{y}}) + \log P(y|\tilde{y}; f_{\tilde{y}y})),$$

$$\mathcal{L}_{\text{dual},1}(\tilde{y}) = -\log P(\tilde{y}|x'; f_{x\tilde{y}}),$$

$$\mathcal{L}_{\text{dual},2}(x) = -\log P(x|\tilde{y}'; f_{\tilde{y}x}),$$
(4)

where x' and \tilde{y}' are generated by the MPDL model as the above steps.

3.2 Network architecture

All the six models f's are built on Transformer-based architecture [29]. The encoder and decoder of f's are initialized using pre-trained DialoGPT weights trained on conversation corpus of Reddit community [22]. To reduce the memory cost, (i) the parameters of all *forward* models, including f_{xy} , $f_{y\bar{y}}$ and $f_{x\bar{y}}$ are shared; (ii) the parameters of all *backward* models, including f_{yx} , $f_{\bar{y}y}$ and $f_{\bar{y}x}$ are shared; (iii) the both encoder and decoder (excluding the encoder-decoder attention modules) share the same parameters too.

Taking the *forward* models as an example, to distinguish the models from each other, we introduce several domain embeddings $T = \{E_C, E_{s_0}, E_{s_1}\}$ for context domatin (i.e., C), style S_0 (i.e., S_0) and style S_1 (i.e., S_1) domains respectively. Given an input x and the domain T, the encoder of the forward model works as follows:

$$H_f(x) = \operatorname{enc}_f(E_{\mathcal{C}} + \mathcal{W}(x)), \tag{5}$$

where $\mathcal{W}(x)$ is the word embedding of input sequence x, and enc_f is encoder module of the *forward* model. Before feeding the representation $H_f(x)$ into the decoder, according to the target domain (\mathbb{S}_0 or \mathbb{S}_1), $H_f(x)$ is concatenated with another style embedding:

$$H_f^{\xi}(x) = [E_{\xi}, H_f(x)], \tag{6}$$

where $\xi \in \{C, S_0, S_1\}$. In this way, the hidden representations are shifted according to the target domains. We can obtain $H_f^{S_0}(x)$ for dialogue response generation, $H_f^{S_1}(x)$ for stylized dialogue generation and $H_f^{S_1}(y)$ for text style transfer. Similarly, for the backward model (marked by subscipt $_b$), we can obtain the features as follows: $H_b^C(y)$ for inverse dialogue response generation, $H_b^C(\tilde{y})$ for inverse stylized dialogue generation and $H_b^{S_0}(\tilde{y})$ for inverse text style transfer. For ease of reference, we set that all the H's are d-dimensional vectors.

3.3 Quality discriminators

When analyzing the intermediate results, we find that previous work simply which use iteratively back translation cannot obtain proper context sequences because of the poor data quality. In many scenarios, examples of the synthetic context include:

I don't know ... I'm so happy ... I'm not sure if I should ...

Input \tilde{y} : I believe that Brazilian are very se	xy.
$\bigcup_{\substack{Backword}} Backword$ Output \mathbf{x}' : I'm so excited for Brazil to come of	out. $[D_x \rightarrow 0.45]$
Input \boldsymbol{x} : Do you want to go back to work right <i>forword</i>	ght away?
Output \widetilde{y}' : I'm gonnato have a rest.	$[D_{\widetilde{y}} \rightarrow 0.13]$

Figure 2: The example of MPDL model discriminators in context and formal style. based on which the model cannot generate meaningful response. The inadequate text modeling leads to a peak reduction in model performance. As shown in Figure 2. To evaluate the data quality of the intermediate data (i.e., the pseudo contexts x and responses in style S_1), we employ two discriminators $D_x : \mathbb{R}^d \mapsto [0, 1]$ and $D_{\tilde{y}} : \mathbb{R}^d \mapsto [0, 1]$, which are used to classify whether an input text is a real one (e.g., written by people) or a synthetic one (e.g., generated by model).

The discriminators will give a weight to the pseudo sequence generated by model, which can be used to judge the degree to which the model parameters can be updated. D_x and $D_{\tilde{y}}$ are implemented as 3-layer feed-forward networks with LeakyReLU activation function, whose input are $H_f(x)$ and $H_b(\tilde{y})$ obtained according to Eqn.(5). The loss function for discriminators is as follows:

$$\ell_{\rm dis}^{\tilde{x}} = \log D_x(H_f(x)) + \log(1 - D_x(H_b(y))),$$

$$\ell_{\rm dis}^{\tilde{y}} = \log D_{\tilde{y}}(H_b(\tilde{y})) + \log(1 - D_{\tilde{y}}(H_f(y))),$$

$$\mathcal{L}_{\rm dis} = \mathop{\mathbb{E}}_{(x,y)\sim\mathcal{D}_{\rm dis};(\tilde{y})\sim\mathcal{D}_{\rm sty}} - (\ell_{\rm dis}^x + \ell_{\rm dis}^{\tilde{y}}).$$
(7)

where $H_b(y)$ is used to generate pseudo context x' for inverse dialogue response generation task, $H_f(y)$ is used to generate pseudo response \tilde{y}' for text style transfer task. Note that at inference time, the discriminator is not used, which means that MPDL will not introduce additional inference cost. The output of the discriminators could be regarded as a confidence score for the sample, which is used further to improve the dual loss in the previous section. Mathematically,

$$\mathcal{L}_{\text{dual},1}^{*} = \mathop{\mathbb{E}}_{\tilde{y} \sim \mathcal{D}_{\text{sty}}} - D_{x}(H_{f}(x')) \log P(\tilde{y}|x'; f_{x\tilde{y}}),$$

$$\mathcal{L}_{\text{dual},2}^{*} = \mathop{\mathbb{E}}_{x \sim \mathcal{D}_{\text{dia}}} - D_{\tilde{y}}(H_{b}(\tilde{y}')) \log P(x|\tilde{y}'; f_{\tilde{y}x}),$$
(8)

In training stage, loss function of MPDL model consists of the standard maximum log likelihood loss and the multi-pass dual learning loss. The mixed learning objective function is defined as follows:

$$\mathcal{L} = \mathcal{L}_{\text{dia}} + \mathcal{L}_{\text{tra}} + \mathcal{L}_{\text{dual},1}^* + \mathcal{L}_{\text{dual},2}^*.$$
(9)

4 Experiment

4.1 Experiment setup

Datasets. We train and evaluate our method on two benchmarks, TCFC [30], whose responses are of formal style, and Shakespearean Dialogue Generation Corpus (SDGC)², whose responses are of Shakespearean style. TCFC is constructed by crawling text from Twitter. Following [9], we sample 217.2k (context, informal response) dialogue pairs as \mathcal{D}_{dia} and 500k formal texts as \mathcal{D}_{sty} from the TCFC dataset. The test set contains 978 manually-crafted dialogue pairs. For the \mathcal{D}_{tra} , we sample 105.5k informal-formal parallel sentences from GYAFC [31]. SDGC is constructed by Twitter, Yahoo Answers and Shakespeare [11]. Shakespeare is a collection of Shakespearean plays with an aligned modern version on supervised style transfer task. For the test set, we manually craft 1,000 dialogue pairs and we will release them to the community. The \mathcal{D}_{dia} is the same as that for TCFC. We extract 18.4k (modern English, Shakespearean English) pairs from [11] as \mathcal{D}_{tra} . All Shakespearean English is used as \mathcal{D}_{sty} . The statistic of datasets is shown in Table 5 of Appendix.

Baselines. We compare our proposed model with six baselines, including standard Transformer-based dialogue model, multi-task learning method, language model method, hidden state fusion method, pipeline method and the latest end-to-end method. Specifically, (1) **S2S**: a Transformer-based model trained on \mathcal{D}_{dia} only, where the weights are initialized by DialoGPT [22]. (2) **MTask**: Luan et al. [32] propose a vanilla multi-task learning model, which is trained with both \mathcal{D}_{dia} and \mathcal{D}_{sty} . (3) **SLM**: Niu and Bansal [23] propose the fusion model by merging the decoder of a sequence-to-sequence model trained on \mathcal{D}_{dia} and a language model trained on \mathcal{D}_{sty} . (4) **SFusion**: a multi-task learning model proposed by [24], which builds a structured latent space to bridge the conversation modeling and style transfer through jointly learned with \mathcal{D}_{dia} and \mathcal{D}_{sty} . (5) **S2S+BT**: the responses with style S_0 of pipeline approach is produced by the S2S baseline, and then text style transfer model proposed by [33] is used to get a response with style S_1 . (6) **SRJT**: a Style Routing approach by employing an

²Our code and dataset are publicly available at https://github.com/CodebaseLi/MPDL

Model	Automatic Metrics					Manual Metrics		
	BLEU-1	BLEU-2	Distinct	BERT	SVM	Fluency	Relevance	Style-Con.
		The tar	get style is	formal res	ponse (i.	e., style S_1)		
MTask	6.35	0.50	29.3	37.3	50.1	0.78	0.33	0.58
SLM	12.6	0.99	42.5	85.6	87.2	0.83	0.45	0.87
SFusion	5.51	0.28	61.0	21.9	39.0	0.77	0.32	0.57
S2S+BT	12.1	1.25	42.0	86.3	86.8	0.79	0.31	0.65
SRJT	15.1	1.71	43.4	97.3	96.1	0.85	0.55	0.89
MPDL	16.5	2.07	51.3	98.6	97.1	0.88	0.64	0.91
Human	-	-	62.7	89.6	85.8	0.88	0.65	0.90
		The targ	et style is in	nformal re	sponse (i	.e., style S_0)	
S2S	6.92	0.61	54.8	70.1	60.9	0.75	0.46	0.66
SFusion	4.61	0.22	62.8	70.3	61.1	0.66	0.34	0.78
SRJT	6.96	0.67	49.4	69.4	59.2	0.81	0.57	0.73
MPDL	7.12	0.69	49.5	70.3	60.7	0.83	0.55	0.75
Human	-	-	72.6	72.0	72.1	0.79	0.56	0.78

Table 1: Automatic and manual evaluation results on TCFC dataset. The stylized accuracy of the BERT and SVM classifiers on the holdout test set is 93.98% and 89.57% respectively.

inverse dialogue model with a Joint Training process proposed by [9], in which it is based on back translation. More baselines and evaluating metrics [34] are available in Appendix.

Training details. The DialoGPT (small-size 117M) [22] with 12 layers and 768 hidden sizes is used to initialize the multi-pass dual learning modules, which is released by Transformers³. Our model has a 50,257 vocabulary size and was trained on Nvidia GTX1080Ti machines with a batch size 10. The maximum input length and maximum output length are set as 45. We choose the Adam optimizer. The learning rate of generators is 2.25×10^{-4} with warm-up steps 1×10^{3} , while that for discriminators is 3×10^{-4} . We use the grid search to tune the hyper-parameters.

4.2 Main results

Automatic evaluation. In this work, we evaluate the generation quality of both style S_1 and style S_0 , following the evaluation metrics in [9]. Content relevance, diversity and style consistency are our primary consideration. For the content relevance, we choose the BLEU score [35] to between the generated response and the ground-truth one. We focus on the unigram precision (BLEU-1) and bi-gram precision (BLEU-2). For diversity, we choose the distinct score [36], which is the ratio between the number of unique *n*-grams and the number of all *n*-grams in the generated responses. In this work, *n* is 2. For style consistency, we use two text style classifiers, a BERT-based model [37] and an SVM, to evaluate the style consistency, both of which are trained on the GYAFC and Shakespeare datasets. The accuracy of the BERT and SVM classifiers on the holdout test set is 93.98% and 89.57% respectively for the TCFC experiments, and 95.79% and 82.28% respectively for the SDGC dataset. Each setting is independently run five times and we report the mean value of each metric.

The automatic results are summarized in the left part of Table 1 (for TCFC) and Table 2 (for SDGC). In each table, the generation quality of both styles S_1 and S_0 are evaluated. Overall, our method achieves the highest BLEU-1 and BLEU-2 scores on the two tasks, which shows the superiority of our method. For formal response generation task on the TCFC dataset, compared with the previous state-of-the-art algorithm SRJT, MPDL improves the BLEU-1, BLEU-2 and distinct scores by 1.4, 0.36 and 7.9. The reasons are two-fold: (1) multi-pass dual learning framework significantly improves the learning ability since it bridges the relation between three domains; (2) the discriminator controls the quality of pseudo data. SFusion gets a better distinct score than MPDL, but has worse BLEU-1 and BLEU-2 scores. This is because the discriminator tends to maintain the consistency of the generated responses and the target style, at the cost of reducing diversity. The BERT and SVM scores of our method are also notable, which indicates that our model can generate target style response

³https://github.com/huggingface/transformers

Model	Automatic Metrics					Manual Metrics		
	BLEU-1	BLEU-2	Distinct	BERT	SVM	Fluency	Relevance	Style-Con.
		The target	style is Shal	kespearear	respons	e (i.e., style	S_1)	
MTask	5.64	0.15	30.2	18.4	20.7	0.45	0.23	0.19
SFusion	6.76	0.21	41.6	20.1	16.0	0.50	0.27	0.21
S2S+BT	9.68	0.38	37.4	84.7	73.0	0.64	0.33	0.70
SRJT	12.2	0.89	43.1	65.0	53.4	0.67	0.59	0.71
MPDL	13.9	1.43	53.2	64.3	54.1	0.79	0.71	0.80
Human	-	-	81.2	92.9	66.0	0.84	0.75	0.83
		The targ	get style is r	nodern res	sponse (i.	e., style S_0))	
S2S	9.33	0.90	43.2	93.1	94.3	0.64	0.31	0.55
SFusion	5.71	0.12	45.7	91.5	93.9	0.45	0.41	0.63
SRJT	8.90	0.63	40.5	96.9	95.4	0.71	0.54	0.64
MPDL	10.4	1.19	46.7	97.8	96.7	0.73	0.57	0.70
Human	-	-	79.9	92.9	92.0	0.80	0.69	0.77

Table 2: Automatic and manual evaluation results on SDGC dataset. The stylized accuracy of the BERT and SVM classifiers on the holdout test set is 95.79% and 82.28% respectively.

better with the auxiliary text transfer task. On informal response generation, by using MPDL, the performances are also improved, where we also achieved the best BLEU-1 and BLEU-2 scores. We observe that compared to the formal case, the BERT score is similar to previous best result, and the SVM score is lower, which is caused by the lack of discriminator for the informal domain. We will explore it in the future.

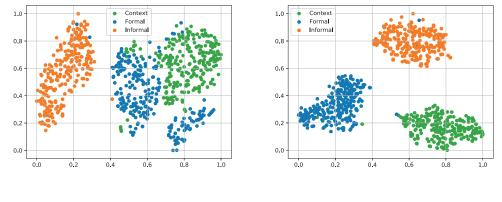
For the SDGC dataset, MPDL model also shows great advantages in most metrics. We observed that S2S+BT achieved the highest BERT and SVM scores in Shakespearean style. This shows that the unsupervised pipeline method does help to migrate text to the target style, but at the same time, it will lose the conversation information since the style transfer model does not take the context into consideration. MPDL achieves the second achievement in the style classifier while other metrics are improved significantly. SFusion has a much higher Distinct score for the TCFC dataset than it does for SDGC. Because SFusion learns the patterns from the data of the style S_1 domain, and more data is helpful to increase the diversity. TCFC contains 500k non-parallel data of style S_1 domain while SDGC has only 18.4k. Therefore, MPDL has a better distinct score on the SDGC dataset. We further investigate the generalization ability of MPDL by evaluating modern responses, and find that the model generalizes well not only over different styles but also over different datasets.

Manual evaluation. Complementary to automatic evaluation, we also carry out the manual evaluation. We focus on three aspects: (1) *fluency*, which indicates how smooth the sentence is; (2) *relevance*, which shows the content of the response is consistent with the context; (3) *style consistency*, which evaluates how the response style matches the target domain. For a fair comparison, all generated responses and human responses are re-capitalized, de-tokenized and shuffled order. We sample 100 instances from the text set and employ three graduated annotators to rate each context-response pair. The score range of sample is from 0 to 1, where 1 indicates the best score. We provide the responses (generated by models and ground-truth by humans) for each example to our annotators. Every sample can obtain three human judgments and the final scores are averaged across different judges.

The manual evaluation scores are summarized in the right part of Table 1 and Table 2, where we can see that MPDL significantly outperforms previous baselines. Specifically, for formal response generation on TCFC, the scores of our method are close to the human score. On informal text generation, SFusion and SRJT achieved slightly better results on style consistency and relevance than our method. On SDGC, our method achieves the best human evaluation scores, which in general shows the effectiveness of our method. Compared to SFusion and SRJT in style S_0 , the relevance and style consistency scores of MPDL decrease on TCFC but increase on SDGC. The reason is that we use more unlabeled target domain data for TCFC than SDGC (500k v.s. 18.4k). Considering that we share the parameters of all tasks, the model for SDGC is less specialized to the target domain

Model	BLEU-1	BLEU-2	Distinct	BERT	SVM
Ours	12.0	1.38	50.1	84.4	79.2
w/o Discriminator D w/o Multi-Pass w/o DialoGPT	10.9 9.89 10.3	1.33 0.89 0.87	52.8 45.1 33.6	83.1 82.3 84.0	79.4 75.4 79.7

Table 3: Automatic evaluation average results of ablation models for responses with style S_0 and S_1 on TCFC dataset.



(a) Without discriminators.

(b) With discriminators.

Figure 3: Visualizing the representations of the context, informal and formal text from TCFC dataset.

and maintains the generalization ability across different domains. More details and the variance are available in the Appendix.

4.3 Discussions

Ablation studies. To understand the roles of discriminator, multi-pass dual learning (specifically, \mathcal{L}_{tra} in Eqn.(4)), and pre-trained model in learning to generate stylized responses, we conduct ablation study by removing each component from our framework, and the results are in Table 3. We have the following observations: (1) Without the discriminator, all pseudo responses and context are equally treated. Both the BLEU and BERT scores drop, but the distinct scores increased. This is consistent with our previous explanation, since there is no discriminator to enforce that the styles of generated sequences should match the target domain. (2) Without the \mathcal{L}_{tra} in Eqn.(4), the results of all metrics significantly drop due to the lack of a closed loop; (3) The pre-training is also helpful to the whole scheme, without which all metrics drop. The ablation study shows the importance of each component in our model. Moreover, we also provide some examples in Table 7 of Appendix to show how the discriminator weights the sequences. Specifically, in dialogue generation of Shakespearean style, the discriminator assigns a score 0.99 to the sentence "Tis a brave lady", where "Tis" frequently appeared in Shakespearean play. In contrast, the response "I'm not sure what to do with it", which is quite general, obtains a 0.14 weight.

Latent space visualization. To further study the effect of the discriminators, we visualize the hidden state on TCFC dataset, including the context, informal responses and formal responses. We use the output of the last layer in decoder as the representation of the sequences and utilize t-SNE algorithm [38] for visualization. We compare the models trained without the discriminator and with the discriminator. The results are in Figure 3, the remaining visualization results on SDGC dataset and more details are included in the Appendix. As shown in Figure 3(b), after using discriminators, the three types of sequences are properly separated. Without the discriminators (see Figure 3(a)), we can see that the boundary of context and the informal text is not quite clear, which verifies that the quality the synthetic data is low, and we need a module to re-weight them.

Context	ext A wedding ring? But why would you throw it away?					
	The target style is formal response (i.e., style S_1)					
Human	Are you sure? You must have surely at least pawned it.					
MTask	I wish I had a chance to see that.					
SFusion	They already let me set up! :)					
SRJT	Yes, they should have given it to you. It is a wedding ring.					
Ours	I have never thrown away a wedding ring before.					
	The target style is informal response (i.e., style S_0)					
Human	Right? Surely you would at least have pawned it.					
S2S	I don't want to talk about it.					
SFusion	I've emailed the proof when picks it in. I'll send it shortly.					
SRJT	I'm sure you didn't throw it.					
Ours	You know you wouldn't throw the engagement ring away.					

Table 4: The example responses produced by MPDL model and the baselines on TCFC dataset.

Parallel data size. To show the effect of the parallel conversation data \mathcal{D}_{dia} size, we re-train MPDL, MPDL w/o discriminator and the SRJT baseline on TCFC dataset. The BLEU-1 is shown in Figure 4. The performances of all three methods increase w.r.t. to the labeled data size. In comparison, MPDL is less sensitive to the amount of labeled data compared to SRJT, and achieves the best results in BLEU-1, BLEU-2 and Distinct. Moreover, the MPDL with 50k labeled dialogue conversation data achieves comparable (even slightly better) results to the SRJT with 200k labeled data, demonstrating that our method can effectively utilize data. Experiment of parallel style transfer data D_{tra} with different sizes are provided in the Appendix.

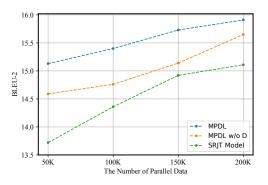


Figure 4: The impact of parallel conversation data quantity on model performance of BLEU-1.

Case study. We show some examples of the

stylized response in Table 4, and make a comparison of the previous algorithms. For formal English generation (no parallel data between context and the formal response), the MTask model, whose weights are not initialized from the pre-trained model, tends to generate general and bland responses because of the lack of prior knowledge in the dialogue model. SFusion generates the wrong style, where there is an emoji ":)" at the end, since there is no discriminator. For SRJT, although it generates a formal sentence, the response is not consistent to the context, because we would like to see the response to "why would throw it away". Overall, our model performance is the best, capturing more input information and the target style. For informal English generation where parallel data is available, by using our training scheme, we also observe some improvement over the baselines. MPDL model reduces the use of words like "I don't …" or "I'm sure …" and tends to generate more meaningful words to make the response more interesting.

5 Conclusions and future work

In this paper, we propose a novel stylized dialogue generation model with multi-pass dual learning (MPDL), that can effectively leverage unlabeled data. Compared with standard dual learning, we employ a discriminator to ensure that the responses move towards the target style while the content is relevant. Experiments on two stylized response generation benchmark datasets demonstrate that our method has significant advantages over the recent works, and our model achieves state-of-the-art results in the formality and Shakespearean style response generation. For future work, first we can extend the stylized dialogue from single style to multiple styles without too much additional cost; second, we will increase the robustness of our model; third, we will further explore how to effectively use more unlabeled data.

Broader Impact

Generating stylized responses is an important step towards real artificial intelligence. It can be predicted that its achievements can significantly improve the experience of human-computer interaction, and can be applied in various fields, such as education, finance, and so on. This work has the potential positive impact on an intelligent and engaging dialogue system. At the same time, this work may have some negative consequences in social interaction. Besides, if the pre-training model is covered by malicious and vulgar information, it will bring bad information feedback to users. Therefore, we should be cautious of these advantages and disadvantages.

Acknowledgments

This work was supported by the National Key Research and Development Program of China (No. 2020AAA0106600) and NSFC Grant (No. 62122089 and No. 61876196).

References

- [1] Alan Ritter, Colin Cherry, and W. Dolan. Data-driven response generation in social media. In *EMNLP*, 2011.
- [2] L. Shang, Z. Lu, and Hang Li. Neural responding machine for short-text conversation. *ArXiv*, abs/1503.02364, 2015.
- [3] Yansen Wang, C. Liu, Minlie Huang, and L. Nie. Learning to ask questions in open-domain conversational systems with typed decoders. In *ACL*, 2018.
- [4] Xueliang Zhao, Wei Wu, Chongyang Tao, Can Xu, Dongyan Zhao, and Rui Yan. Low-resource knowledge-grounded dialogue generation. abs/2002.10348, 2020.
- [5] Ilya Sutskever, Oriol Vinyals, and Quoc V. Le. Sequence to sequence learning with neural networks. In *NIPS*, 2014.
- [6] Kyunghyun Cho, B. V. Merrienboer, Çaglar Gülçehre, Dzmitry Bahdanau, Fethi Bougares, Holger Schwenk, and Yoshua Bengio. Learning phrase representations using rnn encoderdecoder for statistical machine translation. *ArXiv*, abs/1406.1078, 2014.
- [7] Hui Su, Xiaoyu Shen, Sanqiang Zhao, Xiao Zhou, Pengwei Hu, Randy Zhong, Cheng Niu, and Jie Zhou. Diversifying dialogue generation with non-conversational text. In ACL, 2020.
- [8] Rico Sennrich, B. Haddow, and Alexandra Birch. Improving neural machine translation models with monolingual data. In *ACL*, 2016.
- [9] Yinhe Zheng, Zikai Chen, Rongsheng Zhang, Shilei Huang, Xiao-Xi Mao, and Minlie Huang. Stylized dialogue response generation using stylized unpaired texts. In *AAAI*, 2021.
- [10] Di He, Yingce Xia, Tao Qin, L. Wang, N. Yu, T. Liu, and W. Ma. Dual learning for machine translation. In *NIPS*, 2016.
- [11] Wei Xu, Alan Ritter, W. Dolan, R. Grishman, and Colin Cherry. Paraphrasing for style. In *COLING*, 2012.
- [12] Harsh Jhamtani, Varun Gangal, E. Hovy, and Eric Nyberg. Shakespearizing modern language using copy-enriched sequence-to-sequence models. *ArXiv*, abs/1707.01161, 2017.
- [13] Yi Zhang, Jingjing Xu, Pengcheng Yang, and X. Sun. Learning sentiment memories for sentiment modification without parallel data. In *EMNLP*, 2018.
- [14] Chen Wu, Xuancheng Ren, Fuli Luo, and Xu Sun. A hierarchical reinforced sequence operation method for unsupervised text style transfer. In ACL, 2019.
- [15] Tianxiao Shen, Tao Lei, R. Barzilay, and T. Jaakkola. Style transfer from non-parallel text by cross-alignment. *ArXiv*, abs/1705.09655, 2017.

- [16] Zhenxin Fu, Xiaoye Tan, Nanyun Peng, Dongyan Zhao, and R. Yan. Style transfer in text: Exploration and evaluation. In *AAAI*, 2018.
- [17] Zhirui Zhang, Shuo Ren, Shujie Liu, Jianyong Wang, Peng Chen, Mu Li, M. Zhou, and E. Chen. Style transfer as unsupervised machine translation. *ArXiv*, abs/1808.07894, 2018.
- [18] Guillaume Lample, Sandeep Subramanian, Eric Michael Smith, Ludovic Denoyer, Marc'Aurelio Ranzato, and Y-Lan Boureau. Multiple-attribute text rewriting. In *ICLR*, 2019.
- [19] Juncen Li, Robin Jia, He He, and Percy Liang. Delete, retrieve, generate: A simple approach to sentiment and style transfer. In NAACL-HLT, 2018.
- [20] Hao Zhou, Minlie Huang, T. Zhang, Xiaoyan Zhu, and Bing Liu. Emotional chatting machine: Emotional conversation generation with internal and external memory. In *AAAI*, 2018.
- [21] Ze Yang, Wei Wu, Can Xu, Xinnian Liang, Jiaqi Bai, Liran Wang, Wei Wang, and Z. Li. Styledgpt: Stylized response generation with pre-trained language models. In *EMNLP*, 2020.
- [22] Yizhe Zhang, S. Sun, Michel Galley, Yen-Chun Chen, Chris Brockett, Xiang Gao, Jianfeng Gao, Jingjing Liu, and W. Dolan. Dialogpt: Large-scale generative pre-training for conversational response generation. In ACL, 2020.
- [23] Tong Niu and Mohit Bansal. Polite dialogue generation without parallel data. *Transactions of the Association for Computational Linguistics*, 6:373–389, 2018.
- [24] Xiang Gao, Yizhe Zhang, Sungjin Lee, Michel Galley, Chris Brockett, Jianfeng Gao, and W. Dolan. Structuring latent spaces for stylized response generation. In *EMNLP/IJCNLP*, 2019.
- [25] M. Artetxe, Gorka Labaka, Eneko Agirre, and Kyunghyun Cho. Unsupervised neural machine translation. In *ICLR*, 2018.
- [26] Sandeep Subramanian, Guillaume Lample, Eric Michael Smith, Ludovic Denoyer, Marc'Aurelio Ranzato, and Y-Lan Boureau. Multiple-attribute text style transfer. *ArXiv*, abs/1811.00552, 2018.
- [27] Ning Dai, Jianze Liang, Xipeng Qiu, and X. Huang. Style transformer: Unpaired text style transfer without disentangled latent representation. In ACL, 2019.
- [28] Jianxin Lin, Yingce Xia, Yijun Wang, T. Qin, and Zhibo Chen. Image-to-image translation with multi-path consistency regularization. In *IJCAI*, 2019.
- [29] Ashish Vaswani, Noam Shazeer, Niki Parmar, Jakob Uszkoreit, Llion Jones, Aidan N. Gomez, L. Kaiser, and Illia Polosukhin. Attention is all you need. In *NIPS*, 2017.
- [30] Y. Wu, Yunli Wang, and Shujie Liu. A dataset for low-resource stylized sequence-to-sequence generation. In AAAI, 2020.
- [31] Sudha Rao and J. Tetreault. Dear sir or madam, may i introduce the yafc corpus: Corpus, benchmarks and metrics for formality style transfer. *ArXiv*, abs/1803.06535, 2018.
- [32] Yi Luan, Chris Brockett, W. Dolan, Jianfeng Gao, and Michel Galley. Multi-task learning for speaker-role adaptation in neural conversation models. In *IJCNLP*, 2017.
- [33] Junxian He, X. Wang, Graham Neubig, and Taylor Berg-Kirkpatrick. A probabilistic formulation of unsupervised text style transfer. *ArXiv*, abs/2002.03912, 2020.
- [34] Kalpesh Krishna, John Wieting, and Mohit Iyyer. Reformulating unsupervised style transfer as paraphrase generation. In *EMNLP*, pages 737–762, 2020.
- [35] Kishore Papineni, S. Roukos, T. Ward, and Wei-Jing Zhu. Bleu: a method for automatic evaluation of machine translation. In *ACL*, 2002.
- [36] J. Li, Michel Galley, Chris Brockett, Jianfeng Gao, and W. Dolan. A diversity-promoting objective function for neural conversation models. ArXiv, abs/1510.03055, 2016.

- [37] J. Devlin, Ming-Wei Chang, Kenton Lee, and Kristina Toutanova. Bert: Pre-training of deep bidirectional transformers for language understanding. In *NAACL-HLT*, 2019.
- [38] L. V. D. Maaten and Geoffrey E. Hinton. Visualizing data using t-sne. *Journal of Machine Learning Research*, 9:2579–2605, 2008.