

OPENVID-1M: A LARGE-SCALE HIGH-QUALITY DATASET FOR TEXT-TO-VIDEO GENERATION

Anonymous authors

Paper under double-blind review

ABSTRACT

Text-to-video (T2V) generation has recently garnered significant attention thanks to the large multi-modality model Sora. However, T2V generation still faces two important challenges: 1) Lacking a precise open sourced high-quality dataset. The previously popular video datasets, *e.g.* WebVid-10M and Panda-70M, overly emphasized large scale, resulting in the inclusion of many low-quality videos and short, imprecise captions. Therefore, it is challenging but crucial to collect a precise high-quality dataset while maintaining a scale of millions for T2V generation. 2) Ignoring to fully utilize textual information. Recent T2V methods have focused on vision transformers, using a simple cross attention module for video generation, which falls short of making full use of semantic information from text tokens. To address these issues, we introduce OpenVid-1M, a precise high-quality dataset with expressive captions. This open-scenario dataset contains over 1 million text-video pairs, facilitating research on T2V generation. Furthermore, we curate 433K 1080p videos from OpenVid-1M to create OpenVidHD-0.4M, advancing high-definition video generation. Additionally, we propose a novel Multi-modal Video Diffusion Transformer (MVDiT) capable of mining both structure information from visual tokens and semantic information from text tokens. Extensive experiments and ablation studies verify the superiority of OpenVid-1M over previous datasets and the effectiveness of our MVDiT.

1 INTRODUCTION

Text-to-video (T2V) generation, which aims to create a video sequence based on the condition of a text describing the video, is an emerging visual understanding task. Thanks to the significant advancements of large multi-modality model Sora (Brooks et al., 2024), T2V generation has recently garnered significant attention. For example, based on DiT (Peebles & Xie, 2023), OpenSora¹, OpenSoraPlan (Lab & etc., 2024) and recent works (Wang et al., 2023c; Lu et al., 2023) utilize the collected million-scale text-video datasets to reproduce Sora. However, these diffusion models (Ma et al., 2024a; Wang et al., 2023a; Lu et al., 2023; Chen et al., 2023c; Wang et al., 2023c) still faces two critical challenges: 1) *Lacking a precise high-quality video dataset.* Previously popular video datasets, such as WebVid-10M and Panda-70M, overly emphasized large scale, resulting in the inclusion of many low-quality videos and short, imprecise captions. Therefore, collecting a precise high-quality text-to-video dataset while maintaining a scale of millions is challenging but crucial for T2V generation. 2) *Ignoring to fully utilize textual information.* Recent T2V methods have focused on vision transformer (*e.g.*, STDiT in OpenSora), using a simple cross attention module, which falls short of making full use of semantic information from text tokens.

In this work, we curate a precise high-quality dataset named OpenVid-1M, which comprises over 1 million in-the-wild video clips, all with resolutions of at least 512×512 , accompanied by detailed captions. As shown in Figure 1, our OpenVid-1M has several characteristics: 1) *Superior in quantity:* Compared to specific-scenario datasets like UCF-101, which are typically tailored for *particular contexts with limited video clips*, our OpenVid-1M stands out as a million-level dataset designed for open scenarios, enhancing model generalization and enabling video generation across diverse scenes. 2) *Superior in visual quality:* OpenVid-1M is strictly selected from the aspects of aesthetics, temporal consistency, motion difference, and clarity assessment. We also curate OpenVidHD-0.4M to advance

¹<https://github.com/hpcaitech/Open-Sora>



Figure 1: **Comparison of OpenVid-1M to the existing text-to-video datasets.** Specific-scenario datasets like UCF-101 contain low resolution videos with simple captions (categories), WebVid-10M contains low-quality videos with watermarks and Panda-70M contains many flickering (or still) and blurry videos along with imprecise captions. In contrast, our OpenVid-1M contains a million high-quality video clips coupled with expressive and precise captions (we highlight nouns in green, verbs in blue, and easily overlooked details in purple).

research in high-definition video generation. Specifically, OpenVid-1M far outstrips the commonly-used WebVid-10M (Bain et al., 2021) in both *resolution and video quality*, as WebVid-10M includes low-quality, watermarked videos. Meanwhile, Panda-70M (Chen et al., 2024b) contains many videos with *low aesthetics, static, flickering, excessively dynamic or poor clarity*, whereas our OpenVid-1M is curated to ensure high-quality visuals across various aspects. 3) *Expressive in caption*: Specific-scenario datasets like UCF-101 use category labels as captions, while datasets like WebVid-10M and Panda-70M often have short, imprecise captions. In contrast, our OpenVid-1M provides expressive captions, enabling the generation of rich, coherent video content through the multimodal model LLaVA-v1.6-34b (Liu et al., 2024).

To address the second challenge, we propose a novel Multi-modal Video Diffusion Transformer (MVDiT). Unlike previous DiT architectures (Lab & etc., 2024; Ma et al., 2024a) that focus on modeling the visual content, our MVDiT features a parallel visual-text architecture to *mine both structure information from visual tokens and semantic information from text tokens* to improve the video quality. MVDiT extracts visual and text tokens, combines them into a multi-modal feature, and enhances token interaction through a self-attention module. Then, a multi-modal temporal-attention module ensures semantic and structural consistency, while a multi-head cross-attention module integrates text semantics into visuals.

Our contributions are threefold: 1) We introduce OpenVid-1M, a million-level high-quality dataset with expressive captions for facilitating video generation. 2) We validate OpenVid-1M on T2V task with two models, *i.e.* STDiT and our proposed MVDiT, which makes full use of semantic information from text tokens to improve visual quality. 3) We further demonstrate the superiority of OpenVid-1M on video restoration task.

2 RELATED WORK

Text-to-video Datasets. Existing text-to-video training datasets can be categorized into two classes: Specific-scenario and open-scenario. Specific-scenario datasets (Yu et al., 2023a; Yuan et al., 2024; Rossler et al., 2019; Soomro et al., 2012; Xiong et al., 2018; Siarohin et al., 2019) typically consist of a limited number of text-video pairs collected for specific contexts. For example, UCF-101 (Soomro et al., 2012) is an action recognition dataset which contains 101 classes and 13,320 videos in total. Taichi-HD (Siarohin et al., 2019) contains 2,668 videos recording a single person performing Taichi. ChronaMagic (Yuan et al., 2024) comprises 2,265 high-quality time-lapse videos with accompanying text descriptions. As a pioneering open-scenario T2V dataset, WebVid-10M (Bain et al., 2021) comprises 10.7 million text-video pairs with a total of 52K video hours. Panda-70M (Chen et al.,

Table 1: Data processing pipeline. The first three steps can be processed in parallel to enhance processing efficiency, while the subsequent steps are processed sequentially.

Pipeline	Tool	Computation Resources	Processing Time (hours)	Remark
Aesthetics score	LAION Aesthetics Predictor	32 A100	320	Get high aesthetics score set S_A
Temporal consistency	CLIP (Radford et al., 2021)	48 A100	173	Obtain moderate consistency set S_T
Motion difference	UniMatch (Xu et al., 2023)	48 A100	59	Obtain moderate amplitude of motion Set S_M
Intersection of qualified videos	Intersection	-	-	Obtain intersection: $S_I = S_A \cap S_T \cap S_M$
Clarity assessment	DOVER-Technical (Wu et al., 2023)	8 A100	25	Obtain clear and high-quality video set S
Clip extraction	Cascaded Cut Detector (Blattmann et al., 2023)	8 A100	30	Split multi-scene videos: $\tilde{S} = \text{Detector}(S)$
Video caption	LLaVA-v1.6-34b (Liu et al., 2023a)	8 A100	46	Obtain long captions for the videos

2024b) collects 70 million high-resolution and semantically coherent video samples. Recently, InternVid (Wang et al., 2023d) proposes a scalable approach for autonomously constructing a video-text dataset using large language models, resulting in 234 million video clips with text descriptions. However, WebVid-10M contains low-quality videos with watermarks, Panda-70M contains lots of static, flickering, low-clarity videos along with short captions, while InternVid primarily focuses on video understanding tasks. In contrast, our OpenVid-1M comprises over 1 million high-quality in-the-wild video clips, with 433K in 1080p resolution, accompanied by expressive captions.

Text-to-video Models. Current text-to-video generation methods can be divided into: UNet (Khachatrian et al., 2023; Ge et al., 2023; Wang et al., 2023a; Chen et al., 2023a; 2024a; Yu et al., 2023b; Zeng et al., 2023), and DiT based methods (Ma et al., 2024a; Chen et al., 2023c; Lu et al., 2023). UNet based methods have been widely studied. Modelscope (Wang et al., 2023a) introduces a spatio-temporal block and a multi-frame training strategy to enhance text-to-video synthesis, achieving State-of-the-Art (SOTA) results. VideoCrafter (Chen et al., 2024a) investigates the feasibility of leveraging low-quality videos and synthesized high-quality images to obtain a high-quality video model. DiT based video diffusion models have recently garnered significant attention. Sora (Brooks et al., 2024) revolutionizes video generation. Latte (Ma et al., 2024a) employs a simple and general video Transformer as the backbone to generate videos. Recently, OpenSora¹, trained based on a pretrained T2I model (Chen et al., 2023b) and a large text-to-video dataset, aims to reproduce Sora. In contrast to the previous DiT structures, we propose a novel MVDiT that features a parallel visual-text architecture, mining both structure information from visual tokens and semantic information from text tokens to improve the video quality.

3 CURATING OpenVid-1M

This section outlines the data processing steps in Table 1. OpenVid-1M is curated from ChronoMagic, CelebVHQ (Zhu et al., 2022), Open-Sora-plan (Lab & etc., 2024) and Panda². Since Panda is much larger than the others, here we primarily describe the filtering details on our downloaded Panda-50M.

Aesthetics Score. Visual aesthetics are crucial for video content satisfaction and pleasure. To enhance text-to-video generation, we filter out videos with low aesthetics scores using the LAION Aesthetics Predictor. This results in a subset S_A with the top 20% highest-scoring videos from Panda-50M. For the other three datasets, we select the top 90% to form subset S'_A .

Temporal Consistency. Video clips with temporal consistency are crucial for training. We use CLIP (Radford et al., 2021) to extract visual features and measure temporal consistency by analyzing cosine similarity between adjacent frames. Clips with high scores (nearly static) and low scores (frequent flickering) are filtered out, yielding a suitable subset, S_T , from Panda-50M. For the other datasets with good temporal consistency, no filtering is performed.

Motion Difference. We employ UniMatch (Xu et al., 2023) to assess optical flow as a motion difference score, selecting videos with smooth movement, since temporal consistency alone is insufficient to filter out high-speed objects that still maintain consistency. Videos with high flow scores, indicating rapid motion, are *unsuitable* for training. We retain clips with moderate flow scores to create a subset, S_M , featuring smooth movement from Panda-50M. For the other three datasets, we derive a subset, S'_M , without applying the remaining processing steps. Instead, we directly calculate the intersection of S'_A and S'_M to obtain $S' = S'_A \cap S'_M$, *i.e.*, Ours-0.4M illustrated in Figure 2.

²Since we can only download 50M, we refer to this version Panda-50M in this work.

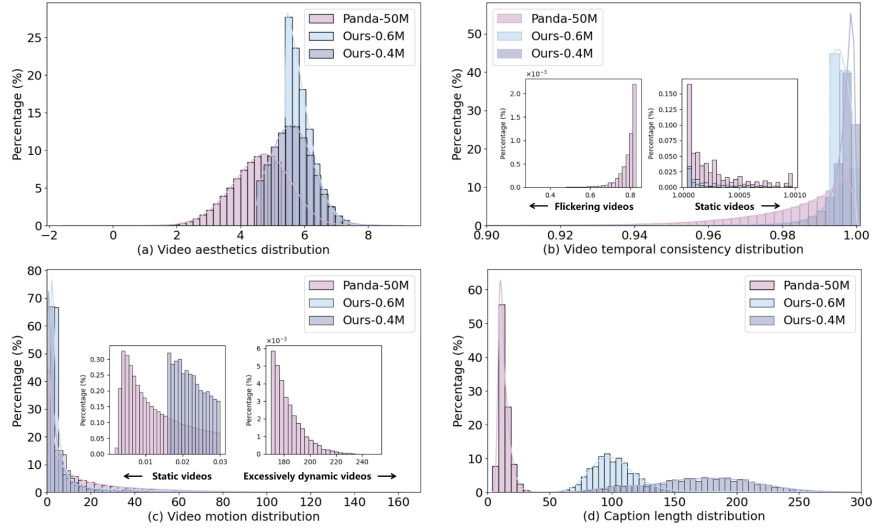


Figure 2: Comparisons on video statistics between OpenVid-1M and Panda-50M.

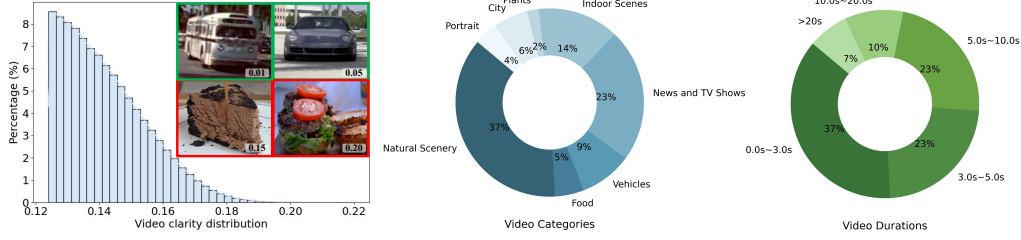


Figure 3: **Left:** Clarity distribution of OpenVid-1M. We also present 4 samples to visualize the clarity differences. Samples outlined in green contour are blurry with low clarity scores, while those outlined in red contour are clearer with high clarity. **Middle & Right:** OpenVid-1M contains diverse distributions of video category and duration.

Clarity Assessment. High-clarity videos are essential for T2V generation. Since Panda-50M contains many blurry clips, we filter those with very low clarity, as shown in Figure 3. We calculate the intersection of the three sets from Panda to obtain $S_I = S_A \cap S_T \cap S_M$, resulting in aesthetically pleasing, stable videos with smooth movement. Using the DOVER (Wu et al., 2023) model, we estimate the DOVER-Technical score for each clip in S_I and retain high-clarity videos with clean textures. Finally, we select the top 30% of clips with the highest scores to form the video set S .

Clip Extraction. Beyond the aforementioned steps, some video clips may contain multiple scenes, thus we introduce the Cascaded Cut Detector (Blattmann et al., 2023) to split multi-scene clips in S to achieve clip extraction, ensuring each contains only one scene. After clip extraction, we obtain \tilde{S} from Panda-50M, *i.e.*, Ours-0.6M illustrated in Figure 2.

Video Caption. As highlighted in Sora technical report, detailed captions greatly benefit video generation. After obtaining the video clip set, we recaption them using large multimodal model, LLaVA-v1.6-34b (Liu et al., 2023a), to create expressive descriptions. Since CelebVHQ lacks captions, we also provide captions for its video clips. Figure 2(d) compares the length of our prompts with those in Panda-50M, showing our expressive prompts offer a significant advantage by providing richer semantic information. We compile our high-quality dataset, OpenVid-1M (*i.e.*, Ours-0.6M + Ours-0.4M). Additionally, we meticulously select 1080p videos from OpenVid-1M to construct OpenVidHD-0.4M, *advancing the High-Definition (HD) video generation within the community.*

4 DATA PROCESSING AND STATISTICAL COMPARISON

Data Processing Differences against SVD (Blattmann et al., 2023). Our data processing pipeline draws inspiration from the SVD pipeline, yet several distinctions exist: 1) *Visual quality evaluation:*

Table 2: Comparisons with previous text-to-video datasets. Our OpenVid-1M is a *million-level, high-quality and open-scenario* video dataset for training high-fidelity text-to-video models.

Dataset	Scenario	Video clips	Average length (seconds)	Duration (hours)	Resolution	Caption
UCF101	Action	13K	7.2	2.7	320×240	N/A
Taichi-HD	Human	3K	-	-	256×256	N/A
SkyTimelapse	Sky	35K	-	-	640×360	N/A
FaceForensics++	Face	1K	-	-	Diverse	N/A
WebVid	Open	10M	18.7	52k	596×336	Short
ChronoMagic	Metamorphic	2K	11.4	7	Diverse	Long
CelebVHQ	Portrait	35K	6.6	65	512×512	N/A
OpenSoraPlan-V1.0	Open	400K	24.5	274	512×512	Long
Panda	Open	70M	8.5	166k	Diverse	Short
OpenVid-1M (Ours)	Open	1M	7.2	2.1k	Diverse	Long
OpenVidHD-0.4M (Ours)	Open	433K	9.6	1.2k	1920×1080	Long

Both SVD and our OpenVid-1M utilize an aesthetic predictor to retain highly aesthetic videos. Additionally, OpenVid-1M integrates the recent model DOVER (Wu et al., 2023) to assess the video clarity, preserving high-quality videos with clean textures. 2) *Motion evaluation*: SVD utilizes the traditional Farneback optical flow method and RAFT (Teed & Deng, 2020) to estimate optical flows. In contrast, OpenVid-1M adopts a more efficient UniMatch (Xu et al., 2023) to achieve better optical flows, addressing not only static videos but also those with fast movements. 3) *Time consistency evaluation*: SVD employs clip extraction solely to prevent sudden video changes, whereas OpenVid-1M additionally removes flicker videos. 4) *Processing efficiency*: SVD initially extracts video clips and then filters from a large pool, while OpenVid-1M first selects high-quality videos and then extracts clips, significantly enhancing processing efficiency. Finally, OpenVid-1M will be made publicly available, while the training dataset in SVD is not.

Comparison with Panda-50M. The statistical comparisons between OpenVid-1M and Panda-50M are illustrated in Figure 2. 1) *Video Aesthetics Distribution*: Our subsets Ours-0.6M and Ours-0.4M exhibit higher aesthetics scores compared to Panda-50M, suggesting superior visual quality. 2) *Video Motion Distribution*: Our subsets display a higher proportion of videos with moderate motion, implying smoother and more consistent motion. Conversely, Panda-50M appears to contain numerous videos with flickering and static scenes. 3) *Video Temporal Consistency Distribution*: Our subsets exhibit a more balanced distribution of moderate temporal consistency values, whereas Panda-50M includes videos with either static or excessively dynamic motion. 4) *Caption Length Distribution*: Our subsets feature significantly longer captions than Panda-50M, providing richer semantic information. Overall, OpenVid-1M demonstrates superior quality and descriptive richness, particularly in aesthetics, motion, temporal consistency, caption length and clarity as well.

Comparisons with Other Text-to-video Datasets. We compare our OpenVid-1M and OpenVidHD-0.4M to several previous datasets in Table 2. We also present video categories and durations statistics of OpenVid-1M in Figure 3. As shown, OpenVid-1M is a *million-scale, high-quality and open-scenario* video dataset designed for training high-fidelity text-to-video models. Specifically, OpenVid-1M consists of 1,019,957 clips, averaging 7.2 seconds each, with a total video length of 2,051 hours. Compared to previous million-level datasets, WebVid-10M contains low-quality videos with watermarks and Panda-70M contains many still, flickering, or blurry videos along with short captions. In contrast, our OpenVid-1M contains high-quality, clean videos with dense and expressive captions generated by the large multimodal model LLaVA-v1.6-34b. Additionally, compared to previous high-quality datasets that are usually designed for specific scenarios with limited video clips, our OpenVid-1M is a large-scale dataset for open scenarios, including portraits, scenic views, cityscapes, metamorphic content, *etc.*

5 METHOD

Inspired by MMDiT (Esser et al., 2024), we propose a Multi-modal Video Diffusion Transformer (MVDiT) architecture. Shown in Figure 4, its architecture diverges from prior methods (Lab & etc., 2024; Ma et al., 2024a) by emphasizing a parallel visual-text structure for mining both structure from visual tokens and semantic from text tokens. Each MVDiT layer encompasses four steps: Initial extraction of visual and linguistic features, integration of a novel Multi-Modal Temporal-Attention module for improved temporal consistency, facilitation of interaction via Multi-Modal Self-Attention and Multi-Head Cross-Attention modules, and subsequent forwarding to the final feedforward layer.

5.1 FEATURE EXTRACTION

Given a video clip, we adopt a pre-trained variational autoencoder to encode input video clip into features in latent space. After being corrupted by noise, the obtained video latent is input into a 3D patch embedder to model the temporal information. Then, we add positional encodings and flatten patches of the noised video latent to a patch encoding sequence $\mathbf{X} \in \mathbb{R}^{T \times C \times HW}$. Following Chen et al. (2023b), We input the text prompts into the T5 large language model (Raffel et al., 2020) for conditional feature extraction. Then, we embed the text encoding to match the channel dimension of the visual tokens to obtain the text tokens $\hat{\mathbf{Y}} \in \mathbb{R}^{C \times L}$, where L represents the length of the text tokens. Finally, we take the text and noised visual tokens as input of MVDiT.

5.2 MULTI-MODAL VIDEO DIFFUSION TRANSFORMER

Multi-Modal Self-Attention Module. We design a Multi-Modal Self-Attention (MMSA) module. Text tokens $\hat{\mathbf{Y}}$ are repeated by T times along the temporal dimension to generate $\mathbf{Y} \in \mathbb{R}^{T \times C \times L}$. We adopt adaptive layer normalization both in text branch and visual branch to encode timestep information into the model. Then, we concatenate the visual tokens with text tokens to generate the multi-modal feature $\mathbf{F}^s \in \mathbb{R}^{T \times C \times (HW+L)}$, which is input into the MMSA module containing a Self-Attention Layer (SAL):

$$\mathbf{F}_{\text{SAL}}^s = \text{SAL}(\text{Concat}(\text{AdaLN}(\mathbf{X}, \mathbf{t}_1), \text{AdaLN}(\mathbf{Y}, \mathbf{t}_1))) \quad (1)$$

$$\text{AdaLN}(\mathbf{X}, \mathbf{t}_1) = \gamma_1^1 \text{LayerNorm}(\mathbf{X}) + \beta_1^1. \quad (2)$$

The self-attention operation is conducted to promote the interaction between visual tokens and text tokens in each frame, which can be implemented easily with matrix multiplication. Notably, since each video frame is paired with a unique text prompt, the text tokens vary across frames after the SAL, where they receive structural information from different frames. Then, we split the visual tokens and text tokens from the enhanced multi-modal features. Following Chen et al. (2023b), we also regress dimension-wise scaling parameter α , which is applied before residual connections within the Transformer block. It can be formulated as follows:

$$\mathbf{X}_{\text{SAL}}^s, \mathbf{Y}_{\text{SAL}}^s = \text{Split}(\mathbf{F}_{\text{SAL}}^s), \mathbf{X}^s = \mathbf{X} + \alpha_1^1 \mathbf{X}_{\text{SAL}}^s, \mathbf{Y}^s = \mathbf{Y} + \alpha_1^2 \mathbf{Y}_{\text{SAL}}^s. \quad (3)$$

Multi-Modal Temporal-Attention Module. After obtaining the enhanced visual features and text features, we build a Multi-Modal Temporal-Attention (MMTA) module on the top of the MMSA to efficiently capture temporal information. Unlike the temporal attention used in previous methods (Lab & etc., 2024; Ma et al., 2024a), we consider capturing temporal information from both the text features and the visual features. Specifically, we concatenate the tokens from two branches to obtain the multi-modal feature $\mathbf{F}^t \in \mathbb{R}^{T \times C \times (HW+L)}$. We then input \mathbf{F}^t into the MMTA module, where a Temporal-Attention Layer (TAL) is used to conduct communication along the temporal dimension:

$$\mathbf{X}_{\text{TAL}}^t, \mathbf{Y}_{\text{TAL}}^t = \text{Split}(\text{TAL}(\text{Concat}(\text{AdaLN}(\mathbf{X}^s, \mathbf{t}_2), \text{AdaLN}(\mathbf{Y}^s, \mathbf{t}_2)))), \quad (4)$$

$$\mathbf{X}^t = \mathbf{X}^s + \alpha_2^1 \mathbf{X}_{\text{TAL}}^t, \mathbf{Y}^t = \mathbf{Y}^s + \alpha_2^2 \mathbf{Y}_{\text{TAL}}^t. \quad (5)$$

This design enables the model to learn both structural temporal consistency from visual information and semantic temporal consistency from textual information. For simplicity, temporal positional embedding is omitted.

Multi-Head Cross-Attention Module. While the MMSA module merges tokens from both modalities for attention, T2V still requires an explicit process to embed semantic information from text

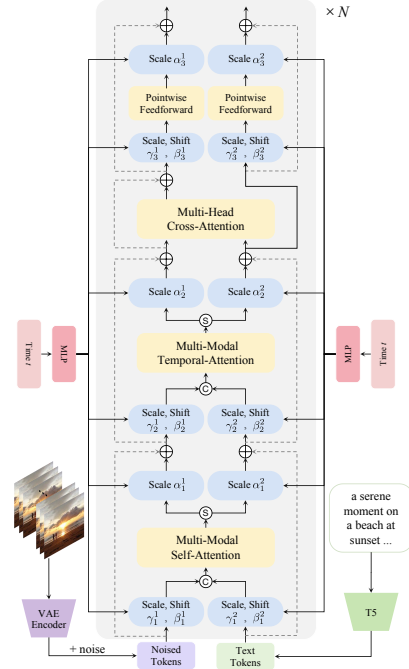


Figure 4: **Overview of MVDiT** with parallel visual-text architecture. Concatenation is indicated by $\textcircled{+}$ and split is indicated by $\textcircled{-}$.

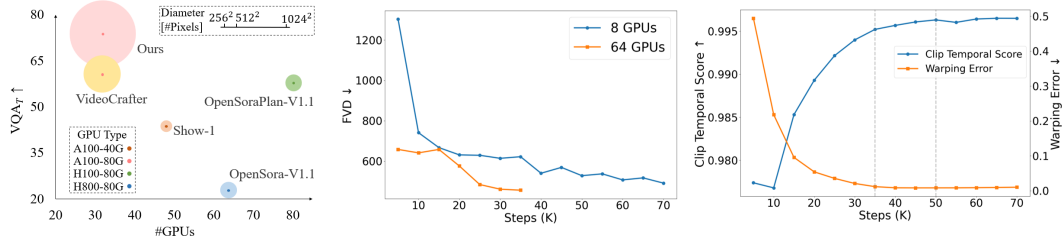


Figure 5: **Left:** Comparison with SOTA T2V models on VQA_T , GPU type and resolution. The color of the middle dot in each circle indicates GPU type, and circle diameter represents video resolution. **Middle:** Curves of FVD with different number of GPUs. More GPUs accelerates the model’s convergence. **Right:** Curves of clip temporal score and warping error. Our T2V model typically starts to stabilize at 35K steps and achieves temporal consistency around 50K steps.

tokens into visual tokens. The absence of semantic information may impair video generation performance. Therefore, we introduce a Cross-Attention Layer (CAL) to facilitate direct communication between text and visual tokens. Specifically, we take the flattened visual tokens $\mathbf{X}^t \in \mathbb{R}^{T \times C \times HW}$ as Query and text tokens $\mathbf{Y}^t \in \mathbb{R}^{T \times C \times L}$ as Key and Value, and input them into a cross-attention layer:

$$\mathbf{X}^c = \text{CAL}(\mathbf{X}^t, \mathbf{Y}^t) + \mathbf{X}^t. \quad (6)$$

Afterward, both the visual and text tokens are passed through a feedforward layer. Since a single MVDiT layer updates both token types, this process can be repeated iteratively to enhance video generation performance. After N iterations, the final visual feature is used to predict noise and covariance at time t . Our MVDiT is inspired by MMDiT, whose effectiveness has been thoroughly validated. Importantly, our work is the first to emphasize a parallel visual-text structure for extracting structural information from visual tokens and semantic information from text tokens in T2V generation.

6 EXPERIMENTS

6.1 EXPERIMENTAL SETTINGS

Datasets and Evaluation Metrics. We adopt proposed OpenVid-1M to train our MVDiT. OpenVidHD-0.4M is used further for HD video generation. WebVid-10M and Panda-50M are adopted for dataset comparisons. We evaluate our model on public benchmark in Liu et al. (2023b), which evaluates text-to-video generation model based on visual quality, text-video alignment and temporal consistency. Specifically, we adopt aesthetic score (VQA_A) and technical score (VQA_T) for video quality assessment. We evaluate the alignment of input text and generated video in two aspects, including image-video consistency (SD_score) and text-text consistency (Blip_bleu). We also evaluate temporal consistency of generated video with warping error and semantic consistency (Clip_temp_score).

Implementation Details. We use Adam (Kingma & Ba, 2014) as optimizer, and the learning rates is set to $2e - 5$. We sample video clips containing 16 frames at 3-frame intervals in each iteration. We adopt random horizontal flips and random crop to augment the clips during the training stage. All experiments are conducted on NVIDIA A100 80G GPUs. We adopt PixArt- α (Chen et al., 2023b) for weight initialization and employ T5 model as the text encoder. The training process starts with 256×256 models, whose weights are then used to train 512×512 models, and these in turn serve as pretrained weights for 1024×1024 models. Starting with low-resolution training equips the model with coarse-grained modeling capabilities, while subsequent high-resolution finetuning enhances its ability to capture fine details. This staged approach reduces both computational cost and overall training time compared to directly starting with high-resolution training.

6.2 COMPARISON WITH STATE-OF-THE-ART MODELS

In this section, we evaluate our method’s performance and compare it with other models. For each model, we employ a consistent set of 700 prompts from Liu et al. (2023b) to generate videos. Metrics from Liu et al. (2023b) is used to evaluate the quality of generated videos.

Quantitative Evaluation. The comparison between our method and others is summarized in Table 3 and Figure 5. Our model achieves the highest VQA_A (73.46%) and VQA_T (68.58%), indicating superior video aesthetics and clarity. Additionally, it achieves the second best Blip_bleu

Table 3: Comparison with state-of-the-art text-to-video generation methods. The best results are marked in **bold**, while the second best ones are underscored.

Method	Resolution	Training Data	VQA _A ↑	VQA _T ↑	Blip_bleu↑	SD_score↑	Clip_temp_score↑	Warping_error↓
Lavie (Wang et al., 2023c)	512×320	Vimeo25M	63.77	42.59	22.38	68.18	99.57	0.0089
Show-1 (Zhang et al., 2023)	576×320	WebVid-10M	23.19	44.24	23.24	68.42	99.77	0.0067
OpenSora-V1.1	512×512	Self collected-10M	22.04	23.62	23.60	67.66	99.66	0.0170
OpenSoraPlan-V1.1 (Lab & etc., 2024)	512×512	Self collected-4.8M	51.16	58.19	23.21	68.43	<u>99.95</u>	<u>0.0026</u>
Latte (Ma et al., 2024a)	512×512	Self collected-330K	55.46	48.93	22.39	68.06	99.59	0.0203
VideoCrafter (Chen et al., 2023a)	1024×576	WebVid-10M; Laion-600M	<u>66.18</u>	58.93	22.17	68.73	99.78	0.0295
Modelscope (Wang et al., 2023b)	1280×720	Self collected-Billions	40.06	32.93	22.54	67.93	99.74	0.0162
Pika	1088×612	Unknown	59.09	<u>64.96</u>	21.14	<u>68.57</u>	99.97	0.0006
Ours	1024×1024	OpenVid-1M	73.46	68.58	<u>23.45</u>	68.04	99.87	0.0052

Table 4: Comparisons with previous representative text-to-video training datasets. The STDiT model used in OpenSora is adopted and kept the same for all of the cases. For fair comparison, training iterations are selected at the same step (50K) for fair comparison. All models with 256×256 resolution are adequately trained on 32 A100 GPUs for at least 14 days to reach 50K iterations.

Resolution	Training Data	VQA _A ↑	VQA _T ↑	Blip_bleu↑	SD_score↑	Clip_temp_score↑	Warping_error↓
256×256	WebVid-10M (Bain et al., 2021)	13.40	13.34	23.45	67.64	99.62	0.0138
256×256	Panda-50M (Chen et al., 2024b)	17.08	9.60	24.06	67.47	99.60	0.0200
256×256	OpenVid-1M (Ours)	17.78	12.98	24.93	67.77	99.75	0.0134
1024×1024	WebVid-10M (4× Super-resolution)	69.26	65.74	23.15	67.60	99.64	0.0137
1024×1024	Panda-50M (4× Super-resolution)	63.25	53.21	23.60	67.44	99.57	0.0163
1024×1024	OpenVidHD-0.4M (Ours)	73.46	68.58	23.45	68.04	99.87	0.0052



Figure 6: Visual comparison of different T2V generation models. Please zoom in for more details.

(23.45%), demonstrating its good ability on prompt understanding. Overall, our model shows robust performance across various metrics, demonstrating the superiority of our OpenVid-1M, highlighting its effectiveness in text-to-video generation tasks.

The comparison between OpenVid-1M and previous representative text-to-video training datasets is listed in Table 4. We adopt STDiT model used in OpenSora for all of the cases. In 256×256 resolution, the model trained with our OpenVid-1M generates the best scores across all metrics except VQA_T. This is reasonable, as the low resolution of the videos prevents showcasing the high quality of OpenVid-1M. The similar conclusion can be found in 1024×1024 resolution results, indicating the superiority of OpenVid-1M in generating high-quality videos. Moreover, our OpenVidHD-0.4M can be directly used to train high-definition (e.g., 1024×1024) videos, whereas WebVid-10M cannot and Panda-50M has not yet undergone resolution- and quality-level filtering. To compare results at 1024×1024 resolution, we use $\times 4$ video super-resolution to generate 1024×1024 videos from models trained on WebVid-10M and Panda-50M. Clearly, training with our OpenVidHD-0.4M yields better scores than combining other datasets with super-resolution.

Qualitative Evaluation. Visual comparisons are shown in Figure 6. The first column demonstrates that our model generates clearer, more aesthetically pleasing and more detailed videos due to our high-resolution OpenVid-1M. In the second example, our model demonstrates a strong ability on prompt understanding, accurately depicting the ‘android’ and ‘surrounded by colorful Easter eggs’ from the text. In the third column, unrealistic dust appears in front of the car in videos from Lavie and

Table 5: Quantitative comparison of models trained on different datasets for **video restoration**.

Method	Training Dataset	Dataset Size	PSNR \uparrow	SSIM \uparrow	LPIPS \downarrow	DOVER \uparrow	E $^*_{warp} \downarrow$
Upscale-A-Video (CVPR 2024)	WebVid, YouTube	$\sim 370K$	23.43	0.6195	0.2731	0.4863	0.00532
Ours	OpenVidHD-0.4M	$\sim 130K$	23.49	0.7165	0.2015	0.5351	0.00283



Figure 7: Visual comparison of restoring low-resolution (LR) video from UDM10 (Tao et al., 2017).

Table 6: Ablations on different resolutions, architectures and training data. For models trained with 256×256 resolution, training iterations are selected at the similar steps for fair comparison. ‘Pretrained Weight’ means initializing with a corresponding pretrained model, *e.g.*, ‘MVDiT-256’ indicates that the MVDiT model with 256×256 resolution is used as the pretrained weight.

Model	Resolution	Training Data	Pretrained Weight	VQA $_A$ \uparrow	VQA $_T$ \uparrow	Blip_bleu \uparrow	SD_score \uparrow	Clip_temp_score \uparrow	Warping_error \downarrow
STDiT	256×256	Ours-0.4M	PixArt- α	11.11	12.46	24.55	67.96	99.81	0.0105
STDiT	512×512	Ours-0.4M	STDiT-256	65.15	59.57	23.73	68.24	99.80	0.0089
MVDiT	256×256	Ours-0.4M	PixArt- α	22.39	14.15	23.72	67.73	99.71	0.0091
MVDiT	256×256	OpenVid-1M	PixArt- α	24.87	14.57	24.01	67.64	99.75	0.0081
MVDiT	512×512	OpenVid-1M	MVDiT-256	66.65	63.96	24.14	68.31	99.83	0.0008

VideoCrafter, while our model better captures the ‘kicking up dust’, highlighting its superior motion quality. We emphasize our method’s ability to generate clearer and more aesthetically pleasing videos compared to closed-source commercial product Pika, which are trained on much larger datasets and with more computational resources. Figure 5 presents a comprehensive analysis of the proposed model’s performance against SOTA T2V models across various metrics.

Video Restoration. We further demonstrate the superiority of OpenVidHD-0.4M on the video restoration task. As shown in Table 5, we used OpenVidHD-0.4M to synthesize 130K training samples to train a video restoration model I2VGen-XL for arbitrary-resolution super-resolution, comparing it with the SOTA video restoration method, Upscale-A-Video (Zhou et al., 2024). The results show that our model outperforms across all metrics (both in fidelity and perception), demonstrating that OpenVidHD-0.4M significantly improves performance, even without task-specific design optimizations, due to its high quality. The visual comparison in Figure 7 shows that the model trained with OpenVidHD-0.4M produces clearer textures and more accurate structures.

6.3 ABLATION STUDY

Ablations on Resolution, Architectures and Training Data. Results are depicted in Table 6. We can draw the following conclusions: 1) Higher resolution leads to better metric scores. 2) The proposed MVDiT further improves both VQA $_A$ and VQA $_T$ compared to STDiT, indicating higher video quality and greater diversity. 3) More high-quality training data results in better metric scores.

Ablations on Data Processing Steps. We then discuss effectiveness of each data processing step in OpenVid-1M, shown in Table 7: 1) Temporal screening improves Clip_temp_score and warping_error, enhancing temporal consistency. 2) Screening for aesthetics, temporal and motion boosts VQA $_A$, VQA $_T$, and Blip_bleu, suggesting better aesthetics and text understanding in generated videos. 3) Screening for clarity significantly improves VQA $_A$ and VQA $_T$. 4) Combining all four steps yields the highest scores in most metrics.


Human Preference on Captions. In Table 8, we compare Panda’s short captions with our generated long captions on 1, 117 validation samples, evaluated by 10 volunteers. Volunteers assessed captions across four criteria: (1) *Omission*: missing key elements, (2) *Hallucinations*: imagined elements, (3) *Distortion*: accuracy of attributes like color and size, and (4) *Temporal mismatch*: accuracy of event sequences. Each pair was rated from 1 to 5 (higher is better), and preferences were recorded. The results show: (1) The long captions provide richer descriptions, particularly in element accuracy and temporal events. (2) Though some hallucinations occur, accurate descriptions dominate. (3) Both captions can still be improved in modeling motion. (4) Long captions are strongly preferred overall.

Table 7: Ablation studies on the effectiveness of each data processing step. The number of training data (0.6M), training iterations (50K) and resolution (256×256) for each setting are kept the same.

Settings				VQA _A ↑	VQA _T ↑	Blip_bleu↑	SD_score↑	Clip_temp_score↑	Warping_error↓
Aesthetics	Temporal	Motion	Clarity						
✓				19.48	10.39	24.07	67.61	99.70	0.0137
	✓			20.40	10.90	23.31	67.57	99.73	0.0113
		✓		16.78	9.39	23.91	67.44	99.58	0.0217
✓	✓	✓		20.32	11.42	24.43	67.62	99.71	0.0123
✓	✓	✓	✓	30.26	14.05	23.43	67.66	99.81	0.0081

Table 8: Evaluation of human preference on captions over 1, 117 samples and 10 volunteers.

	Omission	Hallucinations	Distortion	Temporal Mismatch	Mean	Preference
Panda’s short captions	3.18	4.29	3.84	3.53	3.71	19.25%
Our generated long captions	4.53	4.08	4.28	3.99	4.22	80.75%

Figure 8: **Left:** Similarity for different attention values at different timesteps. **Right:** We compare the generation quality between accelerated model and original model at 1024 resolution.

Acceleration for HD Video Generation. Diffusion models, though powerful, often suffer from high computational costs and slow inference, especially for high-definition video generation. This is due to the sequential denoising process and attention computation, which has an $O(L^2)$ complexity based on token length L . Inspired by Ma et al. (2024b), we observed significant temporal consistency in attention values between consecutive steps of the reverse denoising steps (Figure 8), revealing redundancy. These values can be cached and reused to accelerate denoising without retraining. Specifically, at timestep t , attention values are computed normally. At $t - 1$, cached values for Self-Attention, Temporal-Attention, Cross-Attention, and Feedforward layers are reused, repeating this process every two steps. As shown in Figure 8, this method achieves up to a $1.7 \times$ speedup at 1024 resolution, with minimal quality impact. This indicates that diffusion models trained on OpenVidHD-0.4M can be accelerated efficiently without compromising quality.

7 CONCLUSION

In this work, we propose OpenVid-1M, a novel precise high-quality datasets for text-to-video generation. Comprising over 1 million high-resolution video clips paired with expressive language descriptions, this dataset aims to facilitate the creation of visually compelling videos. To ensure the inclusion of high-quality clips, we designed an automated pipeline that prioritizes aesthetics, temporal consistency, and fluid motion. Through clarity assessment and clip extraction, each video clip contains a single clear scene. Additionally, we curate OpenVidHD-0.4M, a subset of OpenVid-1M for advancing high-definition video generation. Furthermore, we propose a novel Multi-modal Video Diffusion Transformer (MVDiT) capable of achieving superior visually compelling videos, making full use of our powerful dataset. Extensive experiments and ablative analyses affirm the efficacy of OpenVid-1M compared to prior famous datasets, including WebVid-10M and Panda-50M.

Limitations. Despite advancements in T2V generation, our model, like previous SOTA models, also faces limitations in modeling the physical world. It sometimes struggles with intricate dynamics and motions of natural scenes, leading to unrealistic videos. We believe that with more high-quality training data, our model could be further scaled up and enhanced to handle such limitation.

REFERENCES

- Max Bain, Arsha Nagrani, Gül Varol, and Andrew Zisserman. Frozen in time: A joint video and image encoder for end-to-end retrieval. In *Proceedings of the IEEE/CVF International Conference on Computer Vision*, pp. 1728–1738, 2021.
- Andreas Blattmann, Tim Dockhorn, Sumith Kulal, Daniel Mendelevitch, Maciej Kilian, Dominik Lorenz, Yam Levi, Zion English, Vikram Voleti, Adam Letts, Varun Jampani, and Robin Rombach. Stable video diffusion: Scaling latent video diffusion models to large datasets. *arXiv preprint arXiv:2311.15127*, 2023.
- Tim Brooks, Bill Peebles, Connor Holmes, Will DePue, Yufei Guo, Li Jing, David Schnurr, Joe Taylor, Troy Luhman, Eric Luhman, Clarence Ng, Ricky Wang, and Aditya Ramesh. Video generation models as world simulators. 2024. URL <https://openai.com/research/video-generation-models-as-world-simulators>.
- Haoxin Chen, Menghan Xia, Yingqing He, Yong Zhang, Xiaodong Cun, Shaoshu Yang, Jinbo Xing, Yaofang Liu, Qifeng Chen, Xintao Wang, et al. Videocrafter1: Open diffusion models for high-quality video generation. *arXiv preprint arXiv:2310.19512*, 2023a.
- Haoxin Chen, Yong Zhang, Xiaodong Cun, Menghan Xia, Xintao Wang, Chao Weng, and Ying Shan. Videocrafter2: Overcoming data limitations for high-quality video diffusion models. *arXiv preprint arXiv:2401.09047*, 2024a.
- Junsong Chen, Jincheng Yu, Chongjian Ge, Lewei Yao, Enze Xie, Yue Wu, Zhongdao Wang, James Kwok, Ping Luo, Huchuan Lu, and Zhenguo Li. Pixart- α : Fast training of diffusion transformer for photorealistic text-to-image synthesis, 2023b.
- Shoufa Chen, Mengmeng Xu, Jiawei Ren, Yuren Cong, Sen He, Yanping Xie, Animesh Sinha, Ping Luo, Tao Xiang, and Juan-Manuel Perez-Rua. Gentrion: Delving deep into diffusion transformers for image and video generation. *arXiv preprint arXiv:2312.04557*, 2023c.
- Tsai-Shien Chen, Aliaksandr Siarohin, Willi Menapace, Ekaterina Deyneka, Hsiang-wei Chao, Byung Eun Jeon, Yuwei Fang, Hsin-Ying Lee, Jian Ren, Ming-Hsuan Yang, et al. Panda-70m: Captioning 70m videos with multiple cross-modality teachers. *arXiv preprint arXiv:2402.19479*, 2024b.
- Patrick Esser, Sumith Kulal, Andreas Blattmann, Rahim Entezari, Jonas Müller, Harry Saini, Yam Levi, Dominik Lorenz, Axel Sauer, Frederic Boesel, et al. Scaling rectified flow transformers for high-resolution image synthesis. *arXiv preprint arXiv:2403.03206*, 2024.
- Songwei Ge, Seungjun Nah, Guilin Liu, Tyler Poon, Andrew Tao, Bryan Catanzaro, David Jacobs, Jia-Bin Huang, Ming-Yu Liu, and Yogesh Balaji. Preserve your own correlation: A noise prior for video diffusion models. In *Proceedings of the IEEE/CVF International Conference on Computer Vision*, pp. 22930–22941, 2023.
- Levon Khachatryan, Andranik Movsisyan, Vahram Tadevosyan, Roberto Henschel, Zhangyang Wang, Shant Navasardyan, and Humphrey Shi. Text2video-zero: Text-to-image diffusion models are zero-shot video generators. In *Proceedings of the IEEE/CVF International Conference on Computer Vision*, pp. 15954–15964, 2023.
- Diederik P Kingma and Jimmy Ba. Adam: A method for stochastic optimization. *arXiv preprint arXiv:1412.6980*, 2014.
- PKU-Yuan Lab and Tuzhan AI etc. Open-sora-plan, apr 2024. URL <https://doi.org/10.5281/zenodo.10948109>.
- Haotian Liu, Chunyuan Li, Qingyang Wu, and Yong Jae Lee. Visual instruction tuning. In *Advances in Neural Information Processing Systems*, 2023a.
- Haotian Liu, Chunyuan Li, Yuheng Li, Bo Li, Yuanhan Zhang, Sheng Shen, and Yong Jae Lee. Llava-next: Improved reasoning, ocr, and world knowledge, January 2024. URL <https://llava-vl.github.io/blog/2024-01-30-llava-next/>.

- Yaofang Liu, Xiaodong Cun, Xuebo Liu, Xintao Wang, Yong Zhang, Haoxin Chen, Yang Liu, Tieyong Zeng, Raymond Chan, and Ying Shan. Evalcrafter: Benchmarking and evaluating large video generation models. *arXiv preprint arXiv:2310.11440*, 2023b.
- Haoyu Lu, Guoxing Yang, Nanyi Fei, Yuqi Huo, Zhiwu Lu, Ping Luo, and Mingyu Ding. Vdt: General-purpose video diffusion transformers via mask modeling. In *The Twelfth International Conference on Learning Representations*, 2023.
- Xin Ma, Yaohui Wang, Gengyun Jia, Xinyuan Chen, Ziwei Liu, Yuan-Fang Li, Cunjian Chen, and Yu Qiao. Latte: Latent diffusion transformer for video generation. *arXiv preprint arXiv:2401.03048*, 2024a.
- Xinyin Ma, Gongfan Fang, and Xinchao Wang. Deepcache: Accelerating diffusion models for free. In *Proceedings of the IEEE/CVF Conference on Computer Vision and Pattern Recognition*, pp. 15762–15772, 2024b.
- William Peebles and Saining Xie. Scalable diffusion models with transformers. In *Proceedings of the IEEE/CVF International Conference on Computer Vision*, pp. 4195–4205, 2023.
- Alec Radford, Jong Wook Kim, Chris Hallacy, Aditya Ramesh, Gabriel Goh, Sandhini Agarwal, Girish Sastry, Amanda Askell, Pamela Mishkin, Jack Clark, Gretchen Krueger, and Ilya Sutskever. Learning transferable visual models from natural language supervision. In *International Conference on Machine Learning*. PMLR, 2021.
- Colin Raffel, Noam Shazeer, Adam Roberts, Katherine Lee, Sharan Narang, Michael Matena, Yanqi Zhou, Wei Li, and Peter J Liu. Exploring the limits of transfer learning with a unified text-to-text transformer. *Journal of machine learning research*, 21(140):1–67, 2020.
- Andreas Rossler, Davide Cozzolino, Luisa Verdoliva, Christian Riess, Justus Thies, and Matthias Nießner. Faceforensics++: Learning to detect manipulated facial images. In *Proceedings of the IEEE/CVF international conference on computer vision*, pp. 1–11, 2019.
- Aliaksandr Siarohin, Stéphane Lathuilière, Sergey Tulyakov, Elisa Ricci, and Nicu Sebe. First order motion model for image animation. *Advances in neural information processing systems*, 32, 2019.
- Khurram Soomro, Amir Roshan Zamir, and Mubarak Shah. Ucf101: A dataset of 101 human actions classes from videos in the wild. *arXiv preprint arXiv:1212.0402*, 2012.
- Xin Tao, Hongyun Gao, Renjie Liao, Jue Wang, and Jiaya Jia. Detail-revealing deep video super-resolution. In *Proceedings of the IEEE international conference on computer vision*, pp. 4472–4480, 2017.
- Zachary Teed and Jia Deng. Raft: Recurrent all pairs field transforms for optical flow. In *European Conference Computer Vision*. Springer, 2020.
- Jiuniu Wang, Hangjie Yuan, Dayou Chen, Yingya Zhang, Xiang Wang, and Shiwei Zhang. Modelscope text-to-video technical report. *arXiv preprint arXiv:2308.06571*, 2023a.
- Xiang* Wang, Hangjie* Yuan, Shiwei* Zhang, Dayou* Chen, Jiuniu Wang, Yingya Zhang, Yujun Shen, Deli Zhao, and Jingren Zhou. Videocomposer: Compositional video synthesis with motion controllability. 2023b.
- Yaohui Wang, Xinyuan Chen, Xin Ma, Shangchen Zhou, Ziqi Huang, Yi Wang, Ceyuan Yang, Yinan He, Jiashuo Yu, Peiqing Yang, et al. Lavie: High-quality video generation with cascaded latent diffusion models. *arXiv preprint arXiv:2309.15103*, 2023c.
- Yi Wang, Yinan He, Yizhuo Li, Kunchang Li, Jiashuo Yu, Xin Ma, Xinhao Li, Guo Chen, Xinyuan Chen, Yaohui Wang, et al. Internvid: A large-scale video-text dataset for multimodal understanding and generation. *arXiv preprint arXiv:2307.06942*, 2023d.
- Haoning Wu, Erli Zhang, Liang Liao, Chaofeng Chen, Jingwen Hou, Annan Wang, Wenxiu Sun, Qiong Yan, and Weisi Lin. Exploring video quality assessment on user generated contents from aesthetic and technical perspectives. In *IEEE/CVF International Conference on Computer Vision*. IEEE, 2023.

- Wei Xiong, Wenhan Luo, Lin Ma, Wei Liu, and Jiebo Luo. Learning to generate time-lapse videos using multi-stage dynamic generative adversarial networks. In *Proceedings of the IEEE Conference on Computer Vision and Pattern Recognition*, pp. 2364–2373, 2018.
- Haofei Xu, Jing Zhang, Jianfei Cai, Hamid Rezaatofghi, Fisher Yu, Dacheng Tao, and Andreas Geiger. Unifying flow, stereo and depth estimation. *IEEE Transactions on Pattern Analysis and Machine Intelligence*, 2023.
- Jianhui Yu, Hao Zhu, Liming Jiang, Chen Change Loy, Weidong Cai, and Wayne Wu. Celebv-text: A large-scale facial text-video dataset. In *Proceedings of the IEEE/CVF Conference on Computer Vision and Pattern Recognition*, pp. 14805–14814, 2023a.
- Sihyun Yu, Kihyuk Sohn, Subin Kim, and Jinwoo Shin. Video probabilistic diffusion models in projected latent space. In *Proceedings of the IEEE/CVF Conference on Computer Vision and Pattern Recognition*, pp. 18456–18466, 2023b.
- Shenghai Yuan, Jinfa Huang, Yujun Shi, Yongqi Xu, Ruijie Zhu, Bin Lin, Xinhua Cheng, Li Yuan, and Jiebo Luo. Magictime: Time-lapse video generation models as metamorphic simulators. *arXiv preprint arXiv:2404.05014*, 2024.
- Yan Zeng, Guoqiang Wei, Jiani Zheng, Jiaxin Zou, Yang Wei, Yuchen Zhang, and Hang Li. Make pixels dance: High-dynamic video generation. *arXiv preprint arXiv:2311.10982*, 2023.
- David Junhao Zhang, Jay Zhangjie Wu, Jia-Wei Liu, Rui Zhao, Lingmin Ran, Yuchao Gu, Difei Gao, and Mike Zheng Shou. Show-1: Marrying pixel and latent diffusion models for text-to-video generation. *arXiv preprint arXiv:2309.15818*, 2023.
- Shangchen Zhou, Peiqing Yang, Jianyi Wang, Yihang Luo, and Chen Change Loy. Upscale-a-video: Temporal-consistent diffusion model for real-world video super-resolution. In *Proceedings of the IEEE/CVF Conference on Computer Vision and Pattern Recognition*, pp. 2535–2545, 2024.
- Hao Zhu, Wayne Wu, Wentao Zhu, Liming Jiang, Siwei Tang, Li Zhang, Ziwei Liu, and Chen Change Loy. Celebv-hq: A large-scale video facial attributes dataset. In *European conference on computer vision*, pp. 650–667. Springer, 2022.